University of Missouri, St. Louis

IRL @ UMSL

Undergraduate Research Symposium

UMSL Undergraduate Works

September 2021

A computational study of genotype-phenotype mutation patterns

Kamaludin Dingle Gulf University for Science and Technology

Omar Tawfik Gulf University for Science and Technology, xbox.ps3.psp.ps2@gmail.com

Ahmed Aldabagh Gulf University for Science and Technology, gust0019831@gust.edu.kw

Follow this and additional works at: https://irl.umsl.edu/urs

Part of the Applied Statistics Commons, Biostatistics Commons, and the Probability Commons

Recommended Citation

Dingle, Kamaludin; Tawfik, Omar; and Aldabagh, Ahmed, "A computational study of genotype-phenotype mutation patterns" (2021). *Undergraduate Research Symposium*. 80. Available at: https://irl.umsl.edu/urs/80

This Poster is brought to you for free and open access by the UMSL Undergraduate Works at IRL @ UMSL. It has been accepted for inclusion in Undergraduate Research Symposium by an authorized administrator of IRL @ UMSL. For more information, please contact marvinh@umsl.edu.



A Computational Study of Genotype-Phenotype Mutation Patterns

Ahmed Aldabagh and Omar Abdulazim Faculty Supervisor: Prof. Kamaludin Dingle

Abstract

Understanding properties of genotypephenotype maps is important for understanding biology and evolution. In this project we make a computational study of the statistical effects of genetic mutations, in particular computing the probabilities of each phenotype transitioning to any other phenotype. We also investigate the importance of the local phenotypic environment of a single genotype, and its role in determining mutation transition probabilities. We use HP protein folding, RNA structure, and a simplified GRN matrix model to study these questions.

Overview

When we say that a protein or RNA mutated, we mean that a change happened to its structure by changing one allele or more. This change can lead to a decrease or complete loss in its expression. However, it may not affect the structure at all in some cases. We will be studying these mutations in details for

both of Protein and RNA structures.

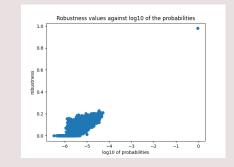
We will be using Protein of length 20, and RNA of length 12 for all of the testings.

Some Protein sequences give us nothing, we call this the "NO SHAPE" and we represent it by X.

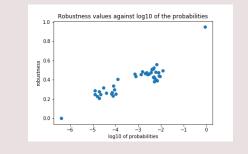
How does the robustness correlate with the probabilities of structures?

Protein:

The robustness, which is the probability of the same protein structure mutating to itself again, was calculated then was plotted against the probabilities of the structures.



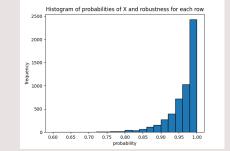
<u>RNA:</u> We wanted to do the same for the RNA to confirm our predictions before proceeding.



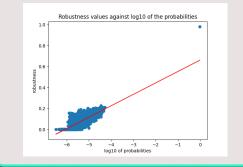
Since the robustness and the probability of X are high, can this lead to a formula to predict the mutation of a structure?

Protein:

Our analysis showed that the probabilities of robustness and X are dominating. And this can be clearly seen in the below histogram.

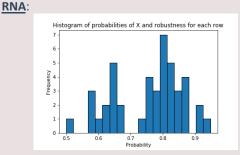


Both probabilities added together are most of the times almost 1. So, the probability of a structure mutation can be represented as P(S) =R + P(S -> X) = 1, where S is the structure and R is the robustness.



After fitting, we came up with this equation: $R = 0.11 \log 10(P) + 0.66$, where $\log 10(P)$ is the $\log 10$ of the probability of a structure. From the equation above we can calculate the robustness of any protein structure of length 20, then we can substitute the R into the second equation so:

 $P(S \rightarrow X) = 1 - R$



In RNA, the spread is more distributed so we can't use the same method here.

Future Work

- 1. Come up with a formula to calculate the probability for RNA.
- Find the correlation of the probabilities of individual sequences mutating against probabilities of their structures mutating.
- 3. Experimenting with other genotypephenotype maps (e.g. GRN and Polyomino).