T CORE

Boson Exchange Parquet Solver for dual fermions

Friedrich Krien, ^{1, 2, *} Angelo Valli, ³ Patrick Chalupa, ² Massimo Capone, ^{4, 5} Alexander I. Lichtenstein, ⁶ and Alessandro Toschi²

¹ Jožef Stefan Institute, Jamova 39, SI-1000, Ljubljana, Slovenia ² Institute for Solid State Physics, TU Wien, 1040 Vienna, Austria ³ Institute for Theoretical Physics, TU Wien, 1040 Vienna, Austria ⁴ International School for Advanced Studies (SISSA), Via Bonomea 265, 34136 Trieste, Italy

⁵CNR-IOM Democritos, Via Bonomea 265, 34136 Trieste, Italy

⁶Institute of Theoretical Physics, University of Hamburg, 20355 Hamburg, Germany

We present and implement a parquet approximation within the dual-fermion formalism based on a partial bosonization of the dual vertex function which substantially reduces the computational cost of the calculation. The method relies on splitting the vertex exactly into single-boson exchange contributions and a residual four-fermion vertex, which physically embody respectively long-range and short-range spatial correlations. After recasting the parquet equations in terms of the residual vertex, these are solved using the truncated unity method of Eckhardt et al. [Phys. Rev. B 101, 155104 (2020)], which allows for a rapid convergence with the number of form factors in different regimes. While our numerical treatment of the parquet equations can be restricted to only a few Matsubara frequencies, reminiscent of Astretsov et al. [Phys. Rev. B 101, 075109 (2020)], the one- and two-particle spectral information is fully retained. In applications to the two-dimensional Hubbard model the method agrees quantitatively with a stochastic summation of diagrams over a wide range of parameters.

I. INTRODUCTION

The two-dimensional Hubbard model even with a single band still poses a formidable challenge to theorists. Despite an immense collective effort, which led to the development of many novel methods, the model has not been solved exactly and no approximate method works accurately in every regime. Arguably, one of the most delicate, and at the same time most interesting, parameter regime is realized in the doped Hubbard model at low-temperatures and for intermediate-to-strong coupling interactions, which is precisely the regime of relevance for the low-energy modelization of the cuprate [1] and, as recently suggested, of the nickelate superconductors [2, 3].

In this region there is no natural small parameter and perturbative approaches are bound to fail. Most of the features of the cuprate phase diagram, like the pseudogap behavior of spectral [4, 5] and transport properties [6, 7], d-wave superconductivity [8–10], and a plethora of other exotic phenomena such as unconventional density waves [11], stripe order [12, 13], phase separation [9, 14, 15], or a T-linear resistivity [16, 17] have been reported.

The impossibility to apply conventional small-parameter expansion schemes, makes it necessary to resort to non-perturbative approaches. In this regard dynamical mean-field theory (DMFT) [18], which approximates the self-energy with a local version which can be computed from a self-consistent impurity model, has become a reference method. Standard DMFT can not capture the momentum-dependent physics of two-dimensional systems, calling for cluster extensions, like

the dynamical cluster approximation (DCA) [19] or the cellular-DMFT [20, 21]. However, some relevant aspects of the two-dimensional physics can not be captured by cluster methods, which are limited to fairly small clusters and therefore include only short-ranged correlations. For instance, we refer here to the description of unconventional charge-density, spin-density waves and pseudogap features [4, 6], or, more in general, to the treatment of long-range spatial correlations – a typical hallmark [22–26] of strongly correlated physics in two-dimensions. A proper treatment of these phenomena intrinsically requires a fine resolution of the Brillouin zone, which could be obtained in cluster DMFT only for very large clusters beyond any practical implementation.

Diagrammatic extensions of DMFT [25] aim at including spatial correlations beyond DMFT. Here it is important to make the methods as cheap as possible from a computational point of view, so that the number of lattice momenta can be kept large.

In this framework, approaches based on the ladder approximation [27, 28] allow for a high-resolution in momentum space for the half-filled Hubbard model. In this regime it is known a priori that spin fluctuations are dominant, explaining the accuracy of the corresponding ladder-treatments. Away from half-filling the situation becomes more complex, as the physics turns out to be controlled by a delicate interplay between bosonic fluctuations in different channels [29] even if spin fluctuations still play a pivotal role in determining single-particle spectral properties [30], possibly with significant renormalization effects arising from other scattering channels [31].

A very general way to describe this interplay is to take parquet-type diagrams into account [32–42]. However, due to the heavy numerical cost of the parquet equa-

^{*} krien@ifp.tuwien.ac.at

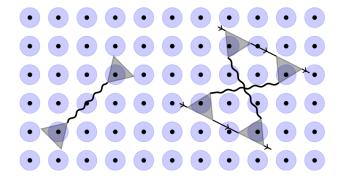


FIG. 1. Schematic representation of the BEPS method. The Hubbard model is mapped to a collection of impurities embedded in a self-consistent bath (blue circles), which account for local correlations. Nonlocal correlations are added in a dual perturbation theory. Interaction between dual fermions (arrows) is mediated by bosons (wiggly lines) and a fermion-boson coupling (triangles). Left: Maki-Thompson correction. Right: Aslamazov-Larkin correction.

tions, it appeared so far impossible to achieve a spatial resolution comparable to that of the ladder approximations.

Recent papers have reported improvements in this direction. First, Astretsov et al. [43] combined the dual fermion (DF) approach [44] with the renormalization group (RG), treating parquet diagrams only for the two smallest Matsubara frequencies (we refer to this as DP+RG). As a result, one can work with large clusters, up to 32×32 sites in the mentioned manuscript. Second, Eckhardt et al. [45] applied the truncated-unity [46] form-factor expansion to the parquet equations (TUPS), which corresponds to a truncated real-space representation of the vertex function F(k, k', q) with respect to its two fermionic momentum arguments \mathbf{k} and \mathbf{k}' , where $k = (\mathbf{k}, \nu)$ denotes a momentum-energy. This approximation corresponds to the assumption of a short-ranged dependence of the vertex F on the fermionic momenta. When this condition is satisfied, the truncated unity allows for a very large lattice size and retains the full spectral information encoded in the Matsubara frequencies.

In this work, we contribute to the current progress by addressing two specific problems which arise in the DP+RG and TUPS methods. On the one hand, the RG treatment neglects spectral information from higher Matsubara frequencies and, hence, it is not straightforward to obtain the spectral density (DOS) or susceptibilities. On the other hand, the convergence of observables in TUPS with the number of form factors can be slow in the regime of strong spatial correlations.

In this work we propose a scheme based on the parquet approximation for dual fermions [43, 44, 47] which overcomes the limitations of the two mentioned approaches. The method exploits a partial bosonization [48–52] of the dual vertex function, similar to the channel decomposition [53–56] used in the context of the functional renor-

malization group (fRG, [57]) or in the microscopic Fermi liquid theory [58].

The partial bosonization is performed in terms of the recently introduced exact single-boson exchange (SBE) decomposition of the vertex function [59]. The singleboson exchange corresponds to fluctuations which couple to the bare interaction of the Hubbard model, and they completely characterize the vertex at high frequencies [60]. If we write the full vertex as the sum of the single-boson exchange terms and of an irreducible term Φ^{Uirr} , the latter is a residual four-fermion vertex whose frequency and momentum structure is simplified in two important ways. First, Φ^{Uirr} decays for high energies in all directions of the Matsubara frequency space [59]. This is somewhat similar to the asymptotic behavior of the fully 2PI vertex in standard parquet approaches [37, 60]. At the same time, Φ^{Uirr} appears not to be affected by the multiple strong-coupling divergences [31, 61–67] which otherwise make the numerical treatment of 2PI vertices problematic. In this respect, we note that one of the advantages of implementing parquet-based approximations in the dual-fermion formalism is the possibility of avoiding, at any stage of the procedure, to manipulate local 2PI vertex functions [68], while fully retaining the whole non-perturbative information that they encode [15, 67].

Further, it should be also emphasized that, in general, $\Phi^{\rm Uirr}$ is found to be significantly shorter-ranged in space compared to the full vertex function, because many typical long-ranged correlations (such as spin- and charge-density wave), correspond to single-boson exchange.

In this work we exploit these properties by formulating a truncated unity parquet solver similar to Ref. [45] for the residual four-fermion vertex $\Phi^{\rm Uirr}$. Since this vertex describes low-energy and short-ranged correlations we achieve a fast convergence of the parquet diagrams with respect to Matsubara sums and in terms of the form-factor expansion, making the *converged* solution of the parquet equations much less computationally demanding compared to previous calculation schemes.

Our exact reformulation of the dual parquet equations requires the introduction of bosonic lines, which are given by the screened interaction, and a fermion-boson coupling (the *Hedin vertex* [69], see, e.g., [70–74]). In the dual fermion formalism the lattice quantities can be expressed as the sum of local and nonlocal contributions [44]. In this spirit, we express the fermion-boson coupling as the sum of the local impurity quantity plus corrections.

$$\Lambda(k,q) = \lambda^{\text{imp}}(\nu,\omega) + \Lambda^{\text{nonloc}}(k,q). \tag{1}$$

Since the local approximation $\Lambda \approx \lambda$ corresponds to the TRILEX approach [75], our method can also be seen as a crossing-symmetric extension of TRILEX. An exact prescription for the renormalization of the fermion-boson coupling was recently presented in Ref. [76] for lattice fermions. In this work we extend this concept to dual variables and show how the parquet diagrams can be systematically expressed in terms of boson ex-

change, such as the Maki-Thompson (single-boson exchange) and the Aslamazov-Larkin (two-boson exchange) vertex corrections, shown in Fig. 1. They illustrate our targeted application of the truncated unity: The strong momentum-dependence of the Maki-Thompson diagram is fully retained, whereas the more short-ranged spatial dependence of the Aslamazov-Larkin diagram is captured by a small number of form factors, making the method computationally feasible. In the following, we refer to this method as a boson exchange parquet solver (BEPS).

The paper is structured as follows. We introduce the BEPS method in Sec. II. We benchmark the method at half-filling against diagrammatic Monte Carlo in Sec. III, we discuss the doped case in Sec. IV. We conclude in Sec. V.

II. MODEL AND METHOD

A. Hubbard model

In the applications we consider the paramagnetic Hubbard model on the square lattice,

$$H = -t \sum_{\langle ij\rangle\sigma} c_{i\sigma}^{\dagger} c_{j\sigma} + U \sum_{i} n_{i\uparrow} n_{i\downarrow}, \qquad (2)$$

where t=1 is the nearest neighbor hopping which sets the unit of energy. c, c^{\dagger} are the annihilation and creation operators, $\sigma = \uparrow, \downarrow$ the spin index. U is the Hubbard repulsion between the densities $n_{\sigma} = c_{\sigma}^{\dagger} c_{\sigma}$. The spin label σ is suppressed where unambiguous.

B. Anderson impurity model

Our method is based on an auxiliary Anderson Impurity Model (AIM) with the imaginary time action,

$$S_{\text{AIM}} = -\sum_{\nu\sigma} c_{\nu\sigma}^* (i\nu + \mu - h_{\nu}) c_{\nu\sigma} + U \sum_{\omega} n_{\uparrow\omega} n_{\downarrow\omega}, \quad (3)$$

where c^*,c are Grassmann numbers, ν and ω are fermionic and bosonic Matsubara frequencies, respectively. Summations over Matsubara frequencies ν,ω contain implicitly the factor $T=\beta^{-1}$, the temperature. In our scheme, the auxiliary AIM is exploited to solve the lattice problem under investigation within the dynamical mean-field theory (DMFT), which represents the starting point of our analysis.

The specific hybridization function h_{ν} of our AIM corresponds, thus, to the self-consistent DMFT solution [18] for the Hubbard model (2) where the local part of the lattice Green's function is adjusted to the local Green's function $g_{\sigma}(\nu) = -\langle c_{\nu\sigma} c_{\nu\sigma}^* \rangle$ of the AIM, $G_{ii}^{\rm DMFT}(\nu) = g(\nu)$.

We require several higher correlation functions of the AIM (3), namely, the four-point function,

$$g_{\nu\nu'\omega}^{(4),\alpha} = -\frac{1}{2} \sum_{\sigma_i} s_{\sigma_1'\sigma_1}^{\alpha} s_{\sigma_2'\sigma_2}^{\alpha} \langle c_{\nu\sigma_1} c_{\nu+\omega,\sigma_1'}^* c_{\nu'+\omega,\sigma_2} c_{\nu'\sigma_2'}^* \rangle,$$

where s^{α} are the Pauli matrices and the label $\alpha = \text{ch}$, sp denotes the charge and spin channel, respectively. This defines the four-point vertex function f as,

$$f^{\alpha}_{\nu\nu'\omega} = \frac{g^{(4),\alpha}_{\nu\nu'\omega} - \beta g_{\nu}g_{\nu+\omega}\delta_{\nu\nu'} + 2\beta g_{\nu}g_{\nu'}\delta_{\omega}\delta_{\alpha,\text{ch}}}{g_{\nu}g_{\nu+\omega}g_{\nu'}g_{\nu'+\omega}}.$$
 (4)

Charge, spin, and singlet susceptibilities are given as,

$$\chi_{\omega}^{\alpha} = -\langle \rho_{-\omega}^{\alpha} \rho_{\omega}^{\alpha} \rangle + \beta \langle n \rangle \langle n \rangle \delta_{\omega} \delta_{\alpha, \text{ch}}, \tag{5}$$

$$\chi_{\omega}^{s} = -\left\langle \rho_{-\omega}^{-} \rho_{\omega}^{+} \right\rangle, \tag{6}$$

where $\rho^{\rm ch} = n_{\uparrow} + n_{\downarrow} = n$ and $\rho^{\rm sp} = n_{\uparrow} - n_{\downarrow}$ in the first line are the charge and spin densities whereas $\rho^{+} = c_{\uparrow}^{*}c_{\downarrow}^{*}$ and $\rho^{-} = c_{\downarrow}c_{\uparrow}$ describe the creation and annihilation of an electron pair. From the susceptibility we obtain the screened interaction,

$$w_{\omega}^{\alpha} = U^{\alpha} + \frac{1}{2} U^{\alpha} \chi_{\omega}^{\alpha} U^{\alpha}, \tag{7}$$

where $U^{\rm ch} = U, U^{\rm sp} = -U, U^{\rm s} = 2U$ is the bare interaction of the Hubbard model (2) in the respective channel. Finally, we define the fermion-boson coupling of the impurity as [77],

$$\lambda_{\nu\omega}^{\alpha} = \frac{\frac{1}{2} \sum_{\sigma\sigma'} s_{\sigma'\sigma}^{\alpha} \langle c_{\nu\sigma} c_{\nu+\omega,\sigma'}^* \rho_{\omega}^{\alpha} \rangle + \beta g_{\nu} \langle n \rangle \delta_{\omega} \delta_{\alpha,\text{ch}}}{g_{\nu} g_{\nu+\omega} w_{\omega}^{\alpha} / U^{\alpha}}, (8)$$

for the particle-hole channels, $\alpha = \text{ch}$, sp., and

$$\lambda_{\nu\omega}^{s} = \frac{\langle c_{\nu\uparrow} c_{\omega-\nu,\downarrow} \rho_{\omega}^{+} \rangle}{g_{\nu} g_{\omega-\nu} w_{\omega}^{s} / U^{s}}, \tag{9}$$

for the singlet particle-particle channel, $\alpha = s$.

In the single-boson exchange (SBE) decomposition [59] the full vertex f is split into three vertices ∇ which are reducible with respect to the bare interaction U, and one residual four-fermion vertex φ^{Uirr} , irreducible w.r.t. U,

$$f^{\alpha}_{\nu\nu'\omega} = \varphi^{\mathrm{Uirr},\alpha}_{\nu\nu'\omega} + \nabla^{ph,\alpha}_{\nu\nu'\omega} + \nabla^{\overline{ph},\alpha}_{\nu\nu'\omega} + \nabla^{pp,\alpha}_{\nu\nu',\omega+\nu+\nu'} - 2U^{\alpha}. \tag{10}$$

Note that the bare interaction U^{α} is subtracted twice as a double counting correction, which leads to the correct high-frequency asymptotics of f.

The (*U*-reducible) vertices ∇ are given by the *screened* interaction w and the fermion-boson coupling λ ,

$$\nabla^{\alpha}_{\nu\nu'\omega} = \lambda^{\alpha}_{\nu\omega} w^{\alpha}_{\omega} \lambda^{\alpha}_{\nu'\omega}, \tag{11}$$

where $\alpha = \text{ch}, \text{sp}, \text{s}$. We discuss their meaning in more detail in Sec. IID for the lattice Hubbard model (2).

The U-irreducible vertex $\varphi^{\rm Uirr}$ represents, instead, a natural starting point for approximations [76] of more complex many-electron problems on a lattice, as it is also the case in this work. We obtain it through Eq. (10), after measuring the vertices in Eqs. (4), (8), and (9) with a continuous-time quantum Monte-Carlo (CTQMC) solver [78–80] with improved estimators [81]. These pieces are used to form the vertices ∇ which are subtracted from the full vertex f to obtain $\varphi^{\rm Uirr}$.

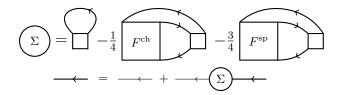


FIG. 2. Top: Dual self-energy. Arrows denote the dual Green's function G, large boxes represent the vertex function F, small boxes the impurity vertex f. Bottom: Dyson equation, thin arrows represent the bare dual Green's function G^0 .

C. Dual fermions

In the dual fermion formalism [44] the Hubbard model (2) is mapped to the dual action [82],

$$S[d^*, d] = -\sum_{k\sigma} G_k^{0, -1} d_{k\sigma}^* d_{k\sigma}$$

$$+ \frac{1}{4} \sum_{kk'q} \sum_{\sigma_i} f_{\nu\nu'\omega}^{\sigma_1\sigma_2\sigma_3\sigma_4} d_{k\sigma_1}^* d_{k'+q,\sigma_2}^* d_{k'\sigma_3} d_{k+q,\sigma_4}.$$
(12)

The Grassmann numbers d^* , d represent the dual fermions and the bare propagator is the nonlocal DMFT Green's function, $G^0 = G^{\text{DMFT}} - g$. A common approximation is to neglect higher than quartic interactions between the dual fermions, the interaction is then given by the vertex f of the AIM defined in Eq. (4). The bare propagator G^0 is then dressed with a dual self-energy,

$$G_k = \frac{G_k^0}{1 - G_k^0 \Sigma_k}. (13)$$

The self-energy reads in the general case ([83], cf. Fig. 2),

$$\Sigma_{k} = \sum_{k'} G_{k'} f_{\nu'\nu,\omega=0}^{\text{ch}}$$

$$-\frac{1}{4} \sum_{k',q} G_{k+q} \left[F_{kk'q}^{\text{ch}} X_{k'q}^{0} f_{\nu'\nu\omega}^{\text{ch}} + 3 F_{kk'q}^{\text{sp}} X_{k'q}^{0} f_{\nu'\nu\omega}^{\text{sp}} \right].$$
(14)

Here, $X_{kq}^0 = G_k G_{k+q}$ denotes a bubble of dual Green's functions and F is the full vertex function of the dual fermions. It has the leading term f, the impurity vertex, higher terms are all one-particle irreducible diagrams built from f and the dual Green's function G [43].

After a self-consistent solution for Σ_k is obtained, we recover the approximation for the self-energy of the Hubbard model (2) as,

$$\Sigma_k^{\text{lat}} = \Sigma_{\nu}^{\text{DMFT}} + \frac{\Sigma_k}{1 + g_{\nu} \Sigma_k},\tag{15}$$

where $\Sigma_{\nu}^{\text{DMFT}}$ and g_{ν} denote, respectively, the self-energy and local Green's function of the self-consistent DMFT solution of the Hubbard model (2), obtained from the corresponding auxiliary AIM (3).

D. Strategy overview

In the following we develop an efficient method for the summation of parquet diagrams. We begin to explain our strategy by noting that recently an exact diagrammatic decomposition was presented in Ref. [59], which separates diagrams from the vertex function that correspond to single-boson exchange. For the vertex function of the dual fermions this decomposition reads ($\alpha = \text{ch}, \text{sp}$),

$$F^{\alpha}_{kk'q} = \Phi^{\mathrm{Uirr},\alpha}_{kk'q} + \Delta^{ph,\alpha}_{kk'q} + \Delta^{\overline{ph},\alpha}_{kk'q} + \Delta^{pp,\alpha}_{kk',q+k+k'} - 2U^{\alpha}. \tag{16}$$

Here, the vertices Δ represent the single-boson exchange of the dual fermions and $\Phi^{\rm Uirr}$ denotes a four-fermion 'rest' vertex, analogous to the impurity quantities ∇ and $\varphi^{\rm Uirr}$ previously introduced in Eq. (10), respectively. Hereafter, we will adopt in general capital (small) letters for lattice (impurity) quantities. The label 'Uirr' indicates that $\Phi^{\rm Uirr}$ does not have insertions of the bare interaction U [59]. The decomposition shares a similarity with the traditional parquet decomposition [31, 37, 76] because single-boson exchange occurs in the horizontal (ph) and vertical (ph) particle-hole channels and in the (singlet) particle-particle (pp) channel. The SBE vertices have the structure shown in Fig. 3,

$$\Delta^{ph,\alpha}(k,k',q) = \Lambda^{\alpha}(k,q)W^{\alpha}(q)\Lambda^{\alpha}(k',q), \qquad (17a)$$

$$\Delta^{pp,s}(k,k',q) = \Lambda^{s}(k,q)W^{s}(q)\Lambda^{s}(k',q), \qquad (17b)$$

where W denotes the screened interaction of the dual fermions and Λ is the (dual) fermion-boson coupling, see also Appendix A. We explain how the SBE decomposition (16) can help to overcome two open problems that arise in the DP+RG and TUPS methods [43, 45]:

- (i) The SBE vertices Δ control the asymptotics of the full vertex F [60, 76, 84], hence, the decomposition (16) helps to separate high from low energy scales. Consistent with this observation, in this work, we formulate the parquet equations for the four-fermion vertex $\Phi^{\rm Uirr}$ of the SBE decomposition (16), restricting ourselves to a handful of Matsubara frequencies, in the same spirit as the DP+RG ansatz of Astretsov et al. [43]. However, since $\Phi^{\rm Uirr}$ decays with respect to all of its frequency arguments, this can be done without a significant loss of spectral information, whereas the DP+RG method omits information from Matsubara frequencies $|\nu| > \pi T$.
- (ii) The boson W(q) encodes the physics of long-ranged fluctuations, for example, the spin fluctuations of the

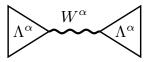


FIG. 3. A vertex correction corresponding to single-boson exchange. Triangles represent the fermion-boson coupling, the wiggly line denotes the screened interaction.

Hubbard model near half-filling [23, 85]. This explains the possible emergence of strong dependencies on the bosonic momentum \mathbf{q} in the full vertex F.

A procedure often used to simplify the treatment of the momentum dependence of two-particle diagrams [46, 54, 86] is to expand the full vertex in terms of form factors,

$$F^{\alpha}(\ell, \ell', q) = \sum_{\mathbf{k}\mathbf{k'}} \psi(\boldsymbol{\ell}, \mathbf{k}) F^{\alpha}(k, k', q) \psi(\boldsymbol{\ell'}, \mathbf{k'}), \qquad (18)$$

where ψ denotes a form factor and $\ell = (\ell, \nu)$ is an appropriate multi-index denoting form-factor index and Matsubara frequency. Eq. (18) is exact, but in the truncated unity approach only a few form factors are taken into account which capture short-ranged real space correlations [45, 87]. Typically, one uses a specific number of form factors, $N_{\ell} = 1, 5, 9, 13, ...$, which corresponds to truncation of the real space expansion after the zeroth (1, corresponding to the local approximation), first (5), second (9), third (13) nearest neighbors and so forth.

We note here that the truncation does not affect the momentum \mathbf{q} and is therefore appropriate for the SBE vertex Δ^{ph} of the horizontal particle-hole channel in Eq. (17a). However, due to the crossing-symmetry, bosonic fluctuations contribute to F also in the vertical particle-hole channel ($\alpha = \text{ch}, \text{sp}$),

$$\Delta^{\overline{ph},\alpha}(k,k',q) = -\frac{1}{2}\Delta^{ph,\text{ch}}(k,k+q,k'-k)$$

$$-\frac{3-4\delta_{\alpha,\text{sp}}}{2}\Delta^{ph,\text{sp}}(k,k+q,k'-k),$$
(19)

and a further boson arises from singlet fluctuations,

$$\Delta^{pp,\alpha}(k,k',q) = \frac{1 - 2\delta_{\alpha,\text{sp}}}{2} \Delta^{pp,s}(k,k',q). \tag{20}$$

Equations (19) and (20) indicate that a problem can arise from a straightforward application of the truncated unity approximation to the full vertex F, because it implies a (truncated-unity) cutoff also for bosonic fluctuations with momenta $\mathbf{k'} - \mathbf{k}$ and $\mathbf{q} + \mathbf{k'} + \mathbf{k}$ [cf. Eq. (16)], which may be long-ranged. Therefore, in our scheme, we exploit the truncated unity approximation only for the vertex Φ^{Uirr} in Eq. (16), retaining the full momentum-dependence of the SBE vertices Δ . Indeed, the momentum-dependence of Φ^{Uirr} is shortranged, leading to a faster convergence of the form-factor expansion, that is,

$$\Phi^{\text{Uirr}}(\ell, \ell', q) \approx 0,$$
(21)

when ℓ or ℓ' correspond to long distances in the real space.

E. Parquet expressions for the residual vertex

In Ref. [45] the TUPS was introduced to reduce the algorithmic complexity of the parquet equations for the full vertex function F. Here, our aim is to apply the TUPS to the residual vertex Φ^{Uirr} only. Hence, as anticipated in the previous section, we need to recast the parquet equations for F into a formally equivalent set of equations for Φ^{Uirr} . Starting from the traditional parquet equations [32–34, 37] for dual fermions [43, 47], we derive in Appendix B the following parquet expressions, which could be interpreted like a set of parquet equations for the residual vertex,

$$\Phi_{kk'q}^{\text{Uirr,ch}} = \varphi_{\nu\nu'\omega}^{\text{Uirr,ch}} + M_{kk'q}^{ph,\text{ch}} - \frac{1}{2} M_{k,k+q,k'-k}^{ph,\text{ch}} - \frac{3}{2} M_{k,k+q,k'-k}^{ph,\text{sp}} + \frac{1}{2} M_{kk',k+k'+q}^{pp,\text{s}} + \frac{3}{2} M_{kk',k+k'+q}^{pp,\text{t}}, \qquad (22a)$$

$$\Phi^{\text{Uirr,sp}}_{kk'q} = \varphi^{\text{Uirr,sp}}_{\nu\nu'\omega} + M^{ph,\text{sp}}_{kk'q} - \frac{1}{2}M^{ph,\text{ch}}_{k,k+q,k'-k} + \frac{1}{2}M^{ph,\text{sp}}_{k,k+q,k'-k} - \frac{1}{2}M^{pp,\text{s}}_{kk',k+k'+q} + \frac{1}{2}M^{pp,\text{t}}_{kk',k+k'+q}, \tag{22b}$$

$$\Phi_{kk'q}^{\text{Uirr,s}} = \varphi_{\nu\nu'\omega}^{\text{Uirr,s}} + M_{kk'q}^{pp,s} + \frac{1}{2} M_{kk',q-k'-k}^{ph,\text{ch}} - \frac{3}{2} M_{kk',q-k'-k}^{ph,\text{sp}} + \frac{1}{2} M_{k,q-k',k'-k}^{ph,\text{ch}} - \frac{3}{2} M_{k,q-k',k'-k}^{ph,\text{sp}}, \tag{22c}$$

$$\Phi^{\text{Uirr,t}}_{kk'q} = \varphi^{\text{Uirr,t}}_{\nu\nu'\omega} + M^{pp,t}_{kk'q} + \frac{1}{2} M^{ph,\text{ch}}_{kk',q-k'-k} + \frac{1}{2} M^{ph,\text{sp}}_{kk',q-k'-k} - \frac{1}{2} M^{ph,\text{ch}}_{k,q-k',k'-k} - \frac{1}{2} M^{ph,\text{sp}}_{k,q-k',k'-k}. \tag{22d}$$

Here, the labels ch, sp, s, t denote the charge, spin, singlet, and triplet channels, respectively. On the right-hand-side, φ^{Uirr} denotes the local analog to Φ^{Uirr} computed from the AIM, see Sec. IIB. This vertex plays a similar role as the fully irreducible vertex of the traditional parquet equations (cf. Appendix B), which, in the parquet approximation, is given by the *bare* dual fermion

interaction f [cf. Eq. (12)]. It is important to remark that Eqs. (22a)-(22d) represent the parquet expression for the residual vertex $\Phi^{\rm Uirr}$. Hence, they are fully equivalent to the parquet approximation for dual fermions. In spite of its analytical equivalence to the usual parquet expressions, the formulation used here differs from the perspective of the numerical implementation. In fact, in

our BEPS method the starting point is represented by the corresponding residual vertex φ^{Uirr} of the AIM.

To further explicate the BEPS formalism, one should also note that the vertex M on the right-hand-side plays essentially the role of the reducible vertex of the traditional parquet formalism. The main difference is, however, that single-boson exchange diagrams are excluded from M. Therefore, M can be regarded as a vertex which describes the multi-boson exchange (MBE, cf. Fig. 4) processes. To evaluate it in practice, we require an analog to the Bethe-Salpeter equations (BSE), which in the conventional formalism identifies the different scattering-channels through a separation of the two-particle reducible processes in the corresponding sectors.

To this end, we define an auxiliary vertex T, which represents boson exchange processes of all orders in a given channel. Similarly to the BSE in the conventional formalism, it is given in terms of the ladder equations,

$$\begin{split} T^{ph,\alpha}_{kk'q} = & S^{ph,\alpha}_{kk'q} + \sum_{k''} S^{ph,\alpha}_{kk''q} G_{k''} G_{k''+q} T^{ph,\alpha}_{k''k'q} \\ = & S^{ph,\alpha}_{kk'q} + M^{ph,\alpha}_{kk'q}, \end{split} \tag{23}$$

for the particle-hole channels ($\alpha = ch, sp$) and

$$T_{kk'q}^{pp,\delta} = S_{kk'q}^{pp,\delta} \mp \frac{1}{2} \sum_{k''} S_{kk''q}^{pp,\delta} G_{k''} G_{q-k''} T_{k''k'q}^{pp,\delta}$$
$$= S_{kk'q}^{pp,\delta} + M_{kk'q}^{pp,\delta}, \tag{24}$$

for the particle-particle channels ($\delta = s, t$), where S denotes the respective ladder kernel. Note that the vertex T itself is not of interest here and need not be evaluated. Instead, Eqs. (23) and (24) serve to evaluate all ladder diagrams starting from the second order, that is, the vertex M. The ladder kernel is defined as follows,

$$S_{kk'q}^{ph,\text{ch}} = \Phi_{kk'q}^{\text{Uirr,ch}} - M_{kk'q}^{ph,\text{ch}} - \frac{1}{2} \Delta_{k,k+q,k'-k}^{ph,\text{ch}} - \frac{3}{2} \Delta_{k,k+q,k'-k}^{ph,\text{sp}} + \frac{1}{2} \Delta_{kk',q+k+k'}^{pp,\text{s}} - 2U^{\text{ch}},$$
(25a)

$$S_{kk'q}^{ph,\text{sp}} = \Phi_{kk'q}^{\text{Uirr,sp}} - M_{kk'q}^{ph,\text{sp}} - \frac{1}{2} \Delta_{k,k+q,k'-k}^{ph,\text{ch}} + \frac{1}{2} \Delta_{k,k+q,k'-k}^{ph,\text{sp}} - \frac{1}{2} \Delta_{kk',q+k+k'}^{pp,\text{s}} - 2U^{\text{sp}},$$
(25b)

$$S_{kk'q}^{pp,s} = \Phi_{kk'q}^{\text{Uirr,s}} - M_{kk'q}^{pp,s} + \frac{1}{2} \Delta_{kk',q-k'-k}^{ph,\text{ch}} - \frac{3}{2} \Delta_{kk',q-k'-k}^{ph,\text{sp}} + \frac{1}{2} \Delta_{k,q-k',k'-k}^{ph,\text{ch}} - \frac{3}{2} \Delta_{k,q-k',k'-k}^{ph,\text{ch}} - U^{\text{ch}} + 3U^{\text{sp}}, \quad (25c)$$

$$S_{kk'q}^{pp,t} = \Phi_{kk'q}^{Uirr,t} - M_{kk'q}^{pp,t} + \frac{1}{2} \Delta_{kk',q-k'-k}^{ph,ch} + \frac{1}{2} \Delta_{kk',q-k'-k}^{ph,sp} - \frac{1}{2} \Delta_{k,q-k',k'-k}^{ph,ch} - \frac{1}{2} \Delta_{k,q-k',k'-k}^{ph,sp}.$$
 (25d)

Here finally the SBE vertex Δ , which was introduced in Sec. II D, enters the parquet equations. Further, by comparison with Eqs. (22a)-(22d) one sees that also the multi-boson exchange represented by M contributes to the kernel. Ladder diagrams generated by Δ and M are shown in Fig. 4. Although it may not be true in general, we observed in our numerical applications that Δ yields the dominant contribution to the kernel S. In these cases, S can be considered to mainly represent single-boson exchange, while the contribution of M, that is, the feedback of the multi-boson exchange on the kernel, is required to retain the exact equivalence to the parquet approximation for dual fermions (see Appendix B).

For given vertices φ^{Uirr} , Δ and Green's function G the vertices M and Φ^{Uirr} in Eqs. (22a)-(25d) can be determined self-consistently. One advantage of this calculation scheme is that Φ^{Uirr} and M decay at high frequencies. Combined with the asymptotics of the dual propagator $G \propto \frac{1}{\nu^2}$ this leads to a rapid decay of Matsubara summations [88]. It is not necessary to take vertex asymptotics into account [60, 89]. Furthermore, the spatial dependence of the residual vertex Φ^{Uirr} is short-ranged compared to the full vertex F, which we exploit in Sec. II G for a truncated unity approximation.

F. Diagrammatic building blocks

As in the traditional parquet formalism the Green's function is dressed with a self-energy Σ , which can be calculated using the Schwinger-Dyson Eq. (14) [where the full vertex is given via Eq. (16)].

However, the parquet equations for the residual vertex Φ^{Uirr} in Sec. II E also require further prescriptions to calculate the fermion-boson coupling Λ and the screened interaction W, which are used to form the SBE vertices Δ in Eqs. (17a) and (17b). The fermion-boson coupling is a three-leg vertex which does not contain insertions of the bare Hubbard interaction U, see also Ref. [74]. We obtain it by removing the SBE vertex Δ^{ph} from the full vertex F and attaching two (dual) Green's functions. We begin with the charge and spin channels ($\alpha = \text{ch}$, sp),

$$\Lambda_{kq}^{\alpha} = \lambda_{\nu\omega}^{\alpha} + \sum_{k'} (F^{\alpha} - \Delta^{ph,\alpha})_{kk'q} G_{k'} G_{k'+q} \lambda_{\nu'\omega}^{\alpha}. \quad (26)$$

This equation highlights a peculiarity of bosonic correlation functions in the dual fermion approach (see Appendix A): Whenever we form a bosonic end-point of a dual fermion diagram using two Green's functions, we also attach the impurity vertex λ . As a result, the leading contribution to Λ is not simply 1, as for lattice

fermions [76], but it is the fermion-boson coupling λ of the impurity, which is defined by all corresponding fully local diagrams of the auxiliary AIM [90, 91].

Next, we write the screened interaction as

$$W^{\alpha}(q) = \frac{w^{\alpha}(\omega)}{1 - w^{\alpha}(\omega)\Pi^{\alpha}(q)},$$
 (27)

where $w^{\alpha}(\omega)$ is the screened interaction of the AIM defined in Eq. (7) and Π is the dual polarization function,

$$\Pi^{\alpha}(q) = \sum_{k} \lambda^{\alpha}_{\nu\omega} G_k G_{k+q} \Lambda^{\alpha}_{kq}, \qquad (28)$$

which is shown as a diagram in Fig. 5. Again, to form the second bosonic end-point of the polarization, we attached the vertex λ , this time from the left.

So far, we have discussed the particle-hole channels $\alpha = \text{ch}$, sp. However, the bare Hubbard interaction also couples to a singlet particle-particle channel, $\alpha = \text{s}$. In this channel the fermion-boson coupling takes the form [92],

$$\Lambda_{kq}^{s} = -\lambda_{\nu\omega}^{s} + \frac{1}{2} \sum_{k'} (F^{s} - \Delta^{pp,s})_{kk'q} G_{k'} G_{q-k'} \lambda_{\nu'\omega}^{s}, \quad (29)$$

where F^s is the singlet vertex function [93]. The reducible vertex $\Delta^{pp,s}$ for this channel is defined in Eq. (17b), where the corresponding screened interaction reads,

$$W^{s}(q) = \frac{w^{s}(\omega)}{1 - \frac{1}{2}w^{s}(\omega)\Pi^{s}(q)},$$
(30)

and the polarization is given as (see also Fig. 5),

$$\Pi^{s}(q) = \sum_{k} \lambda_{\nu\omega}^{s} G_{k} G_{q-k} \Lambda_{kq}^{s}. \tag{31}$$

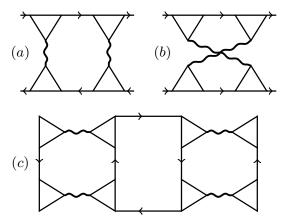


FIG. 4. Multi-boson exchange generated by the ladder Eqs. (23) and (24). Two-boson (Aslamazov-Larkin) exchange in particle-hole (a) and particle-particle (b) channels arises from contribution of SBE vertex Δ to the ladder kernel S in Eqs. (25a)-(25d). (c) Higher multi-boson exchange due to mixing of vertical and horizontal particle-hole channels, origin is the feedback of MBE vertex M on S. In this figure appropriate flavor labels and prefactors are omitted.

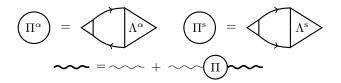


FIG. 5. Top: Polarization for particle-hole (left, $\alpha = \text{ch}, \text{sp}$) and singlet particle-particle channel (right). Small triangles denote the fermion-boson coupling λ of the AIM. Bottom: Dyson equation for the screened interaction W (thick wiggly), thin lines denote the screened interaction w of the AIM.

All quantities in this section are defined for dual fermions. The prescription for the renormalization of the fermion-boson coupling in Eqs. (26) and (29) is the dual fermion analog to the method introduced in Ref. [76] for lattice fermions.

G. Truncated unity approximation

The parquet expressions for the residual vertex Φ^{Uirr} in Sec. II E improve the feasibility of the parquet approximation for dual fermions. Nonetheless, similarly as in the standard parquet implementations, the vertices quickly become very large with increasing lattice size [41]. To mitigate this problem, Ref. [45] introduced a truncated unity parquet solver (TUPS), using a form-factor expansion of the various vertex functions. In the same spirit, we can further improve the feasibility by transforming the ladder equations (23) and (24) into the form-factor basis as in Eq. (18), for example,

$$T_{\ell\ell'q}^{ph,\alpha} = S_{\ell\ell'q}^{ph,\alpha} + \sum_{\ell,\ell,\alpha} S_{\ell\ell_1q}^{ph,\alpha} X_{\ell_1\ell_2q}^0 T_{\ell_2\ell'q}^{ph,\alpha}, \qquad (32)$$

where $X_{\ell\ell'q}^0$ is a dual particle-hole bubble in the form-factor basis. The expansion is then truncated at a number N_{ℓ} of form factors (see Sec. II D). In the (truncated) form-factor basis it is feasible to solve the ladder equation (32) by inversion, which may improve the convergence of the parquet solver compared to previous implementations which build the ladder diagrams iteratively [36, 41].

On the other hand, we keep the full momentum-dependence of the fermion-boson coupling $\Lambda(k,q)$. Therefore, to evaluate Eqs. (26) and (29), we obtain the vertex M from the back-transformation,

$$M(k, k', q) = \sum_{\ell \ell'} \psi(\ell, \mathbf{k}) M(\ell, \ell', q) \psi(\ell', \mathbf{k}').$$
 (33)

In the implementation only $M(\ell,\ell',q)$ is stored and Eq. (33) is used when M(k,k',q) is needed. The calculation of the ladder kernel S in Eqs. (25a)-(25d) requires momentum shifts, Ref. [45] describes in detail how they can be handled in the form-factor basis, see also Appendix D. Of course, the momentum shifts imply a

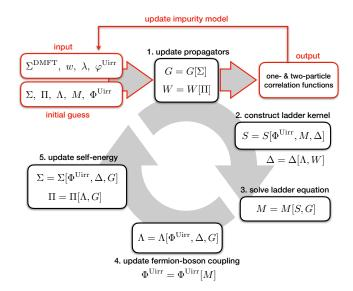


FIG. 6. (Color online) Self-consistent cycle of the BEPS method. Highlighted (in red) are the input and output as well as the external self-consistency cycle to update the AIM.

(truncated-unity) cutoff with respect to all three momenta [45]. In our scheme, however, this problem is alleviated because the truncation does not affect the single-boson exchange Δ .

H. Calculation cycle

Fig. 6 shows the calculation cycle of the BEPS method. Step 0: Initial guess. The calculation begins with the solution of the AIM (3) to obtain the impurity correlation functions. For an agnostic guess we set $\Sigma=0, \Lambda=\lambda, \Phi^{\rm Uirr}=\varphi^{\rm Uirr}, M=0$, the corresponding polarization Π is given via Eqs. (28), (31). To start closer to the solution, or near an instability, we can use the output of a previous BEPS calculation.

Step 1: Update propagators. The fermionic and bosonic propagators G and W are updated using the Dyson equations (13), (27), and (30).

Step 2: Construct ladder kernel. The kernel S is built from Eqs. (25a)-(25d) [where the vertices Δ are given by Eqs. (17a) and (17b)] and transformed to the form-factor basis (see Appendix D).

Step 3: Solve ladder equations. MBE vertices M are obtained via inversion of Eqs. (23) and (24).

Step 4: Update fermion-boson coupling. Λ is updated via Eqs. (26) and (29). In these equations, the full vertex F is given by the SBE decomposition in Eq. (16). The residual vertex $\Phi^{\rm Uirr}$ is obtained from the MBE vertices M via the parquet equations (22a)-(22c) and backtransformation to the momentum-basis as in Eq. (33) [momentum-shifts are treated as in Appendix D].

Step 5: Update self-energies. The self-energy Σ and the polarization Π are calculated from Eqs. (14), (28), and

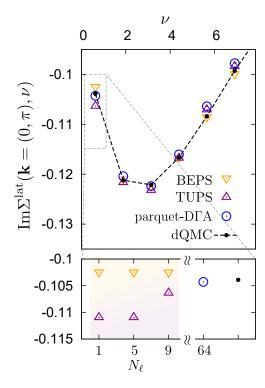


FIG. 7. Self-energy at the anti-nodal point at U/t=2 and T/t=0.2. Top: BEPS self-energy and TUPS-D Γ A using 8×8 lattice and $N_\ell=9$ form-factors, respectively, compared to the dQMC data of Ref. [95]. Circles represent the untruncated $(N_\ell=64)$ parquet D Γ A result. Bottom: Convergence of BEPS and TUPS-D Γ A with the form-factors.

(31), respectively. In Eq. (14) the full vertex is given as described in Step 4 [94].

Steps from 1 to 5 are iterated until convergence. Optionally, the hybridization function h_{ν} of the AIM (3) is updated (outer self-consistency) and the cycle is restarted from Step 0 (this work: $h \equiv h^{\rm DMFT}$).

I. Implementation notes

Our implementation of the BEPS method is a working prototype based on the C++ libraries of the ladder dual fermion/boson implementation of H. Hafermann and E.G.C.P. van Loon [28, 90], but the alterations to the code are substantial. For the truncated unity approximation we use an implementation of the form-factors for the square lattice by C. Eckhardt [96, 97].

The numerical effort of Eqs. (26) and (29) is discussed in Ref. [76], corresponding to $\propto N_{\nu}^2 N_k^2 N_{\omega} N_q$ floating point operations. The most expensive step at each iteration is the transformation of the ladder kernel S in Eqs. (25a)-(25d) to the form-factor basis [cf. Eqs. (18) and (33)], which requires $\propto N_{\ell}^2 N_{\nu}^2 N_{\omega} N_k^2 N_q$ floating point operations. We use a parallel code where each process performs the transformation and solves the ladder equa-

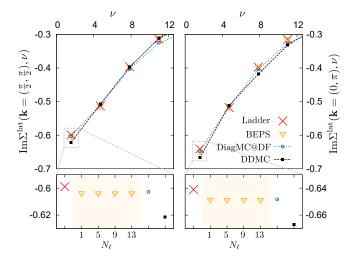


FIG. 8. Self-energy at the nodal (left) and anti-nodal (right) points for U/t=4 and T/t=0.5. Triangles show the BEPS result for various cutoffs N_ℓ of the truncated unity (top panels: $N_\ell=13$). Full (dashed) black lines show DiagMC@DF (DDMC), crosses indicate the ladder dual fermion approximation. Bottom panels show a closeup of $\nu=\pi T$.

tions (23) and (24) for one momentum energy $q=(\mathbf{q},\omega)$, but the numerical effort still scales $\propto N_\ell^2 N_\nu^2 N_k^2$ for each process. In the applications we set the lattice size to 8×8 and 16×16 sites, but a 32×32 lattice is feasible [98]. To further increase the lattice size it is appealing to port the implementation to GPUs [43]. The method is memory-efficient, indeed, the largest object stored during calculations is the fermion-boson vertex $\Lambda(k,q)$ of size $N_\nu N_k N_\omega N_q$, which is in turn split into $N_k N_\nu$ pieces, hence, each process handles only a vector of length $N_q N_\omega$. Further, the numbers N_ν and N_ω of Matsubara frequencies and the number N_ℓ of form-factors can be kept small compared to other schemes, as discussed in Sec. II E.

Several symmetries are used to improve the performance: The point-group symmetry [87] implies that $\Lambda(k,q)$ is invariant when we project the momentum ${\bf k}$ into the irreducible Brillouin zone and apply the same symmetry operation to ${\bf q}$ [99]. Time-reversal and SU(2) symmetry [37, 76] imply $S(\ell,\ell',q) = S(\ell',\ell,q)$ for the expensive ladder kernel and we evaluate only a triangle of this matrix.

III. BENCHMARKS AT HALF-FILLING

We apply the BEPS method to the half-filled Hubbard model (2) with nearest-neighbor hopping, interaction U/t = 2, 4, 8 and temperatures T/t = 0.5 and T/t = 0.2. The lattice size corresponds to 8×8 sites at T/t = 0.5 and 16×16 sites at T/t = 0.2. The Matsubara cutoff for Eqs. (26) and (29) is $N_{\nu} = N_{\omega} = 14$. The ladder equations (23) and (24) are evaluated using $N_{\nu} = 8$ fermionic frequencies. Appendix E shows an example for

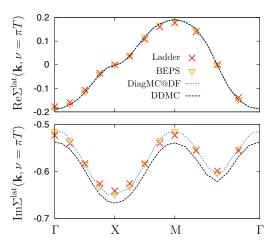


FIG. 9. U/t = 4, T/t = 0.5. Real and imaginary part of the self-energy in the Brillouin zone at the first Matsubara frequency $\nu = \pi T$. BEPS self-energy shown for $N_{\ell} = 13$.

the frequency convergence of BEPS. We use $1 \le N_{\ell} \le 13$ form-factors.

A. Lattice self-energy at weak coupling

We begin with a quantitative comparison of the lattice self-energy (15) with results from the literature for weak coupling U/t=2 and temperature T/t=0.2. Here, Ref. [45] recently reported results from the parquet dynamical vertex approximation (parquet DFA) and compared them to the truncated unity approximation (TUPS-DFA). As a numerically exact reference we use a determinant quantum Monte Carlo (dQMC, [100]) result of Ref. [95]. The top panel of Fig. 7 shows a good agreement of BEPS with both dQMC and DFA.

The bottom panel of Fig. 7 shows the convergence of BEPS and TUPS-D Γ A with the number of form factors N_{ℓ} . As explained in the previous sections, the working hypothesis of the BEPS method is that it is beneficial to use the truncated unity approximation only for the residual vertex Φ^{Uirr} of the SBE decomposition (16) because it should lead –per construction– to a fast convergence with the number of form factors. Indeed, in this regime BEPS essentially converges with only one form factor, $N_{\ell}=1$. The slower convergence of TUPS-D Γ A compared to BEPS is a consequence of the different use of the truncated unity approximation in these methods (see Sec. II D).

B. Lattice self-energy at strong coupling

Ref. [101] presented a stochastic sampling of dual fermion diagrams (DiagMC@DF), with the usual truncation of the effective three-particle interaction. Supplemental material of the reference contains a comprehen-

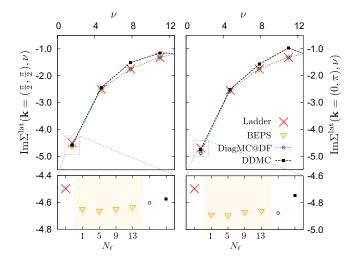


FIG. 10. Self-energy at the nodal and anti-nodal points for U/t = 8 and T/t = 0.5. Labels as in Fig. 8.

sive dataset, also in comparison with numerically exact diagrammatic determinant Monte Carlo (DDMC, [102]). This gives us the opportunity to compare the BEPS method over a wide parameter range, in fact, one of the techniques used in Ref. [101] is numerically exact for lattice fermions (DDMC), the other for dual fermions with a quartic interaction potential (DiagMC@DF). Therefore, the DiagMC@DF data correspond to the target result, provided it is converged with respect to the perturbation order. We show the results of Ref. [101] corresponding to order $\mathcal{O}(6)$.

Fig. 8 shows the imaginary part of the self-energy at the antinodal and nodal points for U/t = 4 and T/t = 0.5. The bottom panels show that the BEPS self-energy is again almost independent of the number of form factors $1 < N_{\ell} < 13$. As expected, the BEPS results lie closer to DiagMC@DF than the self-energy of the ladder dual fermion approach (LDFA, [28]). Fig. 9 shows real and imaginary part of the self-energy at the first Matsubara frequency along the $\Gamma - X - M - \Gamma$ path in the Brillouin zone. In case of the real part, there is a good agreement between DDMC, DiagMC@DF and BEPS, whereas for the imaginary part the dual fermion methods are consistent with each other but show a small low-frequency offset compared to DDMC. This can be reasonably ascribed to the truncation of the dual fermion interaction after the quartic term [101].

We turn to the delicate regime U/t = 8, see Figs. 10 and 11, where for T/t = 0.5 we find a slightly stronger dependence of the BEPS result on the number of form factors. At the node and antinode the results for different N_{ℓ} extrapolate accurately to DiagMC@DF, see bottom panels of Fig. 10. Fig. 11 shows that in some parts of the Brillouin zone the BEPS result lies closer to DDMC than to DiagMC@DF, however, the latter is not fully converged with respect to the perturbation order [101].

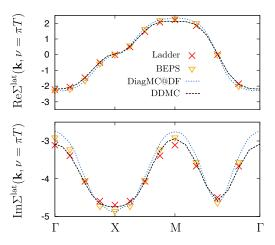


FIG. 11. U/t = 8, T/t = 0.5, labels as in Fig. 9. Notice that the DiagMC@DF result of Ref. [101] (dashed blue) is not fully converged in the expansion order.

C. Fermion-boson coupling

We analyze a key quantity of BEPS, the fermion-boson coupling $\Lambda(k, q)$ defined in Eq. (26),

$$\Lambda(k,q) = \lambda(\nu,\omega) + \Lambda^{\text{nonloc}}(k,q). \tag{34}$$

The hybridization of the AIM (3) corresponds to the DMFT solution, which provides the local vertex λ in Eq. (8), and the BEPS method adds nonlocal corrections. At half-filling λ is real, Λ^{nonloc} is in general complex. We set U/t = 2, T/t = 0.2 and examine the coupling Λ^{sp} of fermions to spin fluctuations, this vertex plays a role in the spin-fermion model [70, 72].

We begin with the local component $\lambda^{\rm sp}(\nu,\omega=0)$ drawn in the top panel of Fig. 12, which is suppressed for small $|\nu|$ compared to its non-interacting value 1. This effect is the result of particle-particle (Kanamori) screening [72, 103], which can be seen explicitly by calculating the contribution of singlet fluctuations to $\lambda^{\rm sp}$ [104], see green curve in the top panel of Fig. 12. The singlet fluctuations are given by the impurity SBE vertex ∇^{pp} in Eq. (10). The next largest vertex correction corresponds to an enhancement of λ^{sp} due to (vertical) spin and charge boson exchange (red), $\nabla^{\overline{ph}}$, whereas the contribution of the (local) residual vertex φ^{Uirr} is small in the considered regime (blue) [105]. As a result, DMFT provides a local Kanamori screening of fermions from spin fluctuations as a starting point for the BEPS calculation. One may note that our analysis of $\lambda^{\rm sp}$ corresponds, quite literally, to a fluctuation diagnostic [30] of the fermionboson coupling.

Next, we examine the nonlocal corrections, the bottom panel of Fig. 12 shows $\Lambda^{\text{nonloc,sp}}(\mathbf{k}, \nu = \pi T, \mathbf{q}, \omega = 0)$ where \mathbf{k} corresponds to the antinode or node and the bosonic momentum \mathbf{q} runs along the high-symmetry path of the Brillouin zone. Around $\mathbf{q} = (\pi, \pi)$ the nonlocal component is negative, corresponding to the screening

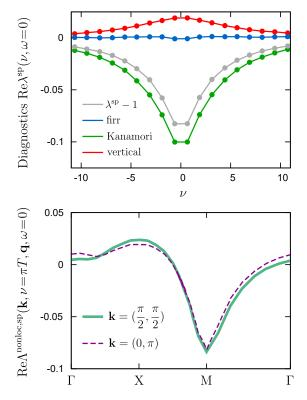


FIG. 12. Top: Local fermion-spin boson coupling $\lambda^{\rm sp}(\nu,\omega=0)$ (gray) for a DMFT calculation at half-filling, U/t=2 and T/t=0.2, corresponding to the BEPS self-energy in Fig. 7. Colored lines show the vertex corrections which yield the frequency dependence of $\lambda^{\rm sp}$ (see text). Bottom: Nonlocal component at node and antinode as a function of ${\bf q}$.

of fermions from bosons with this momentum, which is added to the Kanamori screening from the impurity model discussed above. In the considered regime $\Lambda^{\text{nonloc,sp}}$ does not exhibit appreciable differentiation with respect to the fermionic momentum \mathbf{k} , this occurs only at low temperature, in the pseudogap regime [98].

IV. BENCHMARKS AWAY FROM HALF-FILLING

We depart from half-filling and show in Figs. 13 and 14 two benchmarks of BEPS against DiagMC@DF at interaction U/t=4 and temperatures T/t=0.5 and 0.2, respectively. The density is set to $n\approx 0.76$. The Matsubara cutoff corresponds to the half-filled case (see Sec. III). In both calculations the lattice size is 16×16 sites, results are shown for $N_\ell=5$ form factors. Differences to calculations using $N_\ell=1$ or $N_\ell=9$ form factors are indiscernible (not shown), underlining once again the rapid convergence of BEPS with the form factors and the short-ranged property of the residual vertex $\Phi^{\rm Uirr}$, also away from half-filling. At T/t=0.5 the agreement of BEPS and DiagMC@DF is excellent. It is also reasonable at the lower temperature T/t=0.2, but the statistical error of

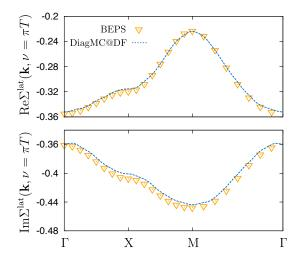


FIG. 13. $U/t=4, T/t=0.5, n\approx 0.76$. Real and imaginary part of the self-energy in the Brillouin zone at the first Matsubara frequency $\nu=\pi T$.

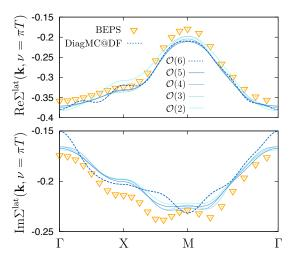


FIG. 14. $U/t=4, T/t=0.2, n\approx 0.76$. Labels as in Fig. 13, various expansion orders of DiagMC@DF are shown in blue.

DiagMC@DF, its variation with the perturbation order, and a difference in the densities [106] preclude a statement about the accuracy of BEPS for these parameters.

Finally, we note a peculiarity of the BEPS method that may somewhat impede its practicality in the short-term. The method requires the *complete* two-, three-, and four-point information of the AIM (3), including the particle-particle three-leg vertex λ^s of the singlet channel and the corresponding susceptibility χ^s , defined in Eqs. (9) and (6), respectively. At half-filling we use a segment code [79, 81] and obtain the particle-particle quantities from the charge channel via particle-hole symmetry [59], however, the doped case requires their measurement in a suitable CTQMC implementation. We are unaware of a segment code [78] that could handle the pair operator $c_{\uparrow}c_{\downarrow}$ and we instead rely on the worm-sampling of the

W2DYNAMICS solver [80, 107, 108], which has however a larger statistical error than the segment code. A better treatment of the particle-particle quantities is desirable, for example, by using improved estimators [109], exact diagonalization [27, 108, 110], or the numerical renormalization group (NRG, [111, 112]).

V. CONCLUSIONS

We have introduced and applied to the twodimensional Hubbard model a method for the summation of parquet diagrams for dual fermions [44] which substantially reduces the computational cost and increases the feasibility with respect to previous approaches. The method makes use of the fact that the partial bosonization [52] of the dual vertex function, formalized in terms of the recently introduced single-boson exchange (SBE) decomposition [59], can be combined in a fruitful way with the traditional parquet formalism [32, 33]. Namely, as shown in the Appendices of this manuscript, the parquet approximation for dual fermions can be cast exactly into a set of parquet expressions for the residual vertex defined after the SBE decomposition explicitly treats single-boson-exchange diagrams.

This is a significant improvement because of useful properties of the residual vertex. In particular, it decays fast both in terms of Matsubara frequencies ([37, 59, 60], Appendix E) and in terms of distances in the real space. The latter property invites a truncated unity approximation [45] at the level of the residual vertex, whereas the full momentum-dependence of the single-boson exchange is retained. As a result, we find across different parameter regimes that the electronic self-energy converges rapidly with the number of form factors taken into account, and significantly faster than in the TUPS method introduced in Ref. [45]. As for the frequency domain, we follow a similar philosophy of Ref. [43] by evaluating the corresponding parquet expressions only for a small number of Matsubara frequencies. Our approach, however, preserves the essential spectral information of the underlying physical systems.

In this work we have mostly focused on the description of the approach and to a preliminary application for the Hubbard model on up to 16×16 lattice sites. In fact, we can currently reach a 32×32 lattice [98] and numerical aspects of the implementation can be further improved.

To highlight that our method corresponds to a merger of the SBE decomposition with TUPS, we coin it boson exchange parquet solver (BEPS). As it has been recently shown [113], the versatility of the BEPS formalism allows for its application also to parquet-based approaches, such as the parquet approximation [34], the DFA [27] and/or the QUADRILEX [114] formulated in terms of the original (i.e., non dual) fermionic variables. In this way, most of the numerical advantages described in this paper become available to all the abovementioned schemes. In this respect, let us note that while the physical content

of a given parquet-based approach will not be excessively affected by the choice of formulating it in terms of the original or of the dual degrees of freedom, the latter procedure offers specific technical advantages, especially in the intermediate-to-strong-coupling regime.

In fact, the dual-fermion formulation of parquet-based schemes allows -per construction- to fully bypass the multiple divergences of the (local) two-particle irreducible vertex, whose occurrence is rather ubiquitous in the phase diagrams of many-electron problems [31, 61–66, 115, 116]. As a result, the corresponding parquet decomposition [31, 117] of the electronic self-energy as well as of physical response functions remains well-behaved at strong coupling, alleviating convergence problems of the parquet solver in regimes relevant for the experiment [43].

We also notice how the developments that we proposed are intertwined with the functional renormalization group methods (fRG). Two techniques often employed in the fRG framework, namely the partial bosonization [52, 118] and the truncated unity approximation [45, 46, 87, 95, 119] are indeed instrumental to construct BEPS. Vice versa, elements of our method could be useful for the fRG, in particular, we find it plausible that a multi-loop fRG for dual fermions in combination with partial bosonization could be cast into a calculation scheme with properties similar to BEPS. Indeed, for lattice fermions the multi-loop fRG corresponds exactly to the summation of the parquet diagrams [120– 123. The groundwork for a combination of the fRG with strong-coupling theories like DMFT or dual fermions was laid in Refs. [124–126].

The methodological advancement provided by BEPS appears promising for extending the applicability of state-of-the-art parquet and fRG schemes to the most interesting regime of intermediate-to-strong local and nonlocal correlations. In particular, we note that the BEPS implementations might considerably improve our non-perturbative description of the interplay between competing fluctuations, such as those originating from commensurate as well as incommensurate magnetic and charge instabilities, or diverse pairing instabilities. In fact, while some of the these transitions have been investigated in the past within the ladder approximation [3, 9, 127, 128], only a parquet treatment with sufficient momentum resolution might yield an equal-footing description of all competing fluctuations at play. Rather straightforward generalization of the procedure should also allow for the description of more complex magnetic instabilities, such as those towards a spin-spiral order. On a longer-term perspective, BEPS might also provide a favorable framework to include non-local correlations on top of DMFT in magnetically/excitonic ordered phases [129–133], as well as to treat multi-orbital systems [134] beyond the ladder approximation [135–137].

At the same time, it is questionable whether parquet resummations of nonlocal correlations can at all capture the resonating valence bond state or the spin-liquid phase. These applications may require a cluster extension of BEPS to recover the short-ranged singlet physics nonperturbatively, in the spirit of the so-called multi-scale approaches [138]. Further, we expect that the convergence of the truncated-unity approximation applied to the residual vertex $\Phi^{\rm Uirr}$ may be slowed down when this vertex develops a strong momentum dependence. In the applications of the BEPS method it is therefore still important to carefully verify the convergence of key observables with the number of form factors.

ACKNOWLEDGMENTS

F.K. thanks A. Amaricci, S. Andergassen, C. Eckhardt, K. Held, C. Hille, S. Huber, A. Katanin, A. Kauch, J. Kokalj, E.G.C.P. van Loon, J. Mravlje, P. Prelovšek, G. Rohringer, T. Schäfer, M. Wallerberger and R. Žitko for encouraging discussions. F.K. acknowledges financial support from the Slovenian Research Agency under project number N1-0088. The present research was supported by the Austrian Science Fund (FWF) through project P32044. P.C. and A.T. acknowledge financial support from the Austrian Science Fund (FWF) project number No. I 2794-N35. A.V. acknowledges financial support from the Austrian Science Fund (FWF) project number No. P31631. M.C. acknowledges financial support from Ministero dell'Istruzione, dell'Università e della Ricerca under PRIN 2017 CEnTraL and H2020 Framework Programme, under ERC Advanced Grant No. 692670 FIRSTORM.

Appendix A: SBE decomposition for dual fermions

We explain how the SBE decomposition derived in Ref. [59] can be formulated for dual fermions.

1. Irreducible generalized susceptibility

First, we define a dual generalized susceptibility as

$$X_{kk'q}^{\alpha} = X_{kk'q}^{0} + \sum_{k_1k_2} X_{kk_1q}^{0} F_{k_1k_2q}^{\alpha} X_{k_2k'q}^{0}, \tag{A1}$$

where F is the full vertex and $X_{kk'}^0 = N\beta G_k G_{k+q} \delta_{kk'}$ is the bubble of dual fermions, respectively. We denote as $\tilde{\Gamma}^{ph}$ the two-particle self-energy, i.e., the vertex which is irreducible with respect to horizontal particle-hole pairs. The generalized susceptibility satisfies the ladder equation

$$\hat{X} = \hat{X}^0 + \hat{X}^0 \hat{\tilde{\Gamma}}^{ph} \hat{X},\tag{A2}$$

where we adopted a matrix notation with respect to the indices k, k'. Labels α, q are dropped.

The goal is to separate from X and F the diagrams that are reducible with respect to the Hubbard inter-

action U, where we begin with the horizontal particle-hole channel. For lattice fermions these reducible contributions arise from the leading term U of the two-particle self-energy [74]. However, the dual two-particle self-energy $\tilde{\Gamma}^{ph}$ has many more U-reducible contributions, since its leading term is the full vertex f of the AIM (3). The U-reducible contributions ∇^{ph} of the horizontal particle-hole channel can be separated off,

$$f^{\alpha}_{\nu\nu'\omega} = t^{ph,\alpha}_{\nu\nu'\omega} + \nabla^{ph,\alpha}_{\nu\nu'\omega}.$$
 (A3)

Hence, we subtract the U-reducible diagrams from the two-particle self-energy, $S^{ph}_{kk'q} = \tilde{\Gamma}^{ph}_{kk'q} - \nabla^{ph}_{\nu\nu'\omega}$, and define the following ∇ -irreducible generalized susceptibility,

$$\hat{\Pi} = \hat{X}^0 + \hat{X}^0 \hat{S}^{ph} \hat{\Pi}. \tag{A4}$$

The reducible and irreducible generalized susceptibilities are related as follows,

$$\hat{X} = \hat{\Pi} + \hat{\Pi} \hat{\nabla}^{ph} \hat{X},$$

$$\Leftrightarrow X_{kk'q} = \Pi_{kk'q} + \sum_{k_1k_2} \Pi_{kk_1q} \nabla^{ph}_{\nu_1\nu_2\omega} X_{k_2k'q}, \qquad (A5)$$

where the summation over matrix elements was made explicit in the second line. We can now make use of the fact that ∇^{ph} depends on ν and ν' separately, $\nabla^{ph}_{\nu\nu'\omega} = \lambda^{\alpha}_{\nu\omega} w^{\alpha}_{\omega} \lambda^{\alpha}_{\nu'\omega}$, where λ is defined in Eq. (8),

$$X_{kk'q} = \Pi_{kk'q} + \left(\sum_{k_1} \Pi_{kk_1q} \lambda_{\nu_1 \omega}\right) w_{\omega} \left(\sum_{k_2} \lambda_{\nu_2 \omega} X_{k_2 k'q}\right). \tag{A6}$$

This relation shows that if we take a trace \sum_{k} over two-particle correlation functions for dual fermions, it is natural to attach the impurity Hedin vertex λ first. We do this when we take the trace over k, k' in Eq. (A6),

$$\frac{1}{2}X_{q} \equiv \sum_{kk'} \lambda_{\nu\omega} X_{kk'q} \lambda_{\nu'\omega} = \sum_{kk'} \lambda_{\nu\omega} \Pi_{kk'q} \lambda_{\nu'\omega}$$

$$+ \left(\sum_{kk_{1}} \lambda_{\nu\omega} \Pi_{kk_{1}q} \lambda_{\nu_{1}\omega}\right) w_{\omega} \left(\sum_{k_{2}k'} \lambda_{\nu_{2}\omega} X_{k_{2}k'q} \lambda_{\nu'\omega}\right).$$
(A7)

We further define,

$$\Pi_q \equiv \sum_{kk'} \lambda_{\nu\omega} \Pi_{kk'q} \lambda_{\nu'\omega}, \tag{A8}$$

and hence arrive at the algebraic relation,

$$X_q^{\alpha} = \frac{2\Pi_q^{\alpha}}{1 - w_{\omega}^{\alpha}\Pi_q^{\alpha}}.$$
 (A9)

The quantities X and Π naturally define the susceptibility and polarization of the dual fermions.

2. SBE vertex

Now we separate the U-reducible contributions from the full vertex F. To this end, we define a vertex part for the irreducible generalized susceptibility, similar to Eq. (A1),

$$\Pi^{\alpha}_{kk'q} = X^{0}_{kk'q} + \sum_{k_1k_2} X^{0}_{kk_1q} T^{ph,\alpha}_{k_1k_2q} X^{0}_{k_2k'q}.$$
 (A10)

We insert this relation and Eq. (A1) into Eq. (A6) and cancel all bubbles X^0 , leading to the relation,

$$F^{\alpha}_{kk'q} = T^{ph,\alpha}_{kk'q} + \Lambda^{\alpha}_{kq} w^{\alpha}_{\omega} \Lambda^{\alpha,\text{red}}_{k'q}, \tag{A11}$$

where we defined the three-leg vertices Λ and Λ^{red} as,

$$X_{kq}^0 \Lambda_{kq} = \sum_{k_1} \Pi_{kk_1 q} \lambda_{\nu_1 \omega}, \tag{A12}$$

$$\Lambda^{\rm red}_{k'q} X^0_{k'q} = \sum_{k_2} \lambda_{\nu_2 \omega} X_{k_2 k'q}.$$
 (A13)

We like to eliminate $\Lambda^{\rm red}$ in favor of Λ in Eq. (A11) and from Eq. (A6) it follows indeed that $\Lambda_{kq}^{\rm red} = \Lambda_{kq}/(1 - 1)$ $w_{\omega}\Pi_q$), hence

$$F_{kk'q}^{\alpha} = T_{kk'q}^{ph,\alpha} + \Lambda_{kq}^{\alpha} W_q^{\alpha} \Lambda_{k'q}^{\alpha}, \tag{A14}$$

where we defined the dual screened interaction as,

$$W_q^{\alpha} = \frac{w_{\omega}^{\alpha}}{1 - w_{\omega}^{\alpha} \Pi_q^{\alpha}}.$$
 (A15)

Finally, in Eq. (A14) we identify the SBE vertex of the horizontal particle-hole channel, i.e., Eq. (17a),

$$\Delta^{ph,\alpha}_{kk'q} \equiv \Lambda^{\alpha}_{kq} W^{\alpha}_{q} \Lambda^{\alpha}_{k'q}. \tag{A16}$$

Combining Eqs. (A12) and (A10) leads to

$$\Lambda_{kq}^{\alpha} = \lambda_{\nu\omega}^{\alpha} + \sum_{k'} T_{kk'q}^{ph,\alpha} G_{k'} G_{k'+q} \lambda_{\nu'\omega}^{\alpha}, \tag{A17}$$

and using Eqs. (A14) and (A16) we arrive at Eq. (26) in the main text.

The remaining task is to find the vertices $\Delta^{\overline{ph}}$ and Δ^{pp} of the vertical particle-hole and particle-particle channels, respectively. The first follows from the crossing relation in Eq. (19), the derivation of the latter proceeds along similar steps as in the Appendix of Ref. [59], leading to Eq. (17b) [and Eq. (20) in particle-hole notation]. Removing Δ^{ph} , $\Delta^{\overline{ph}}$, and Δ^{pp} from the full dual vertex function F, and taking care of their double counting of the bare interaction [59], we call the remainder Φ^{Uirr} and arrive at the SBE decomposition in Eq. (16).

Appendix B: Relation to parquet formalism

We relate the SBE decomposition to the parquet formalism. The traditional parquet equation for the full vertex reads in particle-hole notation,

$$\begin{split} F_{kk'q}^{\alpha} &= \tilde{\Lambda}_{kk'q}^{\text{firr},\alpha} + \tilde{\Phi}_{kk'q}^{ph,\alpha} \\ &- \frac{1}{2} \tilde{\Phi}_{k,k+q,k'-k}^{ph,\text{ch}} - \frac{3 - 4\delta_{\alpha,\text{sp}}}{2} \tilde{\Phi}_{k,k+q,k'-k}^{ph,\text{sp}} \\ &+ \frac{1 - 2\delta_{\alpha,\text{sp}}}{2} \tilde{\Phi}_{kk',k+k'+q}^{pp,\text{s}} + \frac{3 - 2\delta_{\alpha,\text{sp}}}{2} \tilde{\Phi}_{kk',k+k'+q}^{pp,\text{t}}. \end{split}$$

Here, $\tilde{\Lambda}^{\text{firr}}$ is the fully irreducible vertex in the sense of the traditional parquet formalism [37], which implies it is irreducible with respect to insertions of particle-hole and particle-particle pairs. The vertices $\tilde{\Phi}^{p\bar{h}(pp)}$ are reducible in this sense (either in a particle-hole or particleparticle channel). All quantities which are reducible or irreducible in the sense of the traditional parquet formalism are marked with a tilde. In particular, $\tilde{\Lambda}^{\text{firr}}$, $\tilde{\Phi}$ should not be confused with the vertex Φ^{Uirr} , which is (fully) irreducible with respect to the bare interaction U [59, 76]. A closed set of equations is obtained in combination with the Bethe-Salpeter equations,

$$F^{\alpha}_{kk'q} = \tilde{\Gamma}^{ph,\alpha}_{kk'q} + \tilde{\Phi}^{ph,\alpha}_{kk'q}, \quad \alpha = \text{ch, sp,} \tag{B2}$$

$$F_{kk'q}^{\delta} = \tilde{\Gamma}_{kk'q}^{pp,\delta} + \tilde{\Phi}_{kk'q}^{pp,\delta}, \quad \delta = s, t. \tag{B3}$$

where $\tilde{\Gamma}$ is irreducible with respect to particle-hole or particle-particle pairs. In the SBE decomposition the vertex is split according to Eq. (A14),

$$F_{kk'q}^{\alpha} = T_{kk'q}^{ph,\alpha} + \Delta_{kk'q}^{ph,\alpha}, \tag{B4}$$

$$F_{kk'q}^{\alpha} = T_{kk'q}^{ph,\alpha} + \Delta_{kk'q}^{ph,\alpha},$$

$$F_{kk'q}^{\delta} = T_{kk'q}^{pp,\delta} + \Delta_{kk'q}^{pp,\delta}.$$
(B4)

The vertices T are irreducible with respect to the bare interaction in a particular channel (and therefore $\Delta^{pp,t}$ = 0 for the triplet channel), they obey the following Bethe-Salpeter-like equations [cf. Eq. (A4)],

$$T_{kk'q}^{ph,\alpha} = S_{kk'q}^{ph,\alpha} + M_{kk'q}^{ph,\alpha},$$
 (B6)

$$T_{kk'q}^{pp,\delta} = S_{kk'q}^{pp,\delta} + M_{kk'q}^{pp,\delta},$$
 (B7)

$$T_{kk'q}^{pp,\delta} = S_{kk'q}^{pp,\delta} + M_{kk'q}^{pp,\delta}, \tag{B7}$$

where the vertices S and M are defined as [139],

$$S_{kk'q}^{ph,\alpha} = \tilde{\Gamma}_{kk'q}^{ph,\alpha} - \nabla_{\nu\nu'\omega}^{ph,\alpha}, \tag{B8}$$

$$S_{kk'q}^{pp,\delta} = \tilde{\Gamma}_{kk'q}^{pp,\delta} - \nabla_{\nu\nu'\omega}^{pp,\delta}, \tag{B9}$$

$$M_{kk'q}^{ph,\alpha} = \sum_{k''} S_{kk''q}^{ph,\alpha} G_{k''} G_{k''+q} T_{k''k'q}^{ph,\alpha},$$
(B10)

$$M_{kk'q}^{pp,\delta} = \mp \frac{1}{2} \sum_{k''} S_{kk''q}^{pp,\delta} G_{k''} G_{q-k''} T_{k''k'q}^{pp,\delta}.$$
 (B11)

We now express the reducible vertices $\tilde{\Phi}$ of the traditional parquet formalism in terms of the new vertices M. Combining the previous equations we arrive at,

$$\tilde{\Phi}_{kk'a}^{ph,\alpha} = \Delta_{kk'a}^{ph,\alpha} - \nabla_{m'\alpha}^{ph,\alpha} + M_{kk'a}^{ph,\alpha}, \tag{B12}$$

$$\begin{split} \tilde{\Phi}^{ph,\alpha}_{kk'q} = & \Delta^{ph,\alpha}_{kk'q} - \nabla^{ph,\alpha}_{\nu\nu'\omega} + M^{ph,\alpha}_{kk'q}, \\ \tilde{\Phi}^{pp,\delta}_{kk'q} = & \Delta^{pp,\delta}_{kk'q} - \nabla^{pp,\delta}_{\nu\nu'\omega} + M^{pp,\delta}_{kk'q}, \end{split} \tag{B13}$$

which leads to $M^{pp,\mathrm{t}} = \tilde{\Phi}^{pp,\mathrm{t}}$ for the triplet channel.

Appendix C: Parquet approximation

We reformulate the parquet approximation for dual fermions in terms of parquet expressions for the residual vertex Φ^{Uirr} . The parquet approximation for dual fermions corresponds to,

$$\tilde{\Lambda}_{kk'q}^{\text{firr}} \approx f_{\nu\nu'\omega},$$
 (C1)

that is, the fully irreducible vertex of the traditional parquet formalism is given by the full vertex of the impurity model. We insert this approximation and Eqs. (B12) and (B13) into the parquet equation (B1) and compare with the SBE decomposition (16),

$$\begin{split} F_{kk'q}^{\alpha} = & \Phi_{kk'q}^{\text{Uirr},\alpha} + \Delta_{kk'q}^{ph,\alpha} \\ & - \frac{1}{2} \Delta_{k,k+q,k'-k}^{ph,\text{ch}} - \frac{3 - 4\delta_{\alpha,\text{sp}}}{2} \Delta_{k,k+q,k'-k}^{ph,\text{sp}} \\ & + \frac{1 - 2\delta_{\alpha,\text{sp}}}{2} \Delta_{kk',k+k'+q}^{pp,\text{s}} - 2U^{\alpha} = \text{Eq. (B1)}. \end{split}$$

Using also the corresponding SBE decomposition for the impurity vertex f in Eq. (10) all vertices ∇ , Δ and the bare interaction U cancel out, and we arrive at the following parquet expression,

$$\begin{split} \Phi_{kk'q}^{\text{Uirr},\alpha} = & \varphi_{\nu\nu'\omega}^{\text{Uirr},\alpha} + M_{kk'q}^{ph,\alpha} \\ & - \frac{1}{2} M_{k,k+q,k'-k}^{ph,\text{ch}} - \frac{3 - 4\delta_{\alpha,\text{sp}}}{2} M_{k,k+q,k'-k}^{ph,\text{sp}} \\ & + \frac{1 - 2\delta_{\alpha,\text{sp}}}{2} M_{kk',k+k'+q}^{pp,\text{s}} + \frac{3 - 2\delta_{\alpha,\text{sp}}}{2} M_{kk',k+k'+q}^{pp,\text{t}}. \end{split}$$

This corresponds to an exact reformulation of the parquet approximation for dual fermions. For the evaluation we further need the ladder kernel S. We use Eqs. (B4)-(B7) and Eq. (C2) to express the particle-hole kernel S^{ph} in Eq. (B8) as,

$$\begin{split} S_{kk'q}^{ph,\alpha} = & \Phi_{kk'q}^{\text{Uirr},\alpha} - M_{kk'q}^{ph,\alpha} \\ & - \frac{1}{2} \Delta_{k,k+q,k'-k}^{ph,\text{ch}} - \frac{3 - 4\delta_{\alpha,\text{sp}}}{2} \Delta_{k,k+q,k'-k}^{ph,\text{sp}} \\ & + \frac{1 - 2\delta_{\alpha,\text{sp}}}{2} \Delta_{kk',k+k'+q}^{pp,\text{s}} - 2U^{\alpha}. \end{split} \tag{C4}$$

Similar steps lead to Eqs. (25c) and (25d) for the particleparticle channels.

Appendix D: Ladder kernel in form-factor basis

We show in an exemplary way the calculation of the different components of the ladder kernel in Eqs. (25a)-(25d) in the form-factor basis. For the particle-hole kernel (we drop frequency and flavor labels),

$$S^{ph}(\boldsymbol{\ell}_1, \boldsymbol{\ell}_2, \mathbf{q}) = \sum_{\mathbf{k}\mathbf{k}'} \psi(\boldsymbol{\ell}_1, \mathbf{k}) S^{ph}(\mathbf{k}, \mathbf{k}', \mathbf{q}) \psi(\boldsymbol{\ell}_2, \mathbf{k}').$$
(D1)

We use the truncated unity to avoid the full momentumdependence of four-point vertices. For example, following Ref. [45], the contribution of the MBE vertex M^{ph} on the right-hand-side of Eq. (25a) can be brought into the form,

$$\sum_{\mathbf{k}\mathbf{k}'} \psi(\boldsymbol{\ell}_{1}, \mathbf{k}) M^{ph}(\mathbf{k}, \mathbf{k} + \mathbf{q}, \mathbf{k}' - \mathbf{k}) \psi(\boldsymbol{\ell}_{2}, \mathbf{k}')$$

$$= \sum_{\mathbf{k}\mathbf{q}'} \psi(\boldsymbol{\ell}_{1}, \mathbf{k}) M^{ph}(\mathcal{S}[\mathbf{k}], \mathcal{S}[\mathbf{k} + \mathbf{q}], \mathcal{S}[\mathbf{q}']) \psi(\boldsymbol{\ell}_{2}, \mathbf{k} + \mathbf{q}')$$

$$= \sum_{\mathbf{k}\mathbf{q}'} \sum_{\boldsymbol{\ell}_{3}\boldsymbol{\ell}_{4}} \psi(\boldsymbol{\ell}_{1}, \mathbf{k}) \psi(\boldsymbol{\ell}_{3}, \mathcal{S}[\mathbf{k}]) M^{ph}(\boldsymbol{\ell}_{3}, \boldsymbol{\ell}_{4}, \mathcal{S}[\mathbf{q}']) \psi(\boldsymbol{\ell}_{4}, \mathcal{S}[\mathbf{k} + \mathbf{q}]) \psi(\boldsymbol{\ell}_{2}, \mathbf{k} + \mathbf{q}')$$

$$= \sum_{\mathbf{q}'} \sum_{\boldsymbol{\ell}_{3}\boldsymbol{\ell}_{4}} \Psi_{\mathcal{S}}(\boldsymbol{\ell}_{1}, \boldsymbol{\ell}_{2}, \boldsymbol{\ell}_{3}, \boldsymbol{\ell}_{4}, \mathbf{q}', \mathbf{q}) M^{ph}(\boldsymbol{\ell}_{3}, \boldsymbol{\ell}_{4}, \mathcal{S}[\mathbf{q}'])$$
(D2)

From the first to the second line we performed a shift $\mathbf{q}' = \mathbf{k}' - \mathbf{k}$ and introduced a symmetry operation \mathcal{S} of the point-group, which is chosen to project the momentum q' into the irreducible Brillouin zone (the same operation

therefore needs to be applied to the other two momentum arguments of M^{ph} , see Ref. [87]). In the third line M^{ph} was transformed into the form-factor basis. In the fourth line the four form factors were collected in the quantity,

$$\Psi_{\mathcal{S}}(\boldsymbol{\ell}_1, \boldsymbol{\ell}_2, \boldsymbol{\ell}_3, \boldsymbol{\ell}_4, \mathbf{q}', \mathbf{q}) = \sum_{\mathbf{k}} \psi(\boldsymbol{\ell}_1, \mathbf{k}) \psi(\boldsymbol{\ell}_2, \mathbf{k} + \mathbf{q}') \psi(\boldsymbol{\ell}_3, S[\mathbf{k}]) \psi(\boldsymbol{\ell}_4, S[\mathbf{k} + \mathbf{q}]). \tag{D3}$$

In practice this quantity is calculated once at the beginning of the calculation, keeping only a number N_{ℓ} of form factors. The symmetry operation \mathcal{S} allows to perform the summation over \mathbf{q}' in Eq. (D2) only over the irreducible Brillouin zone rather than the full one. The other components M of the ladder kernel S are handled analogously. In this way, we avoid the storage of the MBE vertex $M(\mathbf{k}, \mathbf{k}', \mathbf{q})$ of size $N_k^2 N_q^{\text{irr}}$ and store only $M(\boldsymbol{\ell}, \boldsymbol{\ell}', \mathbf{q})$ which has the size $N_\ell^2 N_q^{\rm irr}$, where $N_q^{\rm irr} \approx N_q/8$ is the size of the irreducible Brillouin zone, see Ref. [87] for further information. On the other hand, the full momentumdependence of the SBE vertex $\Delta(\mathbf{k}, \mathbf{k}', \mathbf{q})$ can be stored efficiently, since it is parameterized by the fermion-boson coupling $\Lambda(\mathbf{k}, \mathbf{q})$ and the screened interaction $W(\mathbf{q})$ [cf. Sec. IID. Hence, at each iteration we calculate the contribution of Δ to S explicitly, performing the \mathbf{k}, \mathbf{k}' summations in Eq. (D1) [140].

Appendix E: Frequency convergence

Fig. 15 shows the convergence of the BEPS self-energy with the Matsubara cutoff $N_{\nu}=N_{\omega}$ for a calculation at half-filling, U/t=2, T/t=0.2. The lattice size is set to only 8×8 , leading to a finite-size effect, and we use only one form factor , which is however not relevant for the frequency convergence. In the case that a Matsubara label exceeds the cutoff the respective quantity is set to a default value, namely, $G \to G^0$, $\Sigma \to 0$, $\Lambda \to 1$, $W^{\alpha} \to U^{\alpha}$, $\Phi^{\rm Uirr} \to 0$, $M \to 0$ (fermionic Matsubara indices of four-point vertices like $\Phi^{\rm Uirr}$ and M run from $-N_{\nu}/2$ to $N_{\nu}/2-1$). Only the quantities $\Sigma^{\rm DMFT}$ and g_{ν} are defined on a larger Matsubara grid (64 frequencies in practice).

- O. Andersen, A. Liechtenstein, O. Jepsen, and F. Paulsen, Journal of Physics and Chemistry of Solids 56, 1573 (1995), proceedings of the Conference on Spectroscopies in Novel Superconductors.
- [2] D. Li, K. Lee, B. Y. Wang, M. Osada, S. Crossley, H. R. Lee, Y. Cui, Y. Hikita, and H. Y. Hwang, Nature 572, 624 (2019).
- [3] M. Kitatani, L. Si, O. Janson, R. Arita, Z. Zhong, and K. Held, "Nickelate superconductors – a renaissance of the one-band hubbard model," (2020), arXiv:2002.12230.
- [4] T. Timusk and B. Statt, Reports on Progress in Physics 62, 61 (1999).
- [5] W. Wu, M. S. Scheurer, S. Chatterjee, S. Sachdev, A. Georges, and M. Ferrero, Phys. Rev. X 8, 021048 (2018).
- [6] S. Badoux, W. Tabis, F. Lalibert, G. Grissonnanche, B. Vignolle, D. Vignolles, J. Bard, D. A. Bonn, W. N. Hardy, R. Liang, and et al., Nature 531, 210214 (2016).
- [7] B. Michon, A. Ataei, P. Bourgeois-Hope, C. Collignon, S. Y. Li, S. Badoux, A. Gourgout, F. Laliberté, J.-S. Zhou, N. Doiron-Leyraud, and L. Taillefer, Phys. Rev. X 8, 041010 (2018).
- [8] D. J. Scalapino, Rev. Mod. Phys. 84, 1383 (2012).
- [9] J. Otsuki, H. Hafermann, and A. I. Lichtenstein, Phys. Rev. B 90, 235132 (2014).
- [10] M. Kitatani, T. Schäfer, H. Aoki, and K. Held, Phys. Rev. B 99, 041115 (2019).
- [11] T. A. Webb, M. C. Boyer, Y. Yin, D. Chowdhury, Y. He, T. Kondo, T. Takeuchi, H. Ikuta, E. W. Hudson, J. E. Hoffman, and M. H. Hamidian, Phys. Rev. X 9, 021021 (2019).

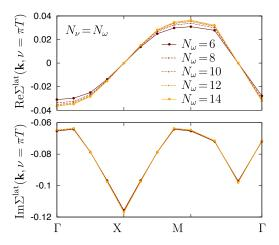


FIG. 15. Self-energy at half-filling, U/t=2, T/t=0.2 for different values of the Matsubara cutoff.

- [12] B.-X. Zheng, C.-M. Chung, P. Corboz, G. Ehlers, M.-P. Qin, R. M. Noack, H. Shi, S. R. White, S. Zhang, and G. K.-L. Chan, Science 358, 1155 (2017).
- [13] H.-C. Jiang and T. P. Devereaux, Science 365, 1424 (2019).
- [14] R. Nourafkan, M. Côté, and A.-M. S. Tremblay, Phys. Rev. B 99, 035161 (2019).
- [15] M. Reitner, P. Chalupa, L. D. Re, D. Springer, S. Ciuchi, G. Sangiovanni, and A. Toschi, "Attractive effect of a strong electronic repulsion – the physics of vertex divergences," (2020), arXiv:2002.12869, to ap-

- pear in Phys. Rev. Lett..
- [16] E. W. Huang, R. Sheppard, B. Moritz, and T. P. Devereaux, Science 366, 987 (2019).
- [17] P. T. Brown, D. Mitra, E. Guardado-Sanchez, R. Nourafkan, A. Reymbaut, C.-D. Hébert, S. Bergeron, A.-M. S. Tremblay, J. Kokalj, D. A. Huse, P. Schauß, and W. S. Bakr, Science 363, 379 (2019).
- [18] A. Georges, G. Kotliar, W. Krauth, and M. J. Rozenberg, Rev. Mod. Phys. 68, 13 (1996).
- [19] M. H. Hettler, A. N. Tahvildar-Zadeh, M. Jarrell, T. Pruschke, and H. R. Krishnamurthy, Phys. Rev. B 58, R7475 (1998).
- [20] A. I. Lichtenstein and M. I. Katsnelson, Phys. Rev. B 62, R9283 (2000).
- [21] G. Kotliar, S. Y. Savrasov, G. Pálsson, and G. Biroli, Phys. Rev. Lett. 87, 186401 (2001).
- [22] Y.M. Vilk and A.-M.S. Tremblay, J. Phys. I France 7, 1309 (1997).
- [23] T. Schäfer, F. Geles, D. Rost, G. Rohringer, E. Arrigoni, K. Held, N. Blümer, M. Aichhorn, and A. Toschi, Phys. Rev. B 91, 125109 (2015).
- [24] G. Rohringer and A. Toschi, Phys. Rev. B 94, 125144 (2016).
- [25] G. Rohringer, H. Hafermann, A. Toschi, A. A. Katanin, A. E. Antipov, M. I. Katsnelson, A. I. Lichtenstein, A. N. Rubtsov, and K. Held, Rev. Mod. Phys. 90, 025003 (2018).
- [26] T. Schäfer, N. Wentzell, F. imkovic IV, Y.-Y. He, C. Hille, M. Klett, C. J. Eckhardt, B. Arzhang, V. Harkov, F.-M. L. Rgent, A. Kirsch, Y. Wang, A. J. Kim, E. Kozik, E. A. Stepanov, A. Kauch, S. Andergassen, P. Hansmann, D. Rohe, Y. M. Vilk, J. P. F. LeBlanc, S. Zhang, A. M. S. Tremblay, M. Ferrero, O. Parcollet, and A. Georges, (2020), arXiv:2006.10769 [cond-mat.str-el].
- [27] A. Toschi, A. A. Katanin, and K. Held, Phys. Rev. B 75, 045118 (2007).
- [28] H. Hafermann, G. Li, A. N. Rubtsov, M. I. Katsnelson, A. Lichtenstein, and H. Monien, Phys. Rev. Lett. 102, 206401 (2009).
- [29] P. Pudleiner, A. Kauch, K. Held, and G. Li, Phys. Rev. B 100, 075108 (2019).
- [30] O. Gunnarsson, T. Schäfer, J. P. F. LeBlanc, E. Gull, J. Merino, G. Sangiovanni, G. Rohringer, and A. Toschi, Phys. Rev. Lett. 114, 236402 (2015).
- [31] O. Gunnarsson, T. Schäfer, J. P. F. LeBlanc, J. Merino, G. Sangiovanni, G. Rohringer, and A. Toschi, Phys. Rev. B 93, 245102 (2016).
- [32] C. De Dominicis and P. C. Martin, Journal of Mathematical Physics 5, 14 (1964).
- [33] C. De Dominicis and P. C. Martin, Journal of Mathematical Physics 5, 31 (1964).
- [34] N. E. Bickers, "Self-consistent many-body theory for condensed matter systems," in *Theoretical Methods for Strongly Correlated Electrons*, edited by D. Sénéchal, A.-M. Tremblay, and C. Bourbonnais (Springer New York, New York, NY, 2004) pp. 237–296.
- [35] S. X. Yang, H. Fotso, J. Liu, T. A. Maier, K. Tomko, E. F. D'Azevedo, R. T. Scalettar, T. Pruschke, and M. Jarrell, Phys. Rev. E 80, 046706 (2009).
- [36] K.-M. Tam, H. Fotso, S.-X. Yang, T.-W. Lee, J. Moreno, J. Ramanujam, and M. Jarrell, Phys. Rev. E 87, 013311 (2013).

- [37] G. Rohringer, A. Valli, and A. Toschi, Phys. Rev. B 86, 125114 (2012).
- [38] A. Valli, T. Schäfer, P. Thunström, G. Rohringer, S. Andergassen, G. Sangiovanni, K. Held, and A. Toschi, Phys. Rev. B 91, 115115 (2015).
- [39] M. Schüler, S. Barthel, T. Wehling, M. Karolak, A. Valli, and G. Sangiovanni, Eur. Phys. J. Special Topics 226, 2615 (2017).
- [40] P. Pudleiner, P. Thunström, A. Valli, A. Kauch, G. Li, and K. Held, Phys. Rev. B 99, 125111 (2019).
- [41] G. Li, A. Kauch, P. Pudleiner, and K. Held, Comput. Phys. Commun 241, 146 (2019).
- [42] A. Kauch, F. Hörbinger, G. Li, and K. Held, "Interplay between magnetic and superconducting fluctuations in the doped 2d hubbard model," (2019), arXiv:1901.09743.
- [43] G. V. Astretsov, G. Rohringer, and A. N. Rubtsov, Phys. Rev. B 101, 075109 (2020).
- [44] A. N. Rubtsov, M. I. Katsnelson, and A. I. Lichtenstein, Phys. Rev. B 77, 033101 (2008).
- [45] C. J. Eckhardt, C. Honerkamp, K. Held, and A. Kauch, Phys. Rev. B 101, 155104 (2020).
- [46] J. Lichtenstein, D. Snchez de la Pea, D. Rohe, E. Di Napoli, C. Honerkamp, and S. Maier, Computer Physics Communications 213, 100 (2017).
- [47] K. Astleithner, A. Kauch, T. Ribic, and K. Held, Phys. Rev. B 101, 165101 (2020).
- [48] H. Krahl and C. Wetterich, Physics Letters A 367, 263 (2007).
- [49] S. Friederich, H. C. Krahl, and C. Wetterich, Phys. Rev. B 81, 235108 (2010).
- [50] L. Bartosch, H. Freire, J. J. R. Cardenas, and P. Kopietz, Journal of Physics: Condensed Matter 21, 305602 (2009).
- [51] S. Streib, A. Isidori, and P. Kopietz, Phys. Rev. B 87, 201107 (2013).
- [52] T. Denz, M. Mitter, J. M. Pawlowski, C. Wetterich, and M. Yamada, Phys. Rev. B 101, 155115 (2020).
- [53] C. Karrasch, R. Hedden, R. Peters, T. Pruschke, K. Schnhammer, and V. Meden, Journal of Physics: Condensed Matter 20, 345205 (2008).
- [54] C. Husemann and M. Salmhofer, Phys. Rev. B 79, 195125 (2009).
- [55] C. Honerkamp, Phys. Rev. B **98**, 155132 (2018).
- [56] D. Vilardi, C. Taranto, and W. Metzner, Phys. Rev. B 99, 104501 (2019).
- [57] W. Metzner, M. Salmhofer, C. Honerkamp, V. Meden, and K. Schönhammer, Rev. Mod. Phys. 84, 299 (2012).
- [58] K. Reidy, K. Quader, and K. Bedell, Nuclear Physics A 928, 168 (2014), special Issue Dedicated to the Memory of Gerald E Brown (1926-2013).
- [59] F. Krien, A. Valli, and M. Capone, Phys. Rev. B 100, 155149 (2019).
- [60] N. Wentzell, G. Li, A. Tagliavini, C. Taranto, G. Rohringer, K. Held, A. Toschi, and S. Andergassen, Phys. Rev. B 102, 085106 (2020).
- [61] T. Schäfer, G. Rohringer, O. Gunnarsson, S. Ciuchi, G. Sangiovanni, and A. Toschi, Phys. Rev. Lett. 110, 246405 (2013).
- [62] T. Schäfer, S. Ciuchi, M. Wallerberger, P. Thunström, O. Gunnarsson, G. Sangiovanni, G. Rohringer, and A. Toschi, Phys. Rev. B 94, 235108 (2016).
- [63] O. Gunnarsson, G. Rohringer, T. Schäfer, G. Sangiovanni, and A. Toschi, Phys. Rev. Lett. **119**, 056402

- (2017).
- [64] P. Chalupa, P. Gunacker, T. Schäfer, K. Held, and A. Toschi, Phys. Rev. B 97, 245136 (2018).
- [65] P. Thunström, O. Gunnarsson, S. Ciuchi, and G. Rohringer, Phys. Rev. B 98, 235107 (2018).
- [66] D. Springer, P. Chalupa, S. Ciuchi, G. Sangiovanni, and A. Toschi, Phys. Rev. B 101, 155148 (2020).
- [67] P. Chalupa, T. Schäfer, M. Reitner, D. Springer, S. Andergassen, and A. Toschi, (2020), arXiv:2003.07829 [cond-mat.str-el].
- [68] For the 2PI vertices in selected channels, this was already discussed in Refs. [25, 141, 142].
- [69] L. Hedin, Phys. Rev. **139**, A796 (1965).
- [70] J. Schmalian, D. Pines, and B. Stojković, Phys. Rev. B 60, 667 (1999).
- [71] A. Abanov, A. V. Chubukov, and J. Schmalian, Advances in Physics 52, 119 (2003).
- [72] A. A. Katanin, A. Toschi, and K. Held, Phys. Rev. B 80, 075104 (2009).
- [73] M. V. Sadovskii, *Diagrammatics* (World Scientific, 2019).
- [74] F. Krien, Phys. Rev. B 99, 235106 (2019).
- [75] T. Ayral and O. Parcollet, Phys. Rev. B 92, 115109 (2015).
- [76] F. Krien and A. Valli, Phys. Rev. B 100, 245147 (2019).
- [77] The reducible vertex λ^{red} , without $w^{\alpha}(\omega)/U^{\alpha}$ in the denominator, is discussed in Ref. [143].
- [78] E. Gull, A. J. Millis, A. I. Lichtenstein, A. N. Rubtsov, M. Troyer, and P. Werner, Rev. Mod. Phys. 83, 349 (2011).
- [79] B. Bauer, L. D. Carr, H. G. Evertz, A. Feiguin, J. Freire, S. Fuchs, L. Gamper, J. Gukelberger, E. Gull, S. Guertler, A. Hehn, R. Igarashi, S. V. Isakov, D. Koop, P. N. Ma, P. Mates, H. Matsuo, O. Parcollet, G. Pawowski, J. D. Picon, L. Pollet, E. Santos, V. W. Scarola, U. Schollwöck, C. Silva, B. Surer, S. Todo, S. Trebst, M. Troyer, M. L. Wall, P. Werner, and S. Wessel, Journal of Statistical Mechanics: Theory and Experiment 2011, P05001 (2011).
- [80] M. Wallerberger, A. Hausoel, P. Gunacker, A. Kowalski, N. Parragh, F. Goth, K. Held, and G. Sangiovanni, Computer Physics Communications 235, 388 (2019).
- [81] H. Hafermann, K. R. Patton, and P. Werner, Phys. Rev. B 85, 205106 (2012).
- [82] We use a different sign convention for the vertex function f than, e.g., Ref. [9]. As a result, the vertex is given to first order as $f^{\text{ch/sp}} = U^{\text{ch/sp}} + \mathcal{O}(U^2) = \pm U + \mathcal{O}(U^2)$.
- [83] D. Hirschmeier, "Dual fermion approach to phase transitions in the hubbard model," (2018).
- [84] J. Kaufmann, P. Gunacker, and K. Held, Phys. Rev. B 96, 035114 (2017).
- [85] E. G. C. P. van Loon, H. Hafermann, and M. I. Katsnelson, Phys. Rev. B 97, 085125 (2018).
- [86] X. Wang, M. J. Han, L. de' Medici, H. Park, C. A. Marianetti, and A. J. Millis, Phys. Rev. B 86, 195136 (2012).
- [87] C. Platt, W. Hanke, and R. Thomale, Advances in Physics **62**, 453 (2013), https://doi.org/10.1080/00018732.2013.862020.
- [88] A similar idea was used in Ref. [74] to improve the feasibility of the DMFT susceptibility.
- [89] G. Li, N. Wentzell, P. Pudleiner, P. Thunström, and K. Held, Phys. Rev. B 93, 165103 (2016).

- [90] E. G. C. P. van Loon, A. I. Lichtenstein, M. I. Katsnelson, O. Parcollet, and H. Hafermann, Phys. Rev. B 90, 235135 (2014).
- [91] E. G. C. P. van Loon, H. Hafermann, A. I. Lichtenstein, and M. I. Katsnelson, Phys. Rev. B 92, 085106 (2015).
- [92] The minus sign for the impurity vertex $\lambda^{\rm s}$ in Eq. (29) is plausible because Eq. (31) is quadratic in $\lambda^{\rm s}$. The latter is given to leading order by -1 [59], so Eq. (29) leads to an overall minus sign for the leading order of Π , as expected for the singlet channel [76].
- [93] $F_{kk'q}^{\rm s} = \frac{1}{2} F_{kk',q-k-k'}^{\rm ch} \frac{3}{2} F_{kk',q-k-k'}^{\rm sp}$.
- [94] In the calculation of the self-energy via Eq. (14) it is convenient to bring all vertex components into their channel-native form [45].
- [95] C. Hille, F. B. Kugler, C. J. Eckhardt, Y.-Y. He, A. Kauch, C. Honerkamp, A. Toschi, and S. Andergassen, "Quantitative functional renormalization-group description of the two-dimensional hubbard model," (2020), arXiv:2002.02733.
- [96] C. J. Eckhardt, G. A. H. Schober, J. Ehrlich, and C. Honerkamp, Phys. Rev. B 98, 075143 (2018).
- [97] C. J. Eckhardt, "Class to handle formfactor objects ..." https://github.com/ce335805/FF (2020).
- [98] F. Krien, A. I. Lichtenstein, and G. Rohringer, "Fluctuation diagnostic of the nodal/antinodal dichotomy in the hubbard model at weak coupling: a parquet dual fermion approach," (2020), arXiv:2010.05935.
- [99] In general only one of the momenta \mathbf{k} , \mathbf{q} can be mapped to the irreducible Brillouin zone, therefore, $\Lambda(k,q)$ needs to be stored for $N_k^{\mathrm{irr}} N_q$ momenta.
- [100] R. Blankenbecler, D. J. Scalapino, and R. L. Sugar, Phys. Rev. D 24, 2278 (1981).
- [101] J. Gukelberger, E. Kozik, and H. Hafermann, Phys. Rev. B 96, 035152 (2017).
- [102] E. Burovski, N. Prokof'ev, B. Svistunov, and M. Troyer, New Journal of Physics 8, 153 (2006).
- [103] J. Kanamori, Prog. Theor. Phys. 30, 275 (1963).
- [104] The particle-particle screening is given as [76] $\lambda_{\nu\omega}^{\text{Kanamori}} = -\frac{1}{2} \sum_{\nu'} (\nabla_{\nu\nu',\omega+\nu+\nu'}^{pp,s} U^{\text{s}}) g_{\nu'} g_{\nu'+\omega}.$
- [105] The horizontal SBE vertex ∇^{ph} does not contribute to λ^{sp} , which is (horizontally) irreducible with respect to the bare interaction [76].
- [106] In the doped case we fixed the filling of the DMFT calculation to DiagMC@DF, n=0.76. As a result, the density of the BEPS calculations is slightly off by ± 0.008 and it would be desirable to fix the chemical potential. This requires to couple our BEPS implementation self-consistently to the w2dynamics impurity solver, which we leave for future work.
- [107] P. Gunacker, M. Wallerberger, T. Ribic, A. Hausoel, G. Sangiovanni, and K. Held, Phys. Rev. B 94, 125153 (2016).
- [108] A. Tagliavini, S. Hummel, N. Wentzell, S. Andergassen, A. Toschi, and G. Rohringer, Phys. Rev. B 97, 235140 (2018).
- [109] J. Kaufmann, P. Gunacker, A. Kowalski, G. Sangiovanni, and K. Held, "Symmetric improved estimators for continuous-time quantum monte carlo," (2019), arXiv:1906.00880.
- [110] A. Tanaka, Phys. Rev. B 99, 205133 (2019).
- [111] R. Žitko and T. Pruschke, Phys. Rev. B 79, 085106 (2009).

- [112] K. Yang and N.-H. Tong, "Dynamical spectral function from numerical renormalization group: A full excitation approach," (2020), arXiv:2006.16488.
- [113] F. Krien, A. Kauch, and K. Held, "Tiling with triangles: parquet and gw methods unified," (2020), arXiv:2009.12868.
- [114] T. Ayral and O. Parcollet, Phys. Rev. B 94, 075159 (2016).
- [115] V. Janiš and V. Pokorný, Phys. Rev. B 90, 045143 (2014).
- [116] T. Ribic, G. Rohringer, and K. Held, Phys. Rev. B 93, 195105 (2016).
- [117] A. Kauch, P. Pudleiner, K. Astleithner, T. Ribic, and K. Held, "\(\pi\)-tons generic optical excitations of correlated systems," (2019), arXiv:1902.09342.
 [118] P. M. Bonetti, "Accessing the ordered phase of corre-
- [118] P. M. Bonetti, "Accessing the ordered phase of correlated fermi systems: vertex bosonization and mean-field theory within the functional renormalization group," (2020), arXiv:2007.10661.
- [119] C. Hille, D. Rohe, C. Honerkamp, and S. Andergassen, "Pseudogap opening in the two-dimensional hubbard model: a functional renormalization group analysis," (2020), arXiv:2003.01447.
- [120] F. B. Kugler and J. von Delft, New Journal of Physics 20, 123029 (2018).
- [121] F. B. Kugler and J. von Delft, Phys. Rev. B 97, 035162 (2018).
- [122] A. Tagliavini, C. Hille, F. B. Kugler, S. Andergassen, A. Toschi, and C. Honerkamp, SciPost Phys. 6, 9 (2019).
- [123] P. Chalupa et al., in preparation.
- [124] C. Taranto, S. Andergassen, J. Bauer, K. Held, A. Katanin, W. Metzner, G. Rohringer, and A. Toschi, Phys. Rev. Lett. 112, 196402 (2014).
- [125] N. Wentzell, C. Taranto, A. Katanin, A. Toschi, and S. Andergassen, Phys. Rev. B 91, 045120 (2015).
- [126] A. A. Katanin, Phys. Rev. B 99, 115112 (2019).
- [127] T. Schäfer, A. A. Katanin, K. Held, and A. Toschi, Phys. Rev. Lett. 119, 046402 (2017).
- [128] L. Del Re, M. Capone, and A. Toschi, Phys. Rev. B 99, 045137 (2019).
- [129] G. Sangiovanni, A. Toschi, E. Koch, K. Held, M. Capone, C. Castellani, O. Gunnarsson, S.-K. Mo, J. W. Allen, H.-D. Kim, A. Sekiyama, A. Yamasaki,

- S. Suga, and P. Metcalf, Phys. Rev. B **73**, 205121 (2006).
- [130] C. Taranto, G. Sangiovanni, K. Held, M. Capone, A. Georges, and A. Toschi, Phys. Rev. B 85, 085124 (2012).
- [131] D. Geffroy, J. Kaufmann, A. Hariki, P. Gunacker, A. Hausoel, and J. Kunes, Phys. Rev. Lett. 122, 127601 (2019).
- [132] A. Niyazi, D. Geffroy, and J. Kune, Physical Review B 102 (2020), 10.1103/physrevb.102.085159.
- [133] P. M. Bonetti, J. Mitscherling, D. Vilardi, and W. Metzner, Phys. Rev. B 101, 165142 (2020).
- [134] A. Toschi, G. Rohringer, A. Katanin, and K. Held, Annalen der Physik 523, 698 (2011).
- [135] A. Galler, P. Thunström, P. Gunacker, J. M. Tomczak, and K. Held, Phys. Rev. B 95, 115107 (2017).
- [136] J. Kaufmann, C. Eckhardt, M. Pickem, M. Kitatani, A. Kauch, and K. Held, "Self-consistent ab initio dγa approach," (2020), arXiv:2010.03938 [cond-mat.str-el].
- [137] L. Del Re and A. Toschi, in preparation.
- [138] C. Slezak, J. M., T. Maier, and J. Deisz, J. Phys.: Condens. Matter **21**, 435604 (2009).
- [139] Regarding prefactor $\mp \frac{1}{2}$ of pp-channel see Ref. [37].
- [140] In principle, we could avoid the transformation of Δ in Eq. (D1) and instead transform $\Lambda(\mathbf{k}, \mathbf{q})$ to the form-factor basis with respect to \mathbf{k} , obtain $\Delta^{ph}(\ell, \ell', \mathbf{q}) = \Lambda(\ell, \mathbf{q})W(\mathbf{q})\Lambda(\ell', \mathbf{q})$, and then follow the steps in Eq. (D2) to treat the momentum shifts of Δ in the ladder kernel S given by Eqs. (25a)-(25d). One may thus avoid \mathbf{k} -dependence of Λ alltogether, but the performance gain is limited and the procedure introduces a further truncation error which worsens the convergence with respect to the form-factor cutoff N_{ℓ} . We therefore use the truncated unity only to treat the momentum shifts of the vertex M.
- [141] G. Rohringer, New routes towards a theoretical treatment of nonlocal electronic correlations, PhD Thesis.
- [142] E. G. C. P. van Loon, F. Krien, and A. A. Katanin, Phys. Rev. Lett. 125, 136402 (2020).
- [143] E. G. C. P. van Loon, F. Krien, H. Hafermann, A. I. Lichtenstein, and M. I. Katsnelson, Phys. Rev. B 98, 205148 (2018).