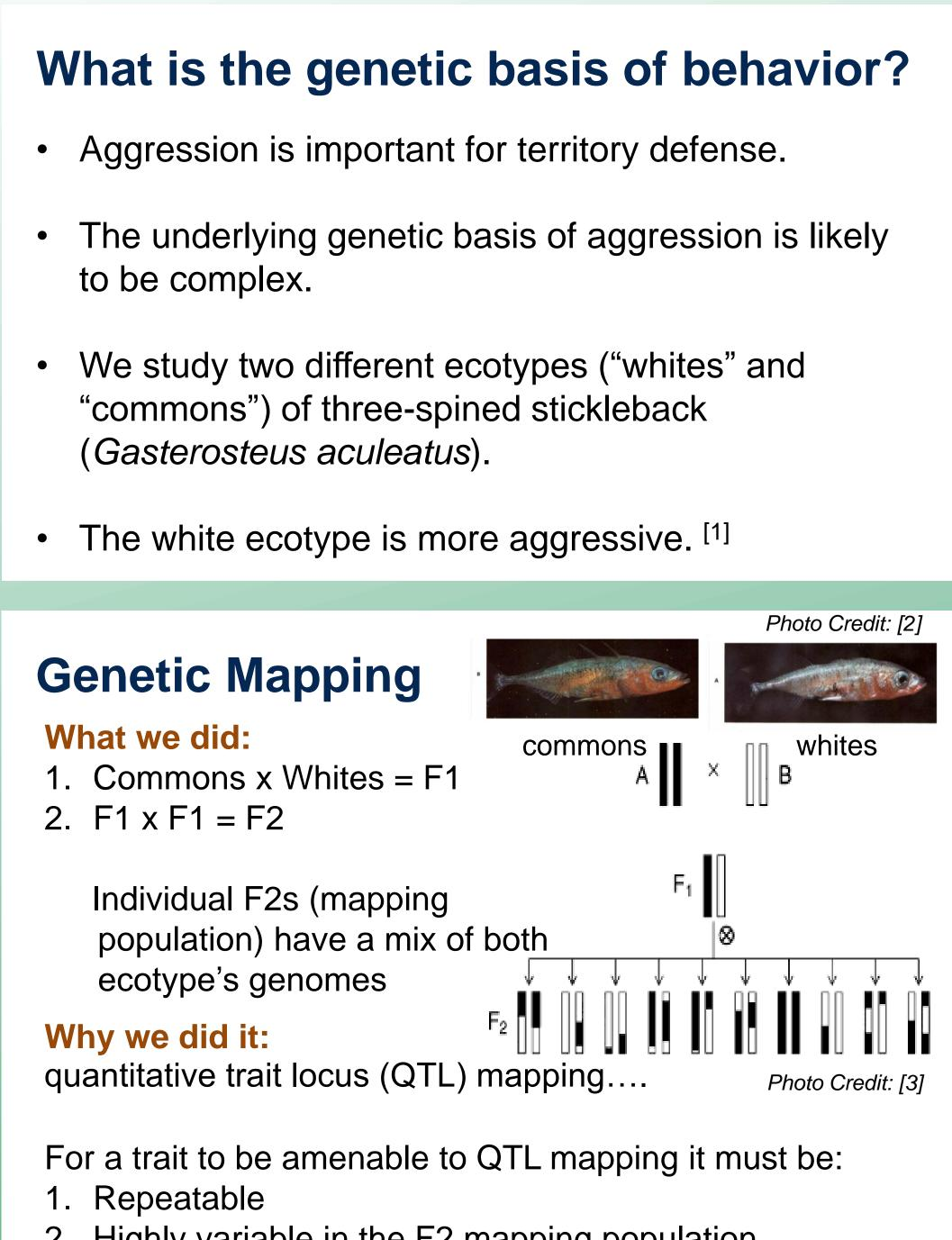
The Genetics of Aggression in Unique Three-Spined Stickleback Populations

Megan Tucker,¹ Colby Behrens,² and Dr. Alison M. Bell ²³

¹Malcolm X College, City Colleges of Chicago, Chicago, Illinois ²Department of Evolution, Ecology, and Behavior, School of Integrative Biology, University of Illinois at Urbana-Champaign ³Carl R. Woese Institute for Genomic Biology, University of Illinois at Urbana-Champaign



2. Highly variable in the F2 mapping population


Questions

1. Is aggression repeatable?

2. How does aggression vary in the F2s?

Behavioral Assay

Each male was confronted with a territorial intruder in a flask; no fish were harmed during these trials.

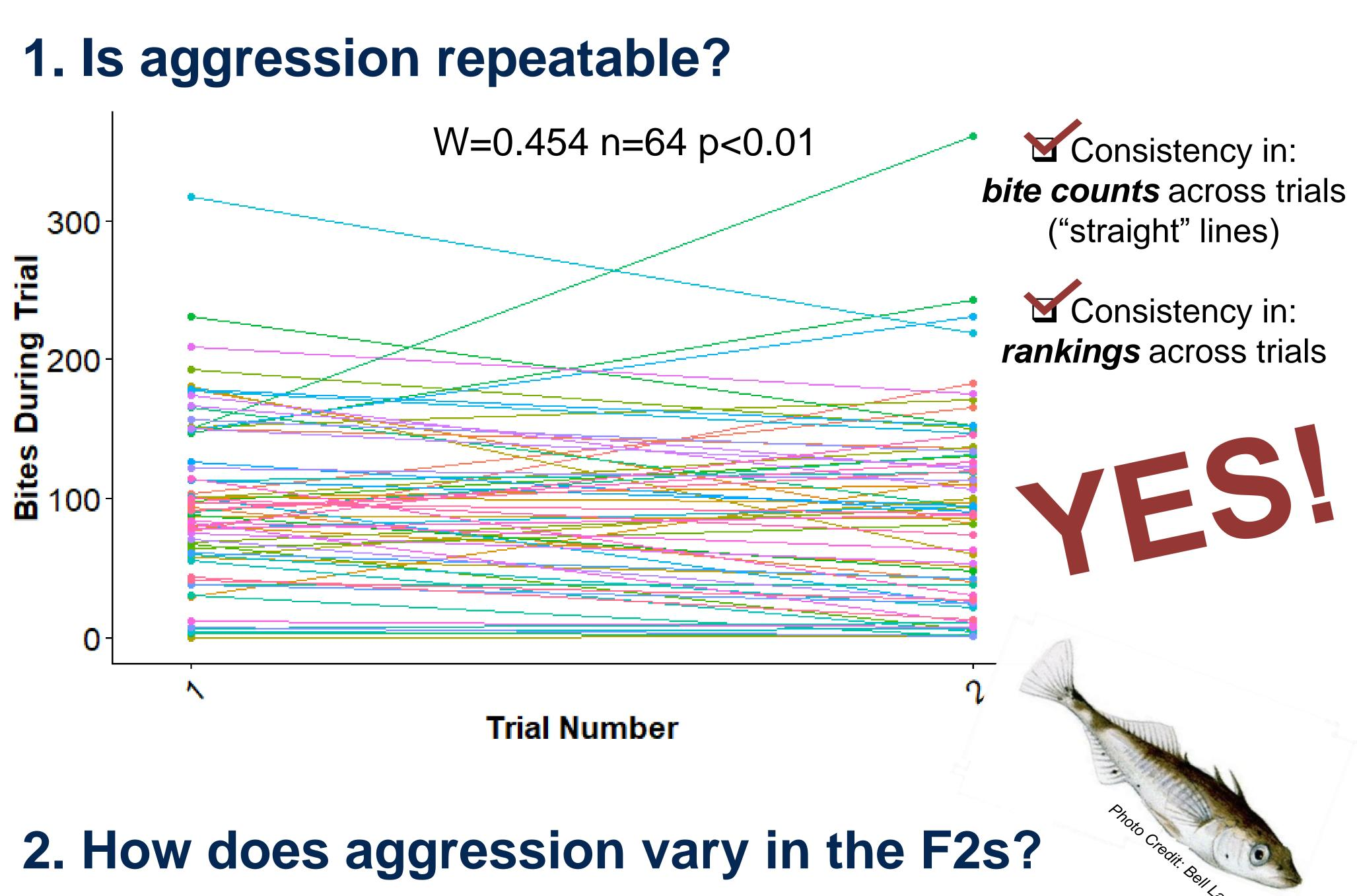


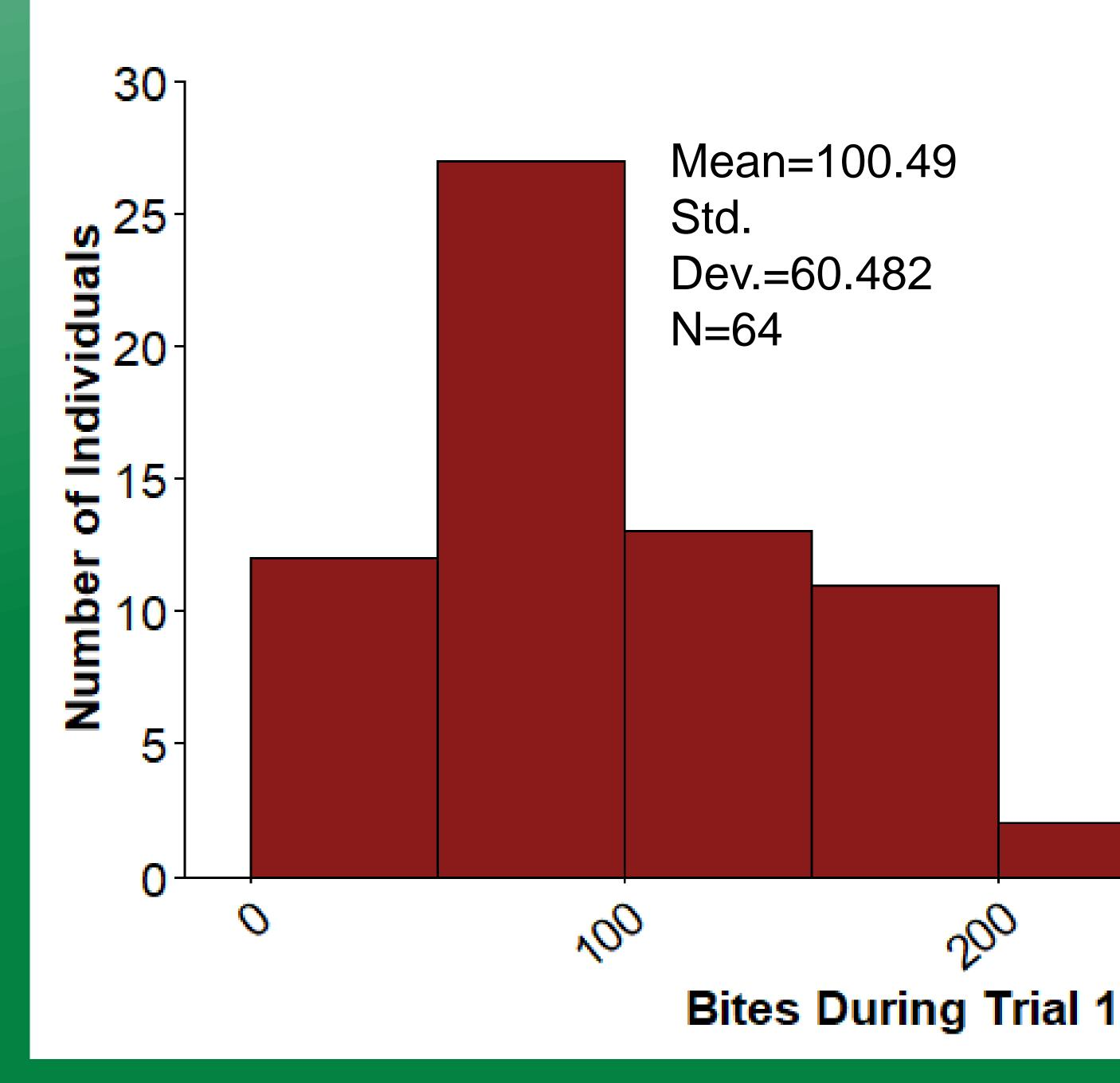
For five minutes the number of times the male bit at the intruder was recorded.

Each male was observed in two trials separated by ≥ 1 day.

Photo Credit: Bell Lab

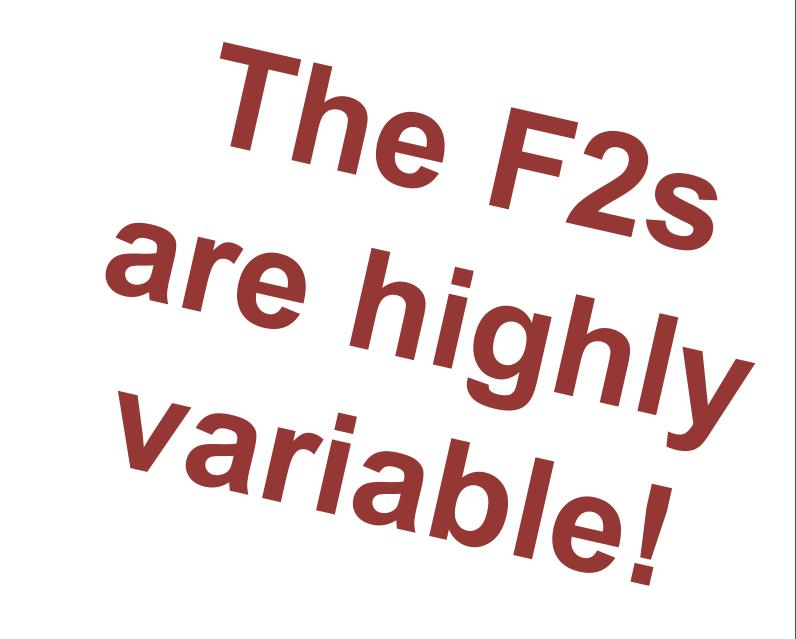












20

Conclusions & Future Work

- Some individual male F2s are consistently more aggressive than others.
- Levels of aggression are highly variable among the F2s.
- These results suggest that this trait is amenable to QTL mapping.
- We are currently phenotyping additional F2s to increase the sample size.
- Future studies will genotype the F2s at marker loci distributed throughout the genome to identify loci which contribute to aggressive behavior.
- This study highlights the advantages of studying natural variation in order to understand the genetic basis of complex traits such as behavior.

References

Acknowledgments

01 to AMB.

Lily Wilcock.



- [1] Haley, A. L. (2018). Nuptial colouration and breeding behaviour in the white Threespine Stickleback (Gasterosteus aculeatus). Honors Thesis, St. Mary's University
- [2] Blouw, D. M., & Hagen, D. W. (1990). Breeding ecology and evidence of reproductive isolation of a widespread stickleback fish (Gasterosteidae) in Nova Scotia, Canada. Biological Journal of the Linnean Society, 39(3), 195–217. https://doi.org/10.1111/j.1095-8312.1990.tb00512.x
- [3] Zhang, Yuan-Ming. (2012). F2 designs for QTL analysis. Methods in molecular biology (Clifton, N.J.). 871. 17-29. 10.1007/978-1-61779-785-9_2.



- Financial support was provided by the National Science roundation under grant #NSF REU 1950819/1950786, as part of the Phenotypic Plasticity Research Experience for Community College Students, through the University of Illinois at Urbana-Champaign Institute for Genomic Biology and Parkland College. http://precs.igb.illinois.edu/
- Additional funding provided to Bell Lab by NIH MIRA 1R35GM139597-
- Guidance and support provided by project PIs Dr. C. Britt Carlson, and Dr. Nathan E. Schroeder as well as technical and DAR support staff at Morrill Hall and the Institute for Genomic Biology.
- Additional instruction in R and RStudio provided by Erinn Dady and