

GSBS NEWS

GRADUATE SCHOOL of BIOMEDICAL SCIENCES at Houston

DEGREES OF DISCOVERY

Commencement 2008



The University of Texas Health Science Center at Houston

The University of Texas M. D. Anderson Cancer Center



THE UNIVERSITY of TEXAS HEALTH SCIENCE CENTER AT HOUSTON THE UNIVERSITY OF TEXAS MD ANDERSON CANCER CENTER Making Cancer History™

Benefactor News

TABLE OF CONTENTS

- 2 BENEFACTOR NEWS
- 3 DEAN'S NOTES
- 4 Graduating Class 2007-2008
- 8 Commencement Address Dr. Gail Cassell
- 11 Commencement Greetings Dr. Edgar T. Walters Faculty President
- 12 Commencement Photos
- 15 Faculty Membership Report
- 17 FACULTY NEWS
- 18 STUDENT AWARDS
- 20 Student News Student Outreach
- 21 THOMAS GOKA Assistant Dean for Outreach & Minority Affairs
- 22 Special Thanks & Gratitude Alumni Spotlight
- 23 Alumni News

BACK COVER

Message to the Alumni: Ben Thomas, Ph. D. President 2007-2008 GSBS Alumni Association

FIRST LEGACY ENDOWMENT Award Established



While thinking about a 'milestone' birthday this year, Harry Gee, Jr., a noted immigration attorney here in Houston, who was born in China, wanted to do something to 'give back.' To that end, he and his wife Antje have created a unique endowment which will provide an opportunity for exceptional international students from China, Germany, Mexico and the Philippines as they to come to Houston and seek a Ph.D. degree at The University of Texas Graduate School of Biomedical Sciences.

Mr. Gee built his practice locally following a B.A. from Rice University and a J.D. from The University of Texas Law School in Austin. He is a past president of the National Asian Pacific American Bar Association, past chairman of the Texas Chapter of the American Immigration Lawyers Association, past member of the Board of Governors of the American Immigration Lawyers Association and the State Bar of Texas, recipient of the prestigious Leon Jaworski Award from the Houston Bar Association Auxiliary, recipient of the Spirit Award from the American Bar Association and a member of the Greater Houston Partnership and has been active in all facets of the Asian community. Not only has he given support and guidance to educational institutions throughout the city and Texas, including UT Health Science Center, Rice University, the University of Houston Central Campus, Downtown and Clear Lake, the University of St. Thomas and The University of Texas at Austin, but he and Antje have hosted international students in their home for Thanksgiving

The Gees wished to honor and strengthen educational ties with the countries of their families' heritage while starting a legacy for generations of research scientists ahead—the very ones who will help find answers to health issues that face us all.

To quote Mr. Gee, "This scholarship endowment is established to celebrate the power of education and the difference it has made in our lives. Our family has always believed in assisting these young people who might dream of getting an education that was not easily accessible."

FRONT COVER

This picture was taken at the Khumbu Ice Fall, 17,600 feet above sea level, which lies on the border of Tibet and Nepal at the Khumbu Glacier. GSBS Faculty member **Phillip Carpenter, Ph.D.**, left, is seen here with his crew after a nine day hike through Sagarmatha National Park.





New Colleagues Can Stimulate Improvements in Education and Research

Scientists are accustomed to change in biomedical research and recognize that it plays an important role in shaping our thinking. New discoveries by others prompt us to reconsider our ideas: new data challenges us to reconsider long-held hypotheses; advances in instrumentation and methodology enable new insights. Discussions with new colleagues can be very thoughtprovoking – especially their comments and questions when we describe our research, and this is an argument for the recruitment of new faculty and leaders. In an analogous way, discussions with new colleagues and institutional leaders can stimulate new ideas about our educational programs.

Both of our parent institutions have recently undergone major changes in leadership and have recruited, or are making plans to recruit, new leaders and faculty members at a greater rate than at any time since I joined the Faculty in 1972. The University of Texas Health Science Center at Houston has recently named a new president, Dr. Larry Kaiser, and a new dean of the UT-School of Public Health, Dr. Roberta Ness. Last year the Health Science Center named a new dean of the Medical School, Dr. Giuseppe Colasurdo, and The University of Texas M. D. Anderson Cancer Center created a new position of provost and chief academic officer filled by Dr. Ray DuBois.

I have spent a considerable amount of time speaking with these leaders about the Graduate School of Biomedical Sciences and had lengthy discussions with Drs. Willerson and Mendelsohn about important new issues such as the length of time institutional stipend support is provided for each student. It became quite clear that all these individuals are strong supporters of graduate education, and our discussions prompted me to review the way we do certain things at GSBS. Other individuals and groups such as the Graduate Education Committee at M. D. Anderson and the Graduate Student Education Committee at the Medical School also seem to be having similar thoughts, and the Graduate School Faculty and standing committees have likewise initiated discussions about many key issues, e.g., admissions prerequisites, the timing and nature of the candidacy exam, translational research training opportunities, qualifications and expectations for appointment to the GSBS Faculty, recognition of excellence in graduate teaching, career development activities for students, to name a few.

These issues are increasingly important because of critical changes in our external environment, but regardless of the catalyst, the issues are important and timely, and deserve serious dialogue about them. As these are primarily academic issues they will be decided by the Faculty, however here are three precepts that would be useful to keep in mind during the process. First, carefully consider data from: GSBS students and alumni on the metrics they believe are important, from our aspirational peer institutions, and from research findings about graduate education principles and best practices—in short, rely on data more than anecdote. Second, even if a practice or policy is working well, consider ways to improve it-this is the essence of continuous quality enhancement, a valuable standard. Third, if the purpose of change is

to improve, change itself is not the inherent goal, so before altering a process that has been effective, be able to clearly state the anticipated enhancement in quality that would result from the change, and the metrics to monitor the impact.

As a scientist and faculty member as well as dean I recognize that good biomedical research involves a clear, testable hypothesis with appropriate specific aims to assess it. To employ a similar approach to educational programs and administration would improve the quality of our academic mission.

Best regards,

Deorge

George



2007-2008 GRADUATES

Atkins, Kristal (Nachum Dafny, Ph.D.) phantom Behavioral and neurophysiological mechanisms underlying psychostimulants Bell, Corinne (Jagannadha Sastry, Ph.D.) Characterization of a mutant cholera toxin as a mucosal adjuvant Bradley, William (Osama Mawlawi, Ph.D.) Partial volume correction of lung nodules using PET/CT (Thomas Guerrero, M.D., Ph.D.) Castillo, Richard *CT*-based pulmonary compliance imaging in rodents **Rother**, Joshua (Danielle Garsin, Ph.D.) Chavez, Violeta Oxidative stress enzymes are required for DAF-16 mediated immunity due to generation of reactive oxygen species by C. elegans (Dean Tang, Ph.D.) Chen, Xin *Targeting the SV40 T/t to the CK5 cellular compartment in transgenic* mice Salo, Erin Curtis, Leigh (Roger Janz, Ph.D.) *The role of syntaxin 3B in retinal ribbon synapses* Defant, Jennifer (Alex Vidaeff, M.D.) Seth, Sarah Preeclampsia and the trisomy 21 conceptus Deng, Binbin (Z. Hong Zhou, Ph.D.) Cryo-electron tomography study of Kaposi's sarcoma-associated Spikes, Sara herpesvirus Dickinson, Renee (Richard Wendt, Ph.D.) *Technical impovement of lymphoscintigraphy* Spurck, Lauren (M. Neal Waxham, Ph.D.) Goins, Aron Crowding and size effects on probe microviscosity for polymer cytosolic mimicry Stanford, Amy Hernandez, Joseph (Janet Price, D. Phil.) The chemokine receptor CXCR4 and its role in host-tumor interactions *in breast cancer metastasis* Stevens, Blair (Thomas Goka, Ph.D.) Huynh, Ly Cysteine-switch control of the Ras/Raf/MEK/ERK pathway in COS-7 Sullivan, Cathy and breast cancer cells (Kim-Anh Do, Ph.D.) Jackson, Lori Advancing knowledge about prostate cancer progression: analyzing studies using biomarkers and regulatory factors Jensen, Kathleen (Raymond Meyn, Ph.D.) Characterization of the role of Bcl-2 in modulation of intracellular Teakell, Scott glutathione Langmeyer, Stacy (Judith Smith, D. Pharm.) response Utilization of an ex vivo placental perfusion model to predict potential fetal exposure to carboplatin utilized in the treatment of cancer during pregnancv Lazar, Susannah (David Followill, Ph.D.) Risk of secondary fatal malignancies from Hi-Art Tomotherapy Liu, Xiuping (Randy Legerski, Ph.D.) Involvement of mismatch repair factors in DNA interstrand cross-link repair Lu, Jun (Randy Johnson, Ph.D.) Uffort, Deon The role of mammalian salvador in mouse mammary gland development Merritt, William (Menashe Bar-Eli, Ph.D.) Effects of targeting IL-8 on ovarian cancer McNair, Lauren (Michael Gambello, M.D., Ph.D.) Epidemiologic characteristics of renal agenesis Mull, Benjamin (Khandan Keyomarsi, Ph.D.)

Role and consequences of cyclin posttranslational modification

Nitsch, Paige

(Geoffrey Ibbott, Ph.D.)

Assessment of CyberKnife's heterogeneity dose calculation algorithm and respiratory tracking system using an anthropomorphic thorax phantom

Plimack, Elizabeth(Jean Pierre Issa, M.D.)Epigenetic modulation of immunotherapeutic pathways in renal cell
carcinoma and melanoma

Rivera Del Valle, Nilsa (Joya Chandra, Ph.D.) Genetic susceptibility to organophospahte toxicity in a group of migrant seasonal farmworker (MSF) women of Mexican origin residing in Texas

Rother, Joshua(Daniel Jones, M.D., Ph.D.)RASSF1A methylation silencing as a correlate of therapy responseand MAPK activation in melanoma.

Roybal, Jonathon (Jonathan Kurie, M.D.) Mechanism of stromal cell chemoattraction in cellular models of mouse lung adenocarcinoma

Salo, Erin(Miguel Rodriguez-Bigas, M.D.)Survey of the cancers and genotype-phenotype correlations in the
HNPCC patient population at U.T. M.D. Anderson Cancer Center

Seth, Sarah(Sarah Noblin, M.S.)Exploring the role of religion and spirituality in amniocentesisdecision-making among Latinas

Spikes, Sara(Gregory May, Ph.D.)The role of gliotoxin in aspergillus fumigatus pathogenesis and
specific gene expression

Spurck, Lauren (Alex Vidaeff, M.D.) First trimester combined screening: impact on uptake of invasive procedures in AMA women

Stanford, Amy(Sarah Noblin, M.S.)Expanded newborn screening in Texas: a survey and educational
module addressing the knowledge of pediatric residents

Stevens, Blair(Claire Singletary, M.S.)Effect of miscarriage risk in amniocentesis decision-making

Sullivan, Cathy(Terri King, Ph.D.)The impact of genes in glucose metabolism on rostral lesion location
in patients with spina bifida meningomyelocele

Tavana, Bahareh(Zahid Siddik, Ph.D.)Downregulation of p21 induces cisplatin resistance in ovarian tumorcells harboring wild-type p53

Teakell, Scott(Varsha Gandhi, Ph.D.)The role of p53 and p22 on 8-Chloro-Adenosine-induced cellularresponse

Tipps, Catherine(Jacqueline Hecht, Ph.D.)Trisomy 21, 18, and 13 in Texas: prevalence and mortality study

Tschirgi, Matthew(Karen Lu, M.D.)Knowledge, attitudes, and opinions of physicians regarding
preimplantation genetic diagnosis for hereditary cancer
predisposition syndromes


Tseng, Jui-chuan(William Plunkett, Ph.D.)Cellular and molecular pharmacology of the S-phase checkpoint
pathway: a mechanism for cell survival

Uffort , Deon(Julie Ellerhorst, M.D., Ph.D.)The regulation of the inducible nitric oxide synthase via the mitogen-
activated protein kinase pathway through NF-kappaB activityWarren, Whitney(Geoffrey Ibbott, Ph.D.)Evaluation of BANG polymer gel dosimeters in proton beams

Zhai, Xiaodong(Qingyi Wei, M.D., Ph.D.)Genetic variants of the NEIL1 and NEIL2 genes and risk/
progression of oral cavity and oropharyngeal cancer in a
non-hispanic white population - a case control analysis

2007-2008 GRADUATES Barbu, Elena (Magnus Hook, Ph.D.) Characterization of staphylococcus aureus adhesins important for respiratory tract infectio **Billard**, Matthew (Bradley McIntyre, Ph.D.) Diversity in T cell costimulation by alpha4beta1 integrin **Cosme-Blanco**, Wilfredo (Sandy Chang, M.D., Ph.D.) (Robert Newman, Ph.D.) Boik, John Role of telomere dysfunction, DNA damage response and P53 Rational preclinical design and screening of multi-drug cancer mutations in tumorigenesis and aging Carmon, Kendra (David Loose, Ph.D.) Dane, Christopher (Dihua Yu, M.D., Ph.D.) SFRP4 regulation of WNT7A signaling and cellular proliferation 14-3-3 zeta overexpression in early stage breast disease and tumor in the endometrium progression **Carter**, Jennifer (Subrata Sen, Ph.D.) Dembinski, Jennifer (Michael Andreeff, M.D., Ph.D.) High-resolution microarray analyses of chromosome 20q Examination of the engraftment of exogenous mesenchymal stem amplicon in human colon cancer metastasis model systems cells in ovarian tumors and their potential use as delivery vehicles (Miles Wilkinson, Ph.D.) Chang, Yao-Fu *for therapeutic* T-cell receptor nonsense-associated altered splicing **Dunlap**, Sarah (Wei Zhang, Ph.D.) Chari, Nikhil (Timothy McDonnell, M.D., Ph.D.) Elucidation of the role of IGFBP2 in glioma progression using a Homeostatic transcriptional regulation of bcl-2 in the epidermis glial-specific transgenic mouse model Cheung, Hannah (Gilbert Cote, Ph.D.) Duramad, Omar (F. Xiao-Feng Qin, Ph.D.) Glioma-specific alternative RNA splicing: a role for Characterization of tumor-associated Foxp3+ regulatory cells and polypyrimidine tract binding protein denovo induction by the tumor microenvironment Cheng, Hanyin (Robert Kirken, Ph.D.) **Ewald**, Brett (William Plunkett, Ph.D.) Identification and functional characterization of novel The molecular mechanisms of sensing nucleoside phosphotyrosine and phosphoserine residues in the Interleukin-2 analogue-induced DNA damage receptor complex Fu, Lingchen (Richard Ford, M.D., Ph.D.) Chi, Pai-Chun (Tinsu Pan, Ph.D.) BLyS/BAFF-R signaling pathway in aggressive non Hodgkin's lym-Thoracic cancer imaging with PET/CT in radiation oncology phoma B cell and normal peripheral blood B lymphocyte Chung, Charles Choonho (James Hixson, Ph.D.) Fu, Xeyao (William Klein, Ph.D.) Characterization of glucocorticoid receptor (NR3C1) gene Mouse retinal development: role of cell adhesion and polymorphisms and a family-based association study with mechanism of gene regulation hypertension GRADUATION CELEBRATION!

Pre-Commencement celebration hosted by the GSBS Alumni Association. Steering Committee members welcomed the soon-to-be graduates and alumni.



2007-2008 GRADUATES

(Sankar Maity, Ph.D.) Luo, Rong CCAAT-Binding Factor (CBF) function in endoplasmic reticulum stress response Guo. Lei (William Plunkett, Ph.D.) Mak, Solida (James Hixson, Ph.D.) *The mechanism of action of a novel benzo*[*c*]*phenanthridine* Expression study of atherosclerotic mouse aorta revealed significant alkaloid, NK314 and the cellular responses disturbance of calcium signaling pathway Hadjifrangiskou, Maria (Theresa Koehler, Ph.D.) Marks, Hilary (Sara Peleg, Ph.D.) Cis-acting elements and developmental regulators govern toxin gene New insights into the role of the duodenal vitamin D receptor in calexpression in Bacillus Anthracis cium homeostasis Heallen, Todd (Jill Schumacher, Ph.D.) (John Hazle, Ph.D.) Marsh, Rebecca Identification and analysis of novel mitotic inhibitors of the caenorhab-Measuring treatment response in irradiated murine tumors with diffuditis elegans aurora B kinase *sion-weighted magnetic resonance imaging* Hong, Sung Ki (David Johnson, Ph.D.) McAuliffe, John (Jonathan Trent, M.D., Ph.D.) The connection between E2F and ATM in P53-dependent Molecular mechanisms of response in gastrointestinal stromal tumors apoptosis treated with Imatinib Mesylate Hu, Zhiying (Miles Wilkinson, Ph.D.) McDermott, Alanna (Dianna Cody, Ph.D.) Downstream targets of the RHOX5 homeobox gene Validating pediatric CT surface and organ doses predicted by Monte Huang, Feng-Ju (Suyun Huang, M.D., Ph.D.) Carlo simulations using point dosimeter measurements The role and mechanism of suppressor of cytokine signaling 1 in brain McGill, Melanie (Steven Norris, Ph.D.) metastasis Characterization of humoral immune responses against treponema Huang, Helen (Joseph Alcorn, Ph.D.) pallidum antigens Post-transcriptional regulation of human pulmonary surfactant pro-McKeller, Morgan (Hector Martinez-Valdez, M.D., Ph.D.) tein B (SP-B) mRNA Vital function for PRELI and essential requirement for its LEA Imam, Jaafer (Miles Wilkinson, Ph.D.) motif Regulation of RNA splicing by nonsense mutations Meaux, Stacie (Ambro van Hoof, Ph.D.) (Michelle Barton, Ph.D.) Johnson, Amber The role of the cap and poly (A) tail in mRNA metabolism Hypoxia-induced transcriptional regulation through chromatin modifi-Melancon, Marites (Chun Li, Ph.D.) cations and NC2 function Near infrared activatable nanocarriers for selective cancer Kadara, Humam (Reuben Lotan, Ph.D.) diagnosis and treatment Reactive oxygen species-dependent mechanisms of Meng, Qingchang (Rakesh Kumar, Ph.D.) N-(4-hydroxyphenyl) retinamide (4HPR)-induced apoptosis in human Regulation of Poly-C-RNA binding protein 1 functions by PAK1 carcinoma cells signaling Kilpatrick, Shannan (Jeffrey Frost, Ph.D.) **Merritt**, Thomas (Jacqueline Hecht, Ph.D.) Analysis of expression and localization of the RHOA GEF NET1 in Studies of pseudoachondroplasia chondrocytes and knockdown of the invasive ductal carcinoma of the breast cartilage oligomeric matrix protein Knisley, Alyssa (Jennifer Hoskovec, M.S.) Mitchell, Eugena (Anne Sereno, Ph.D.) Maternal serum screening: does the frequency of abnormal Effects of early and late lesion of orbital frontal cortex on visual proresults vary with ethnicity cessing of faces in rhesus macaques (Macaca Mulatta) Kry, Stephen (Mohammad Salehpour, Ph.D.) Murray, Mollianne (Khandan Keyomarsi, Ph.D.) The development and validation of a Monte Carlo model for The differential staurosporine mediated G1 arrest in normal versus *calculating the out-of-field dose from radiotherapy treatments* tumor cells is dependent on the retinoblastoma and Chk1 proteins Leduc, Magalie (James Hixson, Ph.D.) Nelson, Christopher (George Starkschall, Ph.D.) Identification of genetic variation influencing apoE levels: Reduction of tumor motion and setup uncertainties in the radiation follow-up of genome scans in GENOA therapy of lung tumors Lee, Dung-Fang (Mien-Chie Hung, Ph.D.) **Orvis**, Grant (Richard Behringer, Ph.D.) Role of IkappaB kinase beta in inflammation-mediated breast cancer Life and death of the embryonic female reproductive tract development (Stephanie Watowich, Ph.D.) Panopoulos, Athanasia Liu, Pu (Randy Johnson, Ph.D.) The role of STAT3 in the emergency neutrophil response Dissecting the role of LIM homeobox gene LMX1B in the Patrawala, Lubna (Dean Tang, M.D., Ph.D.) development of ocular anterior segment *Stem-like cancer cells in human cell lines and xenografts:* (Dihua Yu, M.D., Ph.D.) Lu, Jing *identification and characterization* 4-3-3 zeta mediated epithelial-mesenchymal transition (John Spudich, Ph.D.) Phillips, Brian contributes to ErbB2-overexpressing ductal carcinoma in situ further Molecular interactions and signal transfer between sensory progression into invasive breast cancer rhodopsin-1 and its cognate transducer Lu, Weiqin (Peng Huang, M.D., Ph.D.) **Piggott**, Leslie (Carmen Dessauer, Ph.D.) Mitochondrial dysfunction leads to NOX activation: a novel Scaffolding of adenylyl cyclase by a kinase anchoring proteins mechanism to maintain high glycolysis in cancer cells

Oin. Taichun (Jean Pierre Issa, M.D.) Maximizing efficacy of the hypomethylating drug 5-AZA-2'-deoxycytidine in human leukemia Rall, Jason (Dale Hereld, M.D., Ph.D.) Xie, Ran Identification and characterization of distinct classes of cAMP-PULSE-INDUCED genes in dictyostelium discoideum invasion development Xu, Chang Reddy, Krishna (Eugenie Kleinerman, M.D.) Bone marrow-derived stem/progenitor cells play an important role Xu, Jijun in the growth of Ewing's sarcoma tumors **Rosales**, Corina (Yong-Jian Geng, M.D., Ph.D.) The role of CD1d in adipogenesis **Ross**, Jeremy (Robert Kirken, Ph.D.) Proteomic identification a nd functional characterization of prohibitin 1 and 2 in T cell activation, expansion, survival and disease Salicru, Adriano (Gailen Marshall, M.D., Ph.D.) Zhang, Jing The roles of costimulatory molecules in the cooperative effect of combination epinephrine and dexamethasone on type-1/type-2 cytokine production in tetanus-toxoid specific stimulated human peripheral blood mononuclear cells Shackleford, Terry (Francois Claret, Ph.D.) The regulation of JAB1 and its role in herceptin resistance Zhu, Keyi Song, Chunying (Rakesh Kumar, Ph.D.) TSer88 phosphorylation regulates dynein light chain 1 (DLC1) function in the mouse mammary gland Tao, Ye (Robert Schulz, Ph.D.) Identification and characterization of new genes involed in drosophila heart development Trachootham, Dunyaporn (Peng Huang, M.D., Ph.D.) Selective elimination of cancer cells by PEITC: biological basis and therapeeutic implications Valentin, Yasmine (Guillermina Lozano, Ph.D.) The p53 pathway in the homeostasis of the intestinal epithelium Wang, Ruoning (Jian Kuang, Ph.D.) ERK-MAPK-Mediated activation of CDC25 during G2/M transition Weinberg, Rebecca (John Antolak, Ph.D.) Electron intensity modulation for mixed-beam radiation therapy with an X-ray multi-leaf collimator Weragoda, Ramal (Edgar Walters, Ph.D.) Long-term hyperexcitability of sensory and motor axons in aplysia: induction by axotomy, serotonin, and transient depolarization Wilkinson, Shankavaram (Michelle Barton, Ph.D.) Tumor suppressor cross-talk: The p53 and TGF beta pathways converge to repress gene transcription Wilson, Christopher (Heinrich Taegtmeyer, M.D., D.Phil.) Adaptation and Maladaptation of heart and skeletal muscle to different diets in a rodent model of human obesity (Ambro van Hoof, Ph.D.) Wilson, Marenda Understanding the molecular mechanisms of nonstop mRNA metabolism in Saccharomyces cerevisiae

Wingate, Hannah(Khandan Keyomarsi, Ph.D.)The low molecular weight (LMW) isoforms of cyclin E provide a
novel mechanism of cell cycle deregulationXia, Xiaojun(Yinling Hu, Ph.D.)

Roles of IKKalpha in centrosome duplication and skin carcinogenesis

2007-2008 GRADUATES

Xie, Ran(Russell Broaddus, M.D., Ph.D.)S100A4 is a molecular mediator of endometrail carcinomainvasion

(Lei Li, Ph.D.) Functional analysis of BLAP75, a BLM-associated protein (Howard Gutstein, M.D.) Studies on behavioral characteristics of morphine tolerance in rats Yang, Hailing (Fernando Cabral, Ph.D.) Functional differences of beta-tubulin isotopes - a study of microtubule assembly and antimitotic drug resistance Yin, Shanghua (Fernando Cabral, Ph.D.) The relationship of mutations in alpha- and beta-tubulin to microtubule assembly and anti-mitotic drug resistance (Gary Gallick, Ph.D.) The expression and functional roles of the actin filamentassociated protein AFAP-110 in human prostate carcinoma Zhao, Ruiying (Mong-Hong Lee, Ph.D.) Impact of COP9 signalosome subunit 6 on MDM2-p63 axis in DNA damage-mediated apoptosis and tumorigenesis (David McConkey, Ph.D.) The effects of proteasome inhibition on angiogenesis and autophagy in human prostate cancer cells

GSA OFFICERS

Welcome 2008-2009 Officers:

Brett Chiquet, President UTHSC, Pediatrics Christopher Singh, Vice President UTHSC, Pathology & Laboratory Medicine Katelyn Weymouth, Secretary UTHSC, Pediatrics



Thank you 2007-2008 Officers:

Yen-Michael Hsu, Vice-President MDACC, Molecular & Cellular Oncology Melanie Dujka, President MDACC, Immunology Violetta Chavez, Secretary UTHSC, Microbiology & Molecular Genetics



COMMENCEMENT 2008 Address

GAIL CASSELL, PH.D. Vice President, Scientific Affairs & Distinguished Lilly Research Scholar for Infectious Diseases, Eli Lilly and Company

I am delighted to greet members of the University of Texas of the Health Science Center at Houston and The University of Texas M.D. Anderson Cancer Center—students, new graduates, alumni, faculty members and administrators. I am very pleased to also help welcome the many guests—especially the families and friends of today's graduates.

It is indeed an honor to be part of this event for a truly outstanding institution—one of the world's largest and best medical centers and strongest gradu-

ate programs in the health sciences. It is apparent that the leadership, especially Dean Stancel, has a clear vision of excellence in graduate education. Previous graduates are leaders in the global scientific community.



And the faculty is not only bringing great energy to the classroom and clinics but also addressing many vital areas of biomedical research. Having said that, please know I have given many lectures and speeches in my career but the one I must deliver today is the most difficult. I want to share my optimism for what has to be the best time in history for continued scientific discovery but I must balance this with the news that this is one of the most challenging times because of increasing responsibilities and expectations for scientists.

As we have begun the twenty-first century never before has the impact of science and technology been so great both with positive and negative consequences.

In less than a decade, we have witnessed:

- The near eradication of polio
- Significant reduction in malignancies by vaccination against viral infection—Hepatitis B and Human papillomavirus
- The completion of the sequencing of the human genome
- The economic catastrophe and loss of lives resulting from Severe Acute Respiratory Syndrome (SARS) and the constant threat of an avian flu pandemic.

On other fronts....

- Technological progress continues at an unprecedented pace.
- The competitive dynamics of many industries are in flux.
- Consumers have emerged as a powerful force, especially in all areas health care.
- Nongovernmental entities have become very influential.
- Since the collapse of communism, a surge of economic liberation has been manifested in the growth of free trade and the privatization of state-owned assets. In these countries there is increased investment in basic research, and changes in policy to promote transfer of technology from the public to the private sector.
- Capital markets have a vast—and growing influence.
- Many parts of the global economy are increasingly interdependent.
- Developed countries have rapidly growing populations of older people who have retired—and rapidly shrinking numbers of younger people who are still working.
- Developing nations have just the opposite demographic profile. They are searching for economic models that promote strong, sustainable growth for younger, rapidly growing populations.
- Governments are struggling to provide services that their citizens want and, at the same time, live within their means.
- Information and knowledge spread instantly across all borders. Indeed this has "flattened" the world in which we now live.
- And—as we saw in dramatic terms on September 11—the spiral of cultural, political, and economic tensions between the "haves" and the "havenots" begs for solutions.

This list is far from complete. Moreover, we have good reason to believe that several major forces during this era of open borders and liberalized trade—such as communications, transportation, education—are causing these trends to progress more rapidly—and are intensifying their impact. Peter Drucker has referred to it as "The Next Society." Rest assured, graduates of 2008, it is this next society that you will help create. Let's consider what it might look like for you as scientists in this new "flat" world.

- The potential misuse of research results for malevolent purposes poses a threat to public health and national security. Consequently, there will be increased pressure on the scientific community to help assess the risk, to have increased oversight of their work, to participate in development of countermeasures that might be needed in the event of a biological, chemical, or radiological attack.
- Science and health will become increasingly important in establishing U.S. foreign policy.
- Increased investment by other countries in basic research will continue to threaten the United States' lead in science and technology and the biomedical sciences. International research experiences and collaboration will become all the more important. There will be increased competition for industry jobs because of access to strong scientific talent in other countries.
- There will continue to be an explosion in the accumulation of knowledge concerning the mechanisms and functions of biological systems. The revolution in biotechnology will continue on into the revolution in pharmacology with the emphasis on drug discovery and drug delivery, in which biochemical bioregulators and systems biology will be gaining more and more significance. Scientists must develop broad knowledge in related areas to formulate research questions and to identify appropriate technologies in areas not encountered during your thesis research. Breadth of training will become increasingly critical for long-term success as biochemical research becomes ever more interdisciplinary and multidisciplinary.
- The "new society" will be an era of translational science. Policy makers, legislators, and educators will be looking for "evidence-based" practice. It is imperative to remember that educators, policy makers, and the public are the end users of scientific research. Scientists should listen to the questions generated by these groups. The end goal should be that policy is informed by the best science and evidence based practice and a citizenry well educated in science. Carl Sagan said

"It is suicidal to create a society based on science and technology in a society that knows nothing about science and technology."

- In order to maintain our biomedical research enterprise in the U.S. that is the envy of the world, we must maintain the public's trust. In order to do that they must understand what we do and we must be accountable for what we do.
- Scientists must take a more proactive role in communicating the benefits of science to society and in translating science into policy!!

I could go on and on—because there is so much at stake.

No doubt you graduates will create this "next society." You will focus most of your "brain power", energy, and passion in the pursuit of innovative research and solutions. These advances will be important forces on behalf of change. Yet, they, too, will be made obsolete by the next idea, and on and on —faster and faster.

You may ask whether there is anything of lasting value. I believe there are a few "constants" that will endure. I also believe that these "basics" are crucial if you want to leave a legacy of genuine achievement to the organizations you will lead, to your society, to the world community. I will take the liberty of leaving you with some simple thoughts about the basics.

Number one, it is important to have career goals but it is equally important to be open to opportunities. Follow your instincts. Remember success is about adding unique value to what ever you do and that there is absolutely no substitute for tenaciousness and perseverance.

Above all remember leaders must define the values of the institutions they lead. Values always start with leaders—with you. You will make personal decisions about how you conduct your work. You will define your constituencies—and how you relate to them. The "what" you do is obviously important. But I submit to you that "how" you and your colleagues pursue what you do is even more important—and will be of even greater lasting importance.

What matters is how you live your values—the values that you have defined for yourself. You not only have to talk your values but you have to "walk the talk"—and do it consistently. Values help people "cut through" complexity, make good decisions, and take the right actions. So, good values help you

move forward with confidence and purpose—even in turbulent times.

Number two, it is people—or better how you exercise your influence on people—that is of lasting value. Your colleagues are the source of everything you accomplish in this complex world. In our fastchanging, knowledge-driven world—where the intellectual component continues to rise in value—people are more important than ever.

In March, Bruce Alberts, arguably one of the most outstanding scientific leaders of our time, was appointed Editor of *Science* magazine. This was after serving as President of the National Academy of Sciences where he was one of the first strong advocates for improving math and science education and proactively encouraging the globalization of scientific research. In his inaugural editorial he stated "...Science is a remarkable social construct, which relies on constant vigilance to maintain the standards that make it so successful. It matters a great deal how we scientists treat our colleagues, reward excellence, share our data and resources, and relate to the public, whose taxes support the enterprise with generous research funding."

Ladies and gentlemen, I agree with Bruce, in a world that is moving this quickly, only one thing really lasts. And that one thing is the impact we have on the people we work and live with. As leaders, our effectiveness—and our legacy—are determined by the influence we have on our colleagues in work, in the community, and at home. Perhaps the latter is of greatest importance because there is no success in work that can compensate for failure at home.

I can personally attest to this. My greatest fortune has been an extremely supportive husband, Ralph, and our daughter, Cynthia. Without their strong support I could have accomplished nothing. Sadly, I have had many scientific colleagues who have not been so fortunate.

Leaders are people who leave footprints long after they have gone. These footprints represent evidence of the tangible, lasting impact that true leaders have on people—both individually and collectively. Moreover, these footprints provide direction—and guidance—for the next generation of leaders. Ladies and gentlemen, I believe you will leave footprints not only for the people you work with—but also for the "next society."

When you walk from this auditorium today with diploma in hand, you and your family and friends can be very proud that you have completed a difficult and demanding graduate program—and a rewarding program. As alumni of this program you will have remarkable opportunities. Yet as we have discussed today, you have significant responsibility. You will have the capacity for great influence in this "flat world." Because of who you are, and how you will live your life based upon the values you choose, you will touch the lives of many, many people the world over.

Members of the class of 2008, I congratulate you and I wish you the very best and thank you for the opportunity to participate in this special moment of your lives.

A FEW HIGHLIGHTS About Dr. Gail Cassell


Hosted by Diana Hawkins, the Graduate School Advisory Council and community friends met with Dr. Cassell just prior to Commencement to hear the latest information about graduate education from Capitol Hill.

Dr. Gail Cassell has been intimately involved in the establishment of science policy and legislation related to biomedical research and public health. She is the chairman of the Public and Scientific Affairs Board of the American Society of Microbiology and a current member of the Director's Advisory Committee of the National Centers for Disease Control and Prevention.

She currently serves as immediate past chair of the American Association for Advancement of Science, 2007-2009, Dr. Cassell was a leading author of the National Academy of Science, the National Academy of Engineering, the Institute of Medicine and the National Research Council Report, Rising Above the Gathering Storm: Energizing and Employing America for a Brighter Future.

TERRY WALTERS, PH.D. Professor, Integrative Biology & Pharmacology Ray A. and Robert L. Kroc Faculty Fellow

COMMENCEMENT GREETINGS FROM GSBS FACULTY PRESIDENT



Greetings from a very proud GSBS Faculty. There are a lot of proud people in this room, but let me state on behalf of all the faculty who taught and worked with you that many of us are as proud of what you have accomplished

these last several years as you are. Some of you will go on and find out for yourselves that mentoring students is not always easy (maybe some of you already suspected that). But it is deeply rewarding to teach and to learn from students like you, the students who have the curiosity, skill, and commitment to finish the research projects and write the thesis. And let me say to your families that all of the shared setbacks and triumphs of the last few years have forged lasting bonds between these graduates and the faculty lucky enough to have worked with them.

I have only a few minutes up here, but I am a professor, and you are a captive audience, so I really can't resist offering you one quick piece of advice before you get away. This advice is directed at those who are graduating, but I hope it will also help you, the proud families of these graduates, to come to an even greater appreciation of all that they have achieved in getting here today.

My advice is this: work on your story-telling skills.

I'm not talking about fiction, or about salacious gossip you might overhear at the bench while preparing gels. I'm talking about your scientific stories. I'll divide these into 3 types:

- 1. stories for scientific peers
- 2. stories for lay strangers
- 3. stories for lay people and scientists who have to live with you.

The first requires no discussion. Each one of you just finished a scientific epic – your thesis – and you have published other scientific stories in primary, peer-reviewed scientific journals. These stories are for a highly critical, usually specialized scientific audience: fellow scientists reviewing your manuscripts and research proposals (both in academia and industry). We've been training you to write these stories since you arrived here; by now you've learned the language and style, and I bet that some of you already are better primary scientific writers than your mentors are. The importance of effectively telling the story of each of your scientific discoveries to an audience of peer reviewers is clear: if you can't do it effectively, you'd better find a collaborator who can.

The second type of scientific story is for people I will call lay strangers. Some lay people you encounter will simply be curious about what you do for a living. We should always remember when talking to lay people that our research enterprise is founded on the generosity of the citizens of this free society, and one of the few ways we can show our gratitude is by providing intelligible explanations for how we spend their tax dollars.

Some lay people, such as private donors and politicians, may be in a position to more directly send financial support your way. Their support will certainly be more likely if these people are excited by your scientific story. The problem is, it takes effort and practice to tell effective scientific stories to nonscientists. You have to pay attention to your audience's interests and then tell a scientific story that highlights the significance of your research for their concerns (of course, a big advantage of biomedical research is that almost everybody is potentially interested in biomedical questions related to their own health and that of family members). The most difficult task that you have is to use a second language (common English) that often is ignored in scientific training - this is especially difficult because we all rely on arcane jargon as shorthand to communicate with other specialists, and it is not easy to translate terms such as "PI3 kinase" or "homeodomain" into meaningful images for people who have had few if any science classes. Again, it takes a lot of thought, practice, and inspired metaphors to do this well, but artful explanations may help you land needed research funds, and the effort is important for promoting your field. If you are truly gifted and like attention, you can try your hand at writing popular science. The superstars in this demanding area (e.g., Stephen Jay Gould or Jared Diamond) are better known than any contemporary Nobel laureate.

The third scientific story is for those who have to live with you. This includes two groups. One group is sitting in this room – your families and close friends (who I hope will remind you of this advice). The other group is your future work associates. Of course, both of these groups should hear other types of stories from you: your family and close friends should hear your scientific stories for nonscientists, (continued on pg. 14)

2008 Commence



ement Ceremony



and your future work associates will read and hear your technical stories for scientific peers. But because each of these groups is going to have to live with you, each needs another story from you: a personal story. This is the type of story we often forget to tell – after all, science is supposed to be objective, not subjective, so why include personal elements?

I'll tell you why-biomedical science is conducted in an environment full of other people, and these people can help make or break your scientific careers, and help make you happy or miserable. These people share your lives, and some of them will be asked to make sacrifices of one kind or another for your science (your families and loved ones already have). They need to understand what drives you, and they need to buy into your personal scientific story. That means you should have a narrative in mind that clearly ties together where you came from, what you've done, and (especially important) where you want to go. This narrative should combine non-fiction (your actions thus far) with planned future actions (even if some eventually turn out to be fiction). Believe me, your spouse will want to hear this saga, and (recent graduates often fail to realize this) so will scientists interviewing you for positions in their departments or divisions in academia or industry.

If other scientists are going to be sharing duties, resources, and space with you for many years (sometimes many, many years), they want to know, does your story dovetail with theirs? This should be straightforward to decide with regard to your objective scientific story. But there is more to it than that. While the trajectory of your objective science may very well change in the future, your character is unlikely to. Scientists who have to live with you want to know about your character, and they will be sensitive to any discrepancies between your narrative and information they glean from other sources (e.g., letters of recommendation, comments that may slip out of you after a few beers, etc.) so the narrative you compose should be the narrative you live.

You want to compose, live, and tell your personal scientific story in a way that makes your character strengths clear – that, in a sense, you aspire to be a kind of scientific hero, a person who can be admired and depended on by those who choose to associate with you and invest in your scientific goals. What does the narrative you are composing reveal about you, the hero? Does the hero have the judgement to make good choices, the consideration to help others, and the courage to fight for his or her beliefs against the dark forces of scientific dogma and intellectual venality that lurk even in the corridors of biomedical research?

And, finally, to stretch the literary metaphor just a little further, make sure this personal scientific epic is really your own; biomedical research may not be the field for you if somebody else has been writing your story.

So let me leave you with this: while it sometimes goes unsaid, your family and work associates expect some good stories from you. Your presence here today shows that you can do a good job with at least one kind of scientific story. I hope you will continue to expand your story-telling skills, and I wish you the best of luck in living your scientific saga.

Once again, congratulations.

John P. McGovern Outstanding Teaching Award Peng Huang, M.D., Ph.D.

The **McGovern Award for Outstanding Teaching** recognizes a GSBS faculty member that has significantly contributed to the education and training of GSBS students. Each year, students nominate faculty by writing an essay addressing these criteria which include specific examples. **Dr. Peng Huang** is the McGovern Outstanding Teacher for the 2007-2008 school year. He not only has an impressive CV but has been issued 3 anti-cancer patents and has 11 currently funded grants. In addition to being an alumnus of GSBS, he has taught several classes, served on 67 student committees, and currently supervises ten students in his lab with five graduating this year.



When his students were asked to describe their mentor Dr. Huang, they were all incredibly excited and proud to speak of him. They shared story after story describing his motivation and genuine interest in training students. He provides them with many opportunities that will certainly advance their careers, but at the same time has great respect for their well-being and family lives. When students are looking for advisors, the qualities they seek in a professor focus on someone who will foster their training, challenge and promote their development of independent thinking while being a noteworthy scientist. Dr Huang personifies these qualities.

MEMBERS REAPPOINTED WITH COMMENDATION

Jeffrey Frost Yasuhide Furuta John Putkey Subrata Sen Wei Zhang

NEW REGULAR MEMBERS

Wei Cao

Assistant Professor, Immunology M. D. Anderson Cancer Center Ph.D., University of North Carolina at Chapel Hill, 1995

Research interests: plasmacytoid dendritic cells; dendritic cells; innate immune responses; immune regulation; immune receptors; signaling receptor complex; signal transduction; human immunology; autoimmune diseases

Christopher M. Evans

Assistant Professor Pulmonary Medicine - Research M. D. Anderson Cancer Center Ph.D., Johns Hopkins University, 2001 Research interests: regulation and function of airway mucus

John F. Hancock

Professor and Chair Integrative Biology & Pharmacology UT-H Medical School M.B., B.Chir., University of Cambridge, 1981 Ph.D., University of London, 1989 Research interests: mammalian signal transduction; Ras signaling; Ras trafficking; cancer biology; plasma membrane structure and function; drug discovery

Rebecca M. Howell

Assistant Professor, Radiation Physics M. D. Anderson Cancer Center Ph.D., The University of Texas Health Science Center at San Antonio, 2005 Research interests: risk of secondary cancers following radiotherapy; neutron detection; peripheral organ dose

Jianping Jin

Assistant Professor Biochemistry & Molecular Biology UT-H Medical School Ph.D., Texas A&M University, 2000 Research interests: ubiquitin signaling pathway and DNA damage response

Seonhee Kim

Assistant Professor UT-H Medical School, Pediatrics Ph.D., Rutgers University/University of Medicine & Dentistry of New Jersey, 2000 Research interests: molecular and cellular mechanisms of cerebral cortex development; asymmetric cell division of neural progenitor; neuronal migration; synapse formation; neuronal polarity and morphology; polarized protein targeting

Sendurai A. Mani

Assistant Professor, Molecular Pathology M. D. Anderson Cancer Center Ph.D., Indian Institute of Science, 1998 Research interests: the role of epithelial-mesenchymal transition (EMT) and the stem-like cells generated by EMT in cancer invasion and metastasis; the role of FOXC2 in EMT, stem cells and cancer metastasis

Ali J. Marian

Professor UT-H Medical School, Medicine Institute of Molecular Medicine M.D., Tehran University, 1981 Research interests: molecular genetics of cardiovascular diseases; pathogenesis of cardiomyopathies/heart failure

Mary K. Martel

Professor, Radiation Physics M. D. Anderson Cancer Center Ph.D., Clark University, 1982 Research interests: radiation physics; doseresponse studies; outcome analysis; biological modeling

Richard D. Wood

Professor, Carcinogenesis M. D. Anderson Cancer Center Ph.D., University of California-Berkeley, 1981 Research interests: DNA repair mechanisms and damage responses; DNA polymerases; DNA damage tolerance; genetic dependence of mutagenesis and carcinogenesis

Ying Yuan

Assistant Professor, Biostatistics M. D. Anderson Cancer Center Ph.D., University of Michigan, 2005 Research interests: missing data; clinical trial design; Bayesian statistics; statistical methodology in behavioral science; survey sampling

Peter E. Zage

Assistant Professor, Pediatrics M. D. Anderson Cancer Center M.D., Ph.D., Columbia University, 1997, 1999 Research interests: neuroblastoma; retinoblastoma; molecular therapeutics; neurobiology; kinase signaling pathways

GSBS Faculty Membership Report

Report includes April, May, June, July and August 2008 Membership Committee Meetings

NEW ASSOCIATE MEMBERS

Sandeep K. Agarwal

Assistant Professor Internal Medicine – Rheumatology UT-H Medical School M.D., Ph.D., The University of Texas Health Science Center at Houston, 2000 Research interests: cytokine regulation of immune function in autoimmune diseases; fibroblast-immune interactions; cadherin regulation of fibroblast function; regulation of myofibroblast differentiation and behavior

Fernando J. Benavides

Assistant Professor M. D. Anderson Cancer Center Carcinogenesis (Science Park - Research Division) D.V.M., University of Buenos Aires, 1986 Ph.D., University of Buenos Aires, 1998 Research interests: mouse models of skin

Ph.D., University of Buenos Aires, 1998 Research interests: mouse models of skin inflammation and cancer; gene mapping in the mouse

Massimo Cristofanilli

Associate Professor M. D. Anderson Cancer Center Breast Medical Oncology M.D., University la Sapienza, 1986 Research interests: detection and characterization of micrometastatic disease in primary and metastatic breast cancer; gene therapy (p53); inflammatory breast cancer

Elisabeth A. Cummings

Training Specialist Scientific Publications M. D. Anderson Cancer Center Ph.D., Rice University, 1989 Research interests: applied linguistics and linguistic anthropology; applied language and culture; international scientific communication and discourse; technology and ethics; language proficiency assessment; accent reduction training in English; contrastive rhetoric; ethnography of speaking

Cheryl J. Erwin

Assistant Professor UT-H Medical School Center for Health, Humanities & the Human Spirit J.D., University of Houston, 1999 Ph.D., University of Texas at Galveston, 2002 Research interests: ethics and compliance issues in leadership; ethics of biomedical research; biotechnology law; bioethical issues of stem cell research; human subjects protection regulations; ethical, legal and social issues in genetics

Karin M. E. Hahn

Assistant Professor Gastrointestinal Medical Oncology M. D. Anderson Cancer Center M.D., University of Toronto, 1994 Research interests: medical oncology

Hyunggun Kim

Assistant Professor Internal Medicine – Cardiology UT-H Medical School Ph.D., University of Iowa, 2005 Research interests: cardiovascular biomechanics: experimental and computational evaluation of heart valve physiology; cardiovascular ultrasound imaging: diagnosis and treatment of atherosclerosis using targeted echogenic immunoliposomes

Donna F. Kusewitt

Professor M. D. Anderson Cancer Center Carcinogenesis (Science Park - Research Division) D.V.M., University of Missouri, 1977 Ph.D., University of New Mexico, 1987 Research interests: veterinary pathology; animal models; photobiology; carcinogenesis

Karen L. Posey

Instructor UT-H Medical School Pediatrics Ph.D., University of Houston, 2000 Research interests: skeletal disorders; arthritis; extracellular matrix function

Deepa Sampath

Assistant Professor Experimental Therapeutics M. D. Anderson Cancer Center Ph.D., The University of Texas Medical Branch at Galveston, 1995 Research interests: chromatin modulation; microRNA; leukemia

Kate L. Wilson

Clinical Instructor/Genetic Counselor UT-H Medical School Obstetrics, Gynecology & Reproductive Sciences M.S., University of South Carolina, 2007 Research interests: genetic counseling FACULTY | NEWS

RAY A. AND ROBERT L. KROC FACULTY FELLOWSHIP

This Kroc Foundation endowment was created to support the broad areas of neuroscience and or endocrinology. With excellence in research from the broad areas of neuroscience and/or endocrinology, Dr. Terry Walters is the first faculty member to be selected to receive this honor and award. Dr. Walters will receive \$8,000 in support of his academic work in research and teaching.



In the News...

Christopher Amos, Ph.D., and **Margaret Spitz, M.D.,** were quoted in a *Houston Chronicle* article discussing three studies that suggest smokers with cancer-prone variants are more likely to become addicted to nicotine.

Michelle Barton, Ph.D., was recognized as Faculty Educator of the Month during May in the Department of Biochemistry and Molecular Biology at M. D. Anderson.

Carol Etzel, Ph.D., was recognized as Faculty Educator of the Month during April in the Department of Epidemiology at M. D. Anderson.

Danielle Garsin, Ph.D., published an article in *Genetics* entitled, "Oxidative stress enzymes are required for DA" with GSBS student **Violeta Chavez**.

Katherine A. Loveland, Ph.D., and Deborah A. Pearson, Ph.D., were cited as health experts on the Profnet Expert website during Autism Awareness Month.

Guillermina Lozano, Ph.D., was senior author on a report that was published in *Genes and Development* journal. The research is focused on denoting which version of the p53 gene is present before deciding how to treat it.

Steven J. Norris, Ph.D., has received a grant from the Normann Hackermann Advanced Research Program (ARP) by the Texas Higher Education Coordinating Board for his research on Southern-Tick Associated Rash Illness (STARI). **Sudhir Paul, Ph.D.,** and GSBS student **Stephanie Planque** have been in the spotlight several times for discovering the weakness of HIV in the protein gp120.

Jack Roth, M.D., was highlighted for inventing Advexin, a drug that expresses the tumor-suppressing gene p53, for end-stage head and neck cancer.

Charles Streckfus, D.D.S., and research collaborators have developed a method for identifying and quantifying specific protein markers in human saliva to provide an early, non-invasive diagnosis of breast cancer

Stephanie S. Watowich, Ph.D., was recognized as Faculty Educator of the Month during June in the Department of Immunology at M. D. Anderson.

Karen Vasquez, Ph.D., was senior author on a report featured in *Proceedings of the National Academy of Sciences* online. The report highlighted the chromosomal protein that binds to damaged DNA, defending against the birth and reproduction of mutant cells that cause cancer and other illnesses.

Xifeng Wu, M.D., Ph.D., has been awarded The Margaret and James A. Elkins, Jr. Faculty Achievement Award in Cancer Prevention. Jack Roth, M.D., has been awarded The Otis W. and Pearl L. Walters Faculty Achievement Award in Clinical Research. Michelle Barton, Ph.D., has been awarded The William Randolph Hearst Foundations Faculty Achievement Award in Education. Sadhan Majumder, Ph.D., has been awarded The Dallas/Fort Worth Living Legend Faculty Achievement Award in Basic Research. They will be honored at the Faculty Honors Convocation on Thursday, November 20, 2008 at 4:00 p.m. in the Ballroom of the Charles A. LeMaistre Clinic.

MICHAEL J. SICILIANO, PH.D. RETIRES

A retirement symposium was held on Friday, May 16 at the Onstead Auditorium on the third floor of the Mitchell Basic Sciences Research Building. Scientists and friends joined together to commemorate Dr. Siciliano's work and lifetime of achievements under the theme, "From Fish to FISH and Beyond."



STUDENT



AARON BLANCHARD RESEARCH AWARD IN MEDICAL PHYSICS

Named in memory of Aaron M. Blanchard, a GSBS student in the Medical Physics Program who succumbed to brain cancer in 1998, this \$300 cash award recognizes a Medical Physics graduate (M.S. or Ph.D.) for completion of an outstanding thesis or dissertation judged to make a significant contribution to cancer therapy or diagnosis. Award recipient for 2007-2008 is:

Student Stephen Kry, Ph.D. Advisor Mohammad Salehpour, Ph.D.

ROSALIE B. HITE FELLOWSHIP

In 1946 Houston citizen Rosalie B. Hite left her entire estate to establish a fellowship program for cancer research. In 2007-2008 this award includes a stipend of \$25,000 per year, tuition and fees, and a single travel allowance up to \$850 for each student to present his or her research at a national meeting. The recipients are:

Student Karina Falbo Aimme N. Iberg Shannon Kidd Advisor Xuetong Shen, Ph.D. Mark Bedford, Ph.D. Frank Marini, Ph.D.

M. D. ANDERSON ALUMNI AND FACULTY ASSOCIATION Graduate Student Award in Basic Science

	Student	Advisor
1st Place	Svitlana Kurinna	Michelle Barton, Ph.D.
2nd Place	Yen-Michael Hsu	Xin Lin, Ph.D.

GRADUATE STUDENT AWARD IN CLINICAL/TRANSLATIONAL RESEARCH

	Student	Advisor
1st Place	Lenka V. Hurton	Laurence Cooper, M.D., Ph.D.
2nd Place	Serk In Park	Gary Gallick, Ph.D.

JOHN P. McGovern, M.D., Scientific Poster Competition

M.S. CATEGORY

	Student	Α
1st:	Raymond Yong	D
2nd:	Stacy Langmeyer	D

Advisor Dr. David Loose Dr. Judith Smith

Ph.D. Pre-Candidacy Category

	Student	Advisor
1st:	Nancy Nabilsi	Dr. David Loose
2nd:	Sharon Way	Dr. Michael Gambello
3rd:	Mylinh Duong	Dr. Khandan Keyomarsi
4th:	Jacob Verghese	Dr. Kevin Morano

Ph.D./Post-Candidacy Category

	Student
1st:	Andrea Lafont
2nd:	Binbin Deng
3rd:	Xiaofeng Ye
4th:	Faiza Baameur

Advisor Dr. Dianna Milewicz Dr. Z. Hong Zhou Dr. Reuben Lotan Dr. Richard Clark

Special thanks to our judges: Drs. Joseph Alcorn, Hesham Amin, Krishna Balasubramanian, Michael Beierlein, Oliver Bogler, Phillip Carpenter, Seth Corey, Nachum Dafny, Chinnaswamy Jagannath, Nobuhide Kobori, Hui-Kuan Lin, Osama Mawlawi, Valerie Moore, Kevin Morano, Laszlo Radvanyi, Rajagopal Ramesh, Andrei Rodin, Dos Sarbassov, Subrata Sen, Judith Smith, Shinako Takada, Scott Wenderfer, Shuxing Zhang, Wei Zhang, Wenzheng Zhang

AWARDS

WILLIAM W. AND PEARL WALLIS KNOX FOUNDATION SCHOLAR

Established in 2007, this is the second year to award a scholarship from the Knox Foundation, whose interests are research in the areas of AIDS and other infectious diseases in humans. This \$2,000 award was presented to:

Student Yen-Michael Hsu **Advisor** Xin Lin, Ph.D.

P.E.O. SCHOLARSHIP

The P.E.O. National Scholarship Awards were established in 1991 with a focus on assisting women of the United States and Canada who are pursuing a graduate degree, or undertaking advanced study or research. Since that time over 1,000 women have become P.E.O. scholars. This year the "A.C." Chapter of the group, from Houston, has nominated **Cameron Jeter** (Dr. Anne Sereno, advisor) to follow in the footsteps of several earlier GSBS recipients of this highly competitive, prestigious, and valuable (\$15,000) award. Previous GSBS students who were named P.E.O. Scholars include Raegan Hunt, Pamela Yang, and Ruth Ann Barkley.

ANDREW SOWELL-WADE HUGGINS ENDOWED SCHOLARS, PROFESSOR AND FELLOW CANCER ANSWERS/SYLVAN RODRIGUEZ

The Andrew Sowell-Wade Huggins Scholars, Professor and Fellow, and the Cancer Answers/Sylvan Rodriguez Scholars represent the culmination of seventeen years of determined support and growth of the Cancer Answers charitable organization through two founding mothers, Joann Sowell and Marcia Huggins Jahncke, their families, cancer survivors, and contributing foundations including the Vivian L. Smith Foundation, Sylvan Rodriguez Charities, and especially Bobby Sue Smith Cohn and Bo and Amy Huggins. Originally started as the fund raising entity to support the Andrew Sowell-Wade Huggins Endowment which generates support for all of these awards to fund graduate education in cancer research, it has gained in size and prestige. Since 1991 over 50 scholars and 4 sets of professor/fellow teams (renewable up to three years) have been honored with awards ranging from \$3,000 scholarships up to \$20,000 in stipend support. The 2007-2008 recipients are:

ANDREW SOWELL-WADE HUGGINS ENDOWED SCHOLARS

Student Jheri Dupart Hsu-Ping Kuo Taichun Qin Brian Grabiner Advisor Wei Zhang, Ph.D. Mien-Chie Hung, Ph.D. Jean Pierre Issa, Ph.D. Xin Lin, Ph.D.





ANDREW SOWELL-WADE HUGGINS PROFESSOR AND GRADUATE FELLOW Dr. Timothy McDonnell and Nicole Pinaire

CANCER ANSWERS/SYLVAN RODRIGUEZ SCHOLAR

Student Claudia Miller **Advisor** Joya Chandra, Ph.D.









Rina Bhagat steps up to the plate at the Student vs. Faculty softball game in May

STUDENT NEWS

Annelise Giebeler received glowing recognition for a presentation of her article entitled, "Dose perturbations caused by implanted helical gold markers used in patients receiving proton radiation therapy

for prostate cancer." She received the Best Talk award and was invited to talk at the winter meeting of the American Nuclear Society. In addition, her manuscript has been accepted for publication in the Journal of Applied Clinical Medical Physics.

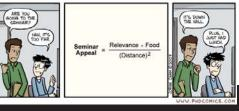
Yen-Michael Hsu was first author on a feature article published in Nature Immunology entitled, "The adaptor protein CARD9 is required for innate immune responses to intracellular pathogens."

For the first time, **Tzu Chi**, the Chinese global organization whose mission is compassion, education, and medicine, has awarded \$1,000 scholarships to three GSBS students: Kari Brewer (Dr. Chun Li, advisor); Chirag Patel, (Dr. Ponnada Narayana, advisor); and Joe Taube (Dr. Michelle Barton, advisor).

"Piled Higher and Deeper"



In May, the Graduate Student Association, in collaboration with the M. D. Anderson Alumni and Faculty Association, hosted cartoonist Jorge Cham as part of the M. D. Anderson Trainee Lecture Series. GSA past president, Melanie Dujka, led Cham on a tour of a GSBS-M.D. Anderson lab, as well as a lab in the Medical School. Following his tour, Cham gave a comical lecture and a brief history of how his comic strip came about-a product of procrastination!



"Piled Higher and Deeper" by Jorge Cham, www.phdcomics.com

STUDENT Utreach



GSBS students and faculty hosted 36 Houston Independent School GRAD District high school students for two weeks in conjunction with the GSBS Summer Seminar for Project Grad. The students toured

labs and learned about various aspects of science, including protein measurements, DNA extraction, microbiology, human senses and eye dissection.

"Your Ticket to Discovery"







Tre O'Brien teaches students about human senses

In April, GSBS students volunteered to share their love for science at West University Elementary's Science Night. The science night included interactive displays in astronomy, marine biology, chemistry, geology, botany, genetics and health. Brett Chiquet, Jennifer Dale, Susan Daniels, Patrick Gibney, Jennifer Kerr, Adam Riegel, Vanessa Vazquez, Jacob Verghese, and Yanyu Wang, along with parent volunteers, helped the elementary students model DNA using licorice and gummy bears at "The Gene Machine." To learn more about genetics, the West University Elementary students looked under a microscope to see what happens when scientists change the genes of fruit flies.



Hussein Abbas does some fancy footwork at the GSA soccer game in April

Summer Research Program at GSBS

This year the Graduate School began a ten-week summer research program led by Victoria Knutson, Associate Dean for Admissions. Occasionally paired with students from the MARC program and the Texas Southern University summer program, these undergraduate students attended seminars and workshops focused on current research in prostate cancer research, genomics, diabetes and tumor suppressor genes. This summer 12 undergraduate students attended.

Outreach

promoting science to the community is key

Dr. Thomas Goka

Assistant Dean of Outreach and Minority Affairs

As Assistant Dean of Outreach and Minority Affairs as well as alumnus of the Graduate School, I come with two different perspectives to my position and want to share a few thoughts with you. It seemed to make the most sense to let some of the projects I work on speak for themselves.

Project Grad

Project Grad is a non-profit organization that encourages low-income and minority students to increase high school graduation and college attendance. This summer the Graduate School, in collaboration with Project Grad, hosted 36 students from the Houston Independent School District. Students who have shown an affinity for science attended the two-week session at the Graduate School, termed the "Biology Institute," where they had a hands-on experience and learned about various biological processes. GSBS students and Faculty taught them about protein measurements, DNA extraction and electrophoresis, cell biology, human senses and eye dissection, physiology of heart with exercise and the human heart. This is the fifth year we have participated in this program, and we are seeing positive outcomes; one of our past Project Grad students not only graduated from high school, but will begin her freshman year at Harvard University in fall 2008.

Department of Defense

The Graduate School also works in conjunction with Texas Southern University to plan lectures and a summer program for TSU students-a one-year program that focuses on raising awareness, and encourages prostate cancer research by providing more funding into that area. Supported by a grant from the Department of Defense, each year four TSU students are chosen to receive a one-year stipend after a competitive process, beginning in January of their junior year. During the summer each student is paired with a GSBS Faculty member during some phase of prostate cancer research with Dr. Timothy McDonnell as the principle investigator. Faculty from the Gradate School give lectures in the fall semesters and provide each student with literature on prostate cancer. Part of the GSBS mission is to promote science and science education to the community, both as an opportunity and an obligation to researchers. If students can learn that now, they'll remember to go back and help the community.

The Apple Award

The Apple Award is given each year by the Houston Independent School District in order to highlight outstanding volunteers. This year Brookline Elementary has acknowledged the Graduate School's cumulative 15 years of volunteering and I have accepted this award on behalf of all GSBS students.

MARC

Minority Access to Research Careers is a grant we received a year ago with the University of Houston-Downtown. The program



provides funding for four minority students from UH-D to participate in summer research at the Graduate School and helps with academic advising for UH-D minority students. I serve as a graduate advisor for all students until they graduate from the two-year program-one summer is spent at GSBS and the other is at a site outside of Houston. During this time I meet regularly with the students to advise them about graduate school, the application process, and their preparation at UH-D. Another GSBS alumna, Vicky Estrera, Ph.D., director of the UH-D Scholars' Academy, which is an honors program for their best students in the Department of Natural Sciences, worked with me to organize and direct the program. These students take selected courses to prepare for professional education and graduate school, as well as complete a research project. Students in the Scholars Academy with an interest in biomedical research apply to the MARC program.

A Unique Opportunity

When I was a student at the Graduate School, Dr. Tom Matney was the Associate Dean and he sought to help the atypical student. I was one of these "Matney kids," where I experienced first hand the importance of outreach.

Like Dr. Matney, scientists need to be more aware of other things outside their field, such as ethics, compliance and public policy. We as scientists have gone from being members of the orchestra to the conductors—still proficient at our instruments, but also understanding the integration of everyone's contributing parts that make up that whole. Today, my job is much the same as Dr. Matney's—I seek out the minority students in an effort to ensure they benefit from their time at GSBS.

Thomas J.Sch

Special Thanks and Gratitude March 2008 - August 2008

Our Benefactors

The Blackwell Foundation Ronald S. Duman Harry & Antje Gee, Jr.* Diana Hawkins* Margaret Hsu Marilyn G. Lummis Thomas & Mary Ruth Williams

Harry S. & Isabel C. Cameron Foundation

*Advisory Council members

Alumni Spotlight

Deborah J. Anderson Michael Badzioch Carol A. Blanchard Michael C. Braun R. William Butcher Shine Chang Frank J. Fasullo Laurel E. Fohn Jennifer M. Frost Gary E. Gallick Siew-Ging Gong Erin M. Grothey Carol E. Helton Ann-B Hitesh P. Kapadia Hongn Jan Liang Ba-Bie

Pu P. Liu

Karin C. Loftin

Beth L. Maxwell

Kevin A. Morano

Debra M. Moss

Aaron J. Roome

Priscilla Saunders

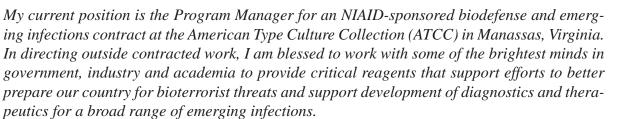
Lauren M. Serper

Wendy & Peter Mars

Ann-Bin Shyu Hongmin Sun Ba-Bie Teng Lawrence H. Thompson Dunyaporn Trachootham Ah-Lim Tsai Judy G. Viebig Li-Hua K. Wong Mary P. Yehle Wenzhang Zhang

Special thanks to **Stephen Hewitt** and **Mercedes Meyer** for their tireless efforts on behalf of the Investing in Student Futures Edowment

Ted Mullins, Ph.D. (1986)



I believe that I am here because of the grace of God and a valuable lesson I learned from my dear wife: that one should never be defined by what they do for a living. Case in point, one evening my wife may be engaged in a conversation with a friend discussing a particular opera aria that moves her. The next day, she may be up to her elbows in blood and mire while rescuing trauma victims in an automobile accident as a paramedic. "Ok, will the real Patricia please stand up?" Fact is....she is. She is both. But don't waste your time trying to define her because you can't.

I have such fond memories of my days at UT-GSBS. Long hours were spent in the dark with nothing but the green glow of the electron microscope in Dr. Michael Ahearn's laboratory at M. D. Anderson Cancer Center. After graduation, my career seemed fairly straight down the academic path while doing my post-doc at Duke, but instead I took a detour into biotechnology and never looked back. I quickly discovered that there was a great deal of satisfaction in having a tangible product to show for one's efforts. Following enjoyable positions at Gibco in New York, Berlex Biosciences in California and CytoTherapeutics in Rhode Island, I ran the BioProduction group at ATCC for a few years, but when this biodefense contract was awarded, I jumped at the opportunity.

What does this have to do with cancer research as a cell biologist at UT-GSBS? Well, very little. But, if I had allowed myself to be defined only as a cell biologist, who knows what adventures I would have missed? UT-GSBS opened my eyes to a world full of opportunities and gave me the confidence needed to adapt in my career.





CONGRATULATIONS

Fariba Behbod, Pharm. D., Ph.D., is now an assistant professor of pathology and laboratory medicine at the University of Kansas Medical Center.

Simon Gould, Ph.D., is working as the Uganda County Director of Malaria Consortium in Kampala, Uganda.

AMVETS has awarded John Kopchick, Ph.D., a

Silver Helmet Award, considered the most prestigious award to be given by veterans organizations.

Mark Nolte, Ph.D. and his wife had a baby girl in April 2008.

Larry Thompson, Ph.D., received the Barbara Bowman Award for Outstanding Contributions to Genetics in Texas from the Texas Genetics Society.

Saturday, June 7, 2008

Alumni Career Fair



Marya McCarty, Ph.D.

Melva S. Ramsay Award

Lily D'Agostino (right), staff assistant and receptionist, and **Heidi Porter** (left), executive assistant to the Dean, are the 2008 recipients of the **GSBS Melva S. Ramsay Awards** for outstanding service to faculty, students and staff. The award of \$500 for each (plus a plaque and flowers) is presented by George Stancel, dean of the GSBS, in memory of Melva Ramsay, long time employee of the Graduate School.



Dear Alumni,

Mark your calendars: Friday, **November** 7, 2008, at 6:00 p.m. is the date for the annual GSBS **Alumni Reunion** in Houston. This year's Distinguished Alumnus will be Danny Welch, Ph.D. (1984/Nicolson). As you may know, Danny is internationally recognized for his work in cancer metastasis, and is the Leonard H. Robinson Professor of Pathology at the University of Alabama at Birmingham.

As president, I was pleased to represent the Alumni Association at this year's Commencement and to welcome 56 new graduates into our organization. We now number over 1,800 members worldwide.

Our third annual Career Day was held in early June and was a great success. A total of 32 students attended and heard the experiences and insights of twelve experts in a wide range of careers. I want to thank those experts who generously gave their time to describe the often tortuous routes to their specific careers and to answer the many questions asked by the students. This year's experts included Eric Solberg (Associate Dean); Luetta Allen (Ph.D.



2001); Sangeeta Cheema (Ph.D. 2002); Jennifer N. Fernandez (Ph.D. 2000); Ralf Krahe (Ph.D. 1995); Steve Lott (Ph.D. 1997); Suneeta Mahagaokar (Ph.D. 1979); Marya McCarty (Ph.D. 2002), Madhu Purewal (Ph.D. 1990; J.D.); Joy Marshall (Ph.D. 2003; Steering Committee member); and Vicky Estrera (Ph.D. 2001; Alumni Association vice president). In case you are counting, I also had the pleasure of participating as well.

We welcome two new members to the Alumni Association Steering Committee: Jackie Peltier-Horn (Ph.D. 1981; now a professor at Houston Baptist University), and Molli Murray McGahren (Ph.D. 2007; now a research scientist at M. D. Anderson). They bring the Steering Committee to a total of eight, including Joya Chandra (Ph.D. 1998); Maureen Goode (Ph.D. 1985); Dorrie Lamb (Ph.D. 1980), as well as Joy, Vicky, and me. They are a dedicated group, and a true pleasure to work with.

Finally, one of our tasks this year is to help redesign and update the Alumni website. January 2009 is now the target launch date. In the meantime, please take a look at our old website and enjoy the photos of this year's out-of-town reunion that was held in Boston [http://gsbs.uth.tmc.edu/ alumni/Boston_Reunion_08.htm]. My special thanks to Deborah Anderson (Ph.D. 1976; Distinguished Alumna 1991), for entertaining us with her remarks, and to Travis Hollmann (Ph.D. 2005) and Susan Ritter (Ph.D. 2005) for helping to host the occasion—we borrowed all of them from their day jobs at Harvard. I also want to thank Dean Stancel for his unwavering support of the Alumni Association and its goals.

As you can see, it has been a busy year. See you at the November Reunion!

Best regards,

Ben Thomas, Ph.D. (1973) GSBS Alumni Association President 2007-2008

Deadline for news to be included in the next newsletter is January 1, 2009

The University of Texas Graduate School of Biomedical Sciences at Houston

PO Box 20334 Houston, Texas 77225-0334