SANDAL, L.F., BACH, K., ØVERÅS, C.K., WIRATUNGA, N., COOPER, K, et al. [2021]. Effectiveness of app-delivered, tailored self-management support for adults with lower back pain-related disability: a selfBACK randomized clinical trial. *JAMA internal medicine* [online], Online First. Available from:

https://doi.org/10.1001/jamainternmed.2021.4097

Effectiveness of app-delivered, tailored selfmanagement support for adults with lower back pain-related disability: a selfBACK randomized clinical trial.

SANDAL, L.F., BACH, K., ØVERÅS, C.K., WIRATUNGA, N., COOPER, K, et al.

2021





JAMA Internal Medicine | Original Investigation

Effectiveness of App-Delivered, Tailored Self-management Support for Adults With Lower Back Pain-Related Disability A SELFBACK Randomized Clinical Trial

Louise Fleng Sandal, PhD; Kerstin Bach, PhD; Cecilie K. Øverås, MS; Malene Jagd Svendsen, MS; Tina Dalager, PhD; Jesper Stejnicher Drongstrup Jensen, MS; Atle Kongsvold, MS; Anne Lovise Nordstoga, PhD; Ellen Marie Bardal, PhD; Ilya Ashikhmin, PhD; Karen Wood, MA; Charlotte Diana Nørregaard Rasmussen, PhD; Mette Jensen Stochkendahl, PhD; Barbara I. Nicholl, PhD; Nirmalie Wiratunga, PhD; Kay Cooper, PhD; Jan Hartvigsen, PhD; Per Kjær, PhD; Gisela Sjøgaard, PhD; Tom I. L. Nilsen, PhD; Frances S. Mair, MD; Karen Søgaard, PhD; Paul Jarle Mork, PhD

IMPORTANCE Lower back pain (LBP) is a prevalent and challenging condition in primary care. The effectiveness of an individually tailored self-management support tool delivered via a smartphone app has not been rigorously tested.

OBJECTIVE To investigate the effectiveness of SELFBACK, an evidence-based, individually tailored self-management support system delivered through an app as an adjunct to usual care for adults with LBP-related disability.

DESIGN, SETTING, AND PARTICIPANTS This randomized clinical trial with an intention-to-treat data analysis enrolled eligible individuals who sought care for LBP in a primary care or an outpatient spine clinic in Denmark and Norway from March 8 to December 14, 2019. Participants were 18 years or older, had nonspecific LBP, scored 6 points or higher on the Roland-Morris Disability Questionnaire (RMDQ), and had a smartphone and access to email.

INTERVENTIONS The SELFBACK app provided weekly recommendations for physical activity, strength and flexibility exercises, and daily educational messages. Self-management recommendations were tailored to participant characteristics and symptoms. Usual care included advice or treatment offered to participants by their clinician.

MAIN OUTCOMES AND MEASURES Primary outcome was the mean difference in RMDQ scores between the intervention group and control group at 3 months. Secondary outcomes included average and worst LBP intensity levels in the preceding week as measured on the numerical rating scale, ability to cope as assessed with the Pain Self-Efficacy Questionnaire, fear-avoidance belief as assessed by the Fear-Avoidance Beliefs Questionnaire, cognitive and emotional representations of illness as assessed by the Brief Illness Perception Questionnaire, health-related quality of life as assessed by the EuroQol-5 Dimension questionnaire, physical activity level as assessed by the Saltin-Grimby Physical Activity Level Scale, and overall improvement as assessed by the Global Perceived Effect scale. Outcomes were measured at baseline, 6 weeks, 3 months, 6 months, and 9 months.

RESULTS A total of 461 participants were included in the analysis; the population had a mean [SD] age of 47.5 [14.7] years and included 255 women (55%). Of these participants, 232 were randomized to the intervention group and 229 to the control group. By the 3-month follow-up, 399 participants (87%) had completed the trial. The adjusted mean difference in RMDQ score between the 2 groups at 3 months was 0.79 (95% CI, 0.06-1.51; P = .03), favoring the SELFBACK intervention. The percentage of participants who reported a score improvement of at least 4 points on the RMDQ was 52% in the intervention group vs 39% in the control group (adjusted odds ratio, 1.76; 95% CI, 1.15-2.70; P = .01).

CONCLUSIONS AND RELEVANCE Among adults who sought care for LBP in a primary care or an outpatient spine clinic, those who used the SELFBACK system as an adjunct to usual care had reduced pain-related disability at 3 months. The improvement in pain-related disability was small and of uncertain clinical significance. Process evaluation may provide insights into refining the SELFBACK app to increase its effectiveness.

TRIAL REGISTRATION Clinical Trials.gov Identifier: NCTO3798288

JAMA Intern Med. doi:10.1001/jamainternmed.2021.4097 Published online August 2, 2021. Visual Abstract

Supplemental content

Author Affiliations: Author affiliations are listed at the end of this

Corresponding Author: Louise Fleng Sandal, PhD, Department of Sports Science and Clinical Biomechanics, University of Southern Denmark, Campusvej 55, 5230 Odense M, Denmark (Isandal@health.sdu.dk). ower back pain (LBP) is the leading cause of disability worldwide, and its burden is expected to grow in the coming decades. ¹⁻³ In the United States, LBP accounts for at least 264 million lost workdays per year, equating to more than 2 lost workdays per year for every full-time employee. ⁴ Despite the vast amount of allocated health care resources, the burden of LBP has increased substantially over the past 3 decades. ⁵ In 2016, lower back and neck pain accounted for the highest amount of health care spending in the United States. ⁶

In the United States, LBP is the third most common reason for individuals to visit their primary care physician.⁷ A specific cause of LBP can rarely be identified and is most often diagnosed as being nonspecific.8 Evidence-based selfmanagement support that is tailored to the needs and abilities of the patient is recommended as part of the first-line treatment for nonspecific LBP.9-12 This support includes providing patients with adequate information, reassurance, and education as well as advice to maintain daily activities and exercise regularly. 11,13 However, primary care physicians generally lack the time, resources, and training to deliver such support, 14 and adherence to self-management recommendations without feedback or reinforcement is challenging for most patients.¹⁵ Smartphone technology along with knowledge-driven artificial intelligence (AI) can be used to make tailored selfmanagement support available to patients. 16 A recent metaanalysis of randomized clinical trials concluded that e-health programs may be beneficial in LBP self-management.¹⁷

Informed by current best clinical evidence and knowledge-driven AI, we developed SELFBACK, an innovative decision support system, to facilitate, improve, and reinforce self-management of LBP. In this randomized clinical trial, we investigated the effectiveness of SELFBACK, an evidence-based, individually tailored self-management support system delivered via an app as an adjunct to usual care for adults with LBP-related disability who sought care in a primary care or an outpatient spine clinic. We hypothesized that patients who were randomized to receive the SELFBACK intervention would have a lower LBP-related disability score and favorable other outcomes after 3 months compared with those who were randomized to receive usual care alone.

Methods

Study Design, Setting, and Participants

The randomized clinical trial was approved by the Danish Data Protection Agency and regional ethics committees in Denmark and Norway. All potential participants provided written informed consent before trial enrollment. The trial protocol has been published elsewhere. ^{19,20} We followed the Consolidated Standards of Reporting Trials (CONSORT) reporting guideline.

We recruited adults who were 18 years or older, had non-specific LBP within the preceding 8 weeks, scored 6 points or higher on the Roland-Morris Disability Questionnaire (RMDQ) at the time of screening, had consulted a clinician (general practitioner, physiotherapist, or chiropractor) in the region of Southern Denmark or in the Trondheim municipality in

Key Points

Question Is SELFBACK, an evidence-based, individually tailored self-management support system that is delivered through an artificial intelligence-based app and in conjunction with usual care, effective for pain-related disability in adults with lower back pain?

Findings In this randomized clinical trial involving 461 participants in Denmark and Norway, those who received the SELFBACK intervention had reduced pain-related disability compared with those who received usual care alone. However, the effect may be too small to be clinically meaningful.

Meaning The findings of this trial and process evaluation may inform and encourage further development of the SELFBACK intervention to increase its effectiveness.

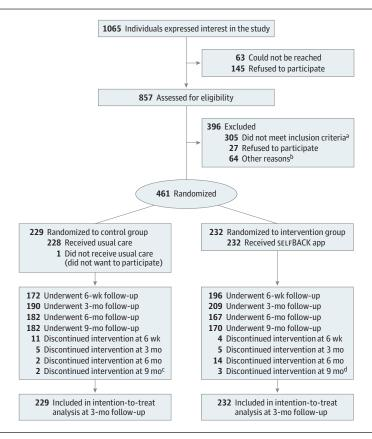
Norway or had undergone a clinical examination at an outpatient spine clinic (Spine Centre of Southern Denmark), had a smartphone (with an iOS or Android operating system), and had access to email. Exclusion criteria were the inability to carry out the intervention (ie, problems with speaking, reading, or understanding Danish or Norwegian; mental or physical conditions that limited participation; or inability to perform physical exercise), fibromyalgia, previous spinal surgery, current pregnancy, current participation in other LBP-focused research, or an RMDQ score lower than 6 points at screening.

Eligible individuals were enrolled between March 8 to December 14, 2019. Figure 1 shows the flow of participants through the trial.

Randomization to Intervention Group or Control Group

Participants completed a web-based questionnaire and were thereafter randomized. A web-based trial management system, administered by the Unit for Applied Clinical Research, Faculty of Medicine and Health Sciences of the Norwegian University of Science and Technology, was used in randomization. Group allocation was concealed by the trial management system until the randomization was performed. Participants were randomized in a 1:1 ratio using permuted blocks with random sizes from 4 to 20 and stratified by country (Denmark or Norway) and clinician (general practitioner, physiotherapist, chiropractor, or outpatient clinic). Participants were not blinded to group allocation after randomization. Participants who were randomized to receive usual care (control group) were instructed to manage their LBP according to the advice or treatment offered by their clinician. Participants who were randomized to receive the SELFBACK self-management support system in addition to usual care (intervention group) were instructed to install the AI-based SELFBACK app to their smartphone and to wear a step-detecting wristband (Mi Band 3; Xiaomi) that was connected to the app. The app also works with other commercially available step-detecting wristbands and the built-in step counter in smartphones. A research assistant (including some of us: L.F.S., C.K.Ø., T.D., J.S.D.J., A.K., A.L.N., and E.M.B.) guided the app installation and briefly introduced the app functions in a face-to-face meeting with the participant. Participants were instructed to use the app

Figure 1. CONSORT Diagram



a Individuals were excluded for having no lower back pain (n = 48),
 a Roland-Morris Disability Questionnaire score lower than 6 points (n = 235),
 and inadequate smartphone (n = 22).

at their convenience and for as long as they needed, and no directives were given regarding the end point of use. They were informed that the app was a supplement to their usual care and that they should follow any advice given by their clinician.

The SELFBACK intervention is an evidence-based decision support system that provides weekly, individually tailored self-management recommendations for 3 main components that are endorsed by clinical guidelines^{11,12,21}: (1) physical activity (number of steps), (2) strength and flexibility exercises, and (3) daily educational messages. In addition, the app provides general information about LBP and access to several tools (goal setting, mindfulness audios, pain-relieving exercises, and sleep reminders) that participants could use at their convenience.

A detailed description of the intervention is presented in the eAppendix in Supplement 1. The development of the evidence-based content as well as the design, architecture, and functions of the SELFBACK system have been described in detail elsewhere. ^{18,22} Briefly, the weekly self-management rec-

ommendations are tailored to the participant's characteristics, symptoms, and symptom progression, which are reported through the app by using case-based reasoning, ²³ a branch of knowledge-driven AI. ^{24,25} In the SELFBACK system, the core of case-based reasoning is knowledge of previous successful cases along with data about the current case, which enables the system to provide patient-centered recommendations based on current needs and past interventions that proved effective. By following the weekly recommendations, participants could collect badges and rewards that are displayed on the app. In this trial, encouraging and commending push notifications, triggered by the participants' behaviors, were sent to the participants' smartphones to motivate and reinforce the desired behavior.

Outcomes and Follow-up

Outcomes were evaluated using a web-based questionnaire at baseline, 6 weeks, 3 months, 6 months, and 9 months. Socio-demographic information was collected at baseline (Table 1).

^b Other reasons for exclusion were being younger than 18 years (n = 2); being unable to speak, read, or understand the national language (n = 2); having mental or physical conditions that limited participation (n = 12); being unable to take part in exercise or physical activity (n = 5); having fibromyalgia diagnosis (n = 11); participating currently in other lower back research (n = 2); and having previous back surgery (n = 30).

^c Reasons for discontinuation of usual care included work pressure (n = 2), randomization to usual care (n = 2), unknown reasons (n = 10), personal reasons (n = 1), lack of time (n = 2), questionnaire issues (n = 1), not understanding the concept (n = 1), and "too much hassle" (n = 1).

 $^{^{}m d}$ Reasons for discontinuation of the SELFBACK intervention included work pressure (n = 2), knee injury (n = 1), unknown reasons (n = 12), surgery (n = 2), personal reasons (n = 1), lack of time (n = 1), questionnaire issues (n = 2), technical issues with app or wristband (n = 4), and starting other new treatment (n = 1).

Table 1. Baseline Characteristics of the Study Participants

	No. (%)				
Variable	All participants (N = 461)	Control group: usual care (n = 229)	Intervention group: SELFBACK system (n = 232)		
Sociodemographic characteristics	•				
Age, mean (SD) [range], y	47.5 (14.7) [18-86]	46.7 (14.4) [18-81]	48.3 (15.0) [20-86]		
BMI, mean (SD) [range]	27.6 (5.1) [17-54]	27.8 (5.4) [18-54]	27.3 (4.7) [17-46]		
Female sex	255 (55)	134 (59)	121 (52)		
Male sex	206 (45)	95 (41)	111 (48)		
Educational achievement: >12 y	297 (64)	145 (63)	152 (66)		
Full-time employment	281 (61)	143 (62)	138 (59)		
Married or living with partner	332 (72)	158 (69)	174 (75)		
Clinical setting of patient recruitment					
General practitioner	68 (15)	34 (15)	34 (15)		
Physiotherapist	135 (29)	67 (29)	68 (29)		
Chiropractor	160 (35)	79 (35)	81 (35)		
Outpatient back clinic	98 (21)	49 (21)	49 (21)		
LBP history					
Duration of current pain episode: >12 wk	267 (58)	136 (59)	131 (56)		
No. of days with LBP in past year					
1-7	17 (4)	6 (3)	11 (5)		
8-30	61 (13)	33 (14)	28 (12)		
>30	186 (40)	90 (39)	96 (41)		
Daily	197 (43)	100 (44)	97 (42)		
Use of pain medication					
None	94 (20)	50 (22)	44 (19)		
1-2 d	85 (18)	39 (17)	46 (20)		
3-5 d	125 (27)	66 (29)	59 (25)		
Daily	157 (34)	74 (32)	83 (36)		
Baseline measure of primary outcome					
RMDQ score, range: 0-24, mean (SD)	10.4 (4.4)	10.6 (4.4)	10.3 (4.4)		
Baseline measures of secondary outcomes					
LBP intensity level, NRS range: 0-10, mean (SD)					
Average pain intensity level in past week	4.9 (1.9)	4.9 (1.9)	4.8 (2.0)		
Worst pain intensity level in past week	6.6 (1.9)	6.6 (2.0)	6.6 (1.9)		
PSEQ score, range: 0-60, mean (SD)	44.1 (11.1)	43.6 (11.2)	44.6 (10.9)		
FABQ score, range: 0-24, mean (SD)	10.3 (5.4)	10.2 (5.2)	10.5 (5.7)		
BIPQ score, range: 0-80, mean (SD)	44.0 (10.9)	45.3 (10.4)	42.8 (11.2)		
EQ-VAS score, range: 0-100, mean (SD)	66.2 (16.5)	65.2 (16.7)	67.1 (16.3)		
EQ-5D weighted score, range: -0.62 to 1.00, mean (SD)	0.70 (0.13)	0.70 (0.14)	0.71 (0.11)		
SGPALS	22 (7)	10 (0)	15 (6)		
Sedentary	33 (7)	18 (8)	15 (6)		
Some physical activity	239 (52)	121 (53)	118 (51)		
Global Perceived Effect scale score, range: -5 to 5	NA	NA	NA		

Abbreviations: BIPQ, Brief Illness
Perception Questionnaire; BMI, body
mass index (calculated as weight in
kilograms divided by height in meters
squared); EQ-5D, EuroQol-5
Dimension; EQ-VAS, EuroQol visual
analog scale; FABQ, Fear-Avoidance
Beliefs Questionnaire; LBP, lower
back pain; NA, not applicable;
NRS, numerical rating scale;
PSEQ, Pain Self-Efficacy
Questionnaire; RMDQ, Roland-Morris
Disability Questionnaire;
SGPALS, Saltin-Grimby Physical
Activity Level Scale.

Following the prespecified statistical analysis plan (Supplement 2), we assessed the primary outcome as the mean difference in RMDQ scores between the intervention group and control group at 3 months. The RMDQ is a reliable and valid measure of pain-related disability in people with nonspecific LBP.²⁶ The RMDQ scale ranges from 0 to 24 points, with higher scores indicating more pain-related disability. In addition, we examined the difference in the percentage of participants who reported achieving at least a 2- or 4-point improvement in RMDQ score. There is no clear consensus on what constitutes

a clinically meaningful change on the RMDQ scale, but several studies have indicated that meaningful change is likely to be a score ranging from 2 to 4 points. ²⁷⁻³⁰

Prespecified secondary outcomes included average and worst LBP intensity levels in the preceding week as measured on the numerical rating scale (range: 0-10, with higher scores indicating higher intensity)³¹; confidence in ability to cope despite pain as assessed with the Pain Self-Efficacy Questionnaire (range: 0-60, with higher scores indicating greater confidence)³²; fear-avoidance belief as assessed by the Fear-

Avoidance Beliefs Questionnaire physical activity subscale (range: 0-24, with higher scores indicating greater fear)³³; cognitive and emotional representations of illness as assessed by the Brief Illness Perception Questionnaire (range: 0-80, with higher scores indicating greater illness perception)³⁴; healthrelated quality of life as assessed by the EuroQol-5 Dimension questionnaire, weighted according to the Danish value set (range: -0.62 to 1.00, with higher scores indicating better health status),35 and the EuroQol visual analog scale (range: 0-100, with higher scores indicating better health status)³⁶; leisure time physical activity level as assessed by the Saltin-Grimby Physical Activity Level Scale (4 categories: sedentary, some physical activity, regular physical activity, and regular hard physical activity)³⁷; and overall improvement as assessed by the Global Perceived Effect scale (range: -5 to 5, with scores above O points indicating improvement [anchor: "very much better"] and scores below 0 points indicating worsening [anchor: "very much worse"]).38 In line with the prespecified statistical analysis plan, we examined a set of additional secondary and exploratory outcomes.

Adverse Events and Power

Participant-reported occurrences of harms and adverse events were registered and discussed in weekly trial management meetings.

The planned sample size of at least 350 participants (175 in each group) was based on a power of 90% to detect a 2-point mean group difference in RMDQ score at 3 months, assuming an SD of 6 points, a correlation of 0.4 between repeated measures in the same participants, a 2-sided α = .05, and a 30% dropout rate during follow-up.¹⁹

Statistical Analysis

The primary intention-to-treat analysis estimated the mean group difference in RMDQ score using a constrained longitudinal data analysis, 39,40 in which both the baseline and all follow-up values were modeled as dependent variables. The baseline means were constrained to be equal for both groups, which was reasonable because of the randomization, and the analyses were thus adjusted for any baseline difference in the outcome variable. The model included a random intercept for each participant to account for the dependency in observations within participants over time. Results were presented as mean differences with 95% CIs between the intervention group and control group at 3- and 9-month follow-up. Following evidence-based recommendations, 41,42 we adjusted all effect estimates for variables used to stratify the randomization (by country and clinician) and for potentially important predictors of the outcome (age [years], sex [male vs female], educational achievement [<10, 10-12, or >12 years], duration of current pain episode [<1, 1-4, 5-12, or >12 weeks], and average pain intensity level in the past week at baseline [0-10 scale]).

Preplanned sensitivity analyses of the primary outcome included (1) multiple imputations of missing values using a multivariate normal approach and 20 imputed data sets; (2) a complete case analysis, including participants with data at all time points; and (3) a per protocol analysis, including

adherent participants in the intervention group (adherence was defined as creating ≥6 self-management plans during the first 12 weeks after randomization). We assessed the assumptions related to the normality and homogeneity of residuals as well as the normality of random intercepts for all models. Analysis of mean group differences in secondary outcomes followed the same analytic approach.

We used a generalized estimated equation logistic model to estimate the odds ratio (OR) for achieving at least a 2- or 4-point improvement in RMDQ score from baseline to each follow-up time point. Similar analyses were performed to estimate the ORs for secondary binary outcomes that were classified according to clinically meaningful cutoffs. The number needed to treat was calculated as the inverted risk difference from a generalized estimated equation Poisson model. For all generalized estimated equation models, an exchangeable correlation structure was assumed and a robust variance estimator was used.

All estimates of precision were based on 2-sided tests. Statistical significance was defined as a 2-sided P < .05. All analyses were performed using Stata, version 16.1 (StataCorp LLC).

Results

Among the 1065 individuals who expressed interest in the study, 461 were randomized to the intervention group (n = 232) or the control group (n = 229) (Figure 1). Overall, 317 participants (69%) were recruited in Denmark and 144 participants (31%) were recruited in Norway. The primary reason for exclusion was an RMDQ score lower than 6 points (n = 235). Among participants in the intervention group, 181 (78%) adhered to SELFBACK in addition to the usual care intervention. Complete data on the RMDQ were obtained from 368 participants (80%) at 6 weeks, 399 (87%) at 3 months, 349 (76%) at 6 months, and 352 (76%) at 9 months.

Among study participants, 255 (55%) were women, 206 (45%) were men, the mean (SD) age was 47.5 (14.7) years, and the mean (SD) body mass index (calculated as weight in kilograms divided by height in meters squared) was 27.6 (5.1) (Table 1). Sociodemographic characteristics, LBP history, and primary and secondary outcome scores were similar between the 2 groups at baseline (Table 1). None of the participants reported any harms or adverse events.

Primary Outcome

From baseline to 3 months, the within-group mean (SD) change in RMDQ score was 3.0 (4.5) points for the control group and 3.7 (4.5) points for the intervention group. At 3 months, the adjusted mean RMDQ score was -0.79 (95% CI, -1.51 to -0.06; P = .03) points lower in the intervention group compared with the control group (**Table 2**). This effect was sustained at 9 months (score, -0.88; 95% CI, -1.64 to -0.11 points) (Table 2, **Figure 2**, and eTable 1 in Supplement 1) but was somewhat attenuated in sensitivity analyses (score, -0.78; 95% CI, -1.54 to -0.03 points) (eTable 1 in Supplement 1).

The percentage of participants who reported a score improvement of at least 4 points on the RMDQ from base-

Table 2. Differences in Primary and Secondary Outcomes at 3- and 9-Month Follow-up

	Mean (SD) ^a			
Variable	All participants (N = 461)	Control group: usual care (n = 229)	Intervention group: SELFBACK system (n = 232) ^b	Between-group differences, adjusted mean score (95% CI) ^c
Primary outcome				
RMDQ score				
Baseline	10.4 (4.4)			NA
3-mo Follow-up		7.4 (5.4)	6.7 (4.7)	-0.79 (-1.51 to -0.06)
9-mo Follow-up		6.9 (5.6)	6.0 (5.3)	-0.88 (-1.64 to -0.11)
Secondary outcomes				
Average pain intensity level in preceding wk, score range: 0-10				
Baseline	4.9 (1.9)			NA
3-mo Follow-up		3.9 (2.4)	3.3 (2.2)	-0.62 (-0.99 to -0.26)
9-mo Follow-up		3.7 (2.4)	3.0 (2.3)	-0.69 (-1.07 to -0.30)
Worst pain intensity level in preceding wk, score range: 0-10				
Baseline	6.6 (1.9)			NA
3-mo Follow-up		5.2 (2.7)	4.4 (2.5)	-0.73 (-1.15 to -0.31)
9-mo Follow-up		5.0 (2.8)	4.0 (2.6)	-1.00 (-1.45 to -0.56)
PSEQ score, range: 0-60				
Baseline	44.1 (11.0)			NA
3-mo Follow-up		46.6 (11.2)	49.2 (9.9)	2.52 (1.04 to 3.99)
9-mo Follow-up		46.9 (11.0)	50.2 (9.7)	3.25 (1.71 to 4.79)
FABQ score, range: 0-24				
Baseline	10.3 (5.4)			NA
3-mo Follow-up		9.1 (5.4)	8.6 (5.6)	-0.43 (-1.34 to 0.48)
9-mo Follow-up		8.7 (5.6)	7.8 (5.5)	-0.83 (-1.79 to 0.13)
BIPQ score, range: 0-80				
Baseline	44.0 (10.9)			NA
3-mo Follow-up		40.4 (13.5)	35.8 (14.2)	-4.57 (-6.42 to -2.72)
9-mo Follow-up		38.0 (14.9)	34.1 (14.9)	-3.88 (-5.81 to -1.95)
EQ-VAS score, range: 0-100				
Baseline	66.2 (16.5)			NA
3-mo Follow-up		70.6 (17.4)	70.9 (16.9)	0.36 (-2.42 to 3.14)
9-mo Follow-up		71.9 (17.9)	73.4 (16.1)	1.54 (-1.38 to 4.45)
EQ-5D weighted score, range: -0.6 to 1.0	0.70 (0.42)			
Baseline	0.70 (0.13)			NA
3-mo Follow-up		0.74 (0.13)	0.76 (0.12)	0.02 (-0.01 to 0.04)
9-mo Follow-up		0.76 (0.14)	0.78 (0.13)	0.02 (0.00 to 0.05)
Global Perceived Effect scale score, range: -5 to 5	NA			N/A
Baseline	NA	1 2 (1 0)	2.0 (1.0)	NA 0.70 (0.39 to 1.01)
3-mo Follow-up		1.2 (1.9)	2.0 (1.9)	
9-mo Follow-up		1.3 (2.2)	2.2 (2.0)	0.81 (0.49 to 1.15)

Abbreviations: BIPQ, Brief Illness Perception Questionnaire; EQ-5D, EuroQol-5 Dimension; EQ-VAS, EuroQol visual analog scale; FABQ, Fear-Avoidance Beliefs Questionnaire; NA, not applicable; PSEQ, Pain Self-Efficacy Questionnaire; RMDQ, Roland-Morris Disability Questionnaire.

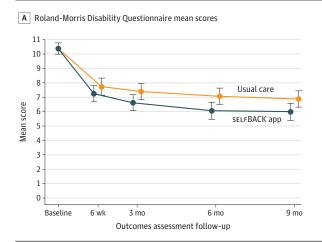
- ^a Marginal means were from a crude linear mixed model, and SDs were from raw data among persons with information at the specific time
- ^b App-delivered self-management support in addition to usual care.
- c Adjusted for stratification variables (country and clinician), educational achievement (<10, 10-12, or >12 years), duration of current pain episode (<1, 1-4, 5-12, or >12 weeks), average pain intensity level in the past week at baseline (continuous, range: 0-10), sex (male vs female), and age (years).

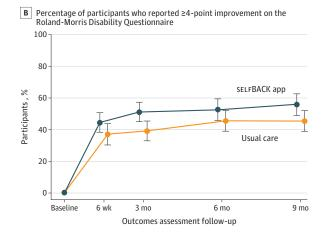
line to 3 months was 52% (n = 108 of 209 participants) in the intervention group vs 39% (n = 74 of 190 participants) in the control group, corresponding to an adjusted OR for improvement in the intervention group of 1.76 (95% CI, 1.15-2.70; P = .01) (**Table 3** and Figure 2) compared with the control group. This result corresponded to a number needed to treat of 7.3 (95% CI, 4.3-24.1). Analysis for the score improvement of 2 points or more is presented in eTable 2 in Supplement 1.

Secondary Outcomes

At 3 months, between-group differences in favor of the intervention group were observed for average pain intensity level in the preceding week (-0.62; 95% CI, -0.99 to -0.26; P = .001), worst pain intensity level in the preceding week (-0.73; 95% CI, -1.15 to -0.31; P = .001), Pain Self-Efficacy Questionnaire score (2.52; 95% CI, 1.04-3.99; P = .001), Brief Illness Perception Questionnaire score (-4.57; 95% CI, -6.42 to -2.72; P < .001), and Global Perceived Effect scale score (0.70; 95% CI, 0.39-1.01;

Figure 2. Roland-Morris Disability Questionnaire Scores and Reported Score Improvement at All Time Points





Error bars represent 95% Cls.

Table 3. Proportion of Participants Who Reported Improvement and Group Comparisons at 3- and 9-Month Follow-up

Control group: usual care		Intervention group: SELFBACK system ^a			
Reported ≥4-point improvement on RMDQ	No. of participants reporting improvement/No. of participants (% reporting)	OR (95% CI) ^b	No. of participants reporting improvement/No. of participants (% reporting)	OR (95% CI) ^b	Between-group differences, OR (95% CI) ^{b,c}
Baseline	0/229 (NA)	NA	0/232 (NA)	NA	NA
3-mo follow-up	74/190 (39)	1.11 (0.77- 1.61)	108/209 (52)	1.96 (1.25-3.07)	1.76 (1.15-2.70)
9-mo follow-up	82/182 (45)	1.50 (1.05-2.14)	95/170 (56)	2.45 (1.53-3.92)	1.63 (1.04-2.55)

Abbreviations: NA, not applicable; OR, odds ratio; RMDQ, Roland-Morris Disability Questionnaire.

achievement (<10, 10-12, or >12 years), duration of current pain episode (<1, 1-4, 5-12, or >12 weeks), average pain intensity level in the past week at baseline (continuous, range: 0-10), sex (male vs female), and age (years).

P < .001) (Table 2). Fear-avoidance beliefs, health-related quality of life (Table 2), and physical activity (eTable 3 in Supplement 1) did not differ between groups at 3 months. The between group differences for the secondary outcomes were sustained at 9 months (Table 2 and eTable 3 in Supplement 1), although the differences were smaller than previously reported as clinically relevant for populations with LBP. Exploratory outcomes are reported in eTables 4 and 5 in Supplement 1.

Discussion

Among adults who sought care for LBP, those who were randomized to receive SELFBACK, an evidence-based and individually tailored self-management support system delivered through an AI-based app as an adjunct to usual care, showed reduced pain-related disability at 3 months compared with those who were randomized to receive usual care alone. However, this effect was less than the expected 2-point score improvement on the RMDQ. The clinical significance of this finding is therefore uncertain, although a larger percentage of participants in the intervention group achieved a clinically meaningful score improvement of 4 points or higher on the RMDQ at 3 months compared with the control group (52% vs 39%). Between-group differences for the secondary outcomes at 3 months favored the interven-

tion, but the effects were small. Overall, the results for the primary and secondary outcomes were sustained at 9 months.

To our knowledge, this randomized clinical trial was the first to use an AI-based app to deliver evidence-based and individually tailored self-management support to adults with LBP. Previously, AI was used in LBP classification but not for prognosis or guiding treatment. ⁴³ The results of the current trial complement evidence from previous systematic reviews of randomized clinical trials that showed that nonpharmacological active treatments, such as exercise or mindfulness-based stress reduction, may ease LBP-related disability. ⁴⁴ Furthermore, a recent meta-analysis concluded that digital support systems may be beneficial in LBP self-management. ¹⁷

Although no general consensus on this issue has been reached, a clinically relevant score improvement may range from 2 to 4 points on the RMDQ. ^{27,29,30} The within-group RMDQ score change at 3 months was 3.0 points for the control group and 3.7 points for the intervention group. Although the betweengroup difference was smaller than the clinically relevant difference, the addition of the SELFBACK system to usual care may potentially enable the achievement of a clinically meaningful within-group change. This hypothesis is supported by the substantially larger percentage of participants achieving a score improvement of 4 points or higher on the RMDQ in the intervention group compared with the control group.

 $^{^{\}rm a}$ App-delivered self-management support in addition to usual care.

^b Adjusted for stratification variables (country and clinician), educational

 $^{^{\}rm c}$ Usual care was used as reference group.

Strengths and Limitations

This trial has several strengths. First, it includes a patientcentered intervention, well-balanced baseline characteristics between groups, an intervention that was delivered according to protocol, a smaller loss to follow-up than anticipated, blinded analysis, and small but consistent between-group differences for the primary outcome and several disparate secondary outcomes that were sustained at 9 months. Second, the participants were recruited from diverse primary care settings, and there were few restrictions on participant characteristics and no upper limits on age, thereby enhancing the generalizability of the findings. Further research is needed to identify the active components of the intervention and the potential moderators, such as digital health literacy. Process evaluation, 45 including interviews with participants and clinicians, may provide valuable insights into how to refine the SELFBACK app to increase its effectiveness.

The trial also has some limitations. First, the participants were not blinded. However, participants in the intervention group did not receive additional attention from the researchers beyond the app installation and initial instructions. Nevertheless, this situation may have introduced a performance bias that overestimated the effect of the SELFBACK system. Second, health care

use was not monitored during the follow-up. A possible synergistic effect between self-management support and usual care cannot be excluded. Third, the step-detecting wristband worn by participants in the intervention group may have introduced an additional benefit that is independent of using the SELFBACK app. Fourth, the per-protocol analyses could be biased if participants who engaged with the app during the follow-up period had a different prognosis from those who had little app usage. Further research is required to determine the cost-effectiveness and long-term benefits (beyond 9 months) of the SELFBACK system.

Conclusions

Among adults with LBP who sought care in a primary care or an outpatient spine clinic, those who received the AI-based SELFBACK system as an adjunct to usual care had less LBP-related disability at 3 months compared with those who received usual care alone. This difference was sustained at 9 months. However, the improvement in pain-related disability was small and of uncertain clinical significance. Process evaluation may provide insights into refining the SELFBACK app to increase its effectiveness.

ARTICLE INFORMATION

Accepted for Publication: June 11, 2021. Published Online: August 2, 2021. doi:10.1001/jamainternmed.2021.4097

Open Access: This is an open access article distributed under the terms of the CC-BY License. © 2021 Sandal LF et al. *JAMA Internal Medicine*.

Author Affiliations: Department of Sports Science and Clinical Biomechanics. University of Southern Denmark, Odense, Denmark (Sandal, Øverås, Svendsen, Dalager, Steinicher Drongstrup Jensen, Stochkendahl, Hartvigsen, Kjær, Sjøgaard, Søgaard); Department of Computer Science, Norwegian University of Science and Technology, Trondheim, Norway (Bach, Ashikhmin); Department of Public Health and Nursing. Norwegian University of Science and Technology, Trondheim, Norway (Øverås, Kongsvold, Nordstoga, Bardal, Nilsen, Mork); Musculoskeletal Disorders and Physical Workload, National Research Centre for the Working Environment, Copenhagen, Denmark (Svendsen, Rasmussen); Institute of Health and Wellbeing, University of Glasgow, Glasgow, United Kingdom (Wood, Nicholl, Mair); Nordic Institute of Chiropractic and Clinical Biomechanics, Odense, Denmark (Stochkendahl, Hartvigsen); Robert Gordon University School of Computing, Aberdeen, United Kingdom (Wiratunga); Robert Gordon University School of Health Sciences, Aberdeen, United Kingdom (Cooper).

Author Contributions: Dr Mork had full access to all of the data in the study and takes responsibility for the integrity of the data and the accuracy of the data analysis. Drs Søgaard and Mork shared last authorship.

Concept and design: Sandal, Bach, Øverås, Svendsen, Kongsvold, Wood, Rasmussen, Stochkendahl, Nicholl, Wiratunga, Cooper, Hartvigsen, Kjaer, Sjøgaard, Nilsen, Mair, Søgaard, Mork. Acquisition, analysis, or interpretation of data: Sandal, Bach, Dalager, Stejnicher Drongstrup Jensen, Nordstoga, Bardal, Ashikhmin, Wood, Stochkendahl, Cooper, Hartvigsen, Nilsen, Mair, Søgaard, Mork.

Drafting of the manuscript: Sandal, Ashikhmin, Stochkendahl. Søgaard. Mork.

Critical revision of the manuscript for important intellectual content: Sandal, Bach, Øverås, Svendsen, Dalager, Stejnicher Drongstrup Jensen, Kongsvold, Nordstoga, Bardal, Wood, Rasmussen, Stochkendahl, Nicholl, Wiratunga, Cooper, Hartvigsen, Kjaer, Sjøgaard, Nilsen, Mair, Søgaard, Mork.

Statistical analysis: Sandal, Nilsen, Mork.
Obtained funding: Bach, Rasmussen, Nicholl,
Wiratunga, Sjøgaard, Mair, Søgaard, Mork.
Administrative, technical, or material support:
Sandal, Bach, Svendsen, Dalager, Stejnicher
Drongstrup Jensen, Kongsvold, Nordstoga, Bardal,
Ashikhmin, Nicholl, Cooper, Hartvigsen, Kjaer, Mair,
Søgaard. Mork.

Supervision: Sandal, Bach, Øverås, Stochkendahl, Hartvigsen, Kjaer, Sjøgaard, Mair, Søgaard, Mork. Other - Input to interpretation and discussion of results: Kjaer

Conflict of Interest Disclosures: Dr Kjaer reported receiving personal fees from UCL University College outside the submitted work. No other disclosures were reported.

Funding/Support: This project has received funding from the European Union Horizon 2020 research and innovation programme under grant agreement No. 689043.

Role of the Funder/Sponsor: The funder had no role in the design and conduct of the study; collection, management, analysis, and interpretation of the data; preparation, review, or approval of the manuscript; and decision to submit the manuscript for publication.

 $\textbf{Data Sharing Statement:} \, \mathsf{See} \, \mathsf{Supplement} \, 3.$

Additional Contributions: We are grateful to Lene Aasdahl, PhD, Norwegian University of Science and Technology (NTNU), for her assistance with the statistical analysis. Dr Aasdahl received compensation for her role in the study.

Additional Information: The overall aim of the SELFBACK project was to develop a digital decision support system and a smartphone app to support patients to self-manage their low back pain. The results and experiences from this trial will inform the further development of the app, which may be introduced into a commercial market via a licensing agreement between the NTNU Technology Transfer Office and a third party. Authors who were affiliated with the Robert Gordon University, the University of Southern Denmark, and NTNU may in the future receive personal compensation from the NTNU Technology Transfer Office.

REFERENCES

- 1. Briggs AM, Shiffman J, Shawar YR, Åkesson K, Ali N, Woolf AD. Global health policy in the 21st century: challenges and opportunities to arrest leglobal disability burden from musculoskeletal health conditions. Best Pract Res Clin Rheumatol. 2020;34(5):101549. doi:10.1016/j.berh.2020.101549
- 2. Hurwitz EL, Randhawa K, Yu H, Côté P, Haldeman S. The Global Spine Care Initiative: a summary of the global burden of low back and neck pain studies. *Eur Spine J.* 2018;27(suppl 6): 796-801. doi:10.1007/s00586-017-5432-9
- 3. Kyu HH, Abate D, Abate KH, et al; GBD 2017 DALYs and HALE Collaborators. Global, regional, and national disability-adjusted life-years (DALYs) for 359 diseases and injuries and healthy life expectancy (HALE) for 195 countries and territories, 1990-2017: a systematic analysis for the Global Burden of Disease Study 2017. *Lancet*. 2018;392(10159):1859-1922. doi:10.1016/S0140-6736 (18)32335-3
- **4**. United States Bone and Joint Initiative. The Burden of Musculoskeletal Diseases in the

- United States: Prevalence, Societal and Economic Cost. United States Bone and Joint Initiative; 2018. Accessed December 2, 2020. https://www.boneandjointburden.org/docs/BMUS%20Impact%200f%20MSK%20On%20Americans%20booklet_4th%20Edition%20%282018%29.pdf
- 5. Hartvigsen J, Hancock MJ, Kongsted A, et al; Lancet Low Back Pain Series Working Group. What low back pain is and why we need to pay attention. *Lancet*. 2018;391(10137):2356-2367. doi:10.1016/ S0140-6736(18)30480-X
- **6**. Dieleman JL, Cao J, Chapin A, et al. US health care spending by payer and health condition, 1996-2016. *JAMA*. 2020;323(9):863-884. doi:10.1001/jama.2020.0734
- 7. St Sauver JL, Warner DO, Yawn BP, et al. Why patients visit their doctors: assessing the most prevalent conditions in a defined American population. *Mayo Clin Proc.* 2013;88(1):56-67. doi:10.1016/j.mayocp.2012.08.020
- 8. Maher C, Underwood M, Buchbinder R. Non-specific low back pain. *Lancet*. 2017;389 (10070):736-747. doi:10.1016/S0140-6736(16) 30970-9
- **9.** Hutting N, Johnston V, Staal JB, Heerkens YF. Promoting the use of self-management strategies for people with persistent musculoskeletal disorders: the role of physical therapists. *J Orthop Sports Phys Ther*. 2019;49(4):212-215. doi:10.2519/jospt.2019.0605
- **10**. Caneiro JP, Roos EM, Barton CJ, et al. It is time to move beyond 'body region silos' to manage musculoskeletal pain: five actions to change clinical practice. *Br J Sports Med*. 2020;54(8):438-439. doi:10.1136/bjsports-2018-100488
- 11. Corp N, Mansell G, Stynes S, et al. Evidence-based treatment recommendations for neck and low back pain across Europe: a systematic review of guidelines. *Eur J Pain*. 2021;25(2):275-295. doi:10.1002/ejp.1679
- 12. Qaseem A, Wilt TJ, McLean RM, Forciea MA, Phys AC; Clinical Guidelines Committee of the American College of Physicians. Noninvasive treatments for acute, subacute, and chronic low back pain: a clinical practice guideline from the American College of Physicians. *Ann Intern Med.* 2017;166(7):514-530. doi:10.7326/M16-2367
- 13. Oliveira CB, Maher CG, Pinto RZ, et al. Clinical practice guidelines for the management of non-specific low back pain in primary care: an updated overview. *Eur Spine J.* 2018;27(11):2791-2803. doi:10.1007/s00586-018-5673-2
- **14.** Kamper SJ, Logan G, Copsey B, et al. What is usual care for low back pain? a systematic review of health care provided to patients with low back pain in family practice and emergency departments. *Pain*. 2020;161(4):694-702. doi:10.1097/j.pain. 0000000000000751
- 15. Seid MA, Abdela OA, Zeleke EG. Adherence to self-care recommendations and associated factors among adult heart failure patients: from the patients' point of view. *PLoS One*. 2019;14(2): e0211768. doi:10.1371/journal.pone.0211768
- 16. Rabbi M, Pfammatter A, Zhang M, Spring B, Choudhury T. Automated personalized feedback for physical activity and dietary behavior change with mobile phones: a randomized controlled trial on adults. *JMIR Mhealth Uhealth*. 2015;3(2):e42. doi:10.2196/mhealth.4160
- 17. Du S, Liu W, Cai S, Hu Y, Dong J. The efficacy of e-health in the self-management of chronic low back pain: a meta analysis. *Int J Nurs Stud.* 2020; 106:103507. doi:10.1016/j.ijnurstu.2019.103507

- **18**. Mork PJ, Bach K; selfBACK Consortium. A decision support system to enhance self-management of low back pain: protocol for the selfBACK project. *JMIR Res Protoc*. 2018;7(7):e167. doi:10.2196/resprot.9379
- 19. Sandal LF, Stochkendahl MJ, Svendsen MJ, et al. An app-delivered self-management program for people with low back pain: protocol for the selfBACK randomized controlled trial. *JMIR Res Protoc.* 2019;8(12):e14720. doi:10.2196/14720
- 20. A decision support system for self-management of low back pain. CORDIS. Updated January 17, 2021. Accessed June 29, 2021. https://cordis.europa.eu/project/id/689043/results
- 21. National Institute for Health and Care Excellence (NICE). Low Back Pain and Sciatica in Over 16s: Assessment and Management. National Guideline Centre; 2016.
- 22. Nordstoga AL, Bach K, Sani S, et al. Usability and acceptability of an app (SELFBACK) to support self-management of low back pain: mixed methods study. *JMIR Rehabil Assist Technol*. 2020;7(2):e18729. doi:10.2196/18729
- 23. Bach K, Szczepanski T, Aamodt A, Gundersen OE, Mork PJ. Case representation and similarity assessment in the selfBACK decision support system. Paper presented at: Case-Based Reasoning Research and Development 24th International Conference, ICCBR 2016; October 31-November 2, 2016; Atlanta, GA.
- 24. Leake DB. Problem solving and reasoning: case-based. In: Smelser NJ, Baltes PB, eds. International Encyclopedia of the Social & Behavioral Sciences. Elsevier; 2001:12117-12120. doi:10.1016/B0-08-043076-7/00545-3
- **25**. Aamodt A, Plaza E. Case-based reasoning: foundational issues, methodological variations, and system approaches. *Al Commun*. 1994;7(1): 39-59. doi:10.3233/AIC-1994-7104
- **26**. Roland M, Fairbank J. The Roland-Morris Disability Questionnaire and the Oswestry Disability Questionnaire. *Spine (Phila Pa 1976)*. 2000;25(24): 3115-3124. doi:10.1097/00007632-200012150-00006
- **27**. Jordan K, Dunn KM, Lewis M, Croft P. A minimal clinically important difference was derived for the Roland-Morris Disability Questionnaire for low back pain. *J Clin Epidemiol*. 2006;59(1):45-52. doi:10.1016/j.jclinepi.2005.03.018
- 28. Ostelo RW, Deyo RA, Stratford P, et al. Interpreting change scores for pain and functional status in low back pain: towards international consensus regarding minimal important change. Spine (Phila Pa 1976). 2008;33(1):90-94. doi:10.1097/BRS.0b013e31815e3a10
- **29**. Stratford PW, Binkley JM, Riddle DL, Guyatt GH. Sensitivity to change of the Roland-Morris back pain questionnaire: part 1. *Phys Ther.* 1998;78(11):1186-1196. doi:10.1093/ptj/78.11.1186
- **30**. Ostelo RW, de Vet HC. Clinically important outcomes in low back pain. *Best Pract Res Clin Rheumatol*. 2005;19(4):593-607. doi:10.1016/j.berh. 2005.03.003
- 31. Hawker GA, Mian S, Kendzerska T, French M. Measures of adult pain: Visual Analog Scale for Pain (VAS Pain), Numeric Rating Scale for Pain (NRS Pain), McGill Pain Questionnaire (MPQ), Short-Form McGill Pain Questionnaire (SF-MPQ), Chronic Pain Grade Scale (CPGS), Short Form-36 Bodily Pain Scale (SF-36 BPS), and Measure of Intermittent and Constant Osteoarthritis Pain (ICOAP). Arthritis Care

- Res (Hoboken). 2011;63(suppl 11):S240-S252. doi:10.1002/acr.20543
- **32.** Nicholas MK. The Pain Self-Efficacy Questionnaire: taking pain into account. *Eur J Pain*. 2007;11(2):153-163. doi:10.1016/j.ejpain.2005.12.008
- **33.** Waddell G, Newton M, Henderson I, Somerville D, Main CJ. A Fear-Avoidance Beliefs Questionnaire (FABQ) and the role of fear-avoidance beliefs in chronic low back pain and disability. *Pain*. 1993;52(2):157-168. doi:10.1016/0304-3959(93)90127-B
- **34.** Hallegraeff JM, van der Schans CP, Krijnen WP, de Greef MH. Measurement of acute nonspecific low back pain perception in primary care physical therapy: reliability and validity of the Brief Illness Perception Questionnaire. *BMC Musculoskelet Disord*. 2013:14-53. doi:10.1186/1471-2474-14-53.
- **35**. van Hout B, Janssen MF, Feng YS, et al. Interim scoring for the EQ-5D-5L: mapping the EQ-5D-5L to EQ-5D-3L value sets. *Value Health*. 2012;15(5):708-715. doi:10.1016/j.jval.2012.02.008
- **36**. Herdman M, Gudex C, Lloyd A, et al. Development and preliminary testing of the new five-level version of EQ-5D (EQ-5D-5L). *Qual Life Res.* 2011;20(10):1727-1736. doi:10.1007/s11136-011-9903-x
- **37.** Grimby G, Börjesson M, Jonsdottir IH, Schnohr P, Thelle DS, Saltin B. The "Saltin-Grimby Physical Activity Level Scale" and its application to health research. *Scand J Med Sci Sports*. 2015;25(S4 suppl 4):119-125. doi:10.1111/sms.12611
- **38**. Kamper SJ, Maher CG, Mackay G. Global rating of change scales: a review of strengths and weaknesses and considerations for design. *J Man Manip Ther*. 2009;17(3):163-170. doi:10.1179/jmt. 2009;17.3.163
- **39**. Liu GF, Lu K, Mogg R, Mallick M, Mehrotra DV. Should baseline be a covariate or dependent variable in analyses of change from baseline in clinical trials? *Stat Med.* 2009;28(20):2509-2530. doi:10.1002/sim.3639
- **40**. Liang KY, Zeger SL. Longitudinal data analysis of continuous and discrete responses for pre-post designs. *Sankhyā Series B*. 2000;62(1):134-148.
- **41.** Kahan BC, Morris TP. Reporting and analysis of trials using stratified randomisation in leading medical journals: review and reanalysis. *BMJ*. 2012; 345:e5840. doi:10.1136/bmj.e5840
- **42**. Kahan BC, Jairath V, Doré CJ, Morris TP. The risks and rewards of covariate adjustment in randomized trials: an assessment of 12 outcomes from 8 studies. *Trials*. 2014;15(1):139. doi:10.1186/1745-6215-15-139
- 43. Tagliaferri SD, Angelova M, Zhao X, et al. Artificial intelligence to improve back pain outcomes and lessons learnt from clinical classification approaches: three systematic reviews. NPJ Digit Med. 2020;3:93. doi:10.1038/s41746-020-0303-x
- **44**. Chou R, Deyo R, Friedly J, et al. Nonpharmacologic therapies for low back pain: a systematic review for an American College of Physicians clinical practice guideline. *Ann Intern Med*. 2017;166(7):493-505. doi:10.7326/M16-2459
- **45**. Rasmussen CDN, Svendsen MJ, Wood K, et al. App-delivered self-management intervention trial selfBACK for people with low back pain: protocol for implementation and process evaluation. *JMIR Res Protoc*. 2020;9(10):e20308. doi:10.2196/20308