AN EXPERIMENTAL PHONETIC STUDY OF SOME ASPECTS OF QATARI ARABIC · 1

Fouzia A. M. Bukshaisha

A thesis submitted for the degree of Doctor of Philosophy University of Edinburgh 1985



То

the memory of my Father

who always encouraged me to seek knowledge

and

То

my Mother

who gave me constant moral support

ACKNOWLEDGEMENTS

I owe a great debt to my supervisor, Professor John Laver, for his consistent and efficient guidance throughout my research and for his invaluable suggestions and comments.

I would like to express my sincere thanks to Dr. J. Anthony for the help he gave me through endless hours of electro-aerometric recordings.

My thanks go also to Mr. J. Dodds, Mr. S. Smith and Mr. J. MacRae for their technical assistance throughout my research; and to Mrs. I. Mcleod for her patience and help in using the computer facilities.

I am very grateful to Mr. N. Stroud of the ERCC for his help in preparing the graphic material.

I also wish to thank Dr. W. Hardcastle and Mr. W. Jones of the university of Reading for their assistance in carrying out the electropalatographic experiment.

I would also like to acknowledge my gratitude to Dr. F. MacCurtain of the Middlesex Hospital of London for her help in carrying out the xeroradiographic experiment.

Special thanks to my friend and subject H. Jassim who put up with so many uncomfortable situations and to my other subject A. Al-Sayyid.

I am greatly indebted to the Ministry of Education of Qatar for granting me study leave and financial

III

Finally, I would like to express my deepest thanks to my family for their consistent support and for tolerating my absence from home.

ABSTRACT

This is an experimental study of some aspects of the phonetics of Qatari Arabic. Mainly, it examines the articulatory and acoustic characteristics of the pharyngealized and pharyngeal consonants and their coarticulatory effects and the factors that influence the temporal variations in vowel duration. The study falls into seven chapters:

Chapter One outlines the sound system of Qatari Arabic. It gives a phonetic description of the vowel and consonant phonemes and their allophones. It also deals with syllable structure and stress rules.

Chapter Two reviews some of the literature on labial, mandibular, linguo-palatal, linguo-pharyngeal, velopharyngeal and pharyngeal coarticulation.

Chapter Three is an electropalatographic investigation of the articulatory properties of the pharyngealized consonants and their coarticulatory effects.

Chapter Four is a spectrographic investigation of the acoustic properties of the pharyngealized consonants and their coarticulatory effects.

Chapter Five examines the articulatory and acoustic characteristics of the pharyngeal consonants and their effect on neighbouring vowels through xeroradiographic, aerodynamic and spectrographic techniques.

V

Chapter Six presents an electro-aerometric investigation of vowel duration in an attempt to delineate the factors that influence the variations in their timing patterns.

In Chapter Seven the findings of the previous four chapters are summarized and discussed. It also gives some suggestions for further research.

CONTENTS

Title Page		I		
Dedication		II		
Acknowledgements				
Abstract of T	hesis	v		
Introduction		1		
Chapter 1.	The Sound System of Qatari Arabic	4		
1.1.	Syllable Structure	4		
1.2.	Stress	8		
1.3.	The Consonant System	10		
1.3.1.	The Phonetic Specification of	12		
	the Consonant Phonemes			
1.3.1.a.	Plosives	12		
1.3.1.b.	Nasals	18		
1.3.1.c.	Laterals	21		
1.3.1.d.	Trill	22		
1.3.1.e.	Fricatives	22		
1.3.1.f.	Affricates	27		
1.3.1.g.	Approximants	27		
1.4.	Consonant Combinations	28		
1.4.1.	Word-Initial Consonant Clusters	29		
1.4.2.	Word-Medial Consonant Sequences	33		
1.4.3.	Word-Final Consonant Clusters	37		
1.5.	The Vowel System	37		
1.5.1.	The Vowel Phonemes	37		

VII

1.5.2.	The Phonetic Specification of	40
	the Vowel Phonemes	
1.5.2.a.	The Short Vowels	40
1.5.2.b.	The Long Vowels	45
1.5.3.	Vowel-Consonant Combinations	52
1.5.4.	Consonant-Vowel Combinations	54
Chapter 2.	Coarticulation: Review of	56
	Literature	
2.	What is Coarticulation?	56
2.1.	Labial and Mandibular Coarticulation	64
2.2.	Linguo-Palatal Coarticulation	74
2.3.	Linguo-Pharyngeal Coarticulation	89
2.4.	Velopharyngeal Coarticulation	93
Chapter 3.	Emphatic Consonants	102
3.1.	The Articulatory and Physiological	102
	Characteristics of Emphatic Consonants	
3.2.	Electropalatographic Investigation	118
	of Emphasis	
3.2.1.	Technique	119
3.2.2.	Subject	122
3.2.3.	Data	122
3.2.4.	Experimental Set-Up	123
3.3.	Analysis	126
3.4.	Coarticulatory Effects	215
3.4.1	Effect of Emphatic Consonants	216

on Vowels

	3.4.2.	Effect of Emphatic Consonants on	216
		Neighbouring Non-Emphatic Consonants	
	3.5.	The Scope of Emphatic Coarticulation	217
	3.5.1.	Anticipatory Coarticulation	217
	3.5.2.	Perseverative Coarticulation	218
	3.5.3.	The Effect of Word-Boundary	219
Ch	apter 4	Emphatic Consonants	221
	4.	Acoustic Characteristics of	221
		Emphatic Consonants	
	4.1.	Acoustic Investigation of Emphasis	224
	4.1.1.	Technique	224
	4.1.2.	Subjects	226
	4.1.3.	Data	226
	4.2.	Emphatic Consonants Versus	226
		Non-Emphatic Consonants	
	4.3.	Acoustic Effect of Emphatic Consonants	232
		on Neighbouring Vowels	
	4.4.	Coarticulatory Effects	250
	4.4.1.	Anticipatory Coarticulation	250
	4.4.2.	Perseverative Coarticulation	254
	4.4.3.	The Effect of Word-Boundary	256
Ch	apter 5	The Pharyngeal Consonants	275
	5.1.	The Physiological Characteristics of	283

the Pharyngeal Consonants

IX

5.1.a.	The Physiological Property of /ħ/	287
5.1.b.	The Physiological Property of $/S/$	299
5.2.	The Acoustic Property of the	312
	Pharyngeal Consonants	
5.2.a.	The Acoustic Properties of /ħ/	313
5.2.b.	The Acoustic Properties of /S/	316
5.3.	Nasal Airflow Characteristics of	321
	the Pharyngeal Consonants	

Chapter 6	Vowel Duration	335
6.	Vowel Duration	335
6.1.	Electro-Aerometric Investigation	337
	of Vowel Duration	
6.1.1.	Technique	337
6.1.2.	Experimental Set-Up	340
6.1.3.	Subject	344
6.1.4.	Data	344
6.2.	Analysis	345
6.3.	Intrinsic Factors Influencing	347
	Vowel Duration	
6.3.1.	Vowel Height	347
6.3.2.	Vowel Length	354
6.4.	Extrinsic Factors Influencing	357
	Vowel Duration	
6.4.1.	Segmental Factors	357
6.4.1.a.	The effect of voicing	358
6.4.1.b.	The effect of manner of	374

Articulation

6.4.1.c.	The effect of pharyngealization	392
6.4.1.d.	The effect of consonant length	410
6.4.1.e.	The effect of place of articulation	415
6.5.	The Effect of Stress	431
6.6.	The Effect of Word Length	442
6.7.	The Effect of Vowel Place	454
	in Word Structure	
6.8.	Summary	459
Chapter 7	Conclusion	466
7.1.	Conclusion	466
7.2.	Suggestions for Future Research	476
Appendices		478
References		548

INTRODUCTION

1

This study is an experimental investigation of some aspects of Qatari Arabic phonetics. I know of no other phonetic description of the dialect, thus this study is the first attempt to bring Qatari Arabic to the light so that it can take its rightful place in Arabic dialect studies and so that it can be compared or related to Standard Arabic and other varieties of Arabic.

The main concern of the study is to investigate the articulatory and acoustic properties of the emphatic and pharyngeal consonants and their coarticulatory effects, also to examine the temporal variations in vowel duration.

Although the study is primarily a phonetic one, the aspects are investigated within the framework of the synchronic phonology of the dialect.

The dialect investigated is that spoken by educated Qatari speakers in the capital, Doha. The speech of the author and two other male speakers, who were born and brought up in Doha, was the source of the data used in the experiments.

The thesis starts with the sound system of Qatari Arabic, its phonetics and phonology. A review of some of the vast literature on coarticulation is then given. In particular, some of the literature on labial, mandibular, lingual, velopharyngeal and pharyngeal coarticulation is reviewed.

The articulatory and acoustic characteristics of the pharyngealized or emphatic consonants and their coarticulatory effects are investigated through electropalatography, pneumotachography, spectrography and xeroradiography. The effect of emphasis on neighbouring vowels and consonants and the scope of its anticipatory and perseverative effects are examined.

The articulatory and acoustic nature of the pharyngeal consonants and their effect on neighbouring segments are also examined through xeroradiography and spectrography techniques.

Electro-aerometric investigation of vowel duration is conducted to delineate the factors that cause systematic variations in the timing patterns of the vowels. The factors examined are vowel height, vowel length, voicing characteristics of the consonant following the vowel, its manner and place of articulation, pharyngealization, consonant length, stress, word length and place of the vowel in word structure.

In the last part of the thesis the results of the experiments are discussed and summarized.

It is hoped that this study would provide a further understanding of the complex articulatory and acoustic nature of the pharyngeal and pharyngealized consonants in Arabic. In addition it is hoped that it would shed a glimmer of light on the role of coarticulation in the general theory of speech production and in answering such questions as whether certain spatial and temporal coarticulatory effects are language-particular or language-universal phenomena and whether they are due to mechanical-inertial timing factors or deliberately programmed at a higher neural level.

The transcriptional symbols used are those of the International Phonetic Association. For typographical convenience transcriptional symbols are enclosed in slant brackets through out the study, except where ambiguity between phonological and phonetic interpretation can only be resolved by the explicit use of square brackets to indicate phonetic comment.

CHAPTER ONE

THE SOUND SYSTEM OF QATARI ARABIC

The following is a synchronic descriptive analysis of the phonology and phonetics of Qatari Arabic.

1.1 Syllable Structure

The following are the rules which operate in the phonological system of the dialect.

- The syllable nucleus is always composed of a vowel, either short or long.
- 2. The syllable always begins with a consonant.
- 3. The syllable can be closed or open.

4. The vowel can be preceded by one, two or three consonants and followed by zero, one or two consonants.

Thus, the structure of the syllable in Qatari Arabic (henceforth throughout the study referred to as QA) can be represented by the following formula:

where C represents a consonant phoneme, V a vowel phoneme and : length. The figures indicate the number of C elements that may precede or follow the vowel. There are twelve different types of syllable patterns in QA. The following examples illustrate these different patterns:

1.	CV	/ji/	'he came'
2.	CV:	/la:/	´no´
3.	CCV	/'bgara/	'a cow'
4.	CCV:	/'gŧa:wa/	'cats'
5.	CVC	/min/	'from'
6.	CV:C	/be:t/	´a house´
7.	CVCC	/bint/	'a girl'
8.	CCVC	/ftal/	'it became open'
9.	CV:CC	/ħa:rr/	'it is hot'
10.	CCV:C	/flu:s/	'money'
11.	CCCV:	/'stra:ħa/	'a rest'
12.	CCCV:C	/stri:ħ/	'have a rest!'

The eleventh and the twelfth types are very rare forms and restrictive as they only occur in word-initial position and the first consonant of the syllable has to be /s/ and the second consonant has to be /t/. See the following table (Figure 1.1) for the distribution of these syllable types in the word structure.

There is a tendency to elide the short unstressed vowel of the first syllable in disyllabic words merging the first and the second syllables into one syllable, e.g.

Syllable type	Free form	Word-inititial	Word-medial	Word-final
cv	ji	'wa-lad	´ma-@a-lan	'war-di
CV:	la:	'sa:-Sa	ma-'la:-bis	Xal-'la:
ccv	-	'bga-ra	-	-
CCV:	-	′gŧa:-wa	-	-
CVC	min	´min-kum	mad-'ris-tik	'li-bas
CV:C	be:t	'be:t-kum	mar-ju:l-lij	mar-'ju:1
cvcc	bint	'bint-kum		
ccvc	ftal	'ftal-law	-	-
CV:CC	ħa:rr			
CCV:C	flu:s	'flu:s-ni	-	2) - 22 (4)
CCCV:	-	'stra:-ħa	-	-
cccv:c	stri:ħ	-	-	-

Figure 1.1

.

The distribution of syllable types in the word structure

/ki´ta:b/	>	/kta:b/	a book
/ba´ \$ i:d/	>	/bsi:d/	´far away´
/ʃi´⊊a:r/	>	/ʃsa:r/	´a symbol´

Trisyllabic words are reduced to disyllabic words, e.g.

/'katabat/ > /'kitbat/ 'she wrote'
/'sa?ala/ > /'si?al/ 'he asked'

If the second member of a word-final cluster is a sonorant, i.e. /r/, /l/, /m/ or /n/ and the first member is not a sonorant a vowel is sometimes inserted between the two consonant and the cluster is broken, e.g.

/2akl/	>	/'2akil/	´food´
/Xamr/	>	/'Xamur/	'wine'
/lahn/	۶.	/'laħin/	´a melody´
/d z ism/	>	/´d z isim/	'a body'

There is a tendency to add an epenthetic short vowel before word-initial consonant clusters in citation forms thus, for example, /kta:b/ will be pronounced [ikta:b], /st i:n/ will be pronounced [ist i:n/ will be pronounced [ist i:n]. This epenthetic vowel is usually elided in normal discourse and is phonologically redundant.

In QA, and in Arabic in general, /X/, $/\hbar/$ and /S/ do not occur next to each other in the same root, so they

do not occur within the same word. However, they do occur next to each other across word boundaries, e.g.

/faX So:d/	'a big trap'
/ti:\$ Xa:łik/	'obey your uncle'
/ru:ħ §inda/	'go to him!'
/bi:£ ħa:lik/	<pre>`sell yourself!`</pre>
/ra:ħ Xa: Ì ij/	'my uncle went'
/faX ħiliw/	'a nice trap'

Words may consist of up to seven syllables though pentasyllabic, hexasyllabic and heptasyllabic words are relatively rare, e.g.

monosyllabic	/dars/	'a lesson'
disyllabic	/´jadris/	'he studies'
trisyllabic	/2i'darris/	'he teaches'
titrasyllabic	/2idar´su:na/	'they teach him'
pentasyllabic	/?arustuq'ra:ŧi	j/ ´aristocrat´
hexasyllabic	/?arustuqra:'ti	jji/ ´aristocracy´
heptasyllabic	/?arustuqra:tij	'jatkum/ 'your aristocracy'

1.2 Stress

QA, and Arabic in general, is hypothesized to be a "stress-timed" language, thus, syllables can be stressed or unstressed. The following are the rules for placing word stress or accent in QA:

 Stress falls on the ultimate syllable if it is long.
 By a long syllable we mean any syllable which contains a long vowel, a consonant cluster or a geminate, e.g.

/Xal´li:/	'leave it!'	
/sa:'fart/	'I travelled'	
/si'katt/	'I became silent'	

2. If the penult and the antepenult are short (by short syllable we mean any syllable which has a short vowel and zero or one arresting consonant) open syllables of the form CVCVCV(C), stress falls on the antepenult syllable, e.g.

/'ma⊖alan/	for example
/'ŧalaba/	'students'

3. Otherwise stress falls on the penult syllable, e.g.

/`sikat/	'he became silent'
/mad'risi/	'school'
/tfa:'ragni/	we became seperated
/ça:r'fitak/	'I know you'
/musta∫fa'ja:tku	m/ 'your hospitals'

Stress has no phonological, morphological or syntactical function in Arabic. In the above examples

/'sikat/ and /si'katt/ the shift of accent from the first to the second syllable is in agreement with the stress rules of the dialect as with the addition of the suffix /t/, indicating first or second person singular, the second syllable of the second word becomes long and thus carries the stress.

1.3 The Consonant System

The consonant system of QA incorporates twenty-nine consonant phonemes: /b, t, d, k, g, q, 2, m, n, l, r, f, θ , x, s, z, \int , X, \hbar , h, č, dz, w, j, ς , t, t, x, s/. They are in phonemic opposition in the language, as the following examples show:

/barr/	'desert'
/tarr/	to beg
/darr/	'to flow copiously'
/karr/	'to attack'
/garr/	to settle down
/qarr/	'to forcibly feed'
/marr/	'to pass'
/farr/	'to throw'
/%arr/	'to sprinkle'
/%arr/	'to harm'
/sarr/	'to make happy'
/earr/	'to tie up'

/ʃarr/	'evil'
/Xarr/	'to leak'
/ħarr/	'heat'
/warr/	'to put on the light'
/jarr/	'to pull'
/ti:n/	'figs'
/*i:n/	'clay'
/najj/	'raw'
/majj/	'proper name'
/0a:r/	'to rebel'
/¥a:r/	'sprinkled'
/sa:r/	'to go'
/za:r/	'to visit'
/ra:s/	'a head'
/la:s/	'a type of material'
/Xał/	'vinegar'
/Xal/	'to leave'
/2ar%/	'ground'
/Sar%/	'honour'
/habb/	'to blow'
/fiabb/	'to love'
/lak/	'for you' mas.
/lač/	'for you' fem.
/ħačči/	'itching'
/hadzdzi/	'pilgrimage'

/p/ seems to have a phonemic status in QA as it contrasts with /b/ in the following minimal pair: /pa:n/ `betel' and /ba:n/ `to appear'. But as it occurs only in few loan words from English as in /pe:p/ `pipe`, from Persian as in /`pardi/ `curtain` and from Urdu as in /pa:n/ `betel', we are not going to consider it as a phoneme in the system.

The following chart (Figure 1.3) sets out the consonant phonemes of QA according to their place and manner of articulation. They comprise eight plosives, two nasals, two laterals, one trill, eleven fricatives, two affricates and three approximants. The phonetic symbols used are those of the International Phonetic Association.

1.3.1

The Phonetic Specification of the Consonant Phonemes

All consonant sounds of QA are produced by an egressive pulmonic air-stream. All consonant phonemes occur in all positions in the word, initially, medially and finally, except for the pharyngealized lateral /t/ which does not occur in word-initial position and the glottal stop /2/ which does not occur in word-final position.

1.3.1.a Plosives

ы
x d3
8 d3
х х d3
8 d3 X
, č

Figure 1.3

The stop phonemes /b, t, \mathbf{k} , d, k, g, q, 2/ are realized as follows:

/b/ > [b]: is realized as a voiced bilabial plosive. It is partially or fully devoiced when it is next to a voiceless consonant:

/b/ > [b]/ voiceless consonant
Examples:

/sabt/	[sābt]	'saturday'	
/'bXała/	['bXata]	'misers'	

It is pharyngealized in the environment of a pharyngealized or an emphatic consonant:

	/b/	>	<pre>[t]/ pharyngealized consonant</pre>
Examples:			

1'	b s ala/	['Deata]	'an onion'
/b	aŧ/	[Dat]	'ducks'
/b/ occurs i	n all posit	ion in the	word structure:
Initially	/be:t/		'a house'
Medially	/'to:b	a/	'repentance'
	/'sabb	ab/	'he caused'
Finally	/čalb/		'a dog'

/t/ > [t]: is usually realized as a voiceless apico-laminal denti-alveolar aspirated plosive. It is realized as a dental when it is next to a dental consonant:

/t/ > [t]/ dental consonant

Examples:

/t@u:r/	[teu:r]	´she	rebels
/t%ir/	[t%ir]	´she	sprinkles'

And it is realized as a pharyngealized consonant when it occurs in a pharyngealized environment:

/t/ > [t]/ pharyngealized consonant

Examples:

/t%ir/	[ttir]	'she harms'
/so:t/	[so:*]	'voice'

/t/ is usually nasally or laterally exploded when it is followed by a nasal or a lateral sound, as in:

/tna:m/	'she sleeps'
/tla:1/	'hills'

/t/ occurs in all positions in the word structure:

Initially	/ta:b/	'to repent'
Medially	/mat'ru:s/	'full'
	/'ħatta/	'even'
Finally	/bint/	'girl'

/*/ > [*] is realized as a pharyngealized voiceless laminal unaspirated plosive. It is usually nasally or laterally exploded when it is followed by a nasal or a lateral consonant, thus:

/'tana:zi/ 'object of ridicule'

/tlu:\$/ 'sprouts of hair'
/t/ occurs in all positions in the word structure:

Initially	/æu:1/	'height'
Medially	/'muæar/	'rain'
	/'baŧŧa/	'duck'
Finally	/Xe:ŧ/	'thread'

/d/ > [d] is usually realized as a voiced apico-laminal denti-alveolar plosive. It is devoiced when next to a voiceless consonant:

	/d/	>	[ð]/	voiceless	consonant
e.g.	/dfa:f/	[dfa	:f]	<pre>'cloak;</pre>	sí

/d/ is nasally or laterally exploded when followed by a nasal or a lateral consonant, thus:

/'hudni/	'peace'	
/dla:1/	'coffee	pots'

/d/ occurs in all positions in the word structure:

Initially	/dars/	'lesson'
Medially	/'Xadam/	'servants'
	/'baddal/	'he changed'
Finally	/\$o:d/	'big'

/k/ > [k] is usually realized as a voiceless aspirated velar plosive. It is laterally or nasally released when followed by a lateral or nasal consonant, thus:

/ `∫ ak:	li/ ´	his shape'
/kna:1	·/ ·	a kind of cherries'
/k/ occurs in	n all positic	ns in the word structure:
Initially	/'ku:ra/	´a ball´
Medially	/mak'su:r/	'broken'
	/'ħakka/	'itching'
Finally	/lak/	'for you' sing. mas.

/g/ > [g] is usually realized as a voiced velar plosive. It is partially or fully devoiced when adjacent to a voiceless consonant:

	/g/	>	[g]/ voicel	ss consona	nt
e.g.	/'gtirij/		['gŧsrei]	'Qatari'	mas.

It is laterally or nasally released when followed by a lateral or a nasal consonant:

/głu:b/ 'hearts'

/'hagni/ 'our right'

/g/ occurs in all positions in the word structure:

Initially	/ga:1/	'to say'
Medially	/'nagzi/	'a jump'
	/ˈŧigga/	'hit him!'
Finally	/ħag/	'right'

 $/q/ \rightarrow [q]$ or $[\mathbf{b}]$: is realized as a voiceless unaspirated uvular stop or as a voiced uvular fricative as [q] and $[\mathbf{b}]$ are in free variation, that is to say that each of them may replace the other in any position in the word or syllable without causing a change in meaning. It occurs in all positions in the word structure:

Initially	/qe:m/	'clouds'
Medially	/fu´qi:r/	'poor' mas. sing.
	/'ħaqqaq/	'to investigate'
Finally	/samg/	'gum'

/2/ > [2]: is realized as a glottal stop. It occurs only in word-initial and word-medial position but not word-final position:

Initially	/lams/	'yesterday'
Medially	/'si2al/	'to ask'
	/'sa22al/	'he asked' (too many guestions)

1.3.b Nasals

The nasal phonemes /m/ and /n/ are realized as follows:

/m/ > [m]: is normally realized as a voiced bilabial nasal. But it is pharyngealized in the environment of a pharyngealized consonant:

/m/ > [m]/ pharyngealized consonant

e.g. /tma:m/ [tmam] 'roof'

It is devoiced next to a voiceless consonant:

/m/ > [m]/ voiceless consonant e.g. /2am´&a:1/ [2am´&a:1] ´examples´

And it becomes a labiodental nasal next to the labiodental fricative /f/:

/m/ > [m]/ labiodental consonant e.g. /mfa:rig/ [mfa:rig] ´leaver´ /m/ occurs in all positions in the word structure: Initially /mo:t/ ´death´ Medially /´Xamur/ ´wine´ /´Xammar/ ´to ferment´ Finally /simm/ ´poison´

/n/ > [n]: is usually realized as a voiced apico-alveolar nasal. But it is realized as a dental when adjacent to a dental consonant:

	/n/ >	[n]/ dental	consonant
e.g.	/2in'%a:r/	[2in'ya:r]	'warning'
And it	is realized a	as a velar whe	n adjacent to a velar consonant:
	/n/ >	[<code><code><code>ŋ</code>]/ velar c</code></code>	onsonant
e.g.	/ngu:m/	[Jgu:m]	we get up
	/'minkum/	[miykum]	'from you' pl.
It is	devoiced when	adjacent to a	voiceless consonant:

/n/ > [n]/ voiceless consonant e.g
/nfa:X/ [nfa:X] `swell`
It is pharyngealized in the neighbourhood of a
pharyngealized consonant:

	/n/ 3	> [m]/ phar	yngealized consonant
e.g	/ ' æna : 2	zi/ ['tna:	[23] 'object of ridicule'
1	naŧ/	[ngt]	'to jump'
/n/ occu	nrs in a	all positions	in the word structure
Initiall	Ly /	/no:m/	'sleep'
Medially	, ,	/man'@u:r/	'scattered'
	,	/'Xinni/	'perfume'
Finally	1	lo:n/	'colour'

/n/ is assimilated to [m] when it is next to the bilabial stop /b/:

	/n/ >	[m]/ bilabial	. stop
e.g.	/janb/	[jamb]	'body'
	/'Sanbar/	['Sambar]	'ambergris

Although the nasal consonants /n/ and /m/ are syllable marginal entities at the phonological level, phonetically they can be realized as syllabic consonants or as pre-nasals beginning to the following oral stops when preceding them, thus /ndu:r/ 'we turn around' can be realized as ["du:r] or [ndu:r].

1.3.1.c Laterals

The lateral phonemes /1/ and $/\frac{1}{2}/$ are realized as follows:

/1/ > [1]: is usually realized as a voiced apico-alveolar lateral. It is partially or fully devoiced when adjacent to a voiceless consonant:

And it is pharyngealized in the context of a pharyngealized consonant:

/1/ > [4]/ pharyngealized consonant

e.g. /salt/ [sat] 'pray!'

/1/ occurs in all positions in the word structure:

Initially	/le:n/	'until'
Medially	/'Salam/	'flag'
	/'Sallam/	'he taught'

Finally /Xal/ 'leave!'

 $/\frac{1}{2}$ > $[\frac{1}{2}]$: is realized as a voiced pharyngealized alveolar lateral. It occurs in word-medial and word-final position but not in word-initial position, thus:

Medially	/'Xa:łij/	'my uncle'
	/Xał łe:na:/	we emptied it
Finally	/Xał/	'vinegar'

1.3.1.d Trill

/r/ is realized as a voiced apico-alveolar trill [r] or a voiced apico-alveolar tap [r]. It is partially or fully devoiced when adjacent to a voiceless consonant:

	/r/ >	[r]/ voice	less consonant
e.g	/tra:b/	[tra:b]	'earth'
	/fra:ʃ/	[fra:∫]	'bed'

It is pharyngealized in the context of an emphatic consonant:

/r/ > [#]/ emphatic consonant

e.g.	/æra:g/	[##a:g]	'a slap'
	/tarr/	[#a#]	'to beg'

/r/ may occur in any position in the word structure:

Initially	/ri:1/	'foot'

Medially	/'mara/	'woman'

/'marra/ 'once'

Finally /marr/ 'to pass'

1.3.1.e Fricatives

The fricative phonemes /f, 0, %, %, s, s, z, j, X, ħ, h,/

are phonetically realized as follows:

/f/ > [f]: is normally realized as a voiceless labio-dental fricative. It is pharyngealized in the neighbourhood of an emphatic consonant:

	/f/	>	[₹]/	emphatic	consonant	e.g.
/fsu:s/	[≸su	:s]	´ger	ns		
/æaf:	E/	[ŧạ£]	'to put off		
/f/ can occur	r in all p	osit.	ions in	the word str	ucture:	
Initially	/fi:1/		'ele	phant'		
Medially	/lifa/		'to s	seek shelter'		
	/liffa/		'rap	it!' mas. si	ng.	
Finally	/se:f/		'swo	° đ		

 (θ) > $[\theta]$: is realized as a voiceless apico-dental or interdental fricative. It can occur in all positions in the word structure:

Initially	/@alm/	'notch'
Medially	/´mi@il/	'like'
	/'ma00al/.	'to act'
Finally	/0il0/	'one third

/3/ > [3]: is realized as a voiced apico-dental or interdental fricative. It is partially or fully devoiced next to a voiceless consonant:

 $|\mathcal{F}| \rightarrow [\mathcal{F}]/$ voiceless consonant

e.g.	/t&ir/ [tăir] `she scatters`
/%/ occurs	in word-initial	, medial and final positions:
Initially	/%i:b/	'wolf'
Medially	/la'78i:78/ .	'delicious'
	/ 1a % % i /	ʻjoy´
Finally	/Xa%8/	'to take'

/5/ > [76]: is realized as a voiced pharyngealized apico-dental or interdental fricative. It can occur in all positions in the word structure:

Initially	/*%e:f/	'guest'
Medially	/ma % lu:m/	'unjustly treated'
	/'sa%%a/	'a bite'
Finally	/ga***/	'a hole'

/s/ > [s]: is realized as a voiceless lamino-alveolar fricative. It may occur in word-initial position:

/se:f/ 'sword'

in word-medial position:

/'Sasal/	honey
/'Sassal/	'to become honey'

and in word-final position:

/Xass/ 'lettuce'

/*/ > [*] : is realized as voiceless
lamino-alveolar pharyngealized fricative.

It occurs in word-initial position:

/se:f/ 'summer'

in word-medial position:

/ hasa/	<i>stones</i>

/'hissa/ 'lesson'

and in word-final position:

/Xass/ 'belong to'

/z/ > [z]: is normally realized as a voiced lamino-alveolar fricative. It is partially or fully devoiced when adjacent to a voiceless consonant:

/z/ > [z]/ voiceless consonant e.g. /ħza:m/ [ħza:m] ´belt´ /zka:m/ [zka:m] ´flu´

It occurs in word-initial position:

/zarg/ 'plantation'

in word-medial position:

/'hizin/ 'sadness'

/'fazzan/ 'to make someone sad'

in word-final position:

/mo:z/ 'bananas'

 $/ \int / \rangle [\int]$ is realized as a voiceless

palato-alveolar fricative. It can occur in all positions in the word structure:

Initially	/fams/	'sun'
Medially	/´mi∫a/	'he walked'
	/'mi∬a/	<pre>`wipe it!' sing. mas.</pre>
Finally	/ma: ʃ /	'mung beans'

/X/ > [X] is realized as a voiceless uvular fricative. It occurs in all positions of the word-structure:

Initially	/Xa:f/	'to get frightened'
Medially	/'baXat/	'luck'
	/'baXXar/	'to burn incense'
Finally	/faX/	'trap'

 $/\hbar$ / > [\hbar] is realized as a voiceless pharyngeal fricative. It can occur in all positions of the word structure:

Initially	/ħa:r/	'hot'
Medially	/'siħar/	'to bewitch'
	/'siħħar/	'witches'
Finally	/milħ/	'salt'

/h/ > [h] is realized as a voiceless glottal fricative. It may occur in all positions in the word structure:

Initially	/he:1/	'cardamom'
Medially	/´sihar/	'he passed the night awake'
	/'sihhar/	ísleeplessí pl.
Finally	/wajh/	'face'

1.3.1.f Affricates

The affricates /c/ and $/d_2/$ are realized as follows:

 $/\check{c}/$ > $[\check{c}]$ is realized as a voiceless palato-alveolar affricate. It occurs in all positions in the word structure:

Initially	/čalb/	'dog'
Medially	/mač´bu:s/	'carried rice'
	/ 'načči/	'itching'
Finally	/lač/	´for you´ sing. fem.

/d3 / > [d3] is realized as a voiced
palato-alveolar affricate. It occurs in word-initial
position:

/dʒi:l/ ´generation´ in word-medial position: /´na:dʒiħ/ ´successful´ sing. mas. /´ħadʒdʒi/ ´pilgrimage´

in word-final position:

/hadz/ to go in a pilgrimage

1.3.1.g Approximants

The approximants phonemes /w/, /j/ and /g/ are realized as follows:

/w/ > [w] is realized as a voiced labial-velar

approximant.

It can occur in all positions of the word structure:

Initially	/we:n/	'where'				
Medially	/su'wa:d/	'blackness'				
	/'sawwa/	'he made'				
Finally	/saww/	'do!' sing. mas.				

/j/ > [j] is realized as a voiced palatal approximant. It occurs in word-initial position:

/jo:m/ 'day'

in word-medial position:

/'ħiji/	'he became alive'
/'fiajji/	'a snake'

in word-final position:

/ma:j/ 'water'

/\$/ > [\$] is realized as a voiced pharyngeal approximant.

It occurs in all positions of the word structure:

Initially	/\$i:d/	'feast'
Medially	/'zaSal/	'anger'
	/'za§§al/	'he caused anger'
Finally	/be:S/	'sale'

1.4 Consonant Combinations

In the following sections the distributional patterns of consonant combinations will be given. The term 'consonant combinations' is used to cover both consonant clusters and sequences. A series of consonants is called a 'cluster' if the consonants occur in the same syllable and a 'sequence' if they occur in two consecutive syllables (Pulgram 1965). Consonant combinations can occur in word-initial, word-medial and word-final positions. The word-initial and word-final consonant combinations are clusters and those which occur in word-medial positions are sequences as they are split by syllable boundaries.

1.4.1 Word-initial consonant clusters

The following table (Figure 1.4.1.a) and chart (Figure 1.4.1.b) display all possible word-initial two consonant clusters CC-. The vertical line of consonant symbols at the left represents the consonant which can be the first element of a cluster, referred to here as C1, and the symbols across represent the consonants which can be the second element of a cluster, referred to here as C2. As can be seen from the chart, there is quite a wide range of consonant combinations at C1 and C2. Appendix A shows a list of examples illustrating all possible word-initial CC clusters with a gloss in English.

Three-consonant clusters in word-initial position do occur, but their occurrence is very rare and

Figure 1.4.1.a

Word-Initial CC	- combinating
-----------------	---------------

C1	C2 -
Ъ	d, k, g, m, n, l, r, f, θ, s, z, j, x, ħ, h, w, j, ζ, ξ, 5
t	b, t, d, q, m, n, l, r, f, θ, δ, s, z, ζ, X, ħ, h, w, j, ζ, δ, s
đ	b, d, g, q, m, l, r, f, X, h, w, j
k	b, t, n, l, r, f, θ, s, w, j
B	b, d, n, m, l, r, f, z,∫, ħ, h, w, j, ⊆, *, +, 3, 5
q	t, r, z, w, j, +, &
m	b, t, d, k, g, q, 2, m, n, l, r, f, θ, ζ, s, z, ſ, X, ħ, h, č, dȝ, w, j, ç, ᡮ, ऌ, Ѣ
n	b, t, d, k, g, q, γ, m, n, l, r, f, θ, ζ, s, z, ſ, X, ħ, h, č, dȝ, w, j, Ϛ, ŧ, ȝ, ቴ
1	b, t, k, g, m, l, 0, f, s, X, ħ, h, w, j, ç
r	b, t, g, m, r, f, s, f, X, w, j, ç, s
f	t, d, g, n, l, r, s, ſ, X, ħ, w, j, s
θ	g, n, dz, w, j
8	b, k, n, l, r, j
8	b, t, k, g, m, n, l, r, s, h, w, j, q, ŧ
z	b, t, d, k, r, z, h, w, j, S
S	b, t, k, g, q, n, l, r, ħ, h, w, j, ζ, ŧ, ş
x	b, t, d, m, l, r, f, ζ, s, ʃ, w, j
ħ	b, t, g, q, m, n, l, r, Z, s, z, w, j, *, %,5
h	b, t, m, n, l, w
č	t, m, l, f

5	Ъ,	d,	g,	q,	m,	n,	1,	r,	f,	x,	ħ,	w,	j,	5,8
*8	1,	r,	w,	j,	٤									
*	Ъ,	g,	m,	n,	r,	ı,	w,	j,	ŧ					
2	t,	đ,	g,	т,	n,	1,	r,	θ,	ъ,	8,	č,	w,	j,	ŧ, ¾
w	k,	1,	r,	j										
đj	d,	n,	1,	Ψ,	j									

+

+

Figure 1.4.1.b

word-initial two consonant combinations

restrictive. The first element of the cluster has to be /s/, the second element has to be /t/ and the third element can be almost any consonant, e.g.

/stqi:1/	'resign!'
/st∫i:r/	'consult!'
/`st§a:ra/	'borrowing'
/'stma:ra/	'a form'

1.4.2 Word-medial consonant sequences

The following table (Figure 1.4.2.a) and chart (Figure 1.4.2.b) list all possible word-medial two-consonant combinations -CC-. The vertical line of consonant symbols at the left represents the consonants which can be the first element of the sequence and referred to here as C3 and the symbols across the table represent the consonants which can be the second element of the sequence and referred to here as C4. Appendix B gives a list of examples illustrating each possible word-medial CC combination.

A sequence of three consonants -CCC- in the middle of the word is very rare, the only word, to my knowledge, is /quntina:z/ ('contracting'), a loan word from English.

But sequences of three and four consonants across word boundaries are common, e.g.

Figure 1.4.2.a

Word-medial -cc-combinations

 č, d₃, w, j, ç, *, ž, %, & b, t, d, k, g, q, 2, m, n, l, r, f, θ, %, s, z, X, ħ, h, č, d₃, w, j, ç, *, %, * d b, d, k, g, q, m, n, l, r, f, θ, s, z, ∫, X, ħ, h k b, t, d, k, m, n, l, r, f, θ, %, s, ∫, ħ, č, w, % g b, g, m, n, r, f, s, z, ∫, w, j, ç, *, ż, %, e q b, t, d, q, m, n, l, r, f, θ, s, z, ∫, h, w, *, ż %, * ? 2, m, l, θ, %, w m b, t, d, k, g, q, m, n, l, r, s, z, ∫, X, ħ, h, č d d₃, j, ç, *, %, e l b, t, d, k, g, q, m, n, l, r, f, θ, %, s, z, ∫, X, ħ h, t, d, k, g, q, m, n, l, f, θ, %, s, z, ∫, X, ħ h, t, d, k, g, q, m, n, l, f, θ, %, s, z, ∫, X, ħ h, t, d, k, g, q, m, n, r, f, θ, s, z, ∫, X, ħ, h č, d₃, w, j, ç, *, %, e l b, t, d, k, g, q, m, n, r, f, θ, s, z, ∫, X, ħ, h č, d₃, w, j, ç, *, %, e f t, d, k, g, n, l, r, f, s, z, ∫, X, ħ, h, č, d₃, ζ, *, %, e b, s, n, n, l, r, f, %, h, w, j, ζ s b, t, d, k, g, 2, m, n, l, r, s, X, ħ, h, č, d₃, 	03	C4
X, ħ, h, č, dʒ, w, j, ç, ŧ, ¾, Φ d b, d, k, g, q, m, n, l, r, f, θ, s, z, \int , X, ħ, l w, j, ζ k b, t, d, k, m, n, l, r, f, θ, ¾, s, \int , ħ, č, w, ¾ g b, g, m, n, r, f, s, z, \int , w, j, ζ , $ŧ, t, %, Φ q b, t, d, q, m, n, l, r, f, θ, s, z, \int, h, w, ∗, t, ¾, Φ q b, t, d, q, m, n, l, r, f, θ, s, z, \int, X, ħ, h, t, t$	Ъ	b, t, d, k, g, q, n, l, r, θ, %, s, z, ∫, X, ħ, h, č, dʒ, w, j, ç, ŧ, Ϟ, ⅍, ፉ
 w, j, ç b, t, d, k, m, n, l, r, f, θ, %, s, ∫, ħ, č, w, % g b, g, m, n, r, f, s, z, ∫, w, j, ç, *, *, %, θ q b, t, d, q, m, n, l, r, f, θ, s, z, ∫, h, w, *, * %, Φ ? 2, m, l, θ, %, w m b, t, d, k, g, q, m, n, l, r, s, z, ∫, X, ħ, h, δ d3, j, ç, *, %, Φ n b, t, d, k, g, q, m, n, l, r, f, θ, %, s, z, ∫, X ħ, h, č, d3, w, j, ç, *, %, Φ l b, t, d, k, g, q, m, n, l, f, θ, %, s, z, ∫, X, ħ h, t, d, k, g, q, m, n, r, f, θ, s, z, ∫, X, ħ, h č, d3, w, j, ç, *, %, Φ f t, d, k, g, n, l, r, f, s, z, ∫, X, ħ, h, č, d3, §, *, %, Φ b, t, d, k, g, 2, m, n, l, r, s, X, ħ, h, č, d3, 	t	b, t, d, k, g, q, 2, m, n, l, r, f, θ, %, s, z, ∫, X, ħ, h, č, dȝ, w, j, ç, ŧ, ⅔, ∻
% g b, g, m, n, r, f, s, z, ∫, w, j, ζ, *, *, %, * q b, t, d, q, m, n, l, r, f, θ, s, z, ∫, h, w, *, * %, * ? 2, m, l, θ, %, w m b, t, d, k, g, q, m, n, l, r, s, z, ∫, X, ħ, h, č d3, j, ζ, *, %, * n b, t, d, k, g, q, m, n, l, r, f, θ, %, s, z, ∫, Z h, t, d, k, g, q, m, n, l, f, θ, %, s, z, ∫, X, ħ h, t, d, k, g, q, m, n, l, f, θ, %, s, z, ∫, X, ħ h, t, d, k, g, q, m, n, r, f, θ, s, z, ∫, X, ħ, h č, d3, w, j, ζ, *, %, * f t, d, k, g, n, l, r, f, s, z, ∫, X, ħ, h, č, d3, f b, g, n, l, r, θ, w % b, k, m, n, l, r, f, %, h, w, j, ζ s b, t, d, k, g, 2, m, n, l, r, s, X, ħ, h, č, d3,	đ	b, d, k, g, q, m, n, l, r, f, θ, s, z, ∫, X, ħ, h, w, j, ç
 q b, t, d, q, m, n, l, r, f, θ, s, z, ∫, h, w, *, * γ, φ γ, m, l, θ, %, w m b, t, d, k, g, q, m, n, l, r, s, z, ∫, X, ħ, h, δ d3, j, ζ, *, %, φ n b, t, d, k, g, q, m, n, l, r, f, θ, %, s, z, ∫, X ħ, ħ, č, d3, w, j, ζ, *, %, φ l b, t, d, k, g, q, m, n, l, f, θ, %, s, z, ∫, X, ħ h, č, d3, w, j, ζ, *, %, φ l b, t, d, k, g, q, m, n, r, f, θ, s, z, ∫, X, ħ, h č, d3, w, j, ζ, *, %, φ f t, d, k, g, n, l, r, f, s, z, ∫, X, ħ, h, č, d3, ζ, *, %, φ θ b, g, n, l, r, θ, w δ, k, m, n, l, r, f, %, h, w, j, ζ b, t, d, k, g, 2, m, n, l, r, s, X, ħ, h, č, d3, 	k	b, t, d, k, m, n, l, r, f, θ, ζ, s, ſ, ħ, č, w, j, %
%, Φ ? 2, m, 1, θ, %, w m b, t, d, k, g, q, m, n, 1, r, s, z, ∫, X, ħ, ħ, δ d3, j, Q, *, %, Φ n b, t, d, k, g, q, m, n, 1, r, f, θ, %, s, z, ∫, X ħ, ħ, č, d3, w, j, Q, *, %, Φ 1 b, t, d, k, g, q, m, n, 1, f, θ, %, s, z, ∫, X, ħ h, č, d3, w, j, Q, *, *, %, Φ r b, t, d, k, g, q, m, n, r, f, θ, s, z, ∫, X, ħ, ħ r b, t, d, k, g, n, 1, r, f, s, z, ∫, X, ħ, ħ, č, d3, Q, *, %, Φ f t, d, k, g, n, 1, r, f, %, h, w, j, Q ø b, g, n, 1, r, θ, w % b, k, m, n, 1, r, f, %, h, w, j, Q s b, t, d, k, g, 2, m, n, 1, r, s, X, ħ, ħ, č, d3,	g	b, g, m, n, r, f, s, z, ∫, w, j, ç, *, ₹, ⅔, ⊕
mb, t, d, k, g, q, m, n, l, r, s, z, \int , X, h, h, ∂ nb, t, d, k, g, q, m, n, l, r, f, θ , \mathcal{X} , s, z, \int , Znb, t, d, k, g, q, m, n, l, r, f, θ , \mathcal{X} , s, z, \int , Z, flb, t, d, k, g, q, m, n, l, f, θ , \mathcal{X} , s, z, \int , X, Fh, č, d ₃ , w, j, ζ , t, \mathcal{X} , θ rb, t, d, k, g, q, m, n, r, f, θ , s, z, \int , X, h, hč, d ₃ , w, j, ζ , t, \mathcal{X} , θ ft, d, k, g, n, l, r, f, s, z, \int , X, h, h, č, d ₃ , ζ , t, \mathcal{X} , θ θ b, g, n, l, r, θ , w δ b, k, m, n, l, r, f, \mathcal{X} , h, w, j, ζ sb, t, d, k, g, 2, m, n, l, r, s, X, h, h, č, d ₃ ,	đ	b, t, d, q, m, n, l, r, f, θ, s, z, ∫, h, w, *, *, **, *
$d_3, j, \varsigma, *, \%, *$ nb, t, d, k, g, q, m, n, l, r, f, $\theta, \%, s, z, f, J$ n, h, č, $d_3, w, j, \varsigma, *, \%, *$ lb, t, d, k, g, q, m, n, l, f, $\theta, \%, s, z, f, X, T$ h, č, $d_3, w, j, \varsigma, *, \%, *$ rb, t, d, k, g, q, m, n, r, f, θ, s, z, f, X, T, H č, $d_3, w, j, \varsigma, *, \%, *$ ft, d, k, g, n, l, r, f, s, z, f, X, T, h, č, d_3, $\varsigma, *, \%, *$ θ b, g, n, l, r, θ, w b, k, m, n, l, r, f, $\%, h, w, j, \varsigma$ sb, t, d, k, g, 2, m, n, l, r, s, X, T, h, č, $d_3, $	2	2, m, l, θ, ½, w
h, h, č, dʒ, w, j, ς , $*, *_{S}, *$ b, t, d, k, g, q, m, n, l, f, θ , δ , s, z, \int , X, F h, č, dʒ, w, j, ς , $*, *_{S}, *$ r b, t, d, k, g, q, m, n, r, f, θ , s, z, \int , X, h, F č, dʒ, w, j, ς , $*, *_{S}, *$ f t, d, k, g, n, l, r, f, s, z, \int , X, h, h, č, dʒ, ς , $*, *_{S}, *$ θ b, g, n, l, r, θ , w δ b, k, m, n, l, r, f, δ , h, w, j, ς s b, t, d, k, g, 2, m, n, l, r, s, X, h, h, č, dʒ,	m	b, t, d, k, g, q, m, n, l, r, s, z, ∫, X, ħ, h, č, dʒ,j, q, ŧ, ¾, ↔
h, č, d_3 , w, j, \S , $t, \%$, s r b, t, d, k, g, q, m, n, r, f, θ , s, z, \int , X, ħ, h č, d_3 , w, j, \S , $t, \%$, \mathfrak{K} f t, d, k, g, n, l, r, f, s, z, \int , X, ħ, h, č, d_3 , f t, d, k, g, n, l, r, f, s, z, \int , X, ħ, h, č, d_3 , θ b, g, n, l, r, θ , w δ b, k, m, n, l, r, f, $\%$, h, w, j, \S s b, t, d, k, g, 2, m, n, l, r, s, X, ħ, h, č, d_3 ,	n	b, t, d, k, g, q, m, n, l, r, f, θ, ζ, s, z, ∫, X, ħ, h, č, dʒ, w, j, ϛ, ŧ, ⅔, s
 č, d3, w, j, ζ, *, %, * f t, d, k, g, n, l, r, f, s, z, ∫, X, ħ, h, č, d3, ζ, *, %, * θ b, g, n, l, r, θ, w δ b, k, m, n, l, r, f, %, h, w, j, ζ s b, t, d, k, g, 2, m, n, l, r, s, X, ħ, h, č, d3, 	1	b, t, d, k, g, q, m, n, l, f, θ, ½, s, z, ∫, X, h, h, č, d₃, w, j, ⊆, ŧ,⅔, s
G, *, %, * θ b, g, n, l, r, θ, w b, k, m, n, l, r, f, %, h, w, j, ξ b, t, d, k, g, 2, m, n, l, r, s, X, ħ, h, č, d3,	r	b, t, d, k, g, q, m, n, r, f, θ, s, z, ∫, X, ħ, h, č, dʒ, w, j, ⊆, キ, 桜, ╼
 b, k, m, n, l, r, f, %, h, w, j, § b, t, d, k, g, 2, m, n, l, r, s, X, ħ, ħ, č, dȝ, 	f	t, d, k, g, n, l, r, f, s, z, ∫, X, ħ, h, č, dȝ, j, ʕ, ŧ, ⅔, 衰
s b, t, d, k, g, 2, m, n, 1, r, s, X, ħ, h, č, dȝ,	θ	b, g, n, l, r, 0, w
	8	b, k, m, n, l, r, f, %, h, w, j, g
J, S, *	s	b, t, d, k, g, 2, m, n, l, r, s, X, ħ, h, č, dȝ, w, j, ʕ, ŧ

cont, Figure 1.4.2.a

z	b, d, k, g, q, m, n, l, r, z, X, ħ, h, w, j, s
S	b, t, d, k, g, q, ?, m, n, l, r, f, ∫, X, ħ, h, dʒ, w, j, ç, ≉
x	b, t, d, m, n, l, r, f, , s, z, %, X, dz, w, *, Ì, %, &
ħ	b, t, d, k, g, q, m, n, l, r, f, X, s, z, ∫, ħ, č, dz, w, j, ŧ, ¾, ↔
h	b, t, d, g, m, n, l, r, f, 次, z, ∫, h, dz, w, j, *, ¾
č	b, q, n, l, r, f, θ, ζ, s, č, w, j
dz	b, d, m, n, l, r, f, 0, %, z, ħ, h
w	d, k, q, ?, m, l, r, f, s, z, ∫, ħ, h, dz, w, j, S, 巷,桜, ↔
j	b, t, d, k, g, q, î, m, n, l, r, f, θ, Ӽ, s, z, ʃ, X, ħ, h, č, w, j, ʕ, ŧ, ‰, &
2	b, t, d, k, g, m, n, l, r, f, θ, 为, s, z, ∫, č, d , w, j, ⊊, ŧ, 桜, &
*	b, g, q, m, n, l, r, f, ∫, ħ, h, w, j, ζ, ŧ
2	ł
*8	k, q, m, n, l, r, f, X, ħ, h, w, %
8	b, d, k, q, m, n, l, r, X, ħ, h, w, j, ʕ, ᢒ

	+	+			+	+		+	+	+	+	+						+	+				+	+	+				
*0	+	+		+	+	+		+	+	+	+	+						+	+	+			+	+	+			+	
+	+				+	+												+									+		
#	+	+			+	+		+	+	+	+	+			+		+	+	+	+			+	+	+	+			
5	+	+	+		+			+	+	+	+	+		+	+	+	+				ľ		+	+	+	+			
Ċ	+	+	+	+	+			+	+	+	+	+		+	+	+	+		+	+	+	+	+	+	+	+			Ī
A	+	+	+	+	+	T+	+		+	+	+		+	+	+	+	+	+	+	+	+	+	+		+	+		+	1
÷	+	+						+	+	+	+	+			+		+	+	+	+		+	+	+	+				-
,0	+	+		+				+	+	+	+	+			+				+		+			+	+				1
-	+	+	+			+	1	+	+	+	+	+		+	+	+	+			+		+	+	+		+		+	
÷	+	+	+	+				+	+	+	+	+			+	+	+		+			+	+	+		+		+	-
×	+	+	+					+	+	+	+	+			+	+	+	+						+				+	1
5	+	+	+	+	+	+		+	+	+	+	+					+	+	+	+			+	+	+		1		-
N	+	+	+		+	+		+	+	+	+	+				+		+	+	+		+	+	+	+	+			1
8	+	+	+	+	+	+	-	+	+	+	+	+			+			+	+		+		+	+	+				-
N	+	+		+			+		+	+				+				+	+	+	+	+		+	+				1
	+	+	+	+		+	+		+	+	+		+								+	+	-	+	+				-
-		+	+	+	+	+			+	+	+	+		÷			+	+	+	+	+	+	+	+	+	+		+	1
ы	+	+	+	+	+	+		+	+	-	+	+	+	+	+	+	+	+	+	+	+	+	+	+	+	+		+	1
-	+	+	+	+		+	+	+	+	+		+	+	+	+	+	+	+	+	+	+	+	+	+	+	+		+	1
=	+	+	+	+	+	+		+	+	+	+	+	+	+	+	+	+	+	+	+	+	+		+	+	+		+	1
E		+	+	+	+	+	+	+	+	+	+			+	+	+	+	+	+	+		+	+	+	+	+		+	ł
~	1	+					+								+	2441	+			and a second				+					İ
5	+	+	+			+		+	+	+	+					+	+		+		+		+	+		+		+	ł
5	+	+	+		+			+	+	+	+	+	+		+	+	+	-	+	+				+	+	+			I
×	+	+	+	+			-	+	+	+	+	+		+	+	+	+		+				+	+	+			+	I
τ	+	÷	+	+		+	-	+	+	+	+	+	-		+	+	+	+	+	+		+	+	+	+				ł
4	+	+		+		+		+	+	+	+	+		-	+		+	+	+	+		-	1000	+	+	-			ł
9	+	+	+	+	+.	+		+	+	+	+		+	+	+	+	+	+	+	+	+	+		+	+	+			ł
- 	2	4	Ð	×	6	5	5	E	c	-	н	f	0	x		N		×	÷	-	x	Ð	A	-	5	4	*	×	ł

Figure 1.4.2.b

word-medial two consonant combinations

/2ams tgu:1/	'you said yesterday'
/čift g t a:wa/	'I saw cats'
/2alfii:n tlu:m/	'now you blame'

1.4.3 Word-final consonant clusters

There are not as many variations of word-final clusters as there are in word-initial clusters. Only two consonant clusters are permitted in word-final position. The following table (Figure 1.4.3.a) and chart (Figure 1.4.3.b) lay out all the possible word-final consonant clusters -CC. The vertical line of consonant symbols at the left represents the consonants which can be the first element of the cluster and referred to here as C5 and the symbols across the table represent the consonants which can be the second element of the cluster and referred to here as C6. Appendix C gives a full list of examples illustrating all types of word-final consonant clusters.

1.5. The Vowel System

1.5.1 Vowel Phonemes

The vowel system of QA contains eight monophthongs, three short vowels /i/, /a/, /u/ and five long vowels /i:/, /e:/, /a:/, /o:/ and /u:/. The examples given below show that these eight vowels are in

Figure 1.4.3.a

Word-Final -cc combinations

C5	C6
ъ	b, t, d, f, ħ, Š
t	t, g, h
a	t, d
k	k
g	t, g, f
a	q, s
2	a
ш	t, d, q, m, n, s, ∫, X, S
n	b, t, d, g, n, z, č, dz
ı	b, t, d, k, m, l, f, ħ, dʒ
r	b, t, d, g, q, r, s, dz, %, s
f	f
θ	θ
8	፝ጜ
s	t, s, *
z	t, z
s	t, ∫
x	t, X
ħ	t, h
h	đ
č	č .
a3	d3
w	w
j	h, j
j S	t, d, Ç
者	S, *
4	b, ±
*8	*6
S	d, f, c




Figure 1.4.3.b

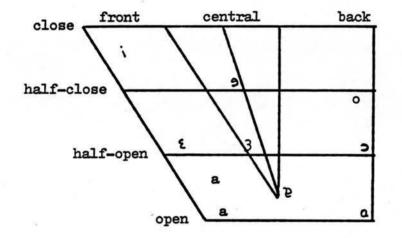
word-final two consonant combinations

phonemic opposition in the language:

/ħib/	'love!'
/hab/	'he loved'
/ħub/	'love'
/teir/	`beg!`
/*i:r/	'fly!'
/#e:r/	'bird'
/sam/	'to poison'
/sa:m/	'poisoning'
/gum/	'get up!'
/go:m/	'people'
/ful/	'Arabian jasmine'
/fu:1/	'broad beans'
/lo:m/	'blame'
/lu:m/	<pre>`blame!' sing. masc.</pre>
/∫ir'ba:/	'he drank it'
/ʃir'bi:/	'drink it!' sing. fem.
/jir'bo:/	'they drank it'
/jir'bu:/	'drink it!' plur.

1.5.2 The phonetic specification of the vowel phonemes 1.5.2.a The Short Vowels

The quality of the three short vowels /i/, /a/, /u/ and their allophones are specified on the cardinal vowel diagram given below (Figure 1.5.2.a). A cardinal vowel is a "fixed and unchanging reference point



QA short vowels in relation to cardinal vowels

Figure 1.5.2.a

established within the total range of vowel quality, to which any other vowel sound can be directly related" (Abercrombie 1967, p.151). The description will be in three dimensions, the highest-point of the tongue on the vertical axis, the highest-point of the tongue on the horizontal axis and the lip posture.

/i/ has the phonetic exponents $[\xi]$, $[\vartheta]$, $[\imath]$, and [i]under different conditions.

[$\underline{\xi}$] is a half-open front vowel, with the tongue is slightly more raised and retracted than cardinal [$\underline{\epsilon}$], and it occurs next to pharyngeal consonants:

/i/ > [§]/ pharyngeal consonant
e.g. /\$i%ir/ [\$§%ir] 'excuse'

[**\$**] is a pharyngealized half-close central vowel which occurs next to emphatic consonants:

/i/ > [9]/ emphatic consonant
e.g. /til/ [t91] `look!` mas. sing.

[3] is a half-open central vowel with the tongue is slightly raised from cardinal [3]; it occurs in word-final position before a pause:

/i/ > [3]/ -# e.g /´malli/ [´mall3] ´bowl´

 $\begin{bmatrix} i \\ r \end{bmatrix}$ the tongue position for this vowel is more open and retracted than cardinal [i]; it is half way between

cardinal [i] and [e], and it occurs elsewhere than the above environments:

/i/	>	[i̯]/ elsewhere			
/'?ikil/		['2iki1]	'eat!'	mas.	sing.

/i/ may occur in word medial and final positions, in open and closed syllables, e.g.

/sit/	'six'
/'tisi\$/	'nine'
/'salli/	'basket'

/a/ has the phonetic exponents [a], [a], [b] and [a].

[a] is an open front vowel with the tongue more retracted than cardinal [a], and it occurs next to pharyngeal consonants:

/a/ > [a]/ pharyngeal consonant e.g. /ħab/ [ħab] ´to love´

[a] is a pharyngealized open back vowel with the tongue slightly more advanced than cardinal [a], and it occurs next to pharyngealized consonants:

/a/ > [o]/ emphatic consonant e.g. /tab/ [to jump'

[?] is a central vowel, between half-open and open, and it occurs in word-final position before a pause:

	/a/	>	[72]/ -#	
e.g	/'sikka/		['sikk]]	<i>street</i>

[a] is an open front vowel with the tongue more raised and retracted than cardinal [a], and it occurs elsewhere than the above environments:

/a/ [\underline{a}]/ elsewhere e.g. /damm/ [d \underline{a} m] ´blood´

/a/ may occur in word-medial and final positions, in open and closed syllables, e.g.

/lak/	for ye	ou' mas.	sing.
/ Xata/	'he too	ok it'	

/u/ has the phonetic exponents [\mathfrak{I}], [\mathfrak{I}] and [\mathfrak{I}] under the following conditions:

[>] is a half-open back rounded vowel, and it occurs next to pharyngeal consonants:

/u/ > [ɔ]/ pharyngeal consonant e.g /ħub/ [ħɔb] ´love´

[**3**] is a pharyngealized half-open rounded vowel which occurs next to emphatic consonants:

	/u/	>	[3]/ empha	tic conson	ant	
e.g	/tub/		[* 36]	'jump!'	mas.	sing.

[o] is a half-close back rounded vowel, with the tongue
 position slightly more lowered and advanced than cardinal
 [o]. It occurs elsewhere than in the above contexts:

/u/ > [o]/elsewheree.g. /dub/ [dob] 'fat' mas. sing.

/u/ can occur in word-medial position only, in open and closed syllables:

/lub/ 'essence'
/'rubu\$/ 'one fourth'

1.5.2.b Long Vowels

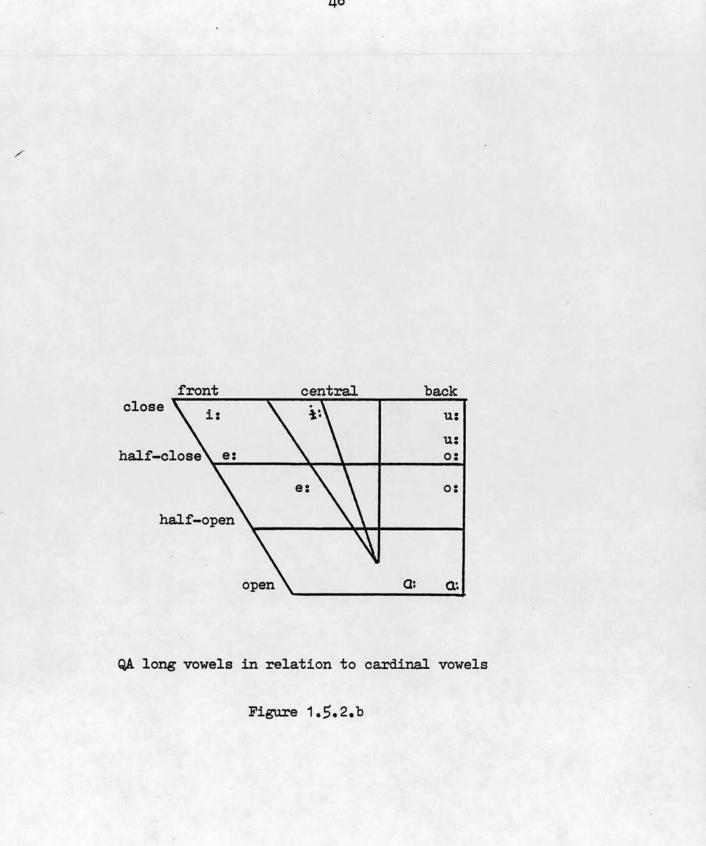
The quality of the five long vowels, /i:/, /e:/, /a:/, /o:/ /u:/, and their allophones are specified on the cardinal vowel diagram given below (Figure 1.5.2.b)

/i:/ has the following exponents: $[\frac{1}{4}:]$, $[\frac{1}{4}:]$ and $[\frac{1}{1}:]$ under the following conditions:

 $[\frac{1}{2}:]$ is a close central vowel, with the tongue position slightly more lowered than cardinal $[\frac{1}{2}]$. It occurs next to pharyngeal consonants:

	/i:/	>	[ŧ:]/	pharyngeal	conson	ant
e.g.	/\$i:n/		[\$±:n]	'help!	mas.	sing.

 $[\frac{1}{4}:]$ is a pharyngealized close central vowel with the tongue slightly more lowered than cardinal $[\frac{1}{4}]$. It occurs next to pharyngealized consonants:



	/i:/	>	[\$:]/	emphatic	consonant
e.g.	/ti:n/		[+++:n]	íc!	lay´

[i:] is a long close front vowel with the tongue position being slightly more lowered and retracted than cardinal
 [i]. It occurs elsewhere than in the above contexts:

$$(i:) \rightarrow [i:]/elsewhere$$

e.g $(ti:n)$ $[ti:n]$ figs

/i:/ may occur in word medial and final position, in open and closed syllables:

/fi:1/	'elephant'
/ʃi:'li:/	'pick it up' fem. sing.

/e:/ has the allophones [ë:], [ë:] and [e:] under the following conditions:

[ë:] is a centralized half-close vowel with the tongue more lowered than cardinal [e]. It occurs next to pharyngeal consonants:

/e:/ > [ë:]/ pharyngeal consonant
e.g /Se:n/ [Se:n] 'eye'

 $[\ddot{e}:]$ is a pharyngealized centralized half-close vowel, with the tongue position being more lowered than cardinal [e]. It occurs next to pharyngealized consonants:

/e:/ > [e:]/ emphatic consonant

e.g. /be:*/s/ [15#:*/s] ´eggs´

[e:] is a half-close front vowel, and has a tongue position slightly more retracted than cardinal [e] and it occurs elsewhere than in the above contexts:

/e:/ > [e:]/ elsewhere
e.g. /be:t/ [be:t] `house`

/e:/ may occur in word medial and final positions, in open and closed syllables, e.g.:

/be:'te:n/ 'two houses'
/lab'be:/ 'here I am!'

/a:/ has the following phonetic realizations [a:], [\mathbf{a} :] and [\mathbf{a} :] under the following conditions:

[**a**:] is an open back vowel which occurs next to pharyngeal consonants:

/a:/ > [@]/ pharyngeal consonant e.g. /ħa:r/ [ħa:r] ´hot´

[&] is a pharyngealized open back vowel. It occurs next to emphatic consonants:

/a:/ > [&] / emphatic consonant e.g. /sa:m/ [sa:m] 'to fast'

[a:] is an open back vowel and has a tongue position

more advanced than cardinal [a]. It occurs elsewhere than in the above contexts:

/a:/ > [q:]/ elsewhere
e.g. /ja:r/ [jq:r] `neighbour`

/a:/ may occur in word-medial and final positions, in open and closed syllables, e.g.:

/ba:t/ `he slept`
/muba:`ra:/ `a match`

/o:/ has the following phonetic realizations: [o:], [o:] under the following conditions:

[o:] is a half-close back rounded vowel with a tongue position slightly more lowered than cardinal [o]. It occurs next to pharyngeal consonants:

/o:/ > [o:]/ pharyngeal consonant
e.g. /ħo:ʃ/ [ħo:ʃ] ´courtyard´

[e:] is a pharyngealized half-close back rounded vowel with a tongue position also slightly more lowered than cardinal [o] and it occurs next to emphatic consonants:

```
/o:/ > [+:]/ emphatic consonant
e.g. /so:t/ [se:t] voice'
```

[o:] is a half-close back rounded vowel which occurs elsewhere than in the above contexts:

	/o:/	>	[o:]/ elsewhere		
e.g.	/lo:n/		[lo:n]	'colour'	

/o:/ can occur medially and finally in the word structure, and can occur in open and closed syllables, e.g.:

/lo:m/	'blame'
/lo:´ne:n/	'two colours'
/fiab'bo:/	'they liked him'

/u:/ has the following phonetic exponents: $[\underline{u}:]$, $[\underline{u}:]$ and [u:] under the following conditions:

[u:] is a close back rounded vowel with a tongue position slightly more lowered than cardinal [u]. It occurs next to pharyngeal consonants:

	/u:/	>	[ų:]/	pharyngeal	consonant
e.g.	/su:d/		[Su:d]] 'a	stick'

[\u03c4:] is a pharyngealized close back rounded vowel with a tongue position slightly more lowered than cardinal [u]. It occurs next to pharyngealized consonant:

	/u:/	>	[4:]/ em	phatic	consonant
e.g.	/teu:s/		[##:6]		'bowls'

[u:] is a close back rounded vowel which occurs elsewhere than in the above contexts:

/u:/ > [u:]/ elsewhere

e.g. /du:r/ [du:r] 'rooms'

/u:/ may occur medially and finally in the word structure, and can occur in open and closed syllables, e.g.:

/ru:s/ `heads`
/du:`ru:/ `look for it` pl.

The following table shows the first, second and third average formant values for each of the eight vowel phonemes when said in isolated words by two male speakers in the non-emphatic context:

Vowel	F1	F2	F3
/i/	500	1750	2750
/i:/	300	2250	2750
/e:/	500	2000	2750
/a/	600	1500	2750
/a:/	600	1250	2600
/u/	400	1000	2600
/u:/	300	750	2500

Diphthongs are phonologically treated in this study as a complex made up of a vowel plus the consonantal element /j/ or /w/, and the following are some examples illustrating their occurrence in the

dialect:

/'ħiliw/	'sweet'
/laww/	ʻif'
/ħle:w/	'kind'
/ja:w/	'they came'
/2umij/	'my mother'
/ħajj/	'alive'
/ma:j/	'water'
/bo:j/	'servant'
/2u´Xu:j/	'my brother

1.5.3 Vowel-Consonant Combinations

The following chart (Figure 1.5.3) displays all the possible consonants that may follow each of the eight vowel phonemes. It can be seen that:

/i/ can precede all the consonants except /2, ±/

/a/ can precede all the consonants except /2/

/u/ can not precede /t, d, 2, 0, %, s, z, j, č, d3, w, j, 1/

/i:/ can precede all the consonants except /2, w, j, $\frac{1}{2}$

/e:/ can not precede /g, q, 2, %, j, ±, & /

/a:/ can precede all the consonants

/o:/ can precede all the consonants except /2, \mathcal{F} , w, \pm /

/u:/ can precede all the consonants except /2, ±/

Appendix D gives a list of words exemplifying all the possible VC combinations.

							12	
¢	+	+	+	+		+	+	+
×	+	+	+	+	+	+	+	+
4		+		1		+		+
44	+	+	+	+	+	+	+	+
ا س	+	+	+	+	+	+	+	+
ŗ	+	+				+	+	+
3	• +	+			+	+		+
đ	+	+		+	+	+	+	+
ĸ	+	+		+	+	+	+	+
ч	+	+	+	+	+	+	+	+
Ę	+	+		+	+	÷	+	+
×	+	+	+	+	+	+	+	+
5	+	+		+	+	+	+	+
N	+	+		+	+	+	+	+
Ø	+	+		+	+	+	+	+
×°	· +	+		+		+	+	+
θ	+	+		+	+	+	+	+
£	+	+	+	+	+	+	+	+
н	+	+	+	+	+	+	+	+
ı	+	+	+	+	+	+	+	+
ц	+	+	·+	+	+	+	+	+
E	+	+	+	+	+	+	+	+
3						+		
9	+	+	+	+		+	+	. +
60	+	+	+	+		+	+	+
¥	+	+	+	+	+	+	+	+
ъ	+	+		+	+	+	+	+
4	+	+		+	+	+	+	+
Ą	+	+	+	+	+	+	+	+
		60	a	÷.	••	8:	:0	n:

0

Vowel-consonant combinations

Figure 1.5.3

1.5.4 Consonant-Vowel Combinations

The chart below (Figure 1.5.4) shows all the possible consonants that may precede each of the eight vowel phonemes. It can be seen that:

- /i/ can follow all the consonants.
- /a/ can follow all the consonants.
- /u/ can not follow /q, n, s, z, č, w, $\frac{1}{2}/.$
- /i:/ can follow all the consonants.
- /e:/ can follow all the consonants except /2,0/.
- /a:/ can follow all the consonants.
- /o:/ can follow all the consonants.
- /u:/ can follow all the consonants.

Appendix E gives a list of words illustrating all permissible CV combinations.

	3 . <u></u>							
с	v i	a	u	i:	e:	a:	0:	u:
<u></u> ъ	++	+	+	+	+	+	+	+
							·	
t	+	+	+	+	+	+	+	+
đ	+	+	+	+	+	+	+	+
k	+	+	+	+	+	+	+	+
g	+	+	+	+	+	+	+	+
q	+	+		+	+	+	+	+
2	+	+	+	+		+	+	+
m	+	+	+	+	+	+	+	+
n	+	+		+	+	+	+	+
l	+	+	+	+	+	+	+	+
r	+	+	+	+	+	+	+	+
f	+	+	+	+	+	+	+	+
θ	+	+	+	+		+	+	+
እ	+	+	+	+	+	+ '.	+	+
s	÷.	+		+	+	+	+	+
z	+	+		+	+	+	+	+
S	+	+	+	+	+	+	+	+
x	+	+	+	+	+	+	+	+
ħ	+	+	+	+	+	+	+	+
h	+	+	+	+	+	+	+	. +
č	+	+		+	+	+	+	+
dz	+	+	+	+	+	+	+	+
w	+	+		+	+	+	+	+
j	+	+	÷	+	+	+	+	+
2	+	+	+	+	+	+	+	+
ŧ	+	+	+	+	+	+	+	+
ł	+	+	,	+	+	+	+	· +
শ্চ	+	+	+	+	+	+	+	+
5	+	+	+	+	+	+	+	+

CHAPTER TWO

۰,*

COARTICULATION: REVIEW OF LITERATURE

2. What is Coarticulation

At the articulatory physiological level and at the acoustic level speech is a continuum. There is not always one-to-one correspondence between the articulatory gesture/acoustic signal and linguistic units such as phonemes. This complexity and overlapping of the speech segments is expressed by Liberman et al. (1972) as follows " ... the acoustic cues for successive phonemes are intermixed in the sound stream to such an extent that definable segments of sound do not correspond to segments at the phoneme level. Moreover, the same phoneme is most commonly represented in different phonemic environments by sounds that are vastly different. There is, in short, a marked lack of correspondence between sound and perceived phoneme" (p.14).

The wholeness and continuity of speech has been described vividly, but exaggeratedly by Hockett (1955), in his famous analogy, as a "row of Easter eggs carried along a moving belt; the eggs are of various sizes and variously colored, but not boiled. At a certain point, the belt carries the row of eggs between the two rollers of a wringer, which quite effectively smash them and rub them more or less into each other" (p.210). In this imaginative process of speech production the Easter eggs correspond to discrete segments or phonemes and the mess of broken eggs corresponds to the speech output. The comparison shows that there are two levels which the investigator of speech production has to deal with: one is the abstract linguistic level, and the other is the physical articulatory level. And the phenomenon which captures the relation between these two levels is "coarticulation".

Though segments do not always exist physically in the speech signal nor in the flow of articulatory movements, cognitively or perceptually such units seem to be real. And the concept of coarticulation assumes the existence of these units as "canonical targets of articulation" (Daniloff & Hammarberg, 1973). As Hammarberg puts it "the concept of segment is brought to bear a priori on the study of the physical-physiological aspects of language" (1976, p.355).

Coarticulation is defined by Daniloff & Hammarberg (1973) as "the influence of one speech segment upon another; that is, the influence of a phonetic context upon a given segment" it involves "the spreading of a feature inherent to one canonical segment to another segment to which the feature is not inherent. The result of this process is a 'smoothing out' of the transitions between segments and this turns a sequence of entities into a

continum" (p.239). Here Daniloff & Hammarberg define coarticulation as a phonetic process. But three years later Hammarberg (1976) rejects this definition and regards coarticulation as a phonological process and not a phonetic one "the process yielding coarticulated allophones is not phonetic-physiological in nature, but rather a phonological assimilation process" (p.353).

& Pols (1979a) reject Hammarberg's Schouten they assume that assimilation definition as and coarticulation are two different things, the former governed by language specific phonological rules, and the latter is governed by universal physical constraints: "Coarticulation is due to the universal datum that one cannot move from one state to another state with infinite speed: when moving from one speech segment (extrinsic allophone) to, or in the direction of the next, a certain trajectory has to be covered" (p.2). They distinguish two forms of coarticulation, vowel reduction caused by stress and rate of speech and transitions from one extrinsic allophone area to another.

Fowler (1980) conceives coarticulation as a coproduction of consonants and vowels and of stressed and unstressed vowels "... instead of treating coarticulation as an adjustment of the canonical properties of a segment in acquiescence to its neighbors, it may be viewed as the overlapping production of successive, continuous, four dimensional segments" (p. 119).

Fujimura (1981) distinguishes two types of coarticulation: "hard coarticulation" and "soft coarticulation". He defines the two types as follows "hard coarticulation, defined as a direct mechanical smoothing effect, which may contain for example language-dependent and speaker-dependent time constraints, would account for only part of the so-called coarticulation phenomena. The Henke type look-ahead mechanism..., for example, goes beyond this notion, and should be described as a feature-copying (or agreement) process, i.e. soft coarticulation" (p. 109).

In 1982, Hammarberg refutes both Schouten's & Pols's definition and Fowler's definition. He also argues against the existence of phonemes, allophones and segments both as physical and mentalistic entities. And as coarticulation process presupposes the existence of segments, if they do not exist, coarticulation does not exist either, thus he concludes that "the only credible alternative seems to be to redefine coarticulation out of existence altogether" (p. 135).

We believe that coarticulation is a phonetic phenomenon and not a phonological one and that it involves two processes: an assimilation process, that is the interaction between two adjacent segments which involves accommodative and temporal displacement phenomena; and a "feature copying" process which involves the spreading of a feature across syllable or/and word

boundaries to other segments.

Coarticulation implies that a phonetic segment may have two kinds of features: inherent features and uninherent or 'derived' features which are a result of the assimilation and feature copying processes. For example if we take the word 'whoosh', $/wu \int /$, in English we find that all the segments of the word are inherently rounded (Hammarberg, 1976). So there is no coarticulation of rounding in this word. But if we take a word like 'soon', /sun/, on the other hand, we find that rounding is only property of the vowel /u/, while the rounding of the segments on either side are not inherent, but due to the influence of the rounded vowel /u/.

above example we notice From the that coarticulation is bidirectional, that is to say it affects both the preceding and the following segments. Thus giving us two types of coarticulatory effects: perseverative ('regressive', 'carried-over', 'retentive', 'post-articulatory', 'left-to-right') coarticulation, in which the articulatory characteristics or features of a given segment are carried over to segment(s) which follow it in time. For example, in QA the word /ea:matla/ she fasted for him', tongue retraction or backing associated with the pharyngealized /&/ is carried over to the six following segments. This can be presented schematically as follows:

sa:matla

The second type is anticipatory ('progressive', 'forward', 'prearticulatory', 'right-to-left') coarticulation in which the articulatory characteristics or features of a given segment are anticipated during segment(s) which precede it in time. For example, in the word $/na \int i:t/$, 'active', in QA, tongue backing associated with the last segment /t/ begins during the first segment /n/. This can be presented schematically as follows:

na∫i:ŧ

Menzerath and de Lacerda (1933) were the first to investigate and use the term 'coarticulation'. In their kymographic, oscillographic and labiographic investigation of German they found that speech consists of continuous acoustic signals and continuous articulatory movements and that it can not be separated into isolated consonants and vowels. During the production of /k/ in /kam/, for example, they found that the lips move apart to take a posture required for the following open vowel; this simultaneous motion of the articulatory organs they call 'synkinese' or 'koartikulation': "Wahrend des k-Verschluses ... bewegen sich die dabei unbeteiligten bereits auseinander-dies bezeichnen wir Lippen als 'Synkinese' oder 'Koartikulation' -, um das darauffolgende a vorzubereiten" (p.50).

As a result of such consonant-vowel coarticulation

we get so many allophones or variants of the same vowel: "Jeder Vokal ist in seiner Bewegungs form abhangig von den angrenzenden Konsonanten: es gibt mithin so viele Varianten desselben Vokals wie es Kombinationen mit konsonanten gibt, praktisch also unzahlige" (p.58). Sounds, they state, are constantly dependent on the preceding segments and that coarticulation is dependent on the participating organs of speech, as the articulatory organs which are not involved or participating during the production of a particular segment prepare for the following or even further sounds, thus causing articulation to start as early as possible: "Das sprechen ist also ein Kompliziertes Bewegungsvielfaches, als synkinetischer Bewegungskomplex aufzufassen. Die Einzelbewegungen sind so verflochten, daf sie jeweils im geeigneten Moment eintreten, also stets vom folgenden (bzw. den folgenden) Laut(-en) abhangig bleiben. Diese Synkinese oder Koartikulation hangt inhrerseits von den beteiligten Organgruppen ab: die jeweils unbeteiligte Gruppe bereitet sich schon auf den nächsten, sogar den ubernächsten Laut vor. Die Artikulation setzt so früh wie moglich ein" (p.58).

Interest in coarticulation was renewed in the early 1960's. In their research, investigators tried to answer such questions as: Is coarticulation deliberately programmed and necessary to the generation of speech, or is it a by-product of the mechanical inertial constraints?

Over how many segments do coarticulatory effects occur? Is there an asymmetry in terms of extent of anticipatory and perseverative coarticulation? Are coarticulatory effects more extensive in the forward or in the backward direction? Are some segments more or less resistant to coarticulation? Is coarticulation a language-specific or language-universal phenomenon? What are the effects of changes in speaking rate and stress on coarticulation? What are the effects of juncture boundaries (syllable, word, and phrase boundaries) on coarticulation?

In these studies coarticulation was examined by means of direct and indirect methods for observing the articulatory behaviour. High speed photography, cinefluorography and electropalatography provided direct measurements of the articulators' movements, shapes and place of contact. Electromyography and spectrography provided indirect evidence of the articulatory behaviour; in the former the articulatory behaviour is inferred from the electrical activity in the muscles and in the latter the articulatory behaviour is inferred from the acoustic variations in the speech wave. The following review of coarticulatory literature shows that each method or technique has contributed data which shed some light on our knowledge and understanding of the articulatory behaviour.

2.1 Labial and Mandibular Coarticulation

Some studies concerned with labial and mandibular coarticulation will be reviewed in this section. For the examples given in this survey, the transcription will be those of the authors concerned.

Fujimura (1961a) used high speed photography to assess articulatory movements of labial consonants. He found that jaw lowering for a following vowel was initiated prior to lip opening for the consonant. In 1961b, he used high speed stroboscopic photography to examine lip and jaw movements for intervocalic lingual consonants embedded in words. Different labial articulations accompanied different vowel environments and in some cases, lip configuration for a vowel began during or even before the production of the preceding consonant, thus giving evidence for anticipatory coarticulation.

Lindblom (1964) found that lip motion associated with /U/ in /e'dUd/ began immediately after the initial consonant closure and that this coarticulation occurred over different rates of production.

Kozhevnikov & Chistovich (1965) used several techniques in their investigation of coarticulation in Russian. They used electrical palatography, and mechanical levers to measure lip closure. Films to assess

the degree of lip opening and spreading were used extensively with measures of nasal-oral air flow and recording of the acoustic wave. They hypothesized that the basic articulatory program consists of the "syntagma" or "sense unit" which is a meaningful phrase consisting of a series of up to seven articulatory syllables. Lip protrusion was measured by placing electrodes below the vermilion border on either side of the central cleft of the lower lip. Protrusion was found to begin at the beginning of the initial consonants for syllables of the structure /CV/ and /CCV/ produced by a Russian speaker, where V was /u/. They examined meaningful and meaningless words of the following structures /CV1C1V2/, /CV1'C2V2/ and /CV1'C1C2V2/ where V2=/u/. The delay of the start of lip rounding was measured from the beginning of V1 voicing. For all three word structures the delay was essentially the same, even if C1 belonged to the preceding syllable. Hence, they concluded that the articulatory syllable consists of any number of consonants followed by a vowel /CnV/, and that maximum coarticulation occurs within such syllables and minimum They also found that coarticulation between them. within their CnV syllables occurred when adjacent articulatory gestures were not contradictory: " ... in syllables of the consonant-vowel type all the movements of a vowel which are not contradictory to the articulation of the consonant begin with the beginning of

the syllable" (p.122). The study also showed that the absolute durations of linguistic units and the extent of coarticulation are affected by stress patterns, phonetic structure and rate of speech production.

Daniloff & Moll (1968) performed a cinefluorographic study to extend the findings of the Kozhevnikov & Chistovich study of Russian to American English. In the study three speakers of American English produced meaningful sentences containing sequences of one to four consonants preceding the vowel /u/ with word and syllable boundaries falling within the sequences in various ways. It was found that for most utterances, the lip rounding gesture for the vowel /u/ started during the closure phase of the first consonant in the sequence. Thus lip rounding extended over as many as four segments preceding the rounded vowel. Furthermore, it was found that the starting point of lip protrusion was not affected by word and syllable boundaries within the sequence. Their results thus confirm Kozhevnikov & Chistovich's findings and support their hypothesized 'articulatory syllable' /CnV/.

In his attempt to analyse open and close vowels in terms of their production, Lindblom (1968) constructed a dynamic model of lip and mandible interaction to predict the observed durational difference between open and close vowels. In the experiment, where high speed motion picture were used, three Swedish speakers produced the

following four nonsense sequences: /I´ba:bI/, /I´bi:bI/, /I´babbI/ and /I´bIbbI/ ten times. Analysis of these test words revealed extensive vowel-consonant anticipatory coarticulation of lip and jaw configurations. It was found that the mandible began its opening movement for the stressed open vowels /a/, /a/ while the lips were still in position for /b/. Similarly it completed its closing movement for the second /b/ after the labial closure for this consonant had been attained.

Using high speed cinefluorography technique, Amerman, Daniloff and Moll (1970) investigated timing and coarticulation of jaw opening and lip retraction for the vowel /æ/. Meaningful sentences containing sequences of up to four consonants preceding the vowel /2 / were constructed and read by four American subjects. It was found that jaw lowering extended over two, and in many cases, three consonants preceding /2 / irrespective of word or syllable boundaries. Lip retraction showed similar results but was less consistent. Their data also showed that the voiceless fricative /s/ resisted jaw lowering and thus blocked the propagation of anticipatory coarticulation: "This result could have presumably been extended to four consonants, had the /s/ phoneme not shown itself unexpectedly to be contradictory to jaw lowering" (p.15). The fact that jaw displacement did begin immediately with the release of /s/ gesture agrees with Kozhevnikov & Chistovich's observation that coarticulation

of a vowel gesture may proceed only after the cessation of an opposing consonantal gesture.

Benguerel & Cowan (1974) investigated coarticulation of upper lip protrusion in French, particularly in long consonant clusters preceding a rounded vowel. Meaningful utterances containing the consonant clusters /strstr/, /rskr/, /rsfr/ and /kstr/ followed by either a rounded or unrounded vowel were recorded by six native speakers of French. A photocell was used to transduce upper lip movements into a recordable electrical signal. The result of the study showed that lip protrusion started as early as the first consonant of a cluster of four to six consonants preceding the rounded vowel /y/ as in the phrase 'une sinistre structure' /ynsinistrstryktyr/. It was even observed, in some cases, that the lip rounding gesture began as early as the vowel preceding the consonant cluster.

Gay et al. (1974) studied the effect of speaking rate on the articulation of labial consonants. Two speakers of American English: read a list of nonsense syllables containing the consonants /p/ and /w/ and the vowels /i/, /a/ and /u/ in all possible VCV combinations at both 'moderate' and 'fast' speaking rates. Electromyographic recordings from muscles that control movements of lips, tongue and jaw were obtained simultaneously with high speed lateral view x-ray films of the tongue and jaw, and high speed full-face motion pictures of the lips. The

result of the experiment showed that "for labial consonant production, an increase in speaking rate is accompanied by an increase in the activity level of the muscle (orbicularis oris) and slightly faster rates of lip movement (both closing and opening). Vowel production, however, shows an opposite effect: an increase in speaking rate is accompanied by a decrease in the activity level of the genioglossus muscle and as shown by the x-ray films, evidence of target undershoot. Jaw movement data show more variable, context-dependent effects of speaking rate" (p.47).

et al. (1974) Lubker investigated labial coarticulation in Swedish. Lip protrusion during the production of one-to-six consonants preceding the rounded vowel /y/, in /CV1C1-6y/ sequences embedded in meaningful disyllabic words, was examined through electromyographic recordings of the orbicularis oris muscle and high speed photography of the lips. The result showed that lip protrusion for /y/ began slightly before the onset of the first consonant in the consonant string preceding the rounded vowel; and that electromyographic activity from the orbicularis oris began prior to the onset of the test utterance. The findings support Benguerel & Cowan's results for French and also support the concept of the 'articulatory syllable' proposed by Kozhevnikov and Chistovich.

Gay's (1975) electromyographic study and (1977)

cinefluorographic study showed that the intervocalic consonant in V1CV2 constructions affected the onset of lip rounding for the rounded second vowel /u/. The rounding gesture for the post consonantal rounded vowel did not begin until the closure for the intervocalic consonant was completed even though the preconsonantal vowel was a rounded vowel as in the sequence /kutup/. Thus the result of this study contradicts the results of the above studies for Swedish and French. Gay concludes that both anticipatory and perseverative labial coarticulation do not spread further than the immediately neighbouring segment.

Bell-Berti & Harris (1979, 1982) investigated both anticipatory and perseverative coarticulation of lip rounding electromyographically, using both nonsense and meaningful words and phrases in American English. The results of both studies showed that lip protrusion or rounding occurs at a fixed time interval before and after the onset of the rounded vowel /u/ regardless of the number of consonant segments preceding or following it. Thus, they suggest that coarticulation is a time-locked process. This result contradicts Henke's 'look-ahead' scanning model, and also disagrees with the data of the following study by Sussman & Westbury.

In their electromyographic experiment, Sussman & Westbury (1981) examined anticipatory labial coarticulation associated with the rounded vowel /u/, to

establish whether the preceding neutral vowel /a/ and the antagonistic spread vowel /i/ facilitate or inhibit lip Their data consisted of the five disyllabic protrusion. nonsense words: /kikstu/, /kakstu/, /tiku/, /taku/ and /tuki/ which were repeated 20 times by 3 speakers of American English. Their results showed that EMG activity of the orbicularis oris superior began earlier and with greater force when the preceding vowel was /i/ than when it was /a/. Their finding contradicts both the articulatory-syllable model and the time-locked model: also it "contradicts the compatibility notion of the look-ahead scan model for right-to-left coarticulation" (p.23). They conclude by proposing an alternative operation for the look-ahead scan model to accommodate their findings for labial coarticulation: "The look-ahead scanner exhibits variable time programming depending on the unique quewof segments adjacent for production. The number of intervening consonantal segments should, in most cases, pose no special problem as rounding per se is not antagonistic to most consonants. Word boundaries are also no problem as the anticipatory rounding can span such linguistic units ... The presence of prior vowels, however, creates a need for idiosyncratic programming adjustments. If a prior vowel is biomechanically antagonistic to rounding, then temporal and amplitude adjustments are incorporated into the anticipatory rounding gesture. If the initial vowel is itself a rounded

vowel an anticipated rounding command is initiated followed, perhaps, by a resetting of the scanner." (pp.22-23).

Lubker (1981) conducted a similar experiment on Swedish using nonsense utterances of the form /...V1CnV2.../. His results support those of Sussman and Westbury as it was found that lip protrusion for a rounded vowel is anticipated during the production of the preceding unrounded segments by a maximum temporal distance of about 600 msec before the onset of the rounded vowel; it was even found that rounding starts during the unrounded vowel preceding the consonants, but "the precise location of the onset of EMG activity within the nonround vowel appears to be somehow related to the stress of that vowel" (p.64). His data, he claims, provide evidence against the 'articulatory-syllable' model and support the 'look-ahead' model.

In 1982 Lubker & Gay conducted an experiment similar to the previous one to investigate anticipatory labial coarticulation in Swedish and American English. Their data revealed that there are language-specific differences in the production of rounded vowels as the speakers of Swedish "exhibit more extensive movement toward protrusion, produce more accurate target or goal positions, and either begin movement toward those positions earlier or in relation to the time available to them than do the speakers of American English" (p.445).

This suggests that anticipatory labial coarticulation is a "learned behavior, important to some languages such as Swedish, but not to other languages such as American English" (p.443).

In summary, labial coarticulation has been studied in relation to lip protrusion or rounding associated with rounded vowels, mainly through the use of electromyography. The results of the studies fall into two categories: The first category is represented by the results reported by Kozhevnikov & Chestovich (1965) for Russian, Daniloff & Moll (1968) for American English, Benguerel and Cowan (1974) for French, Lubker et al. (1974), McAllister (1974, 1978, 1980), Lubker (1981) for Swedish, and Sussman & Westbury (1981) for American English, where it was found that lip rounding for a phonologically rounded vowel was initiated during the non labial segments preceding it by about 600 msec or by as many as six segments preceding its onset including the unrounded vowel of the preceding syllable. In general the findings of those studies seem to support either the 'articulatory-syllable' or the 'look-ahead' model. The second category is represented by the results reported by Gay (1977, 1979) and Bell-Berti & Harris (1979, 1982) for American English, where it was found that anticipatory and perseverative labial coarticulation are not as extensive and that they occur at a fixed time

before and after the rounded vowel, thus, labial coarticulation, they claim, is "temporally locked to the onset of the rounded vowel or limited to a relatively small temporal window ... and therefore is not related to the duration of the consonant context in which coarticulation may occur" (Lubker & Gay 1982, p.437).

2.2 Linguo-Palatal Coarticulation

A number of acoustic studies have demonstrated that phonetic context, rate of production, stress, etc. influence the vowel spectra in connected speech. Lindblom's 1963 study of vowel reduction postulated ideal vowel "target" formant frequencies. Vowel production was assumed to be controlled by invariant neural commands. Increase in the rate of production resulted in failure of the articulators to reach the vowel "target" producing perseverative coarticulation or "undershoot". Lindblom also found that decrease in stress resulted in vowel reduction or "undershoot".

Stevens & House (1963) and Stevens et al. (1966) investigated the variability of vowel formants in /C1VC2/ constructions acoustically. Both anticipatory and perseverative coarticulatory variations of the vowel were observed and attributed to the phonetic context of C1 and C2. It was also found that formant frequencies of

tense vowels approached their hypothetical target values more closely than those of lax vowels.

Lehiste (1962) found that word boundaries influenced coarticulation. In her spectrographic study she examined /l/ spectra in various word and intra-syllabic positions. The analysis revealed that the spectra of /l/ differed according to its position within a morpheme and its position in relation to syllable and word boundaries.

Ohman (1966) examined the influence of vowel context on intervocalic consonants by means of spectrography. Nonsense vowel+voiced stop+ vowel, /V1CV2/, utterances were constructed and produced by Swedish, American and Russian speakers. The result revealed systematic coarticulatory variations of VC and CV transitions, and the transition variations were influenced by the vowel as well as the stop consonant involved. Anticipation of V2 began during the closure phase of the plosive, and V1 influenced the final VC opening phase. This demonstrates coarticulation over at least two segments on either side of a given segment. This finding led Ohman to propose a physiological model in which "the VCV articulations are represented by a basic diphthongal gesture with an independent stop-consonant gesture superimposed on its transitional portion" (p.151).

In his cinefluorographic study, Houde (968) investigated tongue movements during speech production. Radiopaque markers were attached to the surface of the

tongue of one speaker in order to observe the simultaneous motions of five small segments of the tongue. The subject produced 18 symmetrical trisyllablic utterances of the form /VCVCV/ constructed from the vowels i/, d/ and u/ and the consonants b/ and g/at four conditions of rate and stress. It was found that in most cases the velocity of tongue movements toward and away from vowel targets was not affected by stress and that the rate at which articulatory components moved toward their target positions was independent of speaking rate. In the utterance involving the bilabial /b/, lip closure occurred simultaneously with tongue movement toward the vowel. In the sequence involving the velar /g/, the vowel to consonant transitions were generally shifted in the direction of the first vowel. Thus the tongue closure for the consonant is coarticulated with the preceding and the following vowels. This finding agrees with Ohman's model of speech production.

Perkell (1969) carried out a cinefluorographic study of the articulatory movements during the production of 13 nonsense utterances. His data showed that during the unstressed syllables in $/h \hat{\mathfrak{o}}' t \hat{\epsilon} /$ and $/h \hat{\mathfrak{o}}' z \hat{\epsilon} /$ sequences, the tongue tip began a rapid motion toward the dento-alveolar ridge and the target configuration of the following vowel, giving evidence that the tip of the tongue does perform anticipatory coarticulation across a

/VC/ sequence. Tongue body displacement for the vowels /u/ and /U/ during the utterances /h \mathfrak{i} tU/ and /h \mathfrak{i} tu/ began during the consonants preceding them, demonstrating anticipatory coarticulation effects of the following vowel for a /CV/ sequence.

MacNeilage & DeClerk (1969) performed а cinefluorographic and electromyographic study in which one subject read 36 CVC syllables. The syllables were constructed from all possible combinations of the consonants /b, d, g/ and the vowels /i, u, a, j/. Analysis of these syllables showed extensive allophonic variations. Anticipatory coarticulations were observed in nearly every case, either for the electromyographic voltage pattern or articulatory movements or both. Right-to-left coarticulation was found to be more frequent and of greater magnitude and complexity than left-to-right coarticulation. They claim that coarticulation results from the inherent mechanical characteristics and limitations of the articulatory mechanism and from deliberate overlapping of articulatory gestures. They also propose three control mechanisms to account for the observed contextual variations: "anticipatory" an mechanism for right-to-left coarticulation, a "compatibility" mechanism and a "gamma-loop" mechanism to account for left-to-right coarticulation.

Amerman (1970) investigated the coarticulatory behaviour of the apex and body of the tongue

cinefluorographically. Two subjects read specially constructed nonsense sequences of the form /C1C2V/, /C1C2C3V/ and /VC1C2/. The data indicated extensive anticipatory coarticulation by tongue apex and body, both in anticipation of consonant /VCC/ and vowel /CCV/ configurations respectively. This gives evidence for two distinct coarticulatory units /CV/ and /VC/.

Kent (1970, 1972) examined the dynamic properties of lingual articulation by using cinefluorography and spectrography. He performed two experiments, one for examining consonant articulation and the other for examining vowel and diphthong articulation. The data consisted of VCV and CV/CVCV utterances. It was found that the velocity of the closure and release of the intervocalic consonant in a symmetric vowel context depends on the distance between the vowel and consonant configurations; the larger the distance, the greater is the articulatory velocity. The closure and release of the intervocalic consonant was not accelerated with increase in speaking rate. Increase in speaking rate resulted in an undershoot in the production of diphthongs. The effects of speaking rate seemed to vary according to the particular vowel involved, for example, it was found that tongue body movements proceeding from an 101 configuration were faster than movements proceeding from an /a/ configuration.

In their cinefluorographic study, Carny & Moll (1971)

extended Ohman's (1966) study of coarticulation in /VCV/ constructions by using fricative intervocalic consonants instead of plosives. They found that when the fricative /f/ or /v/ was used, coarticulatory effects in the form of a basic vowel-to-vowel movement was observed in the entire tongue and in lip rounding. While, when the fricative /s/ or /z/ was used, where the tongue tip and blade are crucial for its production and therefore not free to coarticulate, the major coarticulatory effects were observed in the tongue body, tongue root and lip rounding only. It was also found that the vocal tract configuration during the production of a fricative is more affected by the postconsonantal vowel than by the preconsonantal vowel.

Kent & Moll (1972a), using cinefluorography, to study tongue body movements during vowel and diphthong gestures for two speakers of American English. Most of the speech samples consisted of meaningful sentences containing sequences of the form vowel+X+vowel or diphthong+ X+vowel, where X= null, a word boundary, a non-lingual consonant or a word boundary followed by a non-lingual consonant. Anticipatory coarticulation was observed, and the effects of V2 on V1 in V1V2, V1 V2 and V1CV2 sequences were noticed regardless of word boundary and intervening non-lingual consonant. Furthermore, the articulatory gestures of V1 and V2 interacted even when they had opposing gestures. For

example, a front vowel tended to be less front when followed by a back vowel, and close vowel tended to be less close when followed by an open vowel. The data demonstrated that anticipatory vowel-to-vowel coarticulation may traverse phoneme, syllable, morpheme and word boundaries.

1972b, Kent & Moll investigated mandibular In position and tongue apex and body articulation for certain lingual consonants by means of cinefluorography. Two American subjects produced 12 VCV utterances made of the four consonants /g, j, d, z/ and the three vowels /i, u, q/ at two speaking rates "moderate" and "rapid". They found that for the articulations of /j, d, z/ (but not for /g/), the individual points on the tongue assumed relatively invariant positions in the oral cavity for the production of these sounds. The small range of tongue positions found for /d/ and /z/ indicated that "at least part of the tongue body does not coarticulate freely with the surrounding vowel context" (p.472). This was ascribed to a strong physical coupling existing between tongue and apex and tongue body, preventing the body of the tongue from freely accommodating features of the vowel context during tongue apex articulations. As for /g/ it was found that the place of articulatory constriction varied according to the vowel context. Thus the effect of vowel context on consonant articulation can only take place in dorsal articulations and not in

apical articulations.

Gay (1974) performed a cinefluorographic/acoustic study to investigate the effects of changes in both phonetic context and speaking rate on the tongue and jaw movements in attaining target positions for the Two American subjects produced vowels /i, a, u/. nonsense utterances of the form /pV1CV2p /, where V1 and V2 were all possible combinations of /i, a, u/ with the consonants /p, t, k/ at both slow and fast speaking rates. He found that target positions of V1 and V2 were affected by both anticipatory and perseverative effects a function of the intervocalic consonant. as Least displacement of the vowel target occurred when C was /t/ and greatest when it was /p/. However, target positions of V1 were found to be stable across changes in V2, and this led him to conclude that anticipatory effects do not extend across the consonant to the preceding vowel. Perseverative vowel effects were observed and found to be of a fairly complicated nature and linked to the consonant separating the two vowels. The acoustic study did not reflect these coarticulatory effects. The fast production of the vowels resulted in an undershoot and an upward shift in the frequencies of the first and second formants.

Gay then designed an electromyographic experiment (1975) and a cinefluorographic experiment (1977) to explore whether tongue body and lip movements from one

vowel to another in V1CV2 sequences were constrained by the intervocalic consonant or not. Results from both studies showed that the intervocalic consonant affected the timing of movements of tongue body from V1 to V2. Movements of tongue body from the first vowel to the second vowel did not begin until the closure for the intervocalic consonant was completed. Thus Gay concluded that carryover and anticipatory effects for a given segment do not extend beyond the immediately neighbouring segment. Results from both studies argue against Ohman's (1966) model, which proposes that vowel-to-vowel movements in VCV is essentially diphthongal with the consonant simply superimposed on the basic gesture.

Barry & Kuenzel (1975) investigated coarticulatory airflow characteristics of intervocalic voiceless plosives by means of pneumotachography. Four subjects with three different language backgrounds (French, English, German) read nonsense utterances of the form V1CV2. From observing the filtered airflow curve patterns it was found that airflow during /k/ closure phase was the most sensitive to variations in the vowel context and /p/ was the least sensitive.

In their acoustic investigation of lingual coarticulation between the nasal /m/ and a following vowel and the effect of some juncture boundaries

between them, Su et al. (1975) found, in American English, that when there was no boundary, or only a low level juncture boundary (syllable or word boundary) between /m/ and the vowel coarticulation took place; but when there was a higher level juncture boundary (sentence boundary, intervening pause) between them a little or no coarticulation took place.

Butcher & Weiher (1976) studied tongue-palate contact during the production of VCV nonsense words by means of electropalatography. Both anticipatory and perseverative coarticulations were observed, with the anticipatory effect being more extensive. /i/ was found to exert the greatest effect and /a/ the least. Furthermore, coarticulation across closures from one vowel to the other was observed more frequently with alveolars than with velars.

Bladon & Al Bamerni (1976) investigated the extent to which the lateral /l/ in RP coarticulates with a neighbouring vowel, a second lateral and a voiceless consonant acoustically. They observed extensive coarticulation in both rightward and leftward directions. Their results were found to be consistent with Kozhevnikov & Chistovich's 'articulatory syllable' in which coarticulation is found to be maximum between a vowel and any number of consonants preceding it; this was found to be true not only for anticipatory coarticulation but also for perseverative coarticulation. Hence, they

conclude that the same mechanism of articulatory control is responsible for both right-to-left and left-to-right coarticulation. They also found that the syllabic dark [2] highly resistant to coarticulation is while the non-syllabic dark [+] is somewhat less resistant, and the non-syllabic clear [1] coarticulates more freely than the dark [1]. Also it was found that /1/ coarticulates more with an adjacent voiceless plosive than with a voiceless fricative, but it does not coarticulate at all with a voiceless plosive if it is preceded by the voiceless notion fricative /s/. Thus they propose the of "coarticulation resistance": "Coarticulation on RP /1/ takes place freely from either direction, but the direction itself in unimportant. Antagonistic vocal tract adjustments apart, coarticulation is inhibited only by coarticulation resistance (CR) at some point in the succession of speech events. Each extrinsic allophone (and indeed each boundary condition) is assigned a value CR by rules which may in for some instances be language-particular or in others quasi-universal. The CR value could be represented as a numerical coefficient attaching to a phonetic feature, say [3 CR], along the lines proposed by Chomsky & Halle (1968) for all other phonetic specifications in the phonological system" (p.149).

Bladon & Nolan (1977) conducted a cinefluorographic investigation of tongue tip and blade alveolars in English. They found that while the apical alveolars /l/, /n/, /t/

and /d/ coarticulate with the laminal alveolars /s/ and /z/ by becoming laminals next to them in both directions, left-to-right and right-to-left, the laminal fricatives /s/ and /z/ resist coarticulation with the apical alveolars as they remain laminal next to the apical sounds. Thus they propose the notion of 'coarticulation resistance' to interpret their data.

Amerman & Daniloff (1977) examined anticipatory coarticulation of tongue apex and tongue dorsum by means cinefluorography. Two American speakers produced of nonsense C1C2V and VC1C2 sequences. The voiced lax clusters /bd, bz, db, zb/ and the voiceless tense clusters /pt, ps, tp, sp/ were combined with the vowels /a,i, u, a, I/ in all possible combinations. It was found that for C1C2V sequences, tongue dorsum movements toward V began on C1; and for VC1C2, tongue apex movements toward C2 began during the steady state of the V segment. This demonstrates that the tongue performs anticipatory movements for both vowels and consonants at least two segments in advance; of the anticipated segment. Tongue apex movements in anticipation of the consonant were found to be larger and more frequent than tongue dorsum anticipatory movement. They also found that the feature tense/lax did not affect the amount and the extent of coarticulatory effects.

In her acoustic investigation of Irish and Hiberno-English laterals, Ni Chasaide (1979) found that in

Irish, which has three distinct lateral phonemes, laterals coarticulated very little with the adjacent vowels and that "coarticulation, where it did occur, was primarily Left to Right" (p.71). This minimal and restricted coarticulation of Irish laterals is ascribed to the "constraints of maintaining a multiple opposition" (p.71) imposed by the phonology of the language. In contrast, it was found that in Irish-accented English, which has only one lateral phoneme, laterals coarticulated freely and extensively with their preceding and following vowels.

Schouten & Pols (1979a, 1979b, 1981) carried out three acoustic studies to investigate the mutual spectral effects of coarticulation of Dutch vowels and consonants. Five Dutch speakers read a list of 120 meaningful words of the structure CVC containing all possible combinations of four vowels /i, E, a, u/ and six consonants /t, d, n, X, p, r/ in isolation and in a text in which these words occurred as stressed syllables. The coarticulatory effects were described as trajectories in a vowel subspace derived from band filter spectra. The steady state part of the vowel did not vary systematically with variations in the consonantal context; the CV- and to a lesser extent, the VC- transitions were found to combine into a pattern that was quite consistent over speakers and conditions. In the second study they added the glides /w, j, l/. The precise position of the glides was found to depend very much on the spectral position of the

preceding or the following vowel. In the third study the remainder of the Dutch consonants were included. The average of CV- and VC- transitions were calculated and the loci of the consonants were determined.

Mann & Repp (1981) and Repp & Mann (1981, 1982) found that in American English the production and the perception of a plosive are affected by the preceding fricative, as it exhibits higher onset values of F3 and F4 when following /s/ than when following / \int /. Thus plosives coarticulate with their preceding fricatives.

Recasens (1984b) investigated tongue-dorsum coarticulation with adjacent vowels during the production of alveolar and palatal consonants in Catalan ([n], $[\Lambda]$, $[\Lambda]$, [j]) electropalatographically and acoustically. His data revealed that the degree of "V-to-C coarticulation varies inversely with the degree of tongue-dorsum contact required for the production of the consonant" (p.72), as the alveolar [n] showed maximum coarticulation, where tongue-dorsum was not involved during its production, while the palatal [j] showed minimum coarticulation as its production involves the dorsum of the tongue. He concludes that: "This systematic dependence of coarticulatory effect on the degree of linguopalatal contact suggests that, to a large extent, coarticulation is regulated by mechanical constraints on articulatory activity" (p.72). The data also revealed that perseverative coarticulation is larger than anticipatory

coarticulation.

Manuel & Krakow (1984) tested their hypothesis that languages which have a relatively small vowel system exhibit a more extensive vowel-to-vowel coarticulation than languages which have a relatively large vowel system acoustically across three languages: English, Swahili and Shona. Their data consisted of VCV disyllabic utterances in a carrier phrase, where C was /p/ or /t/ in Swahili and /p/ in English and Shona. The results revealed that both Swahili and Shona, which have a five-vowel system, exhibited a large vowel-to-vowel coarticulation affecting both F1 and F2. Furthermore, anticipatory effects were found to be more extensive than perseverative effects; anticipatory effects were statistically significant for both F1 and F2 while carryover effects were only significant for F2. Coarticulatory effects in English were found not to be as large as those in Swahili and Shona and were found to affect F2 only. Furthermore, perseverative effects were found to be significantly greater than anticipatory effects. Thus they conclude that the "relationship between number of vowels and coarticulation suggests that coarticulation is not simply a by-product of the demands of fluent speech on motor planning and execution. Motor systems, while yielding to the demands of fluent speech, appear to be constrained by the necessity of maintaining distinctiveness, which for each language is

defined in the phonology" (p.69).

The above studies have shown that lingual coarticulation is more constrained than labial coarticulation. It is not as extensive either, as it has shown to affect only two segments in either direction. This is probably due to the fact that the tongue is involved during the production of almost all the sounds, thus it is not free to coarticulate with other sounds. Labial consonants, which do not involve the tongue in their production, exhibit maximum coarticulations, while palatal consonants, which do involve tongue body in their production, exhibit very little or no coarticulation.

Linguo-palatal coarticulatory effects were also shown to spread irrespective of syllable and word boundaries.

2.3 Linguo-Pharyngeal Coarticulation

In this section a review of some of the studies which investigated linguo-pharyngeal coarticulation during the production of the pharyngealized consonants in Arabic will be given.

Ali & Daniloff (1972b) investigated the coarticulatory effects of the emphatic consonants in Iraqi Arabic by means of cinefluorography. Three speakers read meaningful and nonsense sequences of the structure CVC, CVCC, CVCVC and CVCVCV containing the plain consonants

/b, s, t, k/ and their emphatic counterparts /b, s, t, K/. Anticipatory and perseverative coarticulation of tongue backing for the pharyngealized consonants were observed Left-to-right in the real and nonsense words. coarticulatory effects were found to be larger and more extensive than right-to-left coarticulatory effects. This led them to the conclusion that perseverative spread of retraction is deliberately programmed and not only a result of mechano-inertia effects. The data also showed that emphatic backing gesture can spread over two open syllables in multi-syllabic words, as in /tabafir/ ('chalk') where backing spread from $/\pm/$ to the following /aba/ in a left-to-right direction, while it fails to spread over a mono-syllabic word of the type CVCC. This led them to the conclusion that "coarticulation of the backing gesture is not a function of C or V alone, but is a syllable-tied process" (p.103).

In his cinefluorographic and acoustic study, Ghazeli (1977) examined the effect of linguo-pharyngeal coarticulation of the emphatic consonants on the adjacent vowels and consonants in Tunisian Arabic. His data pharyngealization showed that spreads in both right-to-left and left-to-right directions irrespective of syllable boundary, while it is blocked by word boundary. Anticipatory pharyngealization was found to involve the whole word and that it can spill over as many as seven segments preceding the emphatic consonant as in the

word /matfayy i/ where tongue backing associated with the emphatic /3/ starts as early as the first segment Perseverative emphatic coarticulation was /m/. also found to cover the segments of a whole word as, for example, in /samitla/ where the effect of /s/ spills over the following six segments. High front vowels were found to weaken the spread of pharyngealization in both directions, but they do not block it: "The R-L backing gesture extends over the entire word and is coterminous with it ... Although palatal vowels, especially the long ones, can weaken this backing they do not completely block it. The extent of L-R gesture, on the other hand, is highly dependent on vowel quality and duration. The presence of only low vowels in a word containing a pharyngealized consonant secures the propagation of pharyngealization throughout the word regardless of syllable boundaries" (pp.127-128).

Younes (1982)investigated the spread of pharyngealization in Palestinian Arabic acoustically. His data revealed that segments both to the right and to the left of an emphatic consonant coarticulate with it. Anticipatory coarticulation was found to be more prominent than perseverative coarticulation; the presence of a syllable boundary did not hinder the spread of pharyngealization. The data also showed that there are several factors which block or weaken the spread of coarticulation, these factors were found to be: distance

from the emphatic consonant, the farther the segment is from the emphatic consonant, the weaker is the coarticulation; the presence of word boundary and some morpheme boundaries like /la/ and /ma/; the presence of long vowels and the front high vowel /i/; the presence of the palato-alveolar consonant $/\int/$ and the velar consonant /k/.

In his electropalatographic and spectrographic study emphatic coarticulation in Sudanese Arabic, Ahmed of (1984) confirms the results of the previous studies on linguo-pharyngeal coarticulation of emphasis. Coarticulatory effects were found to spread to the right and to the left of an emphatic consonant across syllable boundaries. Word boundary did not seem to inhibit anticipatory coarticulation, while it did block perseverative coarticulation. The alveolar consonants /n/ and /s/ were found to enhance the spread of coarticulation in both directions; the palato-alveolar / ʃ/ blocked the spread of emphasis across syllable boundary in the left-to-right direction only; while the velar /g/ constrained or blocked coarticulation in both right-to-left and left-to-right directions.

From the above studies, we may conclude that linguo-pharyngeal coarticulation can spread in both directions, right-to-left and left-to-right, across syllable boundaries but not across word boundaries. The spread

of pharyngealization within a word depends on the nature of the segments involved in that alveolar consonants and low open vowels seem to facilitate its spread while front high vowels and the palato-alveolar consonant $/\int/$ and the velars /k/ and /g/ seem to weaken or even block its propagation.

Kelsey et al., (1969), have investigated the coarticulation effects of the lateral pharyngeal walls (LPW) by using a pulsed ultrasonic technique to monitor the displacement of the LPW during the production of the nonsense utterances /iba/, /ibi/, /abi/ and /aba/. The results showed that the extent of VC and CV motion was different depending on the other vowel. Furthermore, the data showed that there was more displacement of the lateral pharyngeal walls during the vowel /a/ than during the vowel /i/, and that the displacement during /a/ varied as a function of the phonetic context.

2.4 Velopharyngeal Coarticulation

In his 1960 demonstration study of cinefluorographic technique, Moll found that velopharyngeal closure on vowels varied systematically "not only as a function of the vowel sound produced, but also as a function of the phonetic context of the vowel" (p.239). In his 1962 study,

Moll re-examined velopharyngeal closure on vowels. Ten speakers of American English produced 60 CVC nonsense syllables made of all possible combinations of the consonants /t,d,s,z,n,p/ and the vowels /i,a,a,u/. It was found that velopharyngeal closure was not accomplished on vowels adjacent to the nasal /n/. Furthermore, the amount of opening was found to depend on the vowel sound and on the position of the nasal consonant. The open vowels /a/and /a/exhibited greater velopharyngeal openings than the close vowels /i/ and /u/; there was also more opening when /n/ followed the vowel than it preceded it, showing that anticipatory when coarticulation is greater than perseverative coarticulation.

Moll & Shriner's (1967) cinefluorographic investigation of the activity of the velum showed that velopharyngeal activity for nasal-vowel CV syllables was dependent upon the rate of production, and was interpreted as a result of mechanical coarticulation. They hypothesized that there are only two modes of muscular activity in the velum during speech, 'on' and 'off' or lowered and raised and that "intermediate positions of the velum would then be due to varying mechanical restraints on velar movement and to the relative timing of the muscular signals, rather than to changes in the muscular forces applied to the velum" (p.59). In the experiment, two subjects produced CV syllables, where

V=/u/ or / α / and C=/m/, at rates of one, two and four syllables per second. The results showed as the rate of the utterance increased the effect of the nasal consonant on the following vowel was greater as the velum "undershoots" the position that it would attain if enough time were available. Velic coarticulation was also found to be affected by the height of the tongue as the average level of velic elevation was higher for the syllables containing the high vowel /u/ than for those containing the low vowel / α /.

Lubker (1968)designed an electromyographic/cinefluorographic study to investigate the neuromuscular events associated with the movements of the velum during speech and to test Moll & Shriner's hypothesis. He found that a high tongue position is associated with a high velum position, and this he interprets as a result of neuromuscular command since greater velar elevation is needed to prevent high vowels from being detected as nasal in quality. Contrary to Moll Š. Shriner's study, neither velic position nor electromyographic activity showed significant differences between 'short' and 'sustained' durations. It was found also that coarticulation of velopharyngeal activity is a function of phonetic context and that perseverative coarticulatory effects of a nasal consonant extends over the neighbouring vowel.

In 1971 Moll & Daniloff investigated the timing and

the extent of velopharyngeal coarticulation in American English. Their study revealed marked anticipatory coarticulation of velic opening during /CVVN/ sequences as velic opening began during the transition from the consonant gesture to the first vowel in sequence. While anticipatory velopharyngeal coarticulation did not occur in /CCV/ sequences. Perseverative coarticulatory effects of velar opening was not often observed in /NVC/ or /NC/ sequences and was attributed to mechanico-inertial effects. Furthermore, the presence of a word boundary within the sequence did not affect the relative timing of coarticulatory behaviour.

Dixit & MacNeilage's (1972) electromyographic/aerodynamic study of the extent of velopharyngeal coarticulatory effects led to the following results: coarticulatory effects stretched across four seqments, perseverative effects were as extensive as anticipatory effects, and the temporal scope of coarticulation was not restricted by syllable or word boundaries.

McClean (1973) investigated the effects of 'marked' junctural boundaries on the onset of anticipatory velopharyngeal coarticulation by means of cinefluorography. The term 'marked' was used to refer to "junctural boundaries prosodically modified in some manner to signal a higher level linguistic constituant such as a phrase, clause or sentence" (p.287). The sequence /rian/

(/CVVN/) was embedded in seven sentences with a variety of junctural boundaries falling between them. The results showed that when there was an unmarked junctural boundary between the two vowels the velic opening gesture to the nasal consonant started from the first vowel. This finding is consistent with the results of the Moll & Daniloff study. However, the onset of velopharyngeal coarticulation was found to be consistently delayed where there was a marked junctural boundary between the two vowels. This delay in the onset of coarticulation was explained by McClean to be "due to high level reorganization of the input commands to the velum" (p.295), that is to say that in those cases with marked junctural boundary, the phonetic sequence /ri/ would terminate the first input string, while /an/ would initiate the second input string.

Kent et al. (1974) also examined velic movements in American English by using isolated vowels and nasal consonants, nonsense syllables, and seven meaningful sentences containing CVVN, CVN and VNC sequences. Right-to-left coarticulation of velopharyngeal opening was evident in the data up to two segments before the nasal consonant regardless of word or syllable boundaries.

Ushijima & Hirose (1974) examined electromyographic recordings of the levator palatini muscle of two Japanese speakers while producing 28 meaningful disyllabic words to investigate the possible correlation between the

muscle activity and velopharyngeal height, especially for nasal coarticulation. Anticipatory nasal coarticulation was observed in the data, but it was affected by syllable boundary location. The velum did not lower during the vowel segments preceding a syllable boundary in CVV VN sequence. Perseverative coarticulatory effects were not as pervasive as the anticipatory effects. Furthermore, it was found that they are present for vowels following syllable initial nasals and not for vowels following syllable final nasals. Contrary to Moll & Shriner's study and Moll & Daniloff's study, Ushijima & Hirose conclude that motor command to the velum is not binary, and is thus not controlled by a single "on" and "off" mechanism. They also indicated that there are different mechanisms for anticipatory and perseverative effects of coarticulation at the level of motor commands.

Benguerel (1974) investigated velopharyngeal coarticulation in French through observing nasal airflow patterns. It was found that for both nasal consonants and nasalized vowels, velopharyngeal opening began well ahead of the nasal sound itself. When a nasalized vowel was preceded by a four consonant cluster, the opening gesture of the velum began two consonants before it, while nasal airflow started only one consonant prior to the nasalized vowel. When a nasal consonant was preceded by one or two vowels, velopharyngeal opening was observed to start earlier than the vowels. The

results were found to be consistent with Henke's look-ahead model.

Clumeck (1976) investigated vowel nasalization in 6 languages: American English, Swedish, French, Amoy Chinese, Hindi and Brazilian through the use of a nasograph. His results revealed that low vowels are more nasalized when adjacent to a nasal consonant than are high vowels. The extent of coarticulated nasality was found to be language-specific as the Americans and Brazilians showed the greatest amount of nasal coarticulation while the Amoy Chinese exhibited the least nasal coarticulation: "The degree of anticipatory nasalization during vowels preceding nasal consonants differs among speakers of different languages: early soft palate lowering is observed in speakers of American English and Brazilian Portiguese, whereas lowering is initiated at a later point during the vowel by speakers of Hindi, French, Swedish ... and Amoy Chinese" (p.348).

Benguerel et al. (1977a) examined velopharyngeal coarticulation in French by means of a wide anglefiberscope. Experimental utterances included isolated CVC and VCV sequences and specially constructed utterances in which a vowel or its nasalized counterpart was preceded by a four consonant cluster and a nasal consonant was preceded by one to four vowels. The data showed extensive anticipatory coarticulation, in the phrase "quatorze frondeuses" /katjrzfrjdøz/, for example, the

velum was noticed to start lowering for the nasalized vowel $/\tilde{O}/$ during /z/ and by the end of the cluster it reached its maximum downward movement. The upward movement of the velum following a nasalized vowel was noticed to be significantly faster than the lowering movement preceding it. Also, it was observed that when a nasal consonant was preceded by two or three oral vowels, the velum started to lower much earlier than when it was preceded by only one vowel.

In 1977b, Benguerel et al. performed a parallel electromyographic study in which electromyographic recordings were made from the levator veli palatini and the palatoglossus muscles in an attempt to correlate velopharyngeal height and movement with the activity of the muscles of the velum. Anticipatory coarticulation for both nasalized vowels and nasal consonants were observed, whereas perseverative coarticulation was not observed. Syllable boundary location was not found to affect coarticulation. Nasalization, they say, "does not appear to be controlled by a simple binary mechanism. In particular nasalized vowels and nasal consonants appear to be controlled in different ways" (p.159).

The above studies have demonstrated that coarticulation is a very important phenomenon of speech production. It is the "crux of speech production"

(Hammarberg 1982, p.123) and the "essence of the speech code" (Liberman & Studdert-Kennedy 1978, p.163). In their study of coarticulation, investigators tried to shed some light on such questions as the nature and size of the programming units in speech production and on the value of coarticulated features as perceptual cues in decoding the speech signal. Thus coarticulation data can be used in the testing of speech production and speech perception models.

CHAPTER THREE

EMPHATIC CONSONANTS

3.1.

The articulatory and physiological characteristics of the emphatic consonants

Arab grammarians had realized the unique phonetic quality of the emphatic consonants /t/, /d/, /d/ and /s/and tried to describe them in terms of their place of articulation. The earliest definition or description of these emphatic sounds date back to the works of early Arab grammarians of the Middle Ages. Si:bawaih, in the 8th century, classified them as "al-huru:f al-mutbagah" in his 'Kita:b'. According to him they all share the feature of 'itba:q' which he describes as raising the front of the tongue to the front part of the palate and applying the back of the tongue towards the 'upper' palate. For Si:bawaih then, emphasis involves a double articulation where both the front and back of the tongue are involved with the sound 'trapped' between these two strictures.

In the 12th century Zamaxshari in his 'Al-Mufassal' classified the emphatic consonants $/\frac{1}{2}$, $/\frac{1}{2}$, $/\frac{1}{2}$, and $/\frac{1}{2}$, along with the uvulars $/\frac{1}{2}$, $/\frac{1}{2}$, and $/\frac{1}{2}$, and $/\frac{1}{2}$, and $/\frac{1}{2}$, al-huru:f al-mustafliyah" as they all according to him share the feature of "al-istifla:?" which he describes as "the raising of the tongue towards the palate with or without 'itba:q'" (p.190).

Another term used by Arab linguists in their classification of the emphatic sounds is "al-huru:f al-mufaxxama" which means "heavy" or "thick" sounds. This classification, unlike the other two which are articulatorily based, is acoustically or auditorily-based and includes both the "mutbaga" and the "mustafliya" consonants.

These "mufaxxama" sounds are what modern linguists refer to as the 'emphatic', 'velarized' or 'pharyngealized' sounds. In this study we will be using the terms emphatic and pharyngealized interchangeably to refer to the 'mufaxxama' consonants in Qatari Arabic which are $/\frac{1}{2}/, \frac{1}{2}/, \frac{1}{2}/$ and $\frac{1}{2}/.$

Sacy (1810) was the first one to use the term "emphasis" in referring to the Arabic pharyngealized consonants which he says are articulated with "une sorte d'emphase. Ce que j'appelle emphase ou articulation emphatique est une espèce de renflement qu'il n'est pas aisé de définir mais qui fait en quelque sorte entendre un o sourd après la consonne" (p20).

Brücke (1860) gives a detailed articulatory description of the emphatic consonants. In describing $/\frac{1}{2}$ he states that glottal vibration of the following vowel starts with the release of its closure, thus referring to the lack of aspiration characteristic of $/\frac{1}{4}$. He also observes the effect of the emphatic consonants on adjacent vowels by referring to them as being "thick" ('dicke') or "fat" ('fette') while they are "thin" ('dünne') when adjacent to the non-emphatic consonants.

Meinhof (1921) and Panconcelli-Calzia (1924) investigated the effect of emphasis on the adjacent vowel and the role of the larynx in the production of emphatic sounds. They noted that the beginning of the vowel following an emphatic consonant is compressed as a result of lowering the epiglottis towards the laryngeal entrance and raising the larynx itself. Panconcelli-Calzia found from his kymographic study that /t/ has a much higher degree of explosion than /*/ and that larynx vibration starts much earlier at the release of /*/ than /t/. (Giannini & Pettorino, 1982).

Marçais (1948) conducted a kymographic, x-ray and palatographic study of emphasis in Maghreb Arabic. He found that the emphatic consonants are characterized by raising of the hyoid bone and the larynx, lowering of the tongue dorsum and retraction of the root of the tongue.

At present there are quite few phonological and phonetic studies which shed light on physiological properties of the emphatic sounds in some dialects of Arabic, either impressionistically or experimentally (Harris 1942, Moroccan; Marçais 1948, Algerian; Blanc 1953,

Palestinian; Ferguson 1956; Jakobson 1957, Palestinian; Harrell 1957, Egyptian; Gamel-Eddine 1959, Egyptian; Cantineau 1960; Lehn 1963, Egyptian; Cohen 1969; Khalafallah 1969, Egyptian; Delattre 1971, Iraqi; Ali and Daniloff 1972, Iraqi; Odisho 1973, Iraqi; Ghazeli 1977, Tunisian; Younes 1982, palestinian; Giannini & Pettorino 1982, Iraqi; Card 1983, Palestinian; Laradi 1983, Libyan; Ahmed 1984, Sudanese).

Most of the studies in the 40's, 50's and 60's were phonological studies. They tried to analyse emphasis as it occurs in the phonological systems of certain dialects of the Arabic language. They attempted to answer such questions as: How many emphatic sounds are there in the studied dialect? Is emphasis a property of the consonant system or the vowel system? Or is it a suprasegmental feature? If so what is its domain, consonants and /or vowels, or syllables? Is it an extra-linguistic feature determined by sex, register, social class, etc.?

Most of the studies concerned with emphasis in the seventies and eighties were experimental phonetic studies attempting to diagnose its physiological articulatory manifestation and its acoustic properties. These studies attempted to answer such questions as: do neighbouring sounds coarticulate with the emphatic segments? And if emphasis does spread what is its direction and magnitude? What are the aerodynamic and

timing properties of the emphatic sounds as opposed to the non emphatic sounds? What are the lingual-palatal contact characteristics associated with them?

It is a well established fact that the emphatic or pharyngealized sounds are produced with secondary articulation, that is to say that their articulation requires two points of stricture in the vocal tract, one of greater degree than the other called primary stricture, and the other of a lesser degree called secondary stricture: "the secondary articulation is a stricture of open approximation of the articulators, and as such involves less constriction of the vocal tract than the primary articulation does, whatever it may be." (Abercrombie 1967, p.62). This secondary articulation is what mainly distinguishes the emphatic consonants $/ \frac{1}{7}$, $/\frac{5}{7}$, $/\frac{5}{7}$ and $/\frac{1}{7}$.

The primary articulation for $/\frac{1}{2}$ is the complete closure between the blade of the tongue and the alveolar ridge as it is a lamino-alveolar plosive; $/\frac{5}{2}$ is a lamino-alveolar fricative as its articulation involves a close approximation between the tongue blade and the alveolar ridge; $/\frac{5}{2}$ is a dental fricative and its production requires a stricture of close approximation between the tip of the tongue and the inside wall of the incisor; $/\frac{4}{7}$ is an apico-alveolar lateral as its production involves a complete closure between tongue tip and the alveolar ridge with an open lateral escape.

The secondary articulation which is common to all the emphatic segments is the retraction of the back of the tongue towards the upper posterior wall of the pharynx at the level of the second vertebra causing a depression of the tongue dorsum. This rearward movement of the tongue increases the volume of the oral cavity and reduces the pharyngeal cavity above the epiglottis. It also causes the retraction of the tongue tip and blade. This can be seen in the xeroradiograms for /s/ and /æ/.

Our xeroradiographic investigation, (see Chapter Five for details of technique, analysis and procedure), revealed that the emphatic voiceless fricative /&/ (Figure 3.1.b) in the word /&a:d/ compared to its non-emphatic counterpart /s/ (Figure 3.1.a) in the word /sa:d/, as said by FB, displays a longer and narrower area of constriction between tongue back and root and the back wall of the pharynx at the level of the second cervical vertebra. The back of the tongue bulges up and retracts towards the posterior pharyngeal wall, the tongue root is pushed downward and backward, the laryngeal ventricle is more open, the highest point of the tongue is under



Figure 3.1.a /s/ in /sa:d/ ´to prevail´ as said by FB



Figure 3.1.b /s/ in /sa:d/ `name of the letter s` as said by FB the soft palate while it is under the hard palate for /s/. Both hyoid bone and larynx positions do not change during the production of /s/. Both /s/ and /s/ exhibit the same lip posture and a velic closure is maintained during their production. The table below (Figure 3.1.c) shows the measurements for the concerned anatomical parameters (defined in Chapter Five) in mm.

A comparison of /s/ in /sa:d/ (Figure 3.1.d) and /s/in /sa:d/ (Figure 3.1.e), as produced by HJ, reveals that the larynx is raised by about 3 mm and the hyoid bone is raised by about 2 mm with its horns pointing towards the area between the third and forth cervical vertebrac. The tongue back and root and the epiglottis are retracted towards the posterior pharyngeal wall, leaving a very narrow oropharyngeal passage, with the narrowest constriction at the level of the third cervical vertebra (3 mm wide for /s/ and 7 mm wide for /s/). The table below (Figure 3.1.f) shows the measurements for the concerned anatomical parameters in mm.

Lehn (1963) defines emphasis as the "cooccurrence of the first and one or more of the following articulatory features: (1) slight retraction, lateral spreading, and concavity of the tongue and raising of its back, (2) faucal and pharyngeal constriction (pharyngealization), (3) slight lip protrusion or rounding (labialization), and (4) increased tension of the entire

Para- meters	1	2	3	4	5	6	7	8	9
At rest	10	4	12	9	2	5	4	34	5 5 13
sa:d	12	9	0	5	5	6	3	32.5	4 3•5 4
sa:d	12	7	0	1	5	6	3	33	5 4 4

Figure 3.1.c

Parameters from xeroradiographic analysis

FB



Figure 3.1.d /s/ in /sa:d/ `to prevail` as said by HJ



Figure 3.1.e /s/ in /sa:d/ 'name of the letter s' as said by HJ

Param- eters	1	2	3	4	5	6	7	8	9
At rest	0	13	11	16	8	16	4	46	6 4.5 10
sa:d	-	11	0	11	7	11	3	43	4 4 6
sa:d	2	7	0	5	3	5	4	42.5	· 4.5 4 8

Figure 3.1.f

Parameters from xeroradiographic analysis

HJ

oral and pharyngeal musculature resulting in the emphatic being noticeably more fortis than the plain segments." (p.30).

and Daniloff (1972), in their lateral-view Ali cinefluorographic study, investigated the role of the tongue root, the velum, the posterior pharyngeal wall and the hyoid bone during the production of emphatic consonants as opposed to their non-emphatic counterparts. Their results showed that the tongue plays the most important role in differentiating between the emphatic and non-emphatic sound production. The lowering of the tongue dorsum and the rearward movement of the back of the tongue are the main movements responsible for the particular quality of the pharyngealized consonants, "the tongue dorsum and/or tongue root is the primary articulator for emphatic sound production. Viewed sagittally, the lingual profile exhibits simultaneous depression of the palatine dorsum and rearward movement of the pharyngeal dorsum during articulation of emphatic sounds; all emphatic consonant cognates examined in this study displayed this differential tongue movement. The net physiological result of this differential movement is a marked, localized pharyngeal constriction and a simultaneous, slight expansion of the oral cavity in front of this constriction." (pp.99-100). Their results also showed no

differences in the movement of the pharyngeal wall, the velum and the hyoid bone nor in the articulator velocity, duration of movement or closure, or of timing between the emphatic and non-emphatic consonants.

Ghazeli (1977), in his cinefluorographic study of pharyngealization in Tunisian Arabic, found similar results to those of Ali and Daniloff (1972) concerning tongue movement. All the pharyngealized sounds exhibited a rearward movement of the back of the tongue towards the back wall of the pharynx and a depression in the tongue dorsum . But he observed that the degree of tongue backing was not the same for all the emphatic consonants, it was most back for /t/ and least for /s/. The average difference in the position of the back of the tongue between /t/ and /t/ was 10 mm., between /s/ and /s/ was 6 mm. and the backing for /状/ was less than /老/ but more than /s/. Ghazeli did not observe any difference in the width of the lower pharynx between the pharyngealized and non-pharyngealized segments. He also observed no hyoid bone and larynx displacement nor lip rounding or protrusion associated with the pharyngealized sounds.

Laradi (1983), in her videofluorgraphic and endoscopic investigation of pharyngealization in Libyan Arabic, states

that the differences between the emphatic consonants and their non-emphatic cognates are as follows "the constriction in the pharynx made mainly by the rearward movement of the tongue is the main factor which gives these sounds their special characteristics of resonance affecting all the adjacent vowels and consonants. Other manifestations in the pharyngeal cavity that show the difference between pharyngealized and non-pharyngealized consonant lie in the movement of the epiglottis and the lateral walls of the pharynx which are considerably constricted in the case of the pharyngealized group. The other difference lies in the front part of the vocal tract manifested in a slight retraction of the tip or blade of tongue and a firm contact of the sides of the tongue against the upper teeth". (pp.325-326). She also observed difference in the larynx movement as the a laryngographic trace for the pharyngealized consonants showed a "stronger and more vigorous pull downwards of the larynx, followed by a rapid upward recovery movement". (p.284). Her airflow results showed no significant difference in the pattern of the airflow wave form between the pharyngealized and non-pharyngealized sounds.

Ahmed (1984) conducted an electopalatographic and electrokymographic experiment to investigate the emphatic sounds in Sudanese Arabic. His results revealed

that in contrast to their non-emphatic cognates the emphatic consonants exhibited the following: (1) lower rates of airflow, (2) longer voice onset time for plosives, (3) less area of lingual-palatal contacts in the back and central regions of the palate. (p.230)

As for the intra-oral pressure during the production of the emphatic and non-emphatic consonants both Al-Jazary (1981) and Ahmed (1984) found no significant difference.

3.2 Electropalatographic investigation of Emphasis

We carried out the following electropalatographic (EPG) and electro-kymographic experiment to investigate the physiological coarticulatory effects of the pharyngealized consonants $/\frac{1}{2}$, $\frac{1}{2}$ and $\frac{1}{2}$ on the neighbouring non-pharyngealized consonants and vowels in Qatari Arabic.

As we have seen above, the main physiological characteristics of the pharyngealized consonants is the retraction of the back of the tongue towards the upper posterior wall of the pharynx causing slight retraction in the primary place of articulation and lowering of the body of the tongue away from the palate. If the effect of pharyngealization is to spread across the neighbouring vowels and consonants we expect these affected sounds to exhibit similar physiological features which can be detected indirectly by using electropalatography.

3.2.1 Technique

E_lectropalatography is a dynamic technique for investigating the location and timing of tongue contacts with the palate during continuous speech. The system used in this experiment is the micro-computer controlled electropalatograph developed in the Department of Linguistic Science at the University of Reading. It employs the use of a very thin acrylic palate (0.5 mm thick) with 62 electrodes embedded in it, and is made to fit the subject's palate (see Figure 3.2.1). This unit of the system, the artificial acrylic palate with its electrodes, is made in the Phonetics Laboratory of the Linguistics Department at the University of Edinburgh.

The electropalatograph's four multiplexers and preamplifiers are contained in a small box, $15 \times 9 \times 3$ cm, which is to be worn by the subject around his neck, and the palate connector is plugged into it. Thus the wires from the palate which carry low level signals are kept short and the buffered output signals are fed over a

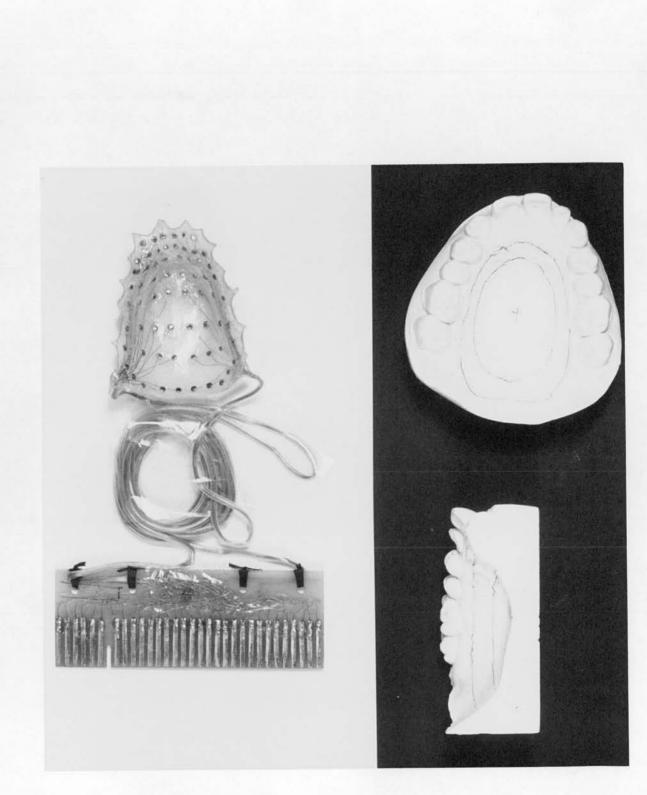


Figure 3.2.1

relatively long cable to the main unit. The main circuit board with the batteries and computers connections are contained in a box, $22 \times 23 \times 7$ cm, (computer interface unit), which plugs into the micro-computer.

The computer used is the Commodore CBM 4000 Series which is based on the 6502 microprocessor. The subject holds a brass rod in his hand so that an A/C signal is supplied to his body when the tongue touches the electrodes in the palate and an electrical circuit is completed. The A/C signal supplied to the body electrode is 300 mV r.m.s. at 15 KHz with the current limited to 50 microamps. This signal current is well below the limit generally accepted as representing a significant micro shock hazard.

"The time taken to detect the presence of a signal is 200 microseconds which allows a scan of all 62 electrodes including data storage to be completed in 4 milliseconds. This scanning rate is sufficient to allow the dynamic movements for the tongue to be resolved without appreciable skew in the data.

The signals from the 4 multiplexers are amplified, peak detected and compared against a present reference level. The reference level is common to all the 4 channels and is set to discriminate against a background level of unwanted signals due to capacitive coupling and conduction through saliva. The computer circuits give

digital outputs which are optically coupled and latched to be read by the computer." (Jones, 1985).

3.2.2 Subject

The subject was the author of this study, a female native speaker of Doha Qatari Arabic.

3.2.3 Data

The test items consisted of a list of 14 meaningful minimal pairs, eleven pairs were isolated monosyllabic and polysyllabic words and three were meaningful phrases. The list was randomized and read three times by the subject at a normal conversational rate and effort. The list was made up of

/jo:t/	'kicking'					
/50:2/	electric shock					
/ris/	`origin´					
/ri s /	<pre>'compress!'</pre>					
/naji:d/	'anthem'					
/naji:#/	'active'					
/ti:n/	'figs'					
/#i:n/	'clay'					
/si:n/	'name of the letter "s"'					

/ s i:n/	'china'
/sa:d/	'to prevail'
/sa:d/	'name of the letter " s "'
/sid/	'block!'
/ s id/	'turn away!'
/tal/	'to pull'
/tal/	'to look out'
/sa:matla/	'she asked about the price for him'
/sa:matla/	'she fasted for him'
/nisi:b/	'relative by marriage'
/ni s i:b/	'luck'
/Xalle:na:/	we left it
/Xa ll e:na:/	we emptied it
/be:t ta:jir/	´a rich man´s house´
/be:t &a:jir/	´a flying house´
/ħat ismi/	'he scraped off his name'
/ħat ismi/	'he put his name down'

3.2.4 Experimental setup

The subject was seated comfortably on a chair and wore the artificial acrylic palate with its connector plugged into the multiplexer's box which she was wearing around her neck. The multiplexer box was connected to the computer interface which was plugged into the microcomputer. In one hand the subject was holding an electrode (a brass rod), and in the other she was holding a rubber face mask which covered the nose and the mouth area. The mask was fitted with a pneumotach (Mercury flowhead, Gaeltec differential pressure transducers and amplifiers). An accelerometer was placed on her larynx so that the vocal folds' activity could be recorded.

The microcomputer which stores and processes the electropalatographic signal at a sampling rate of 100 Hz provided a synchronizing pulse which was recorded onto one track of a multi-channel FM tape recorder.

Oral and nasal airflow together with the acoustic signal from a microphone placed inside the mask (just outside the outlet from the oral flow-head) and the larynx signal from the accelerometer were recorded simultaneously on separate channels of the recorder.

Permanent records of the filtered aerodynamic tracing, the synchronizing pulse, the acoustic signal and accelerometer signal were obtained from an eight channel mingograph. Figure 3.2.4.a shows a typical mingograph output. The traces represent from top to bottom: time (25 cm per sec), filtered oral airflow, filtered nasal airflow, acoustic signal, larynx signal and synchronizing pulse (100 frames per second).

The time and place of the contacts between the tongue and the palate were recorded and processed by the Commodore CBM and displayed on its VDU, and a

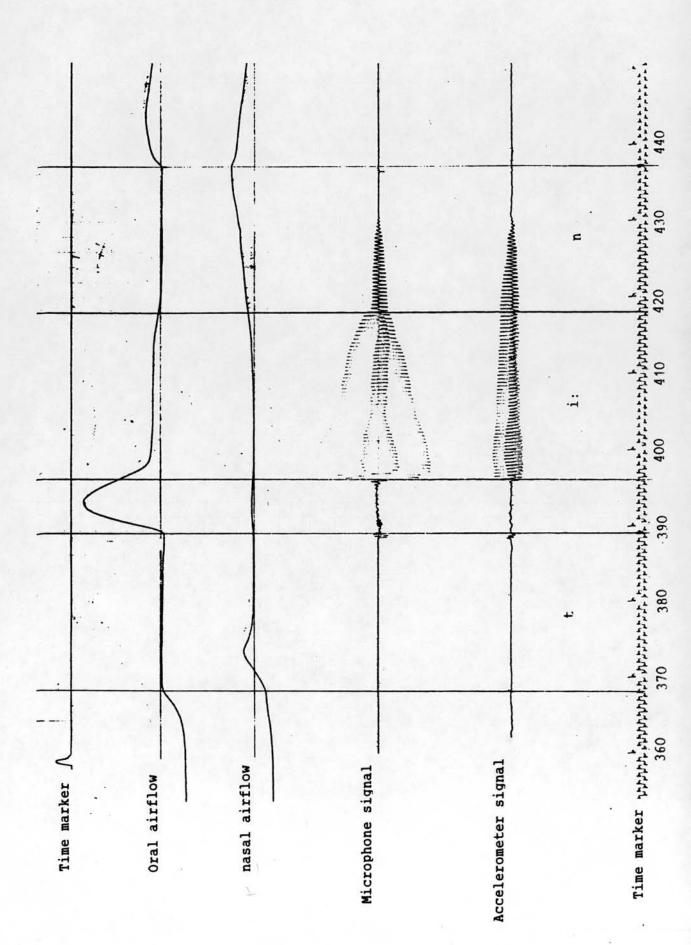


Figure 3.2.4.a

permanent record of the lingual-palatal contacts was printed by the computer printer. (See Figure 3.2.4.b).

Each small palate-shaped diagram represents the arrangement of the 62 electrodes on the artificial palate. It contains 8 lines or rows with 6 electrodes in the first row and 8 electrodes in the next seven rows. The top row represents the beginning of the alveolar region, just behind the upper teeth, and the bottom row represents the end of the palatal region.

The presence of a tongue contact is indicated by a zero 'O' and the absence of contact is represented by a period '.'. The printout is read from left to right with 7 prints on each line and the sampling rate is 100 frames per second with 10 msec. intervals. So one frame represents 1 csec. of time. The computer-generated synchronizing pulse enables one to correlate the pattern of the lingual-palatal contacts with the aerodynamic features.

3.3 Analysis

One of the three-time repeated test items is chosen for analysis.

The start and end of each word was segmented with reference to the airflow records.

0.0369 000....0 0412 0000...0 0392

/ti:n/

Figure 3.2.4.b

The number of contacts on each of the first four lines were entered into the computer and a graph representing the pattern of contact along with time for each of the four lines was plotted for each of the test items (see Figure 3.3.1.c). Figure 3.3.1.e represents two graphs for one of the minimal pairs in the data. The top graph represents the total number of contacts of the first four rows, the alveolar region, for the words with emphatic and non-emphatic cognates. The bottom graph represents the total number of the last four lines of the palate (lines 5-8), the palatal region, for the same minimal pair. Such graphs were drawn for all the 14 minimal pairs.

3.3.1 /so:t/ & /so:t/

If we compare the EPG data for the two words, Figure 3.3.1.a & b (appendix F), and the graphic representation of the data in Figures 3.3.1.c, d, e, we notice that in the emphatic context $/\int/$ has fewer number of lingual-palatal contacts in the alveolar region. The main area of contact is in lines 3 and 4 where there are two touched electrodes on each side of the palate leaving a wide untouched central area. The reduction in the number of contacts in the anterior part of the palate could be interpreted as a result of the tongue

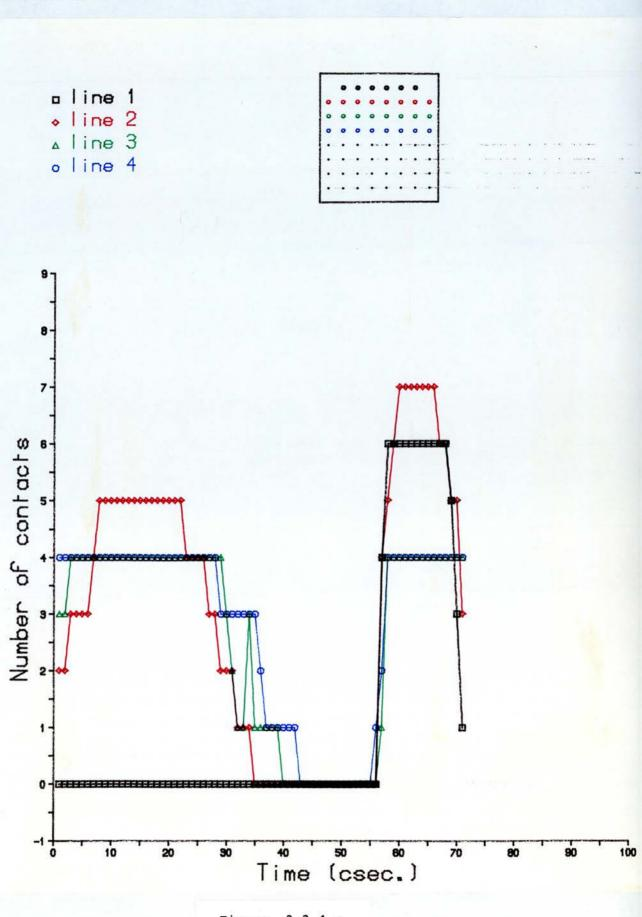
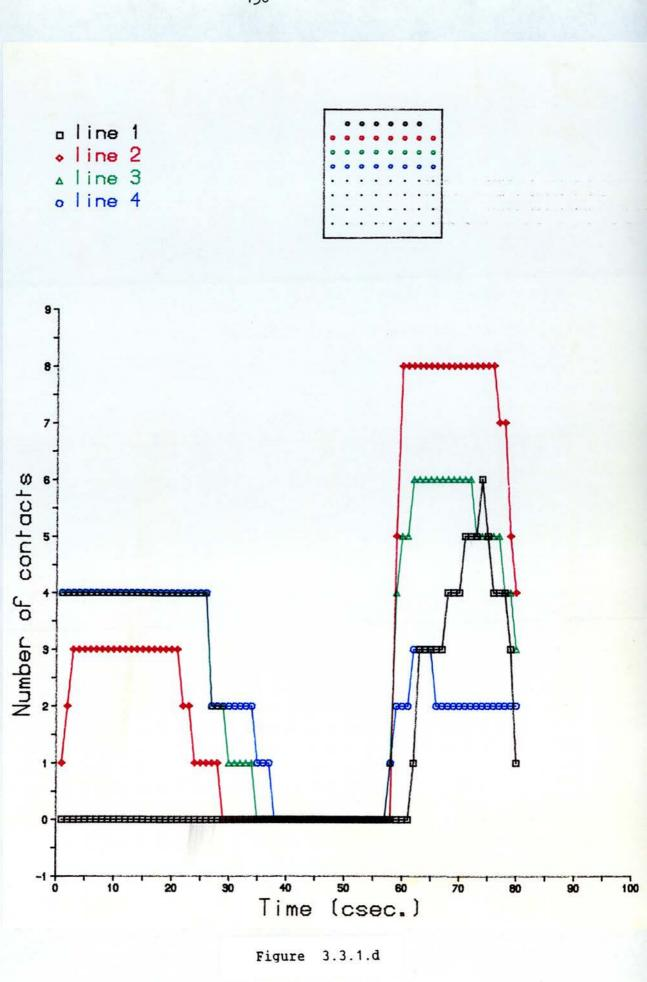


Figure 3.3.1.c

/ʃo:t/



/∫0:≉/

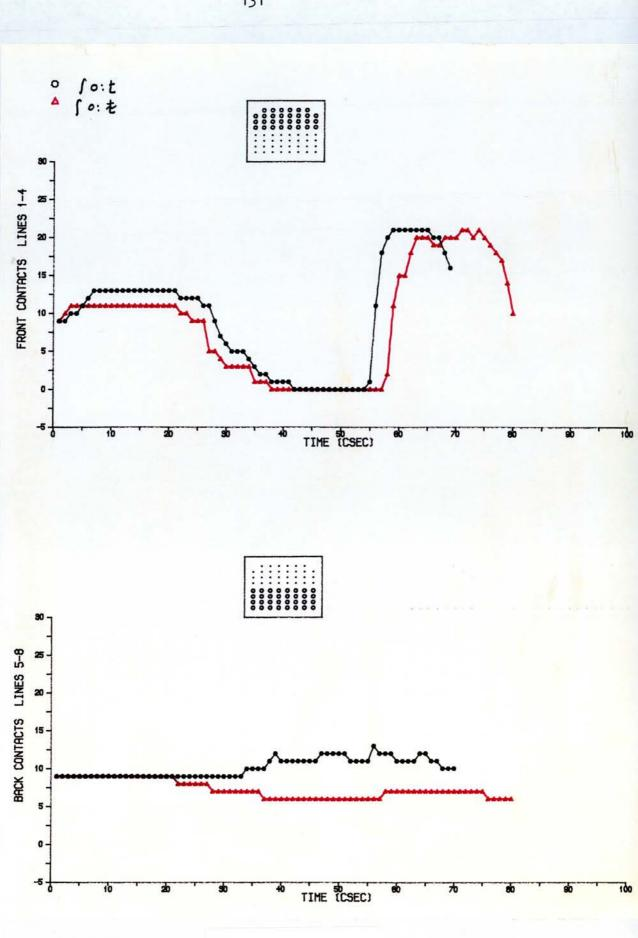


Figure 3.3.1.e

retraction, as the body of the tongue moves horizontally towards the posterior wall of the pharynx; and the decrease in the number of central contacts could have resulted from the hollowing of the tongue in anticipation for the emphatic consonant ahead. The back vowel /o:/ becomes more backed and lowered as it exhibits less lingual-palatal contacts in the posterior palatal region of the palate. /*/ exhibits more contacts in the anterior region of the palate as it covers all of line one and two and part of line three, while /t/ covers only line one and part of line two. The reverse is true for the back region of the palate as^{ther}are much less lingual-palatal contacts for /*/ than for /t/.

The increase in the lingual-palatal contacts in the alveolar region for $/\frac{1}{4}$ as compared to /t/ could be interpreted as a result of the musculature tenseness associated with the production of the emphatic sounds. The increase in the intra-oral pressure and tenseness results in a larger and firmer area of contact for a longer period of time.

Comparing the airflow patterns for $/\int 0.t/$ and $/\int 0.t/$, Figures 3.3.1.f & g, we find no major difference. In the emphatic environment /0./ is 30 msec. longer in duration, and /t/ is 70 msec. longer than /t/. /t/ also exhibits a lower airflow peak at its release. The amplitude of the accelerometer or voicing signal is much bigger for the pharyngealized word.

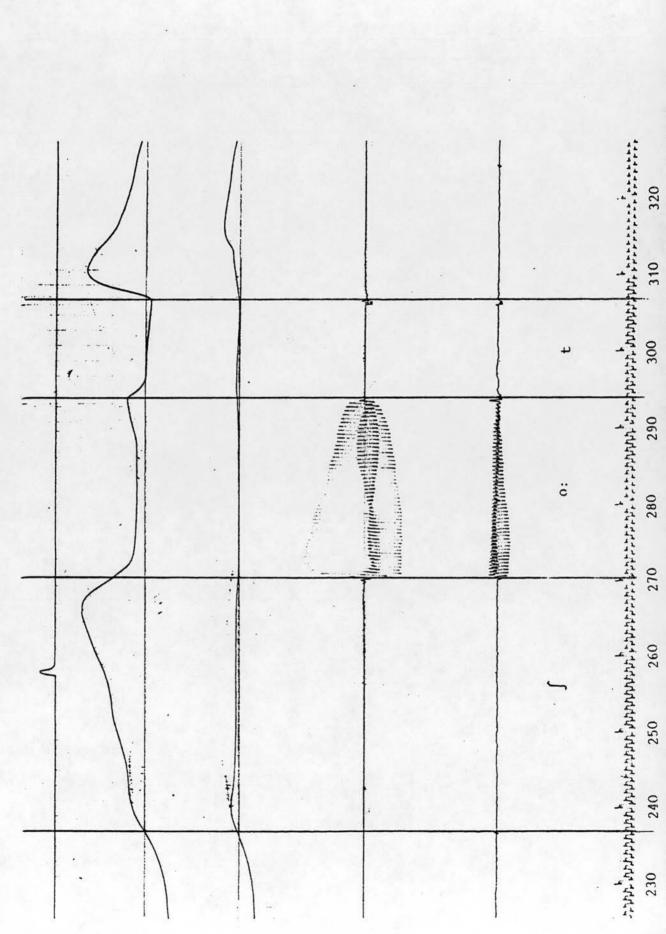


Figure 3.3.1.f

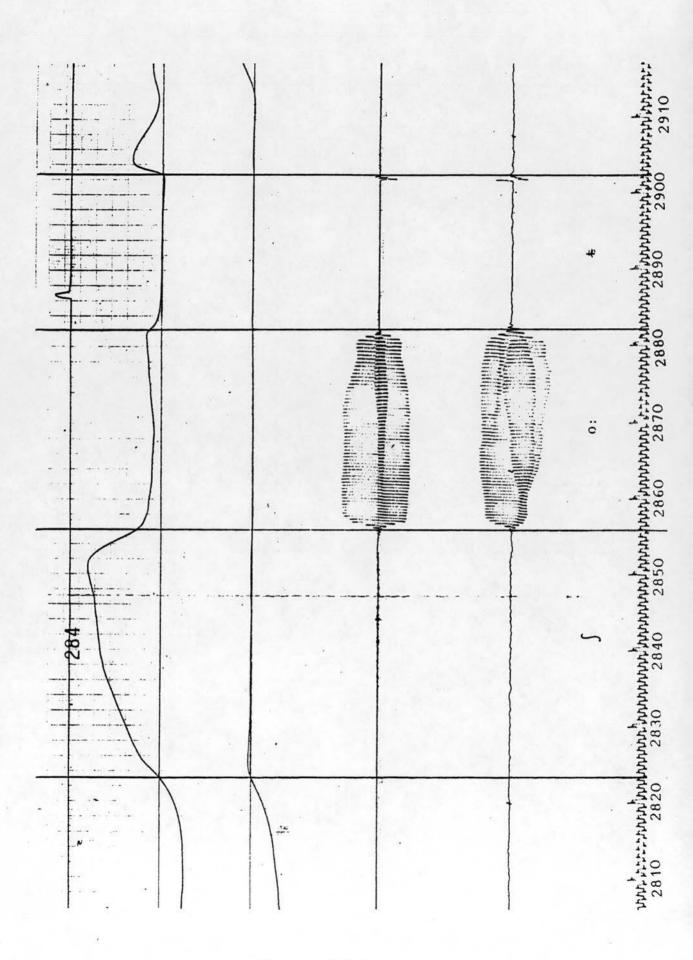


Figure 3.3.1.g

3.3.2 /ris/ & /ris/

Comparing EPG data, Figures 3.3.2.a & b (see appendix F), and the graphic representation of the data, Figures 3.3.2.c, d,e, one notices that /r/ in the emphatic context has more contacts in the alveolar region indicating a firmer lingual-palatal contact. /i/ has fewer contacts in the anterior part of the palate and shows a retracted place of articulation as contacts start on the third line instead of the second line. So it becomes a central instead of a front vowel. /e/ has a firmer lingual-palatal contact as it has more contacts in the front part of the palate, lines 1-4. But it has less contacts in the back region, lines 5-8, as a consequence of tongue lowering and retraction.

As for the airflow pattern, Figures 3.3.2.f, g, on the whole /ris/ has a lower oral airflow rate than /ris/ and longer duration. /r/ is 20 msec longer, /i/ is 10 msec longer and /s/ is 30 msec longer in duration. The larynx signal also has a higher amplitude for the emphatic word.

3.3.3 /naji:d/ & /naji:t/

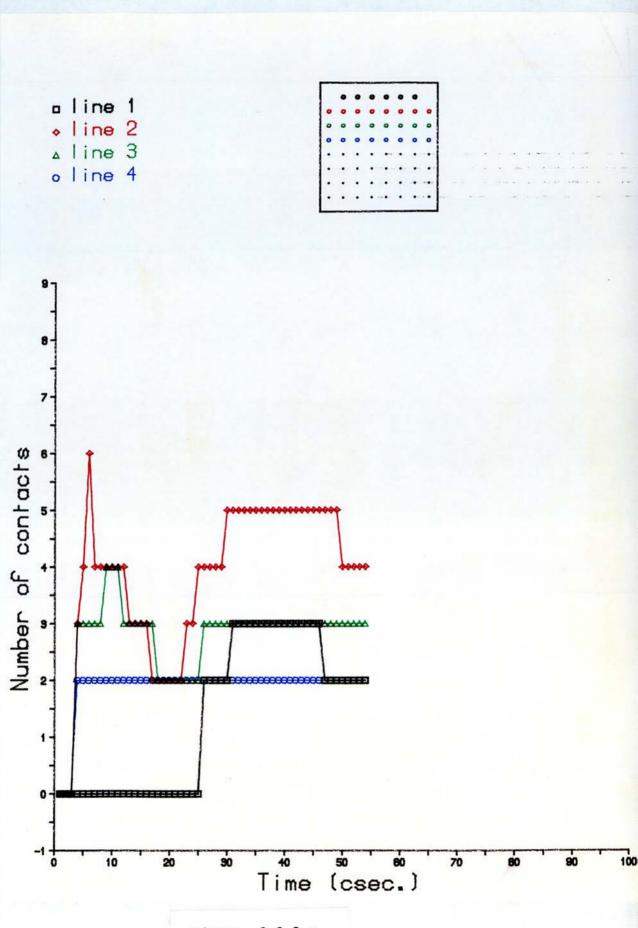
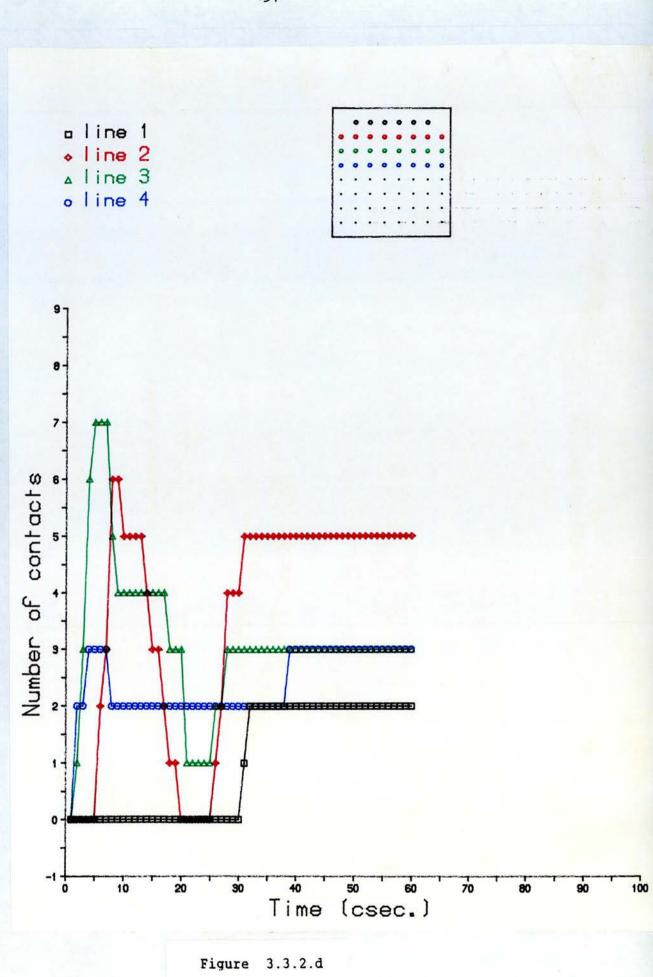


Figure 3.3.2.c

/ris/



/ris/

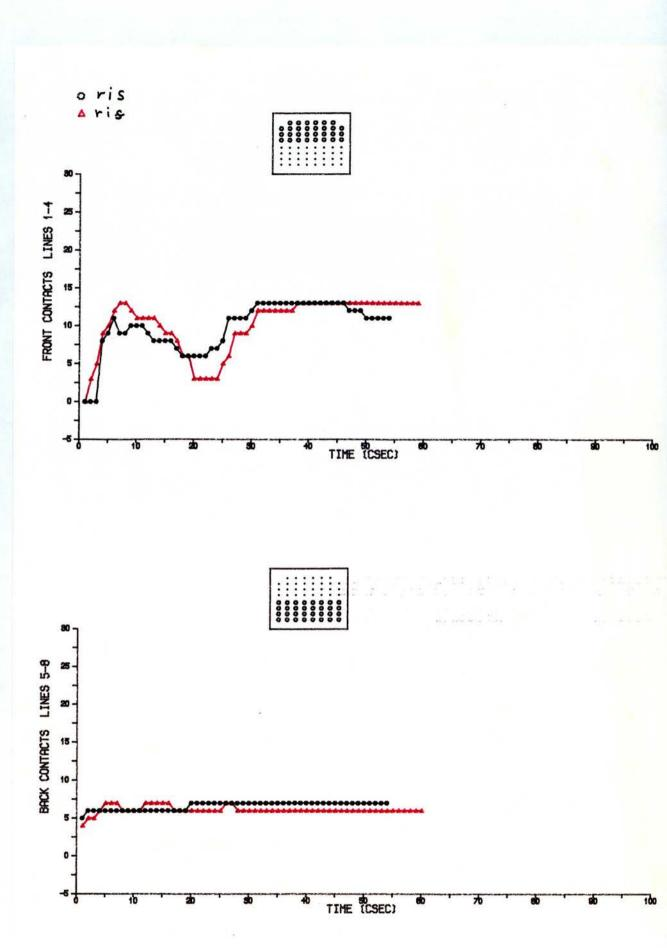
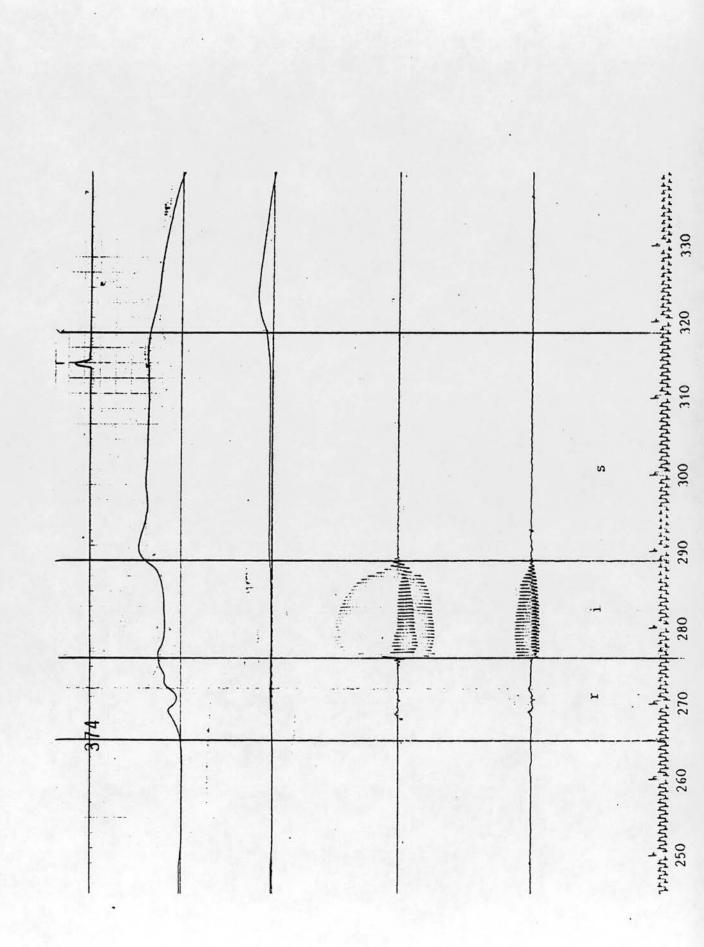


Figure 3.3.2.e



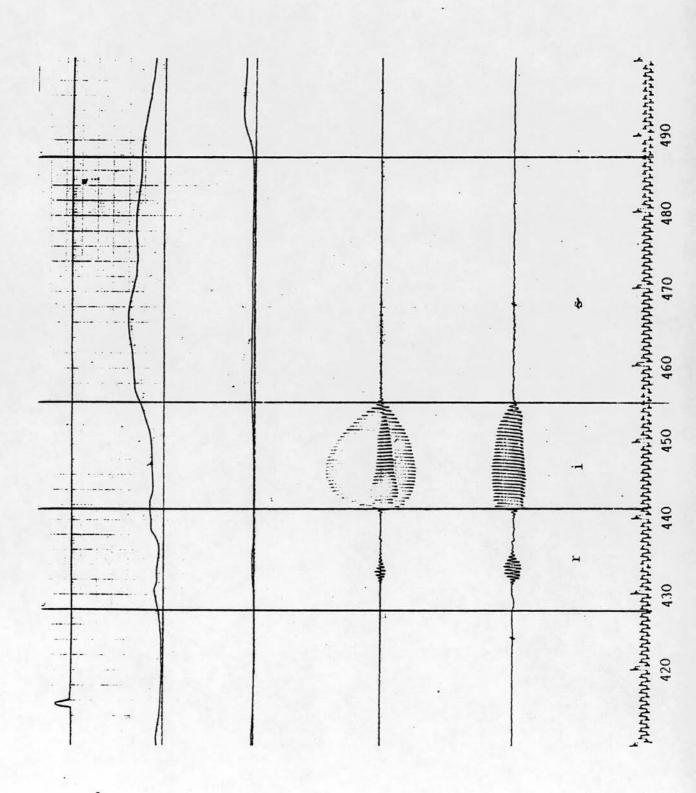


Figure 3.3.2.g

Compare EPG data Figures 3.3.3.a-b (see appendix F), and the graphic representation of the data, Figures 3.3.3.c,d,e. In the pharyngealized environment /n/ has more contacts in the anterior region of the palate as they cover the first two rows of the alveolar ridge indicating a firmer closure. And it has fewer contacts in the posterior region of the palate indicating the effect of the anticipatory pharyngealization. The vowel /a/ also shows signs of pharyngealization as it has much fewer contacts both in the front and back regions of the palate, leaving a wider central untouched area as a result of the hollowing and retraction of the tongue. / (/ exhibits fewer lingual-palatal contacts in the alveolar and palatal regions of the palate in the emphatic context. /i:/ has much fewer lingual-palatal contacts both in the anterior and posterior regions of the palate with a wider untouched central area.

/*/ has a much bigger area of contact than /d/ which results in the increase in the number of touched electrodes in the front part of the palate. But the reverse is true for the back region of the palate as /*/has less contacts than /d/ as a result of tongue backing effect.

Comparing the airflow records, Figures 3.3.3.f,g, we notice that $/na \int i:d/$ has a slightly lower airflow rate than $/na \int i:t/$. This could be due to the effect of the voiced plosive /d/, as it has been proved in the

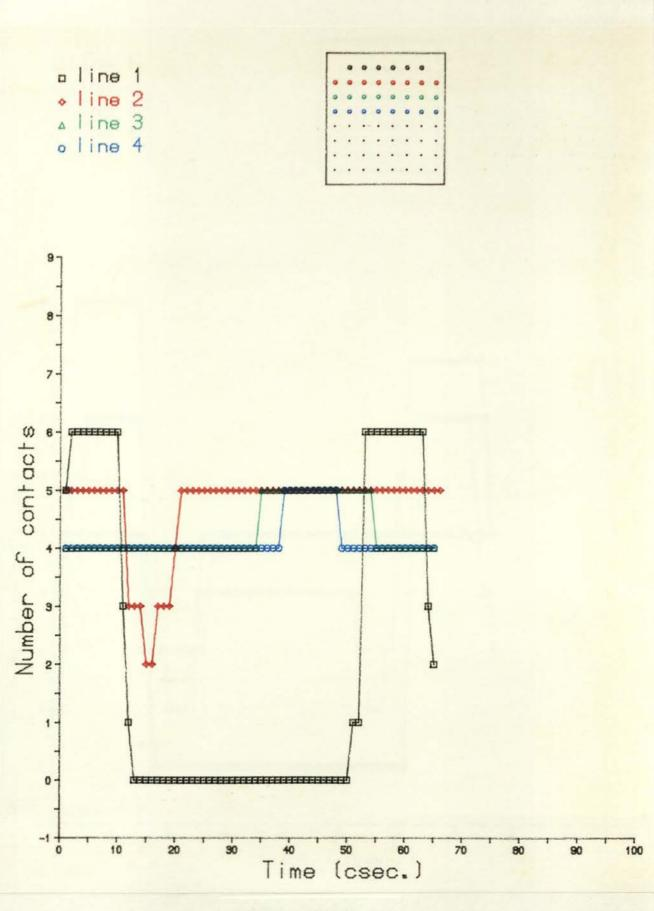


Figure 3.3.3.c

/naji:d/

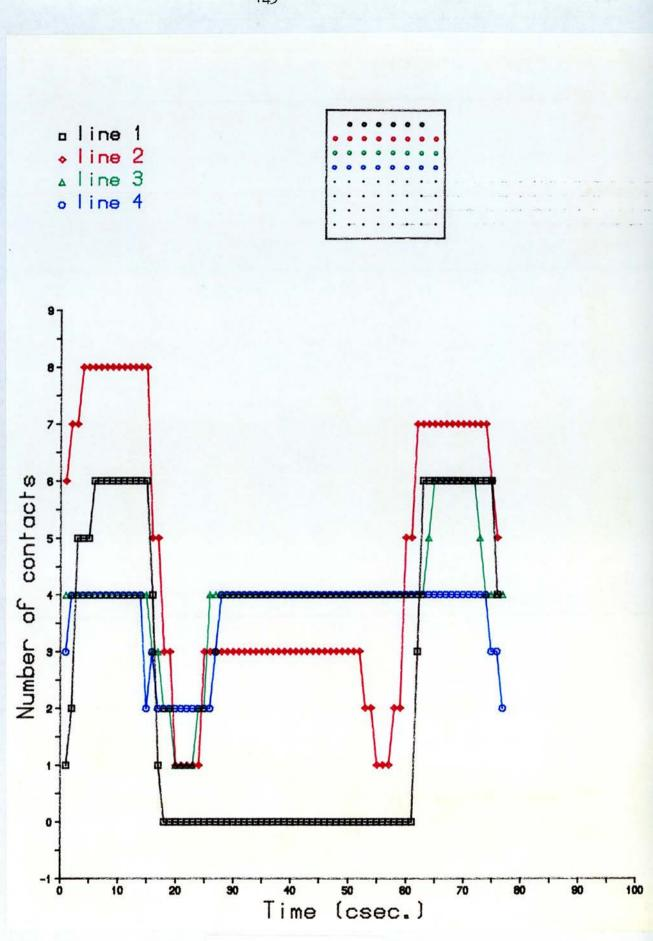


Figure 3.3.3.d

/na∫i:ŧ/

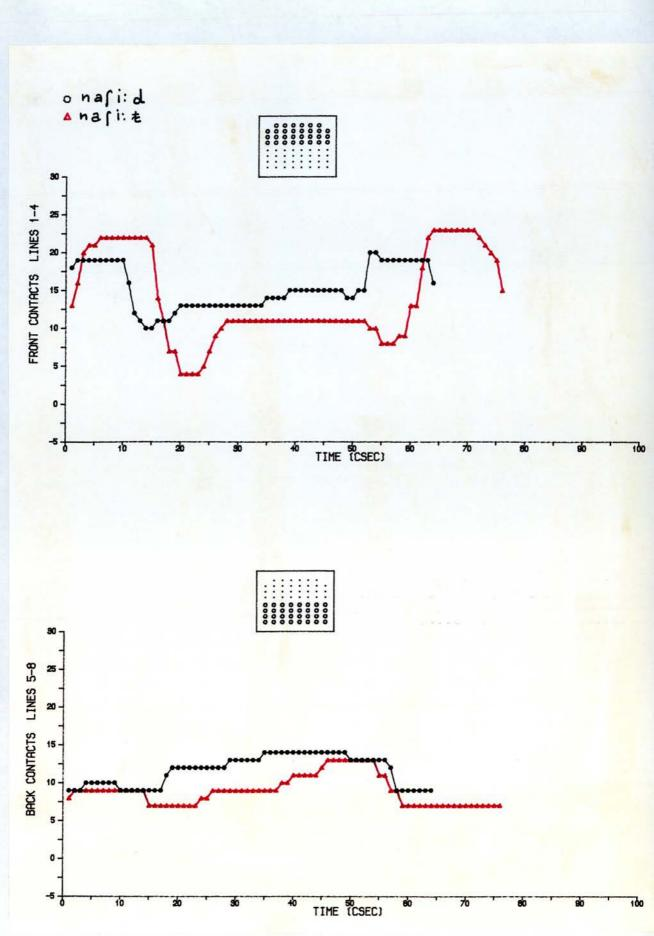


Figure 3.3.3.e

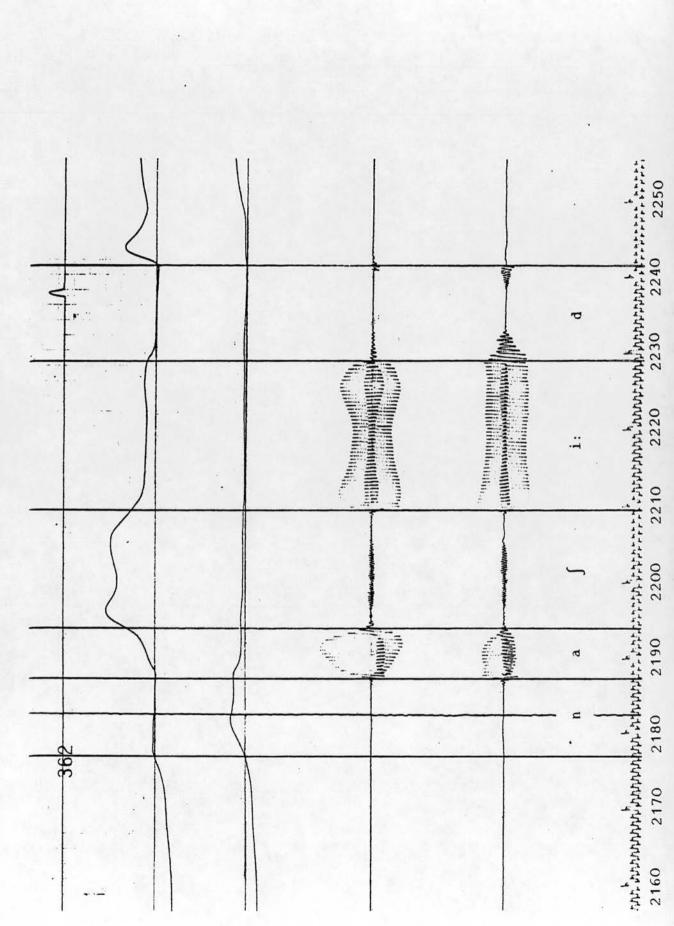


Figure 3.3.3.f

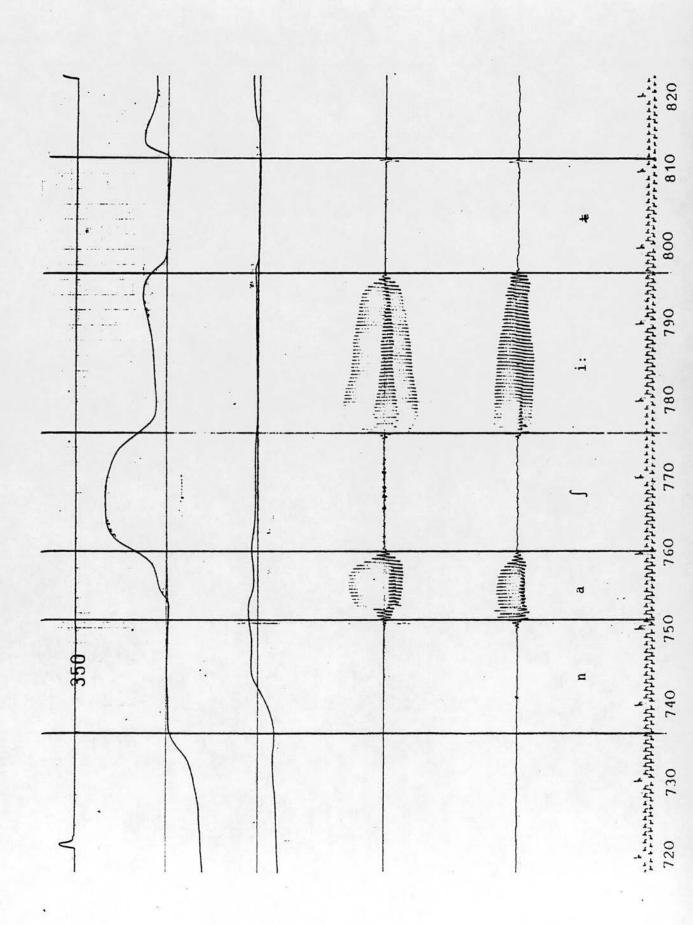
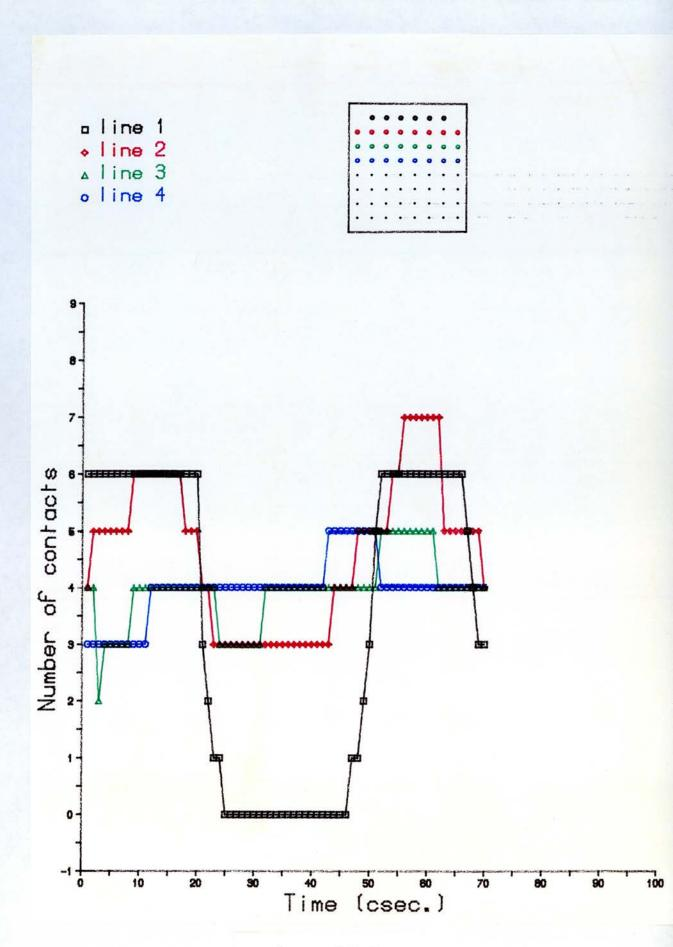


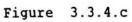
Figure 3.3.3.g

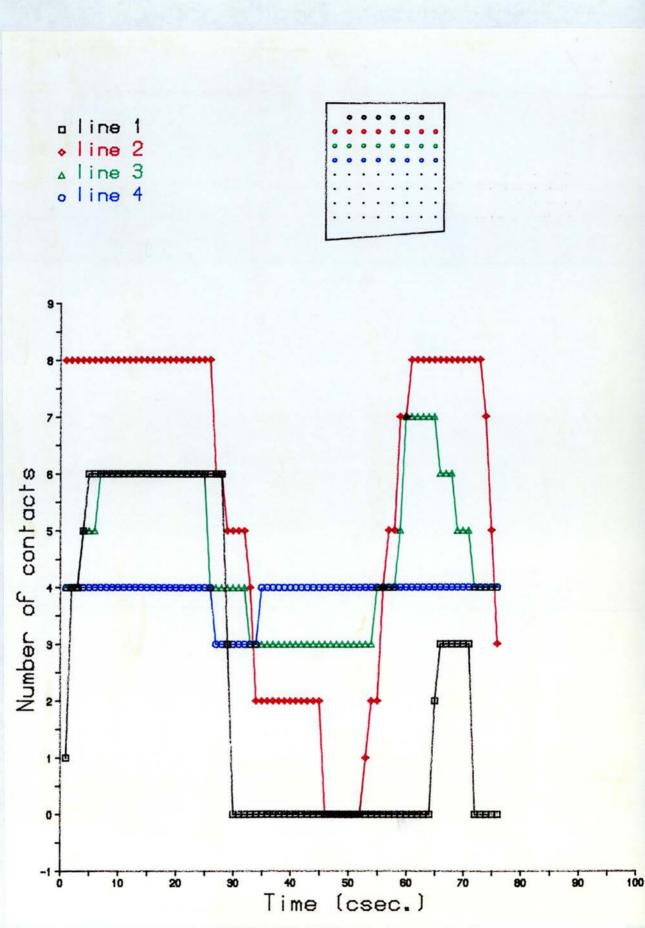
literature that voiced sounds have a lower rate of airflow. In the emphatic context /n/ has a slightly higher nasal airflow rate and is 50 msec longer in duration. /a/ has more or less the same rate of oral airflow and 20 msec longer. $/\int/$ has the same duration, but different airflow pattern . /i:/ exhibits a higher airflow rate and 20 msec longer duration. / $\frac{1}{4}$ / has a lower airflow peak at its release and about 30 msec longer than /d/.

3.3.4 /ti:n/ & /ti:n/

Comparing the EPG data for the two words, Figures 3.3.4.a,b, (see appendix F), and the graphic representation of the data, Figures 3.3.4.c,d,e, one notices that $/\pm$ / has much more contacts in the anterior part of the palate than /t/ and has fewer contacts in the posterior part of the palate. The touched area covers lines one, two and three for $/\pm$ / while it covers only line one and two for /t/. /i:/ has fewer lingual-palatal contacts in the anterior region of the palate next to $/\pm$ / indicating tongue retraction and lowering resulting in a wider central groove. /n/ has a retracted place of articulation in the emphatic context as it covers the second and the third rows while it covers the first and the second rows in the non-emphatic environment. This retraction of









/**t**i:n/

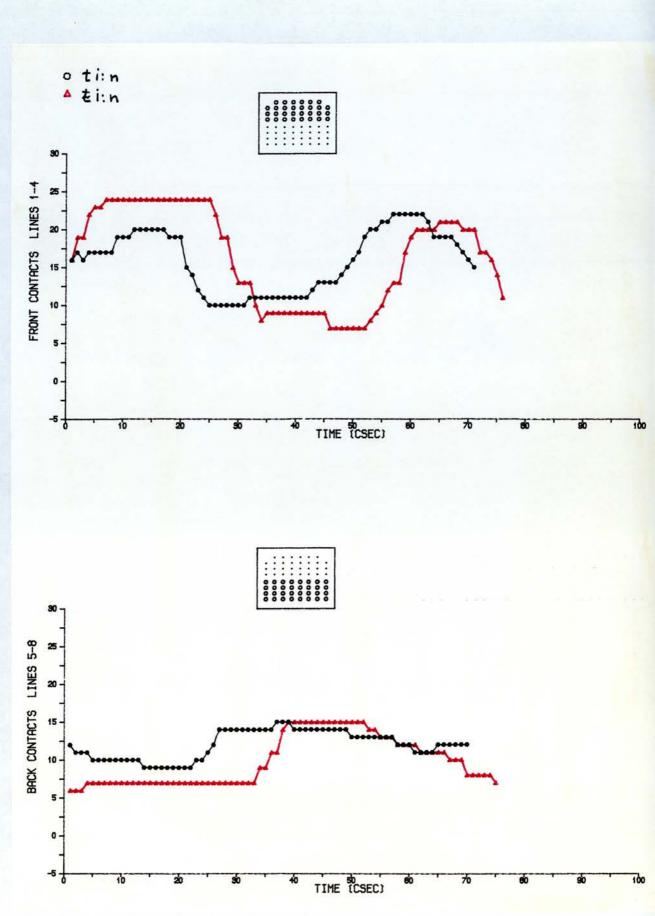
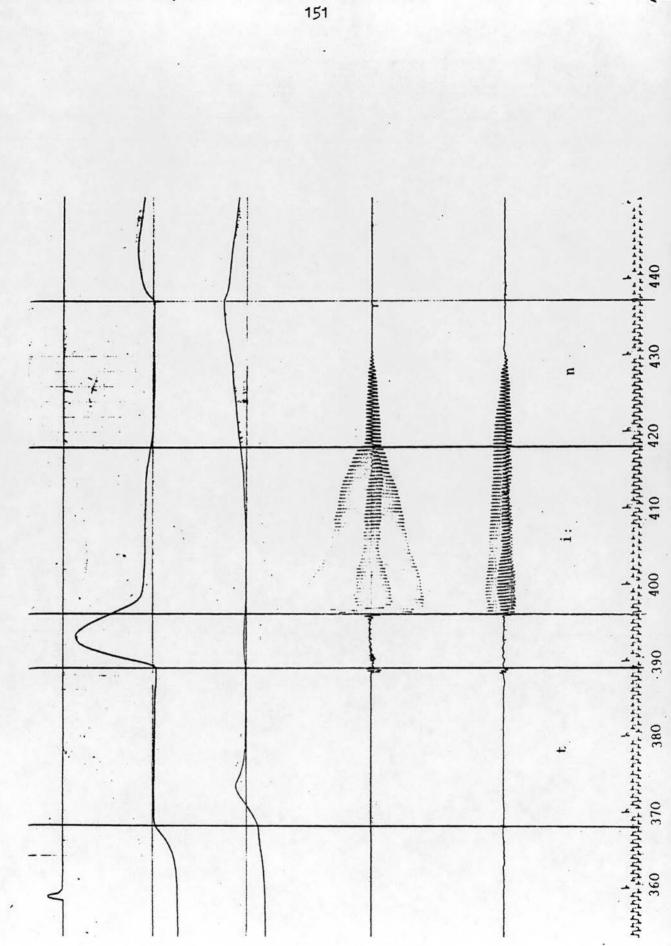


Figure 3.3.4.e



3.3.4.f Figure

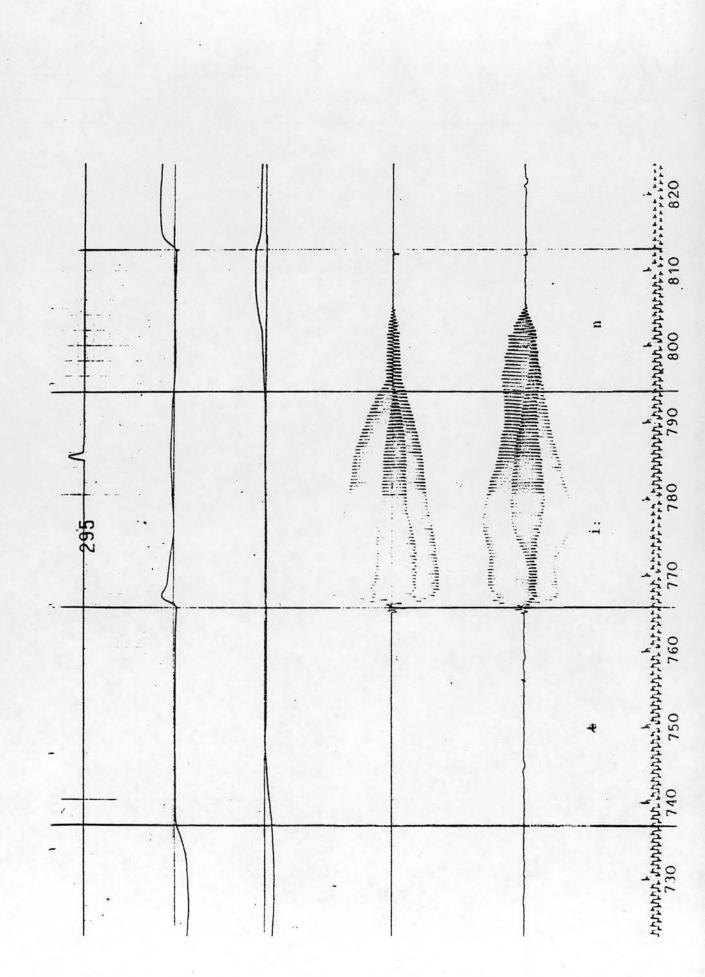


Figure 3.3.4.g

tongue tip and blade is a consequence of the rearward movement of the back of the tongue required for the production of the pharyngealized consonant $/\frac{1}{2}$. /n/ also exhibits fewer contacts in the posterior region of the palate.

Comparing the airflow records of the two words, Figures 3.3.4.f,g, one notices that the release of /te/ results in a much lower airflow rate than /t/ and a zero VOT (defined as the time between the release of complete articulatory closure or constriction and the onset of the quasi-periodic vocal folds vibration, in other words, it is the length or duration of the voiceless noise or aspiration following the release of voiceless plosives), while /t/ has a 70 msec VOT. So /te/ is an unaspirated plosive as upon its release the vocal folds start vibrating indicating the start of the following vowel /i:/. This contradicts Ahmad's (1984) findings where the results of his experiment showed a longer VOT for the emphatic plosive than the non-emphatic cognate. /#/ is also 80 msec longer in duration than /t/. /i:/ has much lower oral airflow rate and 60 msec longer in duration in the emphatic context. The nasal airlow is much lower for /n/ in the emphatic context and starts much later. While nasal airflow is anticipated in the last third of the preceding vowel /i:/ in the non-emphatic context, it does not start till after the nasal started in the emphatic context.

3.3.5 /si:n/ & /si:n/

Comparing the airflow records, Figures 3.3.5.f,g, one notices that /s/ has a slightly lower airflow rate and 10 msec longer in duration than /s/. In the emphatic context, /i:/ exhibits slightly lower airflow rate and 20 msec longer in duration. /n/ also has a slightly lower nasal airflow which is anticipated in the last third of the preceding vowel, while in the non-emphatic environment it is anticipated in the first third of the preceding vowel. /n/ is also 30 msec longer in the emphatic context.

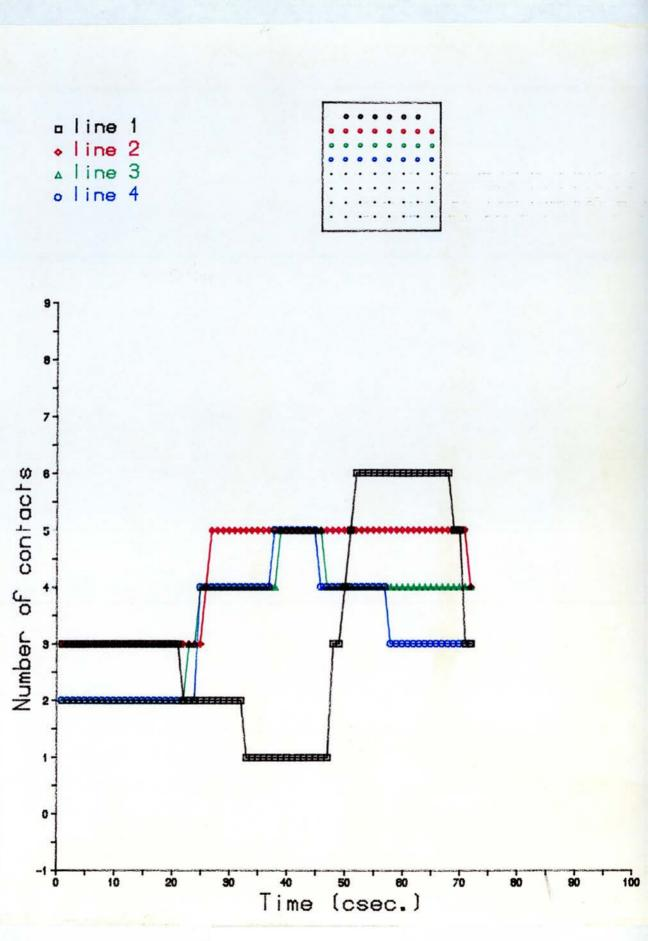
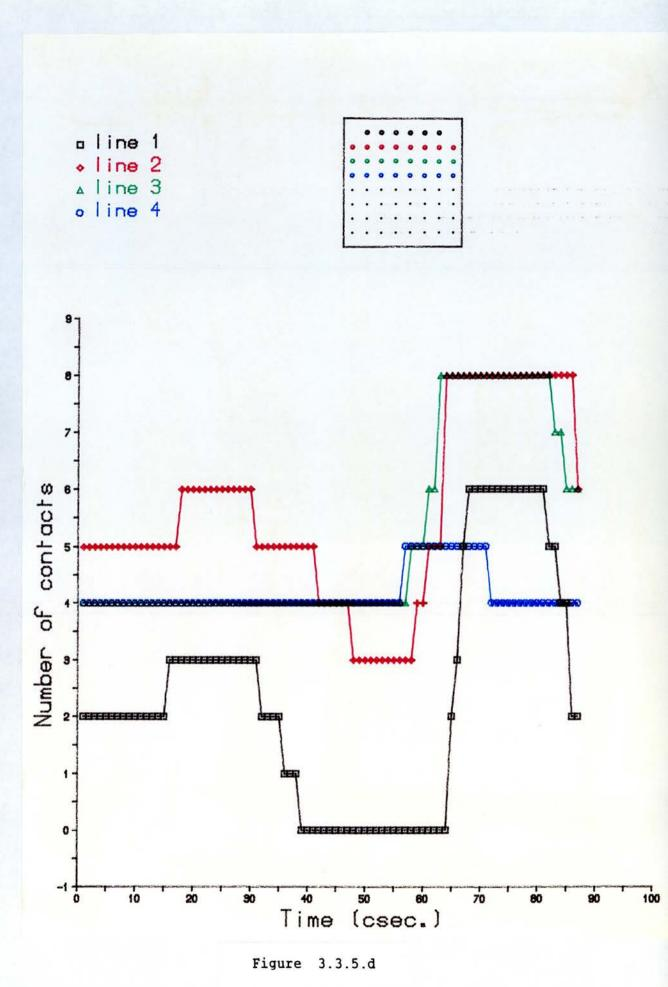


Figure 3.3.5.c

/si:n/





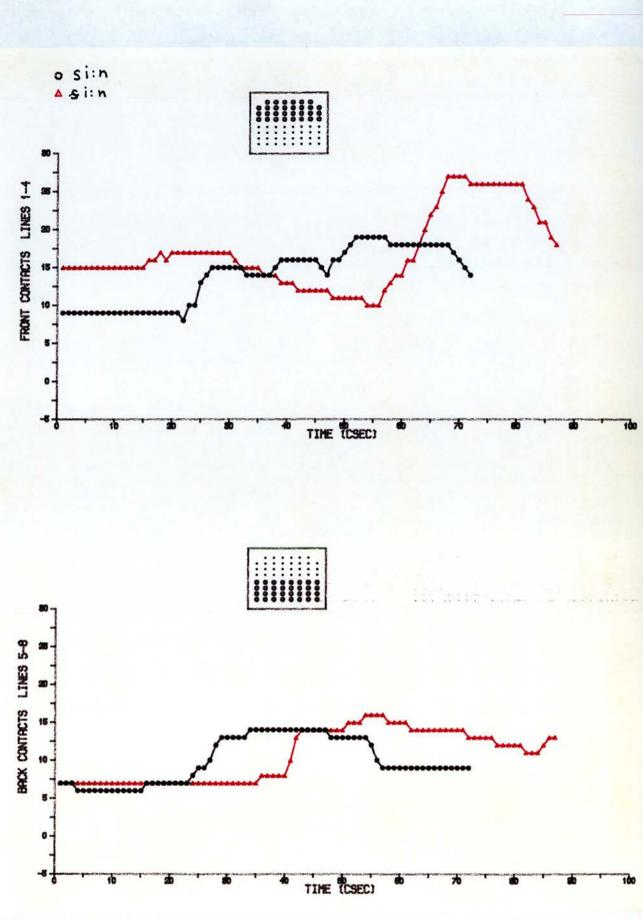


Figure 3.3.5.e

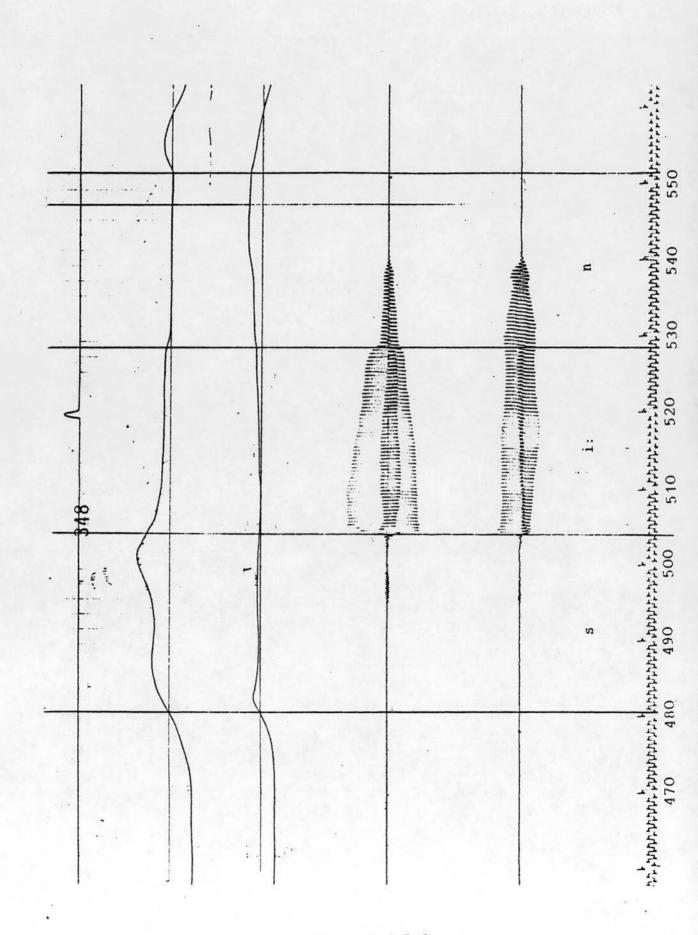


Figure 3.3.5.f

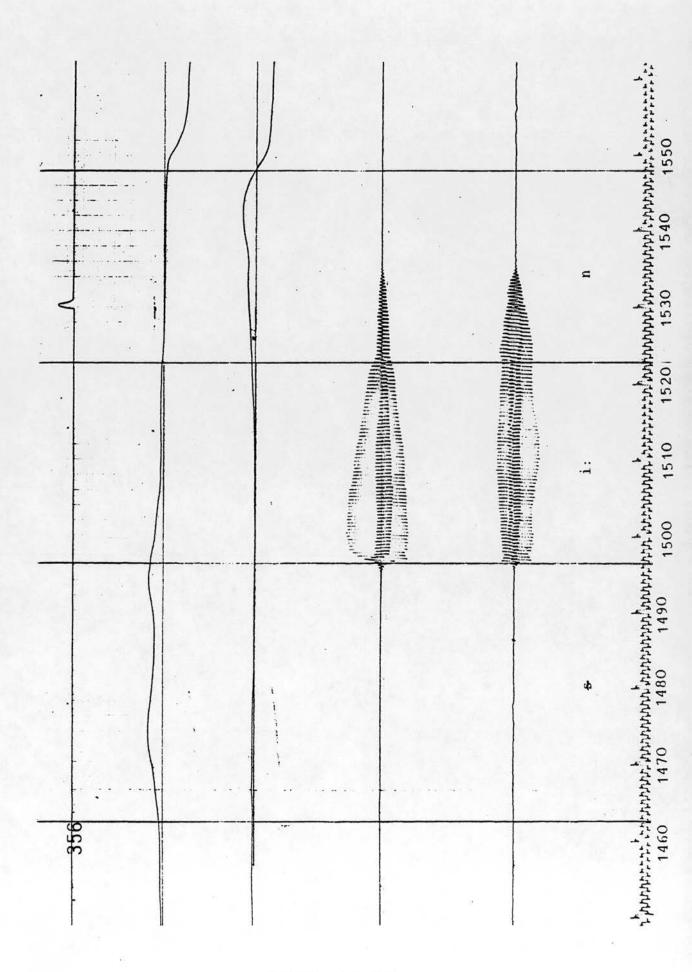
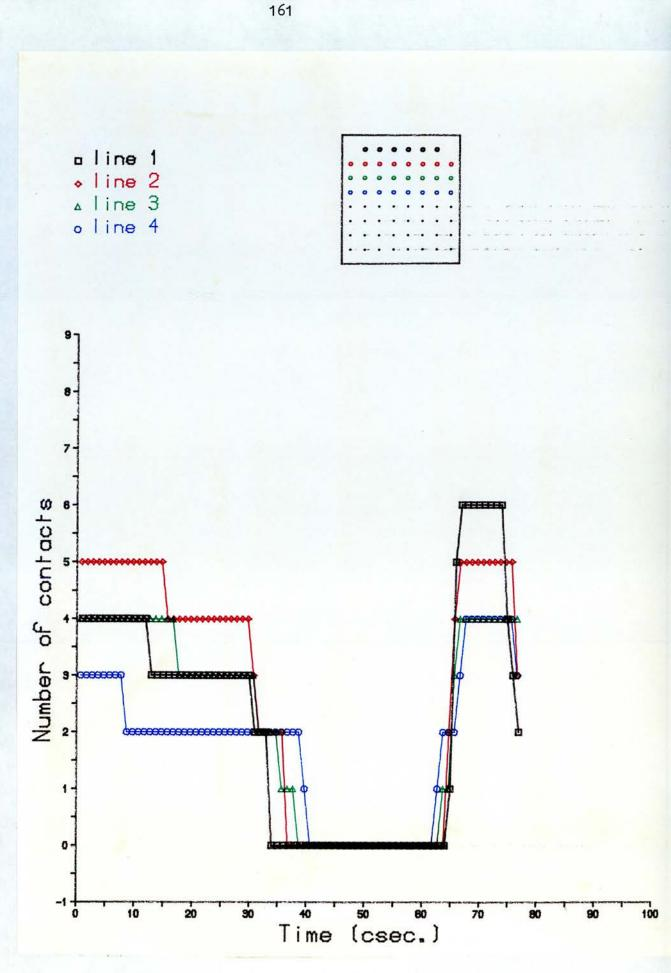


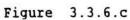
Figure 3.3.5.g

3.3.6 /sa:d/ & /sa:d/

Comparing EPG data for this pair, Figures 3.3.6.a,b (see appendix F), and the graphic representation of the data, Figures 3.3.6.c,d,e, we notice that /e/ starts with having less contacts in the front part of the palate than /s/, but gradually the number of contacts increases for /e/ and decreases for /s/. As for the back region, lines 5-8, /e/ has fewer contacts than /s/ all the way through. /a:/ being an open back vowel has zero-contacts in the anterior region of the palate, lines 1-4, in both words. But it has fewer contacts in the posterior part, lines 5-8, in the emphatic context. /d/ has a firmer lingual-palatal contact in the alveolar region as it has more contacts in rows 1-4; but it has fewer contacts in the palatal region, rows 5-8, revealing the effect of pharyngealization.

Comparing airflow traces, Figures 3.3.6.f,g, we observe that /s/ has slightly lower airflow rate and 20 msec shorter in duration than /s/ which is contrary to our expectation. In the emphatic context, /a:/ has a slightly lower airflow and 10 msec longer in duration. /d/ has a lower airflow peak at its release and 20 msec longer in duration. Another thing we notice is that the accelerometer signal has a higher amplitude in the emphatic word than non-emphatic cognate.





/sa:d/

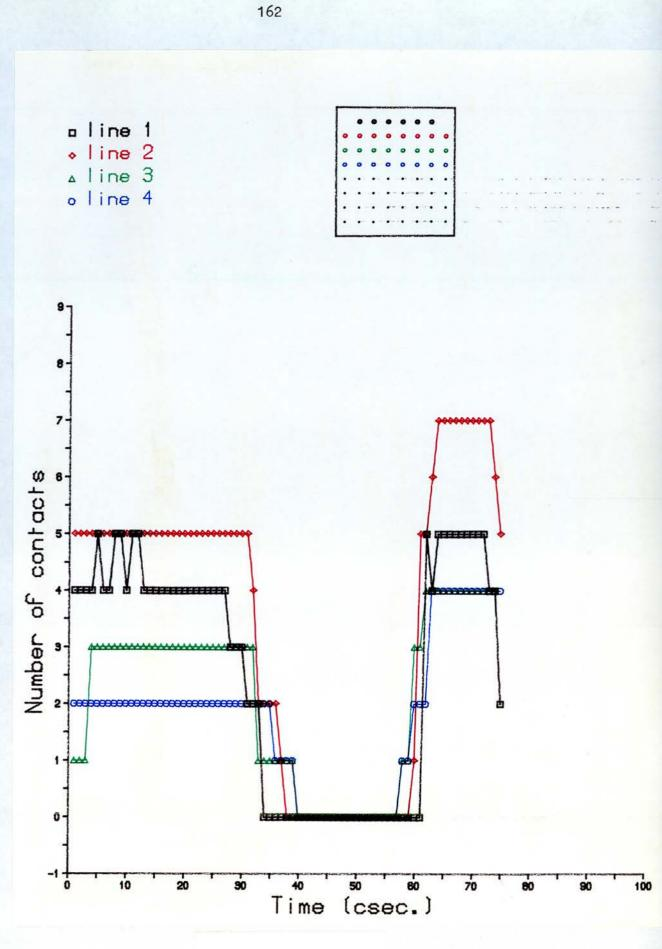


Figure 3.3.6.d

/ea:d/

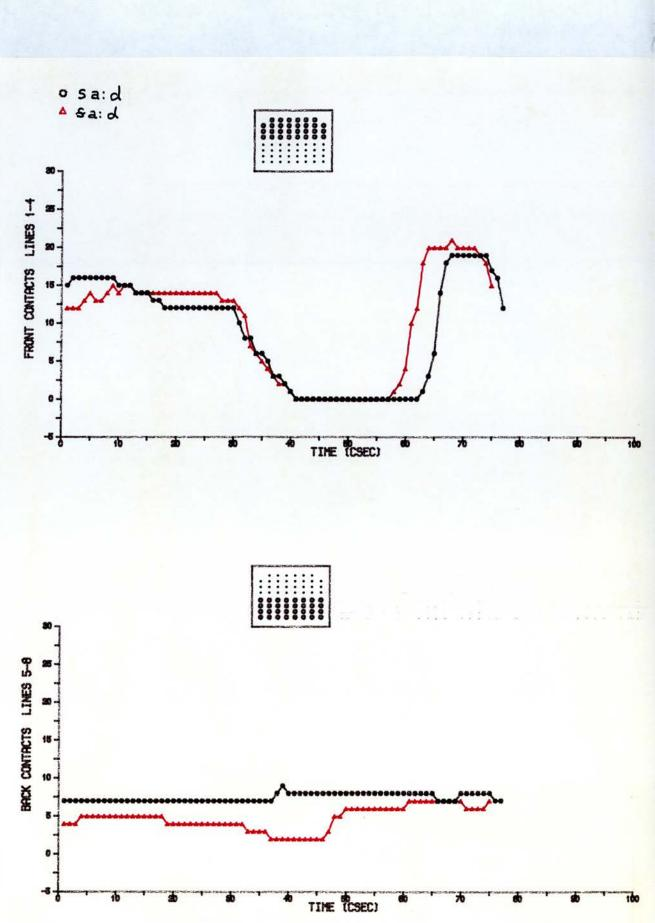


Figure 3.3.6.e

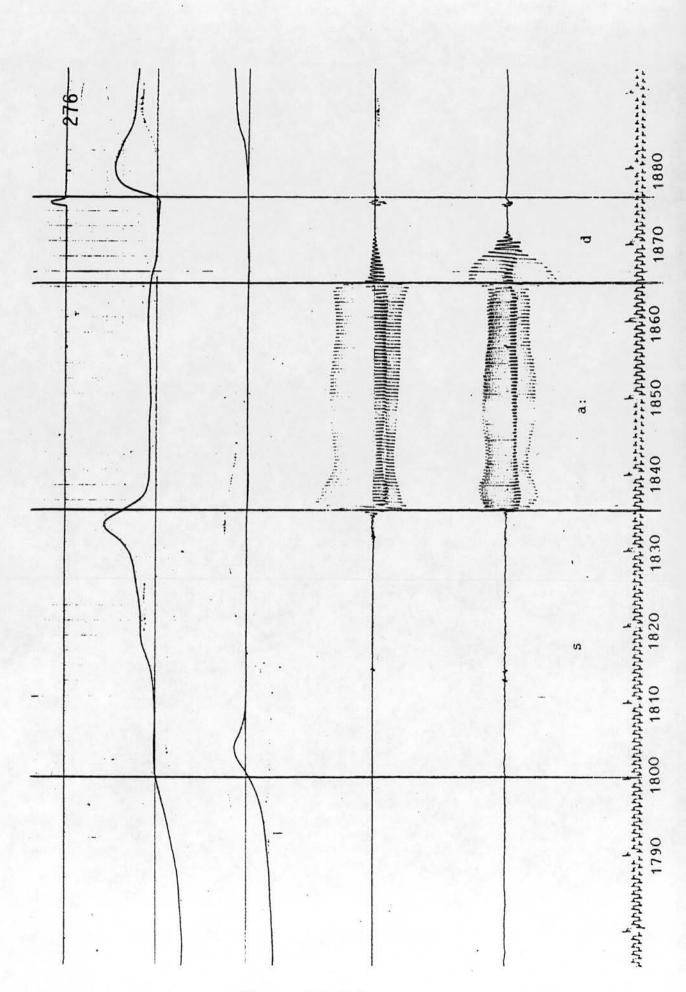


Figure 3.3.6.f

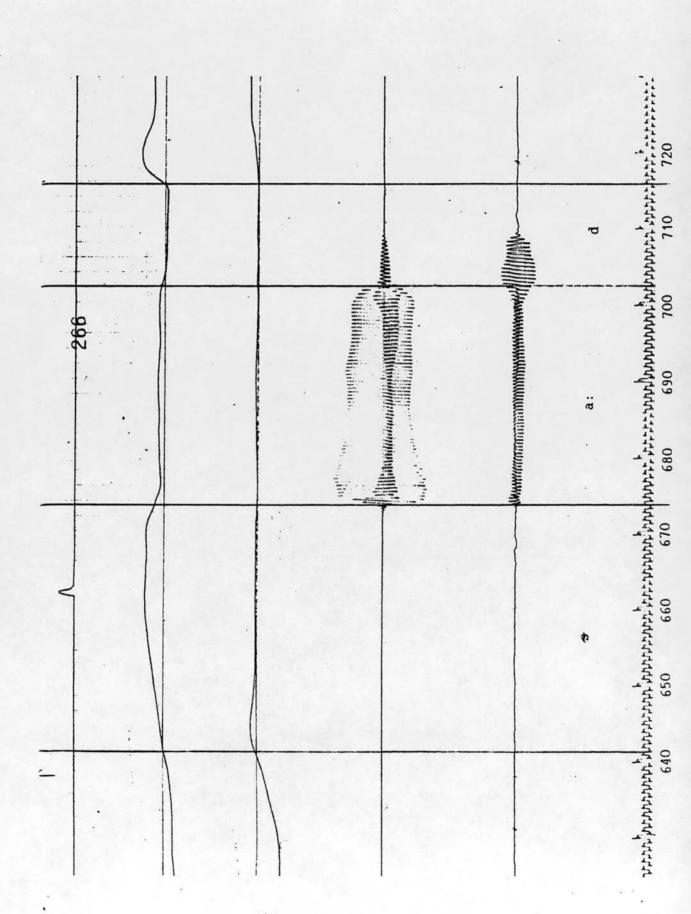


Figure 3.3.6.g

3.3.7 /sid/ & /sid/

Comparing the EPG data, Figures 3.3.7.a,b (see appendix F), and the graphic representation of the data, Figures 3.3.7.c,d,e, we notice that /s/ has more contacts in the first four rows of the palate, indicating a firmer lingual-palatal contact in the alveolar region. But it has fewer contacts in the palatal region, indicating pharyngealization. /i/ is also pharyngealized as it is retracted to line two and shows fewer contacts in the posterior region of the palate. /d/ exhibits a firmer lingual-palatal constriction in the alveolar region, as it has a bigger number of touched electrodes; while it has fewer number of touched electrodes in the palatal region.

The airflow records for the two words, Figures 3.3.7.f,g, reveal that /s/ has a different airflow pattern than /s/. It does not have the two-humps shape characteristic of the voiceless fricative. /s/ also is 20 msec longer in duration. In the emphatic context, /i/ starts with a lower airflow rate and is 20 msec longer. /d/ is also 20 msec longer in duration.

3.3.8 /tal/ & /tal/

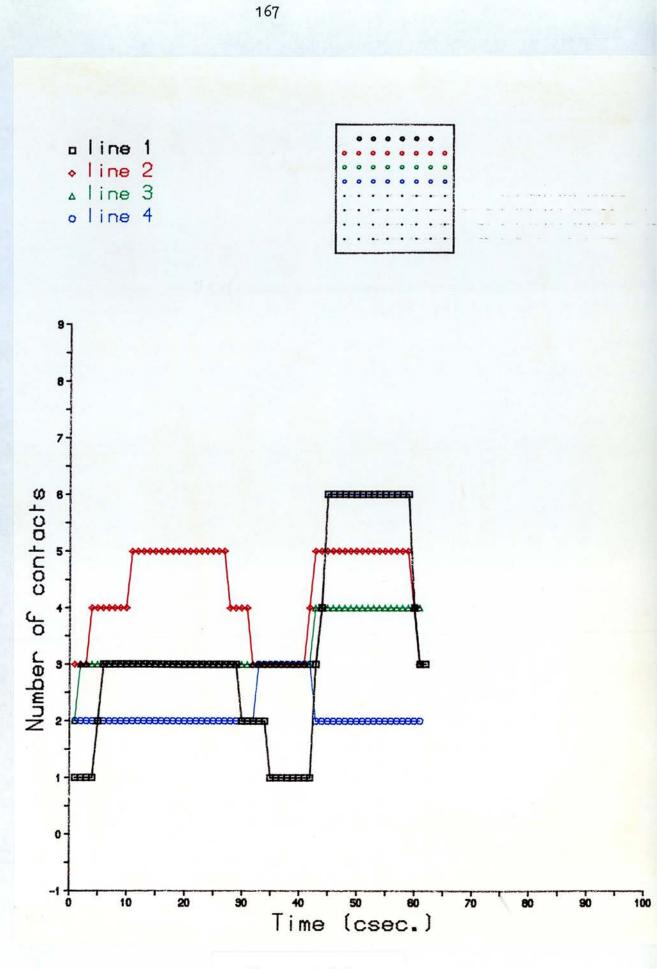


Figure 3.3.7.c

/sid/

÷.1

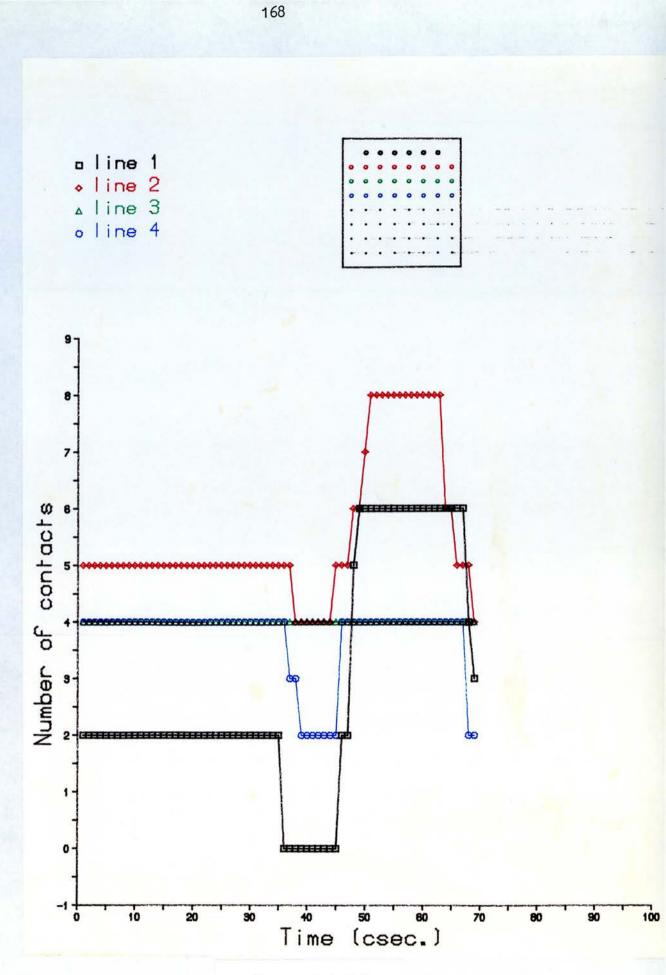


Figure 3.3.7.d

/sid/

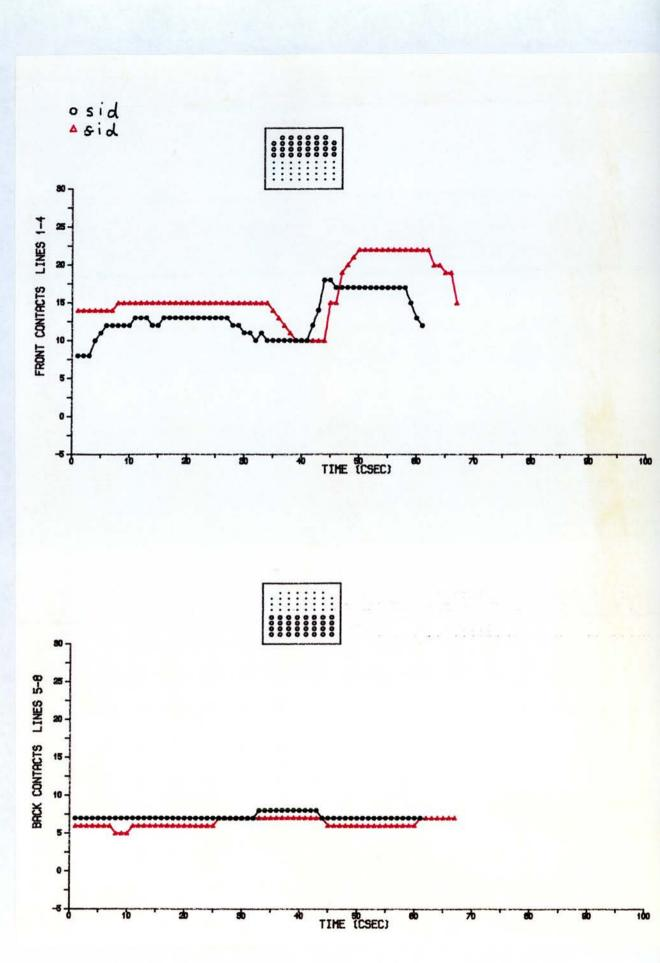


Figure 3.3.7.e

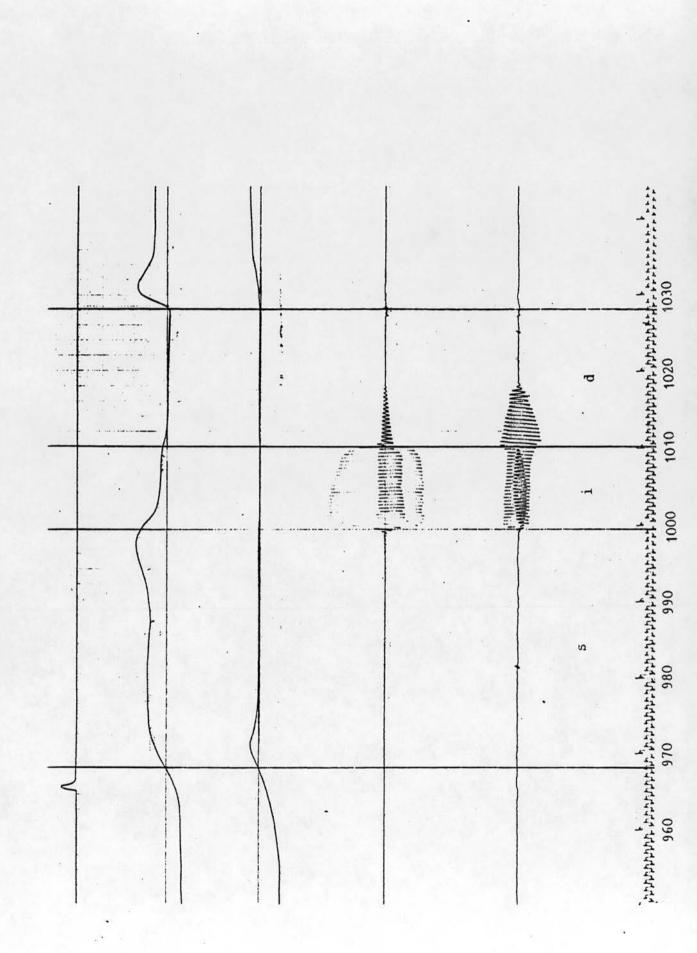


Figure 3.3.7.f

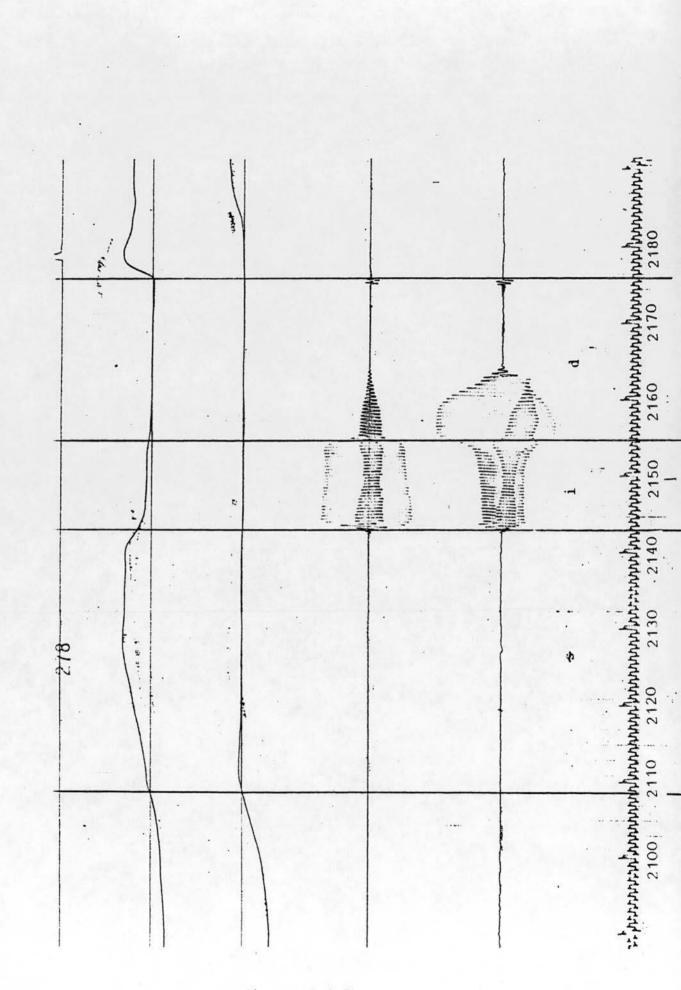


Figure 3.3.7.g

Comparing the EPG data, Figures 3.3.8.a,b (see appendix F), and the graphic representation of the data, Figures 3.3.8.c,d,e, we observe that /te/ has a much larger area of contact covering almost the whole alveolar region. But it has more or less the same number of contacts as /t/ in the palatal region of the palate. /a/ in both words has zero-contacts in the alveolar region, but it has much fewer contacts in the palatal region in the emphatic context, indicating pharangealization. /l/ is retracted in the pharyngealized context, as the lingual-palatal contacts covers the second and third lines of the alveolar region, while it covers the first and second lines in the non-pharyngealized environment. Also we notice that /l/ exhibits zero contacts in the posterior lines 5-8, indicating tongue hollowing and retraction.

The airflow records in Figures 3.3.8.f,g show that $/\frac{1}{4}$ has zero VOT, while /t has 50 msec VOT. $/\frac{1}{4}$ also has a lower airflow peak at its release and almost double the length of /t. In the emphatic context, /a/ has a lower oral airflow rate and is about 10 msec longer; /1/ exhibits a lower airflow rate too and is 20 msec longer in duration.

3.3.9 /sa:matla/ & /sa:matla/

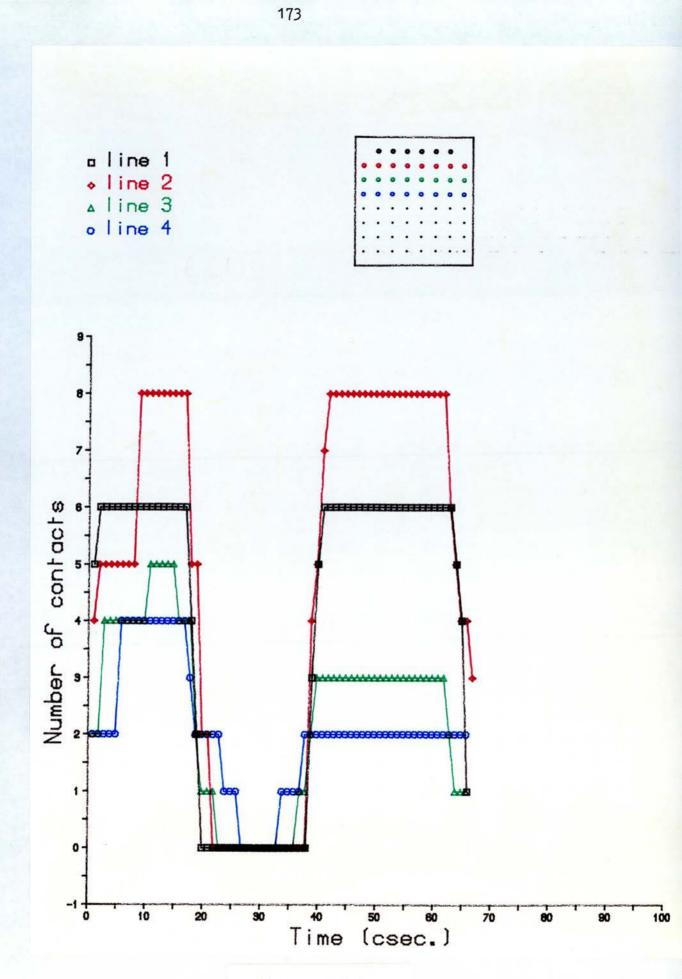
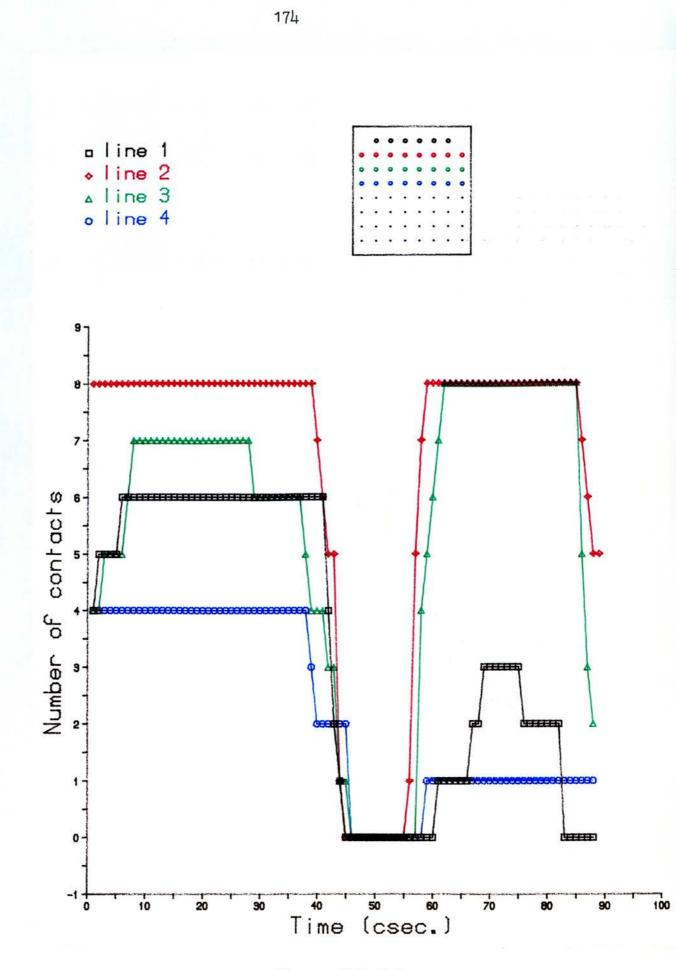
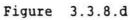


Figure 3.3.8.c





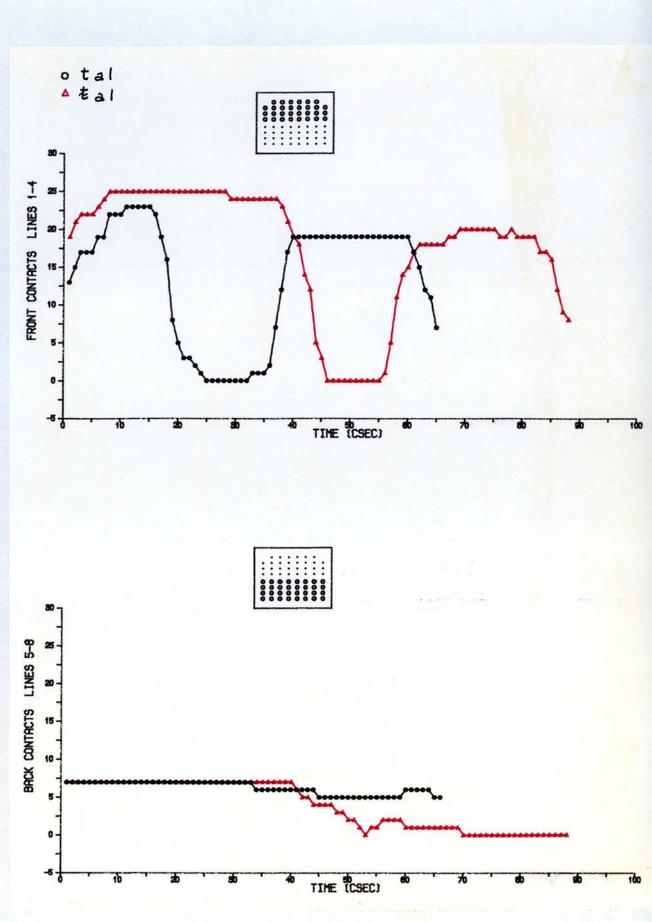


Figure 3.3.8.e

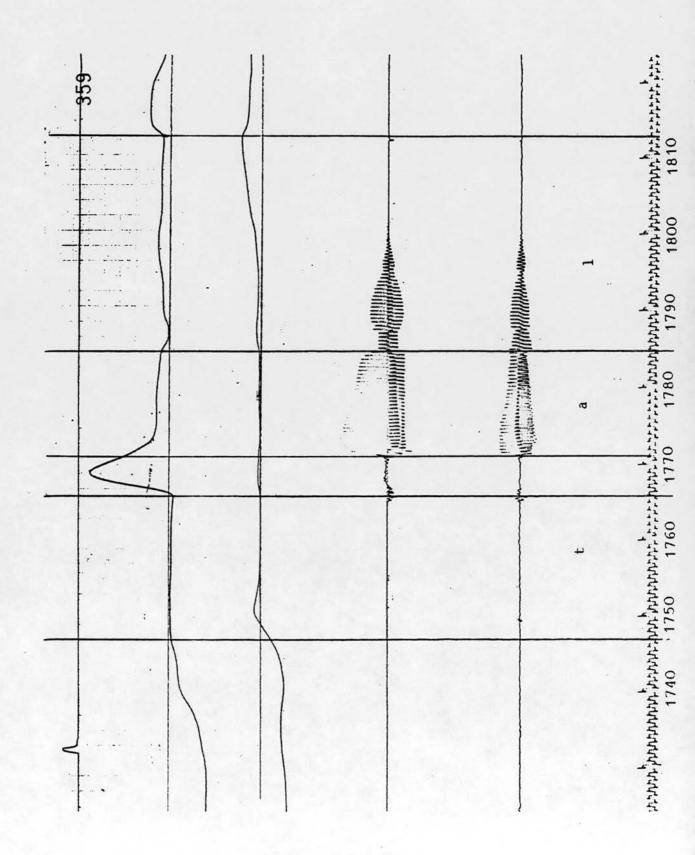


Figure 3.3.8.f

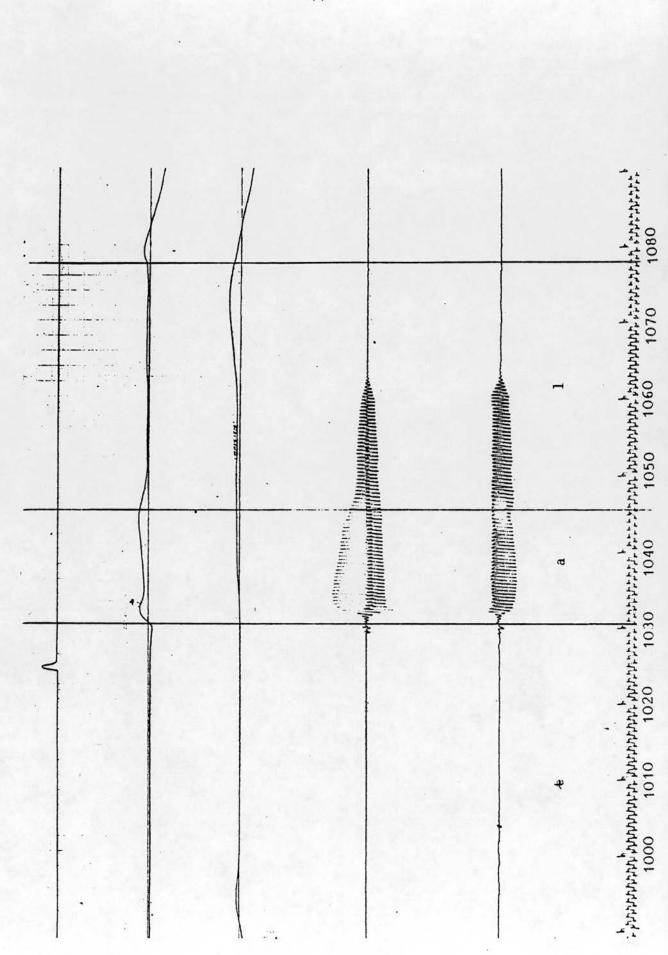
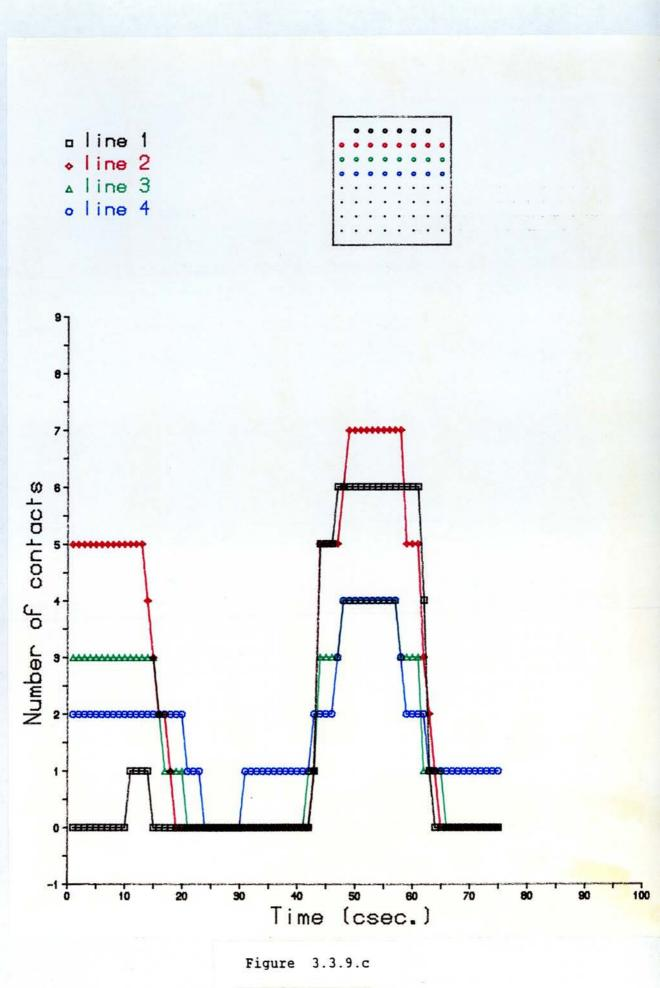


Figure 3.3.8.g



/sa:matla/

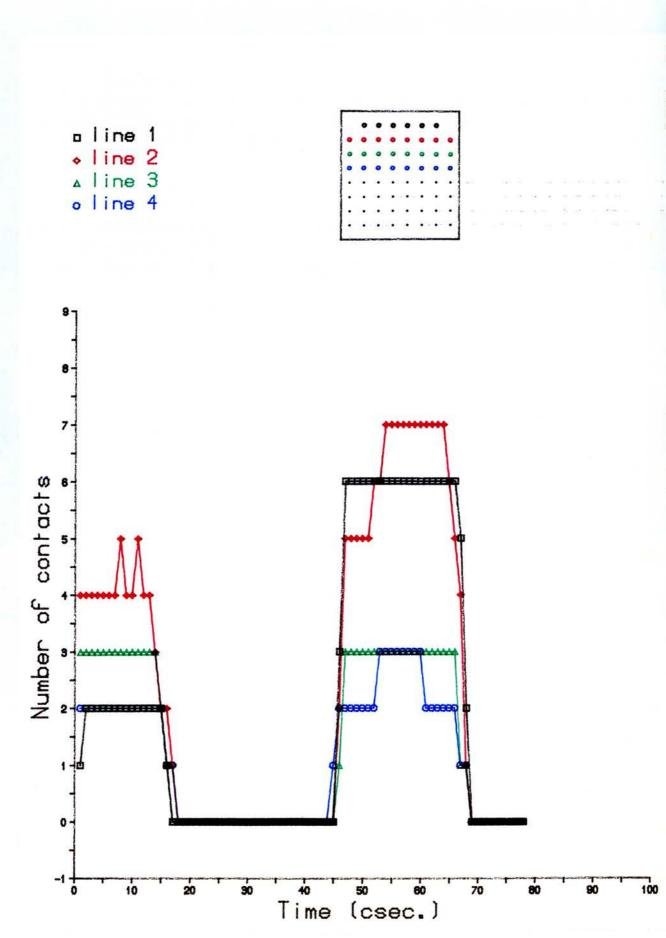


Figure 3.3.9.d

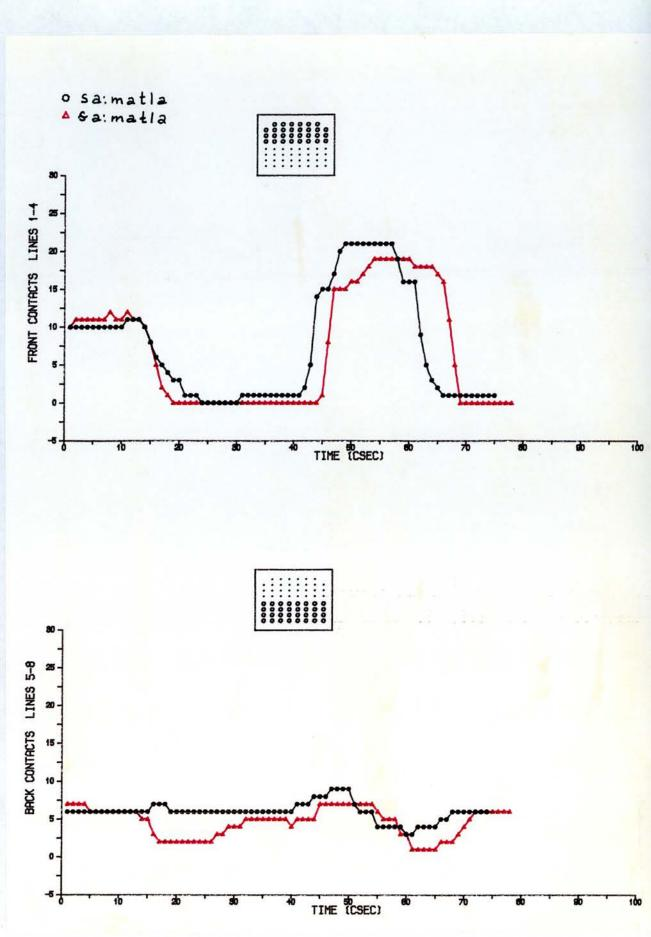


Figure 3.3.9.e

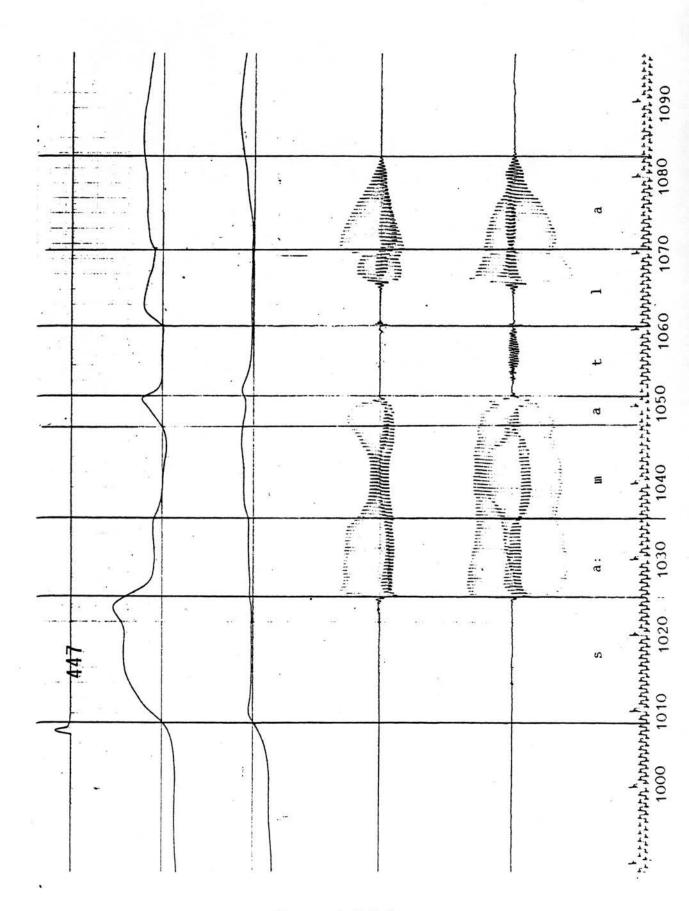


Figure 3.3.9.f

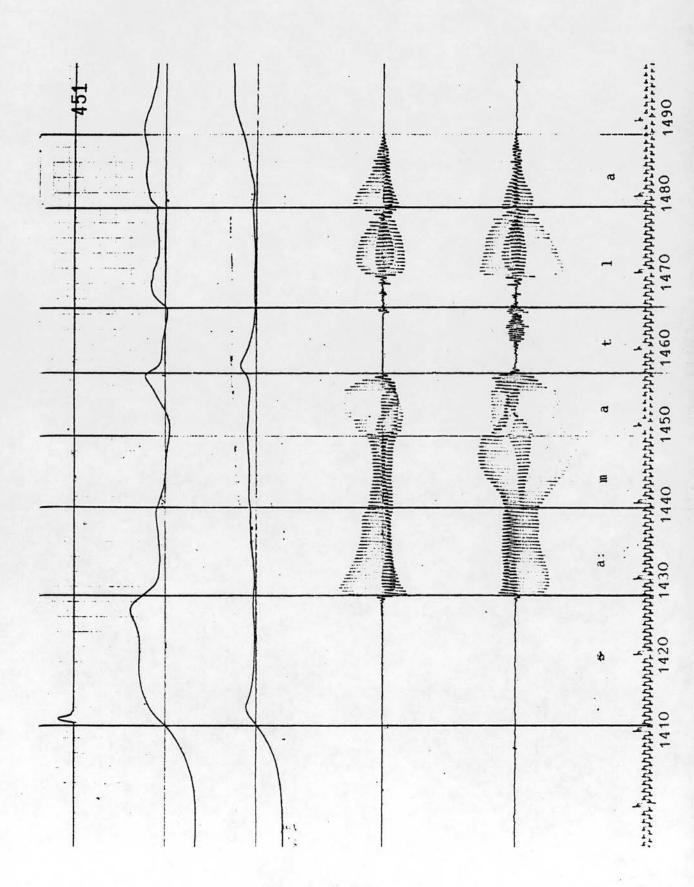


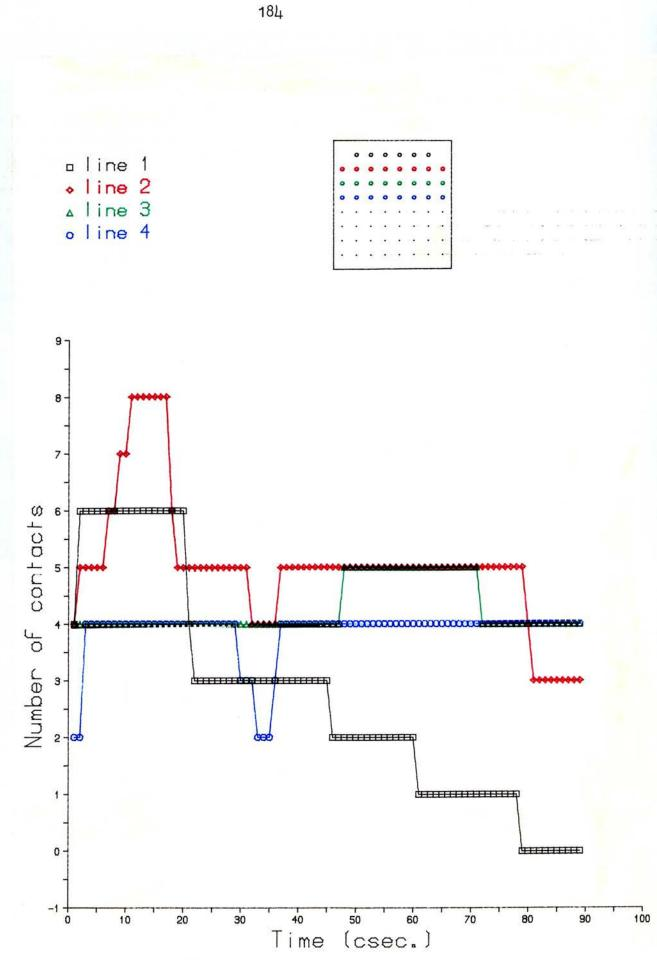
Figure 3.3.9.g

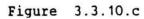
The EPG data, Figures 3.3.9.a,b (see appendix F), and the graphic representation of the data, Figures 3.3.9.c,d,e, for the two words show that $/\sigma/$ has more contacts in the alveolar region indication a firmer constriction; but contrary to our expectation, /s/ is more retracted than $/\sigma/$. In the emphatic environment /a/ has fewer contacts in the back region of the palate, /m/ has fewer touched electrodes both in the alveolar and palatal regions, /t/and /l/ exhibit less contacts in the front and back regions of the palate, and /a/ has zero contacts in the alveolar region.

Figures 3.3.9.f,g show that there are no major differences in the airflow pattern for the two words; but they exhibit differences in duration. In the emphatic context, /s/ is about 10 msec longer, /a/ is 20 msec longer /m/ is 30 msec shorter, /a/ is 40 msec longer, /1/is 30 msec longer and /a/ 20 msec shorter.

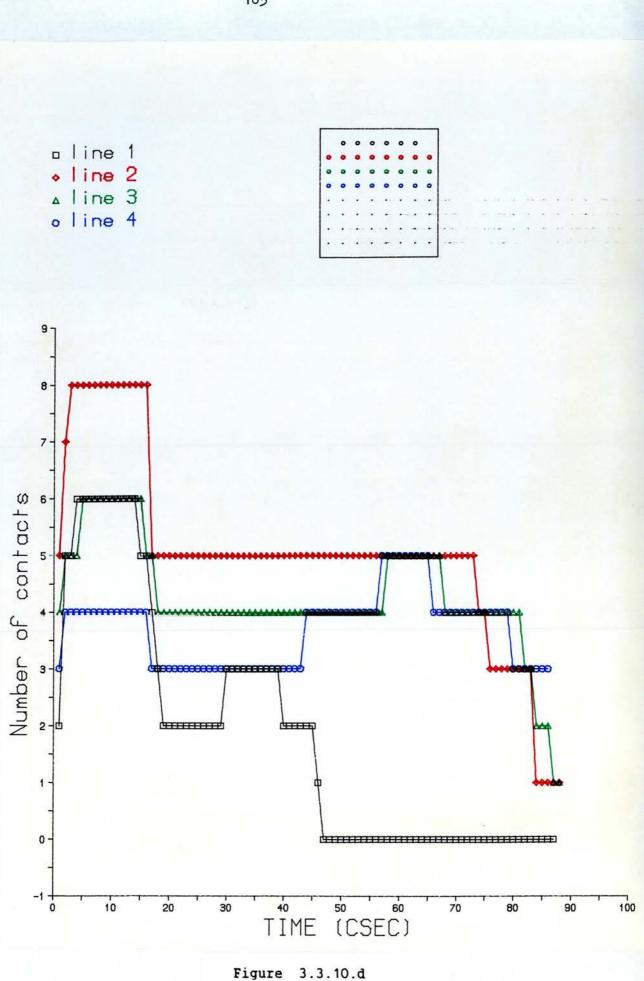
3.3.10 /nisi:b/ & /nisi:b/

The EPG data in Figures 3.3.10.a,b (see appendix F) and the graphic representation of the data in Figures 3.3.10.c,d,e show that in the emphatic context, /n/ has a much more retracted place of articulation as the main area of constriction is on the third row while it is on the first row in the non-emphatic context. It also has





/nisi:b/



/nisi:b/

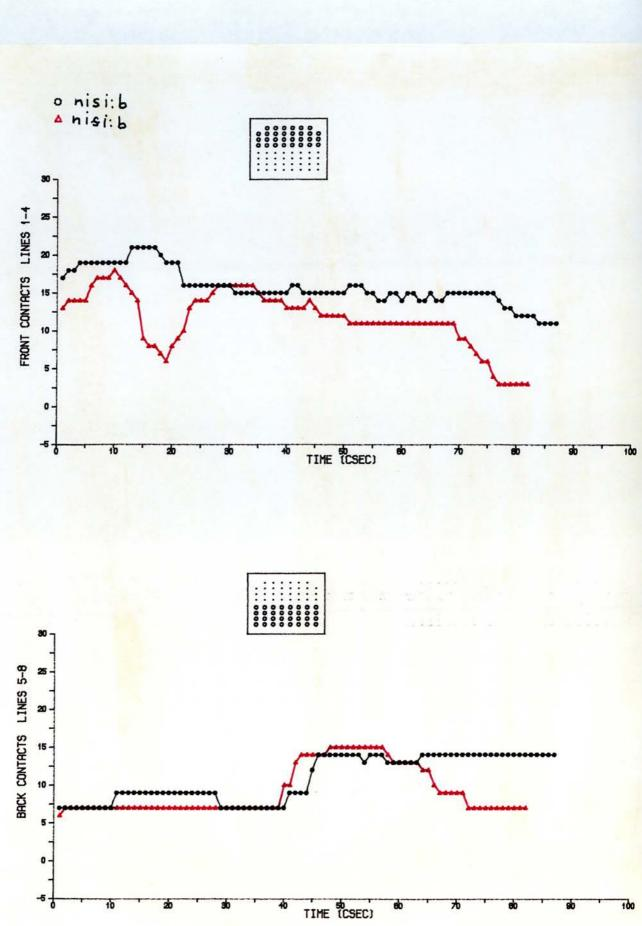


Figure 3.3.10.e

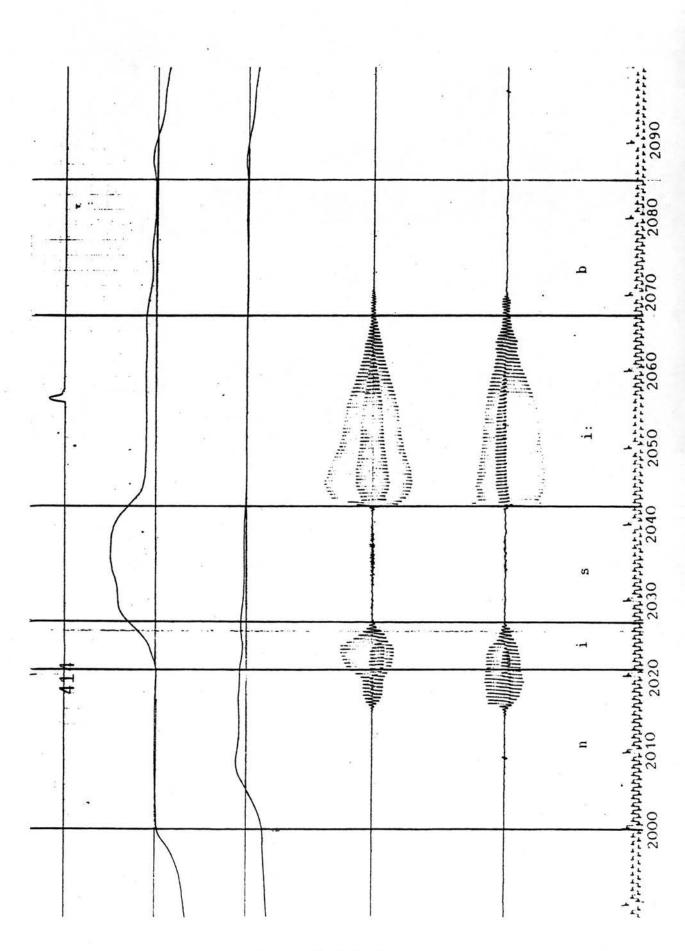


Figure 3.3.10.f

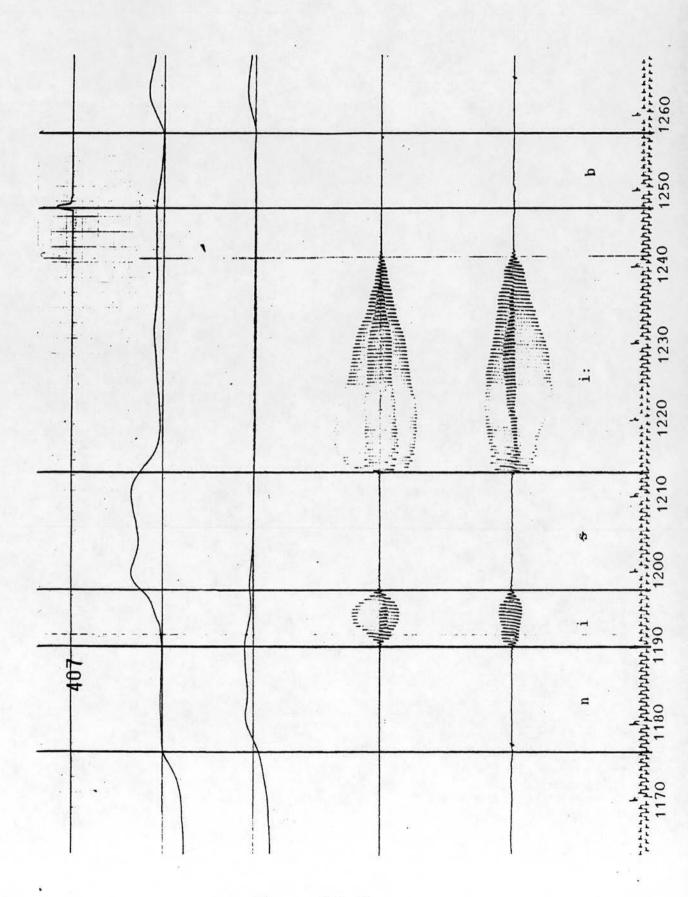


Figure 3.3.10.g

less lingual-palatal contacts in the palatal region. /i/ has a retracted place of articulation and a wider untouched central area and a fewer contacts in the posterior area of the palate. /s/ is retracted to the second line and has a firmer contact leaving a narrower central groove in the alveolar region than /s/. The front vowel /i:/ has less contacts in the anterior region of the palate and is retracted. /b/ also exhibits signs of pharyngealization as it has much less lingual-palatal contacts both in the anterior and posterior regions.

The airflow records in Figures 3.3.10.f,g show a slightly less airflow rate for the word containing the emphatic segment. In the emphatic context, /n/ is 80 msec shorter, /i/ is 20 msec longer, /s/ has more or less the same duration, /i:/ is 100 msec longer and /b/ is 90 msec shorter.

3.3.11 /Xalle:na:/ & /Xatte:na:/

Comparing the EPG data, Figures 3.3.11.a,b (see appendix F), and the graphic representation of the data, Figures 3.3.11.c,d,e, we notice that /X/ in both words has more or less the same lingual-palatal contact pattern, this could be due to the fact that it is a back uvular sound where the effect of pharyngealization is minimum. In the emphatic context, /a/ exhibits less contacts in

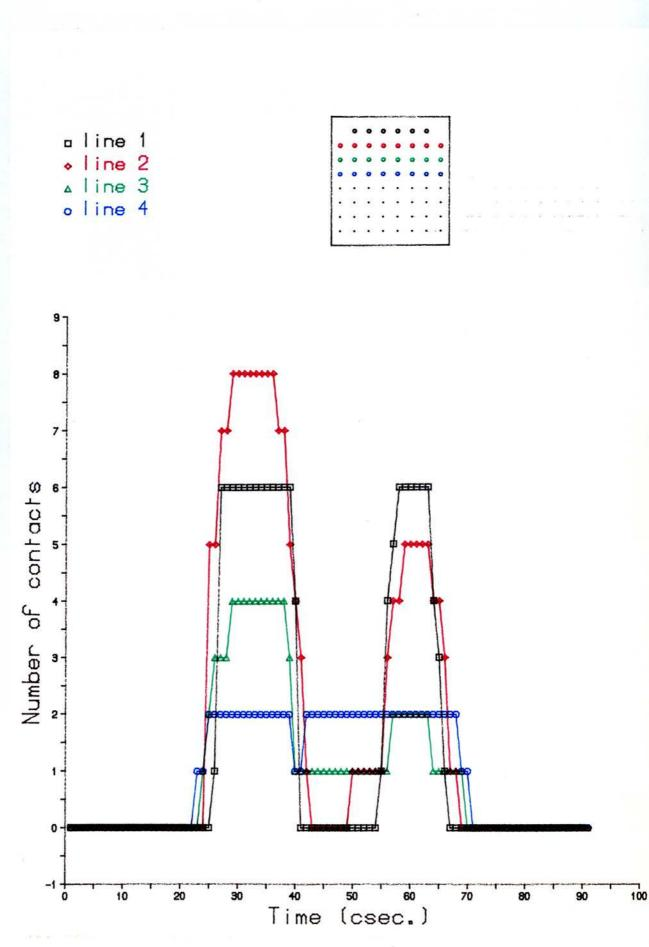


Figure 3.3.11.c

/Xalle:na:/

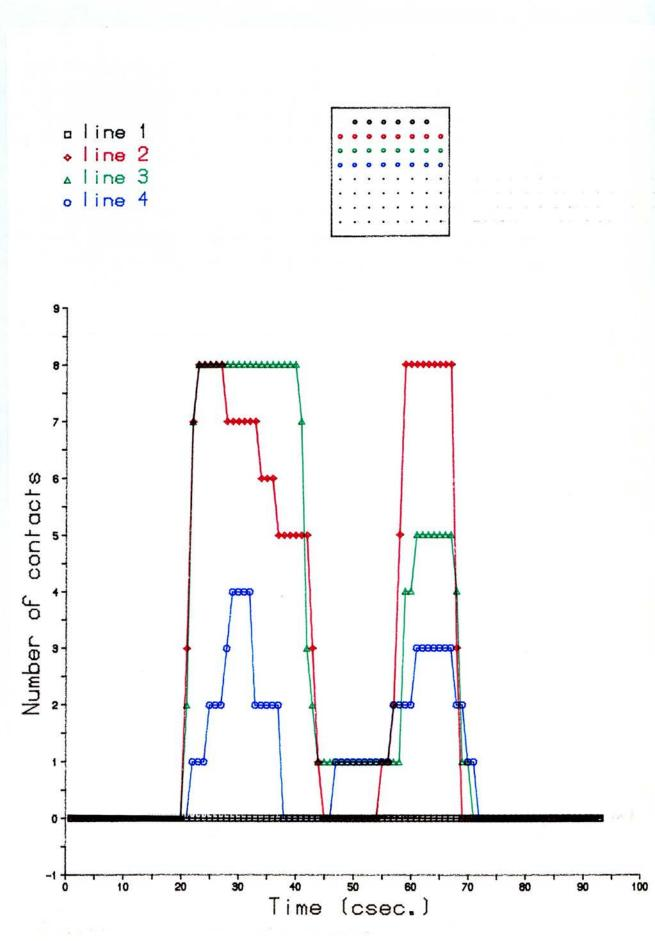


Figure 3.3.11.d

/Xałłe:na:/

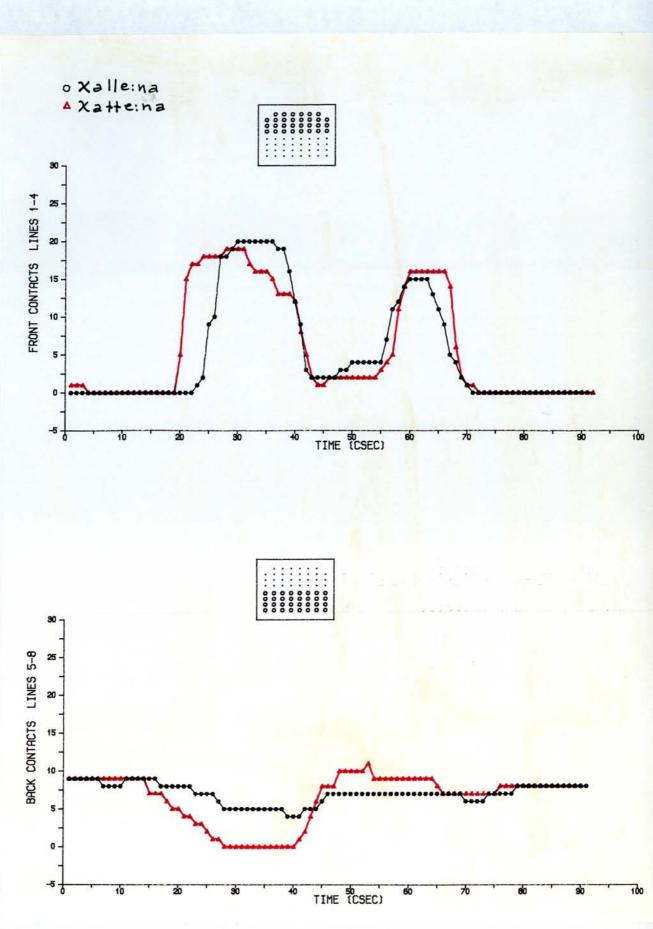


Figure 3.3.11.e

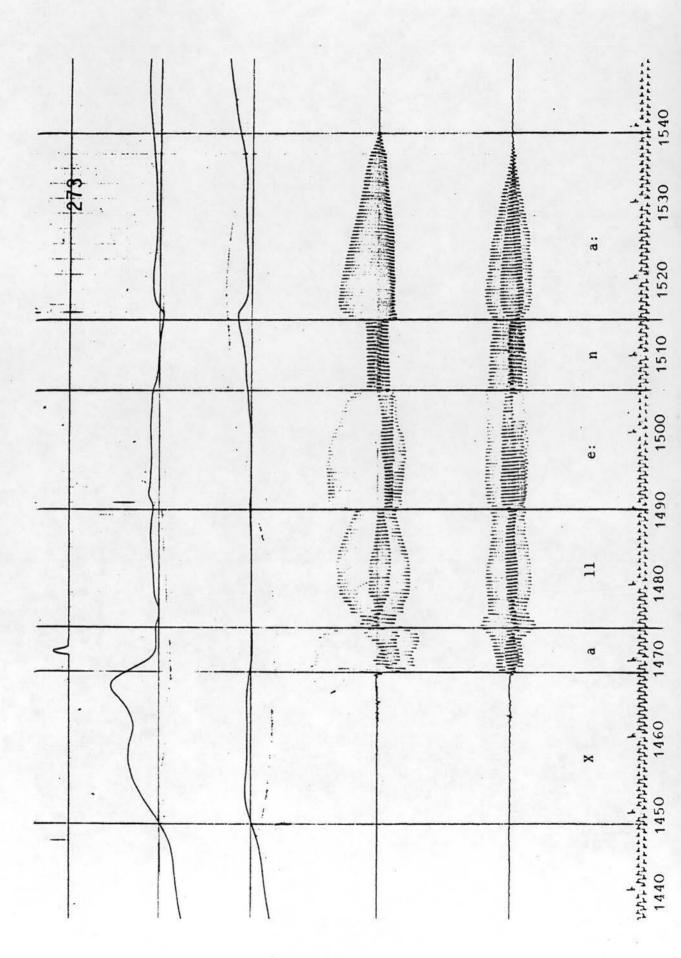


Figure 3.3.11.f

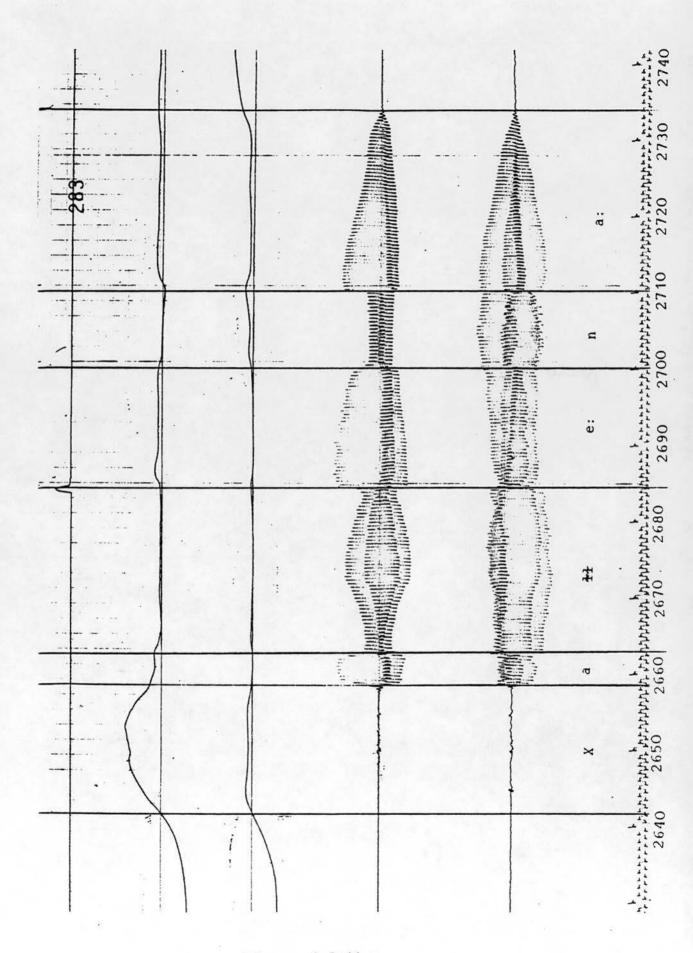


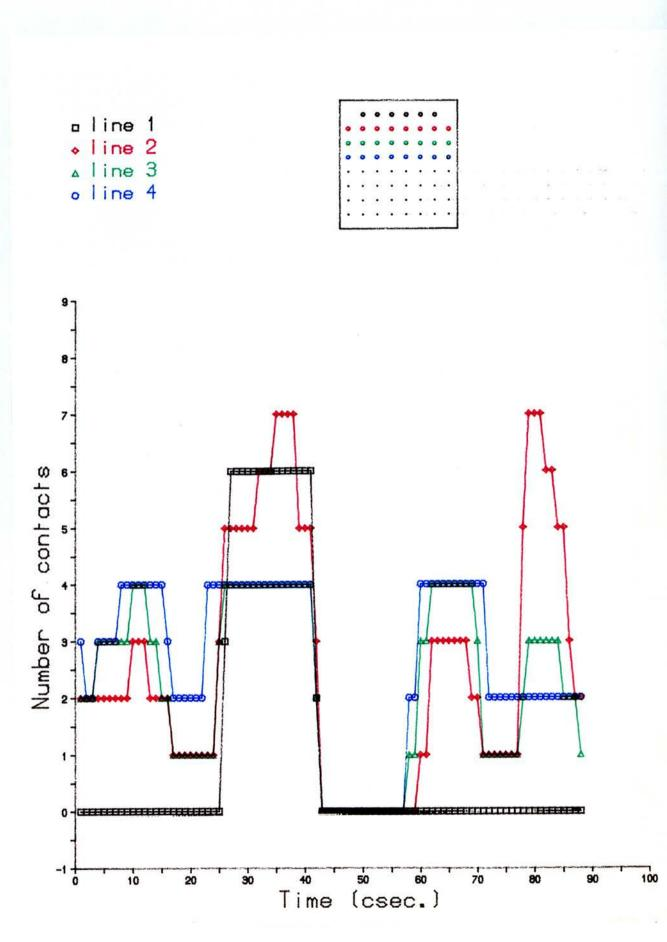
Figure 3.3.11.g

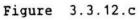
the posterior region of the palate. /H/ has a retracted place of articulation as the lingual-palatal contact covers the second and the third rows while it covers the first and second rows for /ll/. Also we notice that the sides of the palate are free from any contacts indicating a lateral retroflex. It also has zero-contacts in the palatal region as a result of tongue concavity and retraction. /e:/ exhibits fewer contacts in the front region of the palate and slightly more contacts in the back region. /n/ has a retracted place of articulation as the constriction takes place on line two, while it is on line one in the non-emphatic environment. And the increase in the contacts in the alveolar region indicates a firmer constriction. /a:/ in both words has the same lingual-palatal contact pattern, being a back vowel the effect of emphasis is less noticeable.

The airflow records in Figures 3.3.11.f,g show that /Xatte:na:/ has much less airflow rate than /Xalle:na:/ . In the emphatic environment, /X/ is 30 msec shorter, /a/ is 10 msec longer, /tt/ is 60 msec longer, /e:/ is about the same length, /n/ is 10 msec longer and /a:/ is 10 msec shorter.

3.3.12 /be:t ta:jir/ & /be:t ta:jir/

Comparing the EPG data, Figures 3.3.12.a,b (see





/be:t ta:jir/

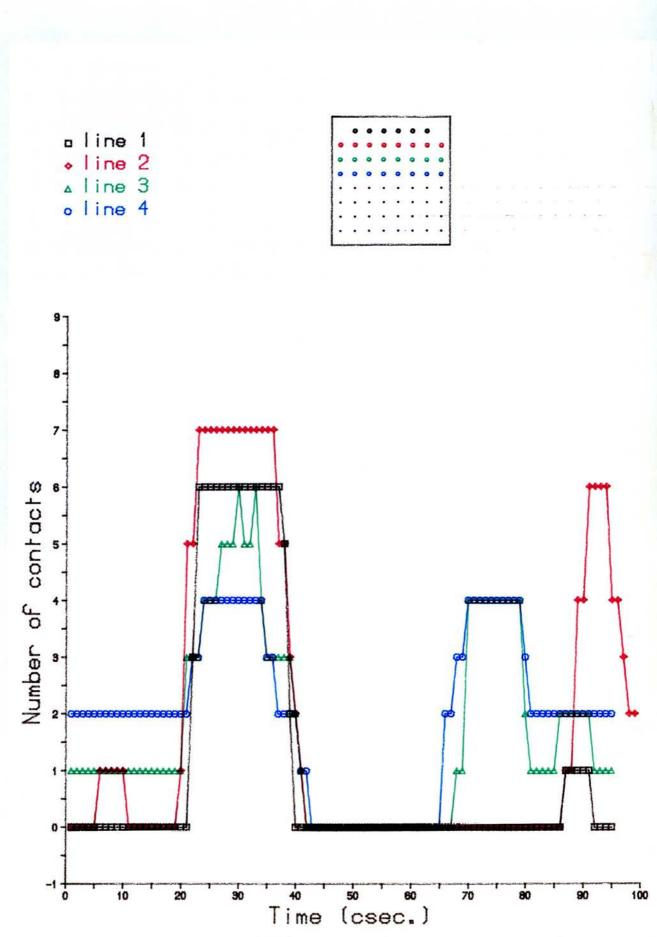


Figure 3.3.12.d

/be:t &a:jir/

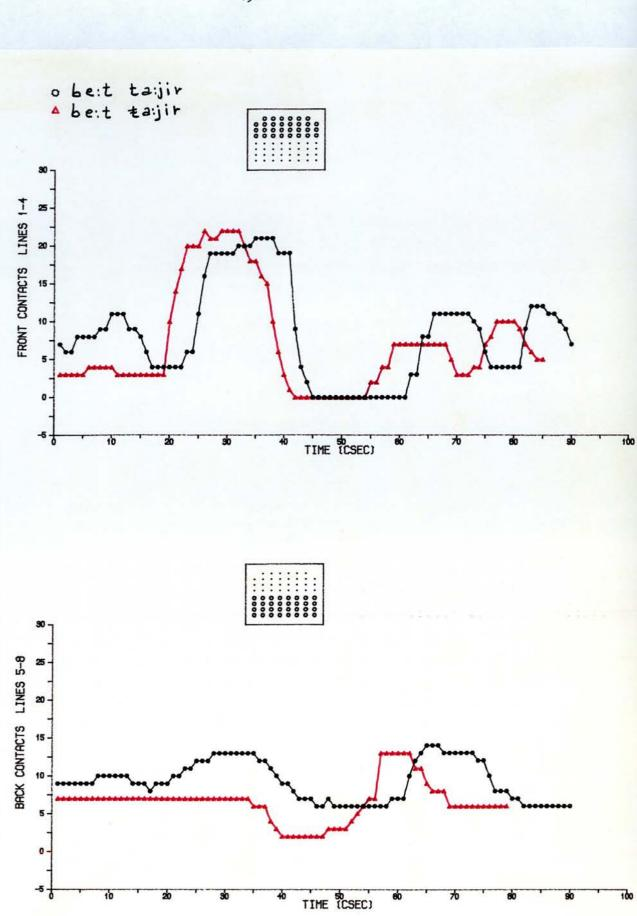


Figure 3.3.12.e

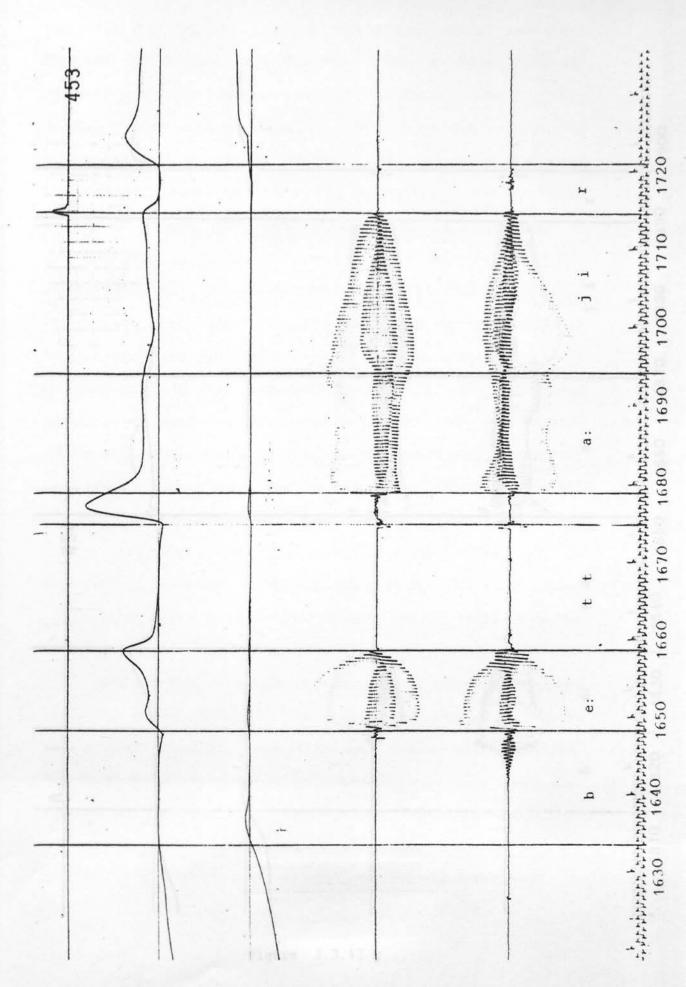


Figure 3.3.12.f

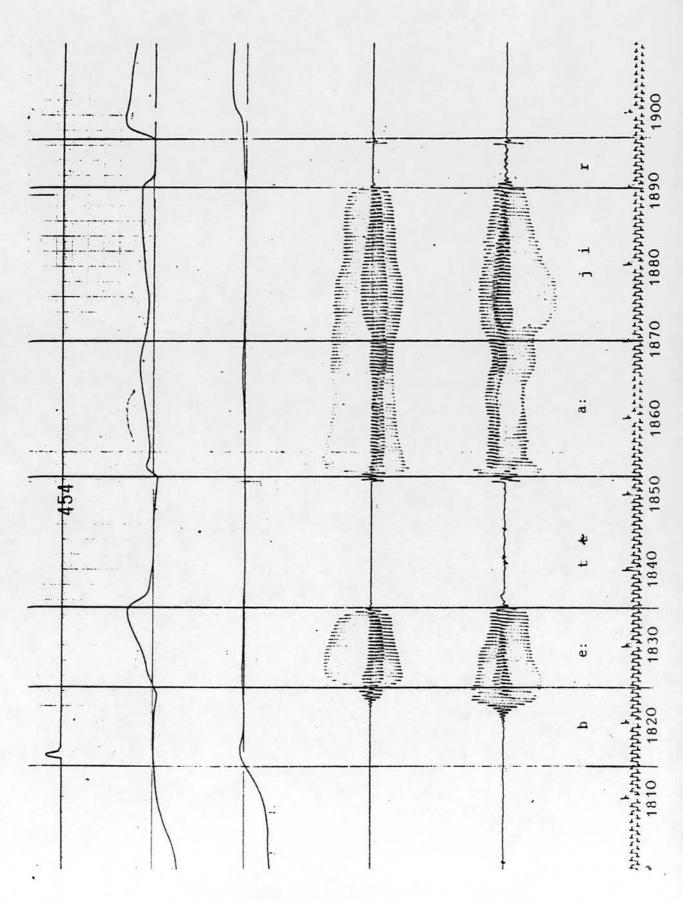


Figure 3.3.12.g

appendix F), and the graphic representation of the data Figures 3.3.12.c,d,e, one notices that in the emphatic context, /b/ has fewer touched electrodes both in the alveolar and palatal regions revealing the effect of pharyngealization inspite of the fact that it is followed by a front vowel and that the emphatic sound is three segments ahead. /e:/ also backed and retracted as it exhibits less contacts both in the front and back regions of the palate. /t/ is coarticulated with the homorganic /t/. They both have a more contacts in the alveolar region and less contacts in the palatal region. /a:/ is more backed in the emphatic context as it has fewer contacts in lines 5-8. /ji/ are retracted from line two to three and have less contacts in the anterior region. /r/ has slightly less contacts in the front lines. In this phrase pharyngealization, which is characteristic of the initial consonant of the second word seems to be anticipated from the initial consonant of the first word and carried over to the end of the second word in spite of syllable and word boundaries.

The airflow records for the two phrases, Figures 3.3.12.f,g, show that on the whole the emphatic phrase has a lower airflow rate than the non-emphatic phrase. The release of $/\frac{1}{2}$ results in a lower peak of airflow and a zero VOT as the vocal folds start vibrating indicating the start of the following vowel. The release of /t/ results in a higher rate of airflow and 40 msec VOT. In

the emphatic context /b/ is 40 msec shorter, /e:/ has the same duration, /t \pm / is 10 msec longer, /a:/ is 30 msec longer and /jir/ show no significant difference.

3.3.13 /bas isi:r/ & /bas isi:r/

The EPG data, Figures 3.3.13.a,b (see appendix F), and the graphic representation of the data, Figures 3.3.13.c,d,e, show that the first word /bas/ of both phrases exhibits no difference in the lingual-palatal contact pattern. In the emphatic context, /i/ has fewer contacts in the back area, rows 5-8. /s/ exhibits fewer contacts both in the alveolar and palatal regions. /i:/ also has fewer touched electrodes in the alveolar and palatal regions. /r/ has more or less the same number of contacts in the anterior part, and more contacts in the posterior part. The effect of emphasis does not seem to be very evident in the first word of the phrase, this could be due to the intervening front vowel /i/ between the two words, which may have weakened the effect of emphasis.

The airflow records, Figures 3.3.13.f,g, exhibit slightly a lower rate of airflow for the vowels in the emphatic context; and the two humps of the fricative are smoothed into one curve . In the emphatic context, /b/

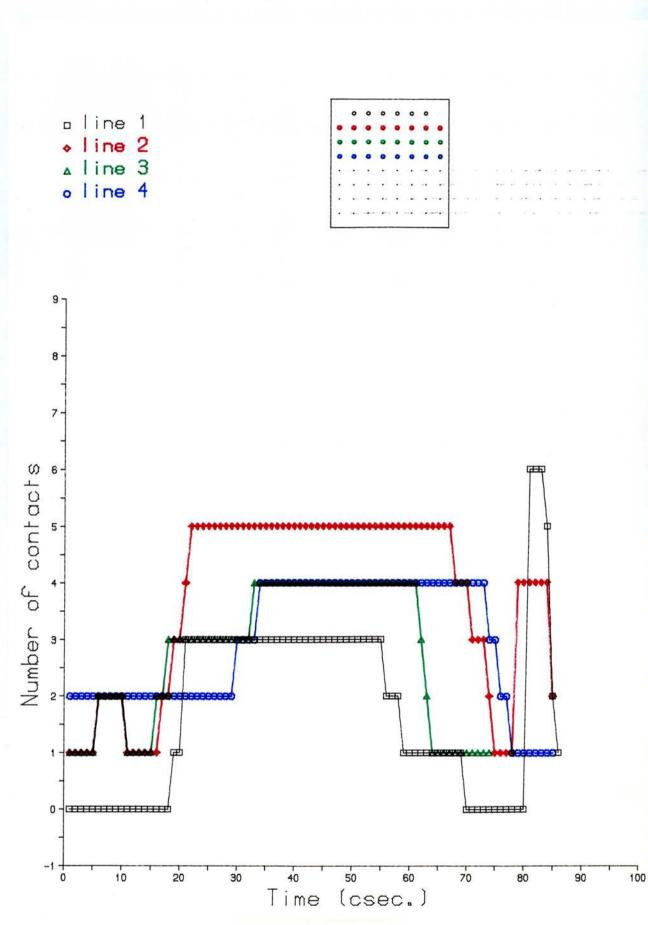
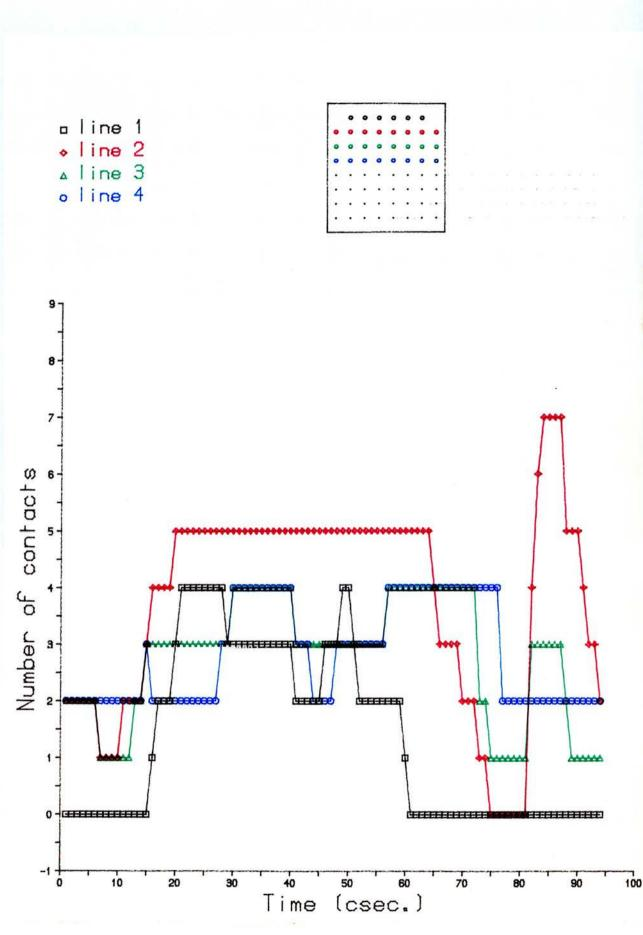
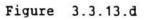


Figure 3.3.13.c

[/]bas isi:r/





/bas isi:r/

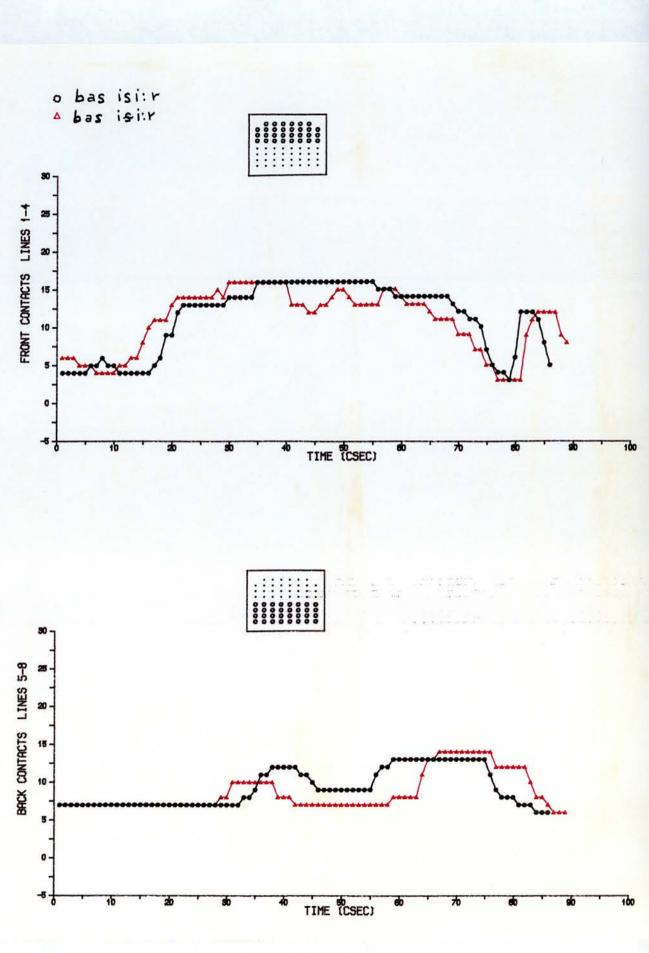


Figure 3.3.13.e

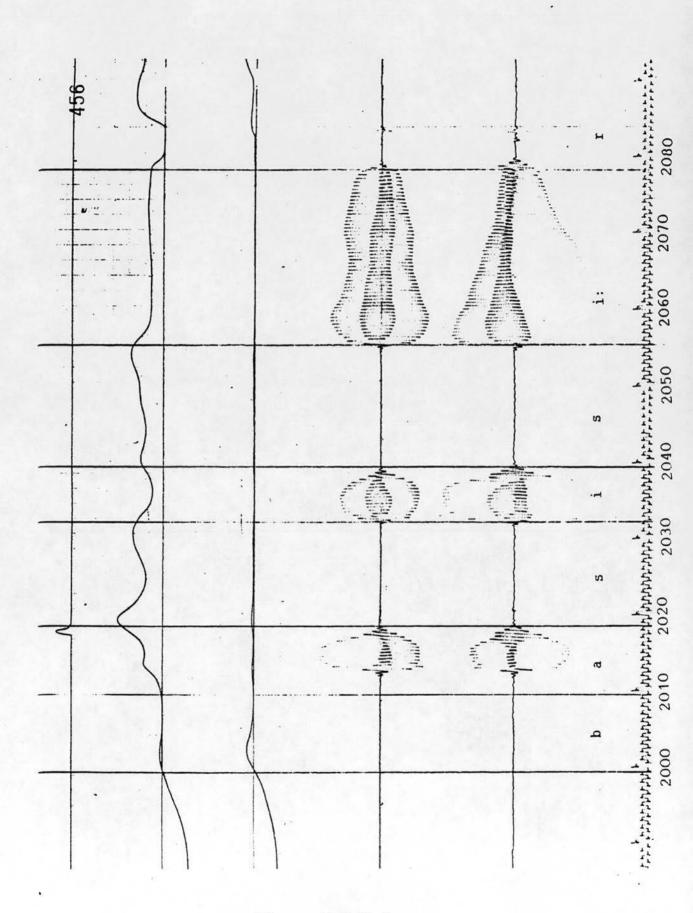


Figure 3.3.13.f

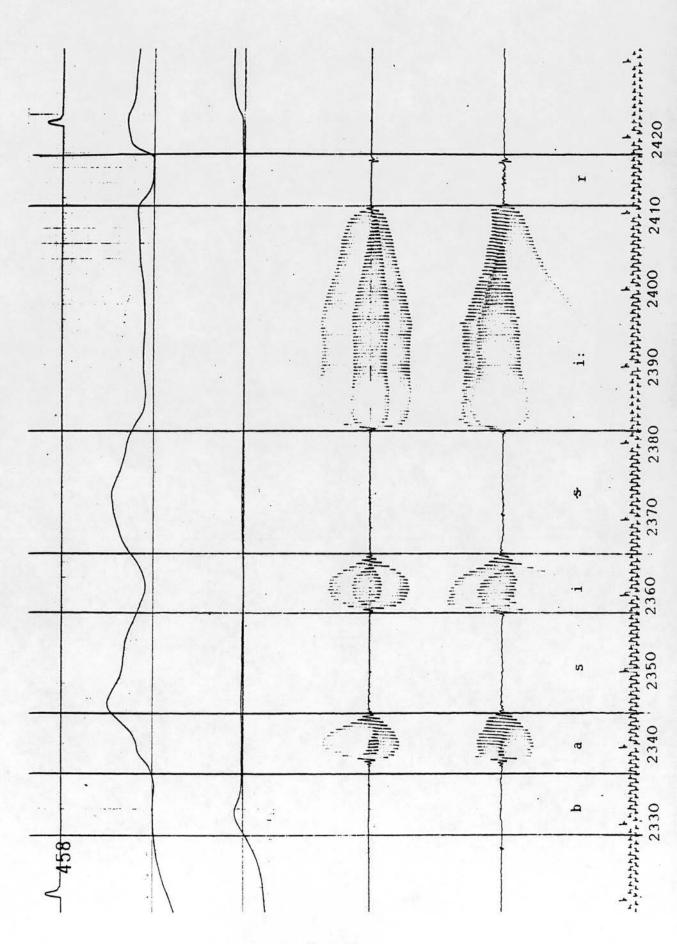


Figure 3.3.13.g

is 20 msec shorter, /a/ is 10 msec shorter, /s/, /i/ and /s/ are about the same length, /i:/ is 60 msec longer and /r/ is 10 msec longer.

3.3.14 /hat ismi/ & /hat ismi/

The EPG data for the two phrases, Figures 3.3.14.a,b (see appendix F), and the graphic representation of the data, Figures 3.3.14.c,d,e, show that in the emphatic context, $/\hbar$ / is more backed as it has fewer contacts in the palatal region; /a/ also has less contacts in the back region; / \pm / also exhibits fewer touched electrodes in lines 5-8; /i/ seems to be coarticulated with the following fricative /s/ which has more contacts in the alveolar region indicating a firmer constriction; the bilabial /m/ has tongue position of the preceding fricative and then moves towards the position of the following vowel; /i/ has fewer lingual-palatal contacts in the palatal region.

The airflow records, Figures 3.3.14.f,g, show that in the emphatic context /ħ/ has slightly lower oral airflow rate and is 30 msec shorter. /a/ rises up to a slightly lower airflow peak before the following plosive and is 10 msec longer. /₺/ has zero VOT and a lower airflow peak at its release, and contrary to our expectation, it is 50 msec shorter. /i/ is about 30 msec longer in duration. /s/ has a lower airflow rate and 10 msec shorter. /m/ has a

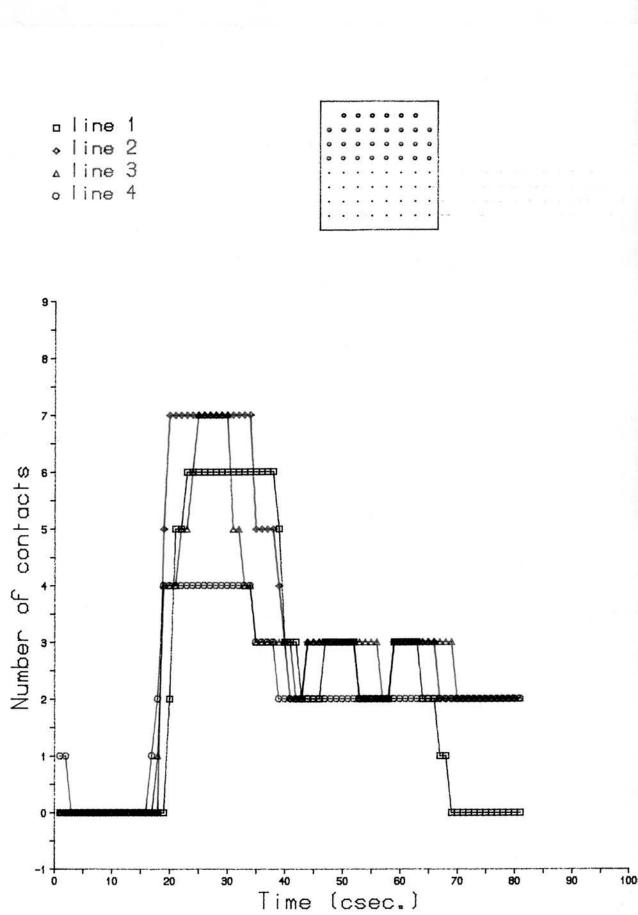


Figure 3.3.14.c

/hat ismi/

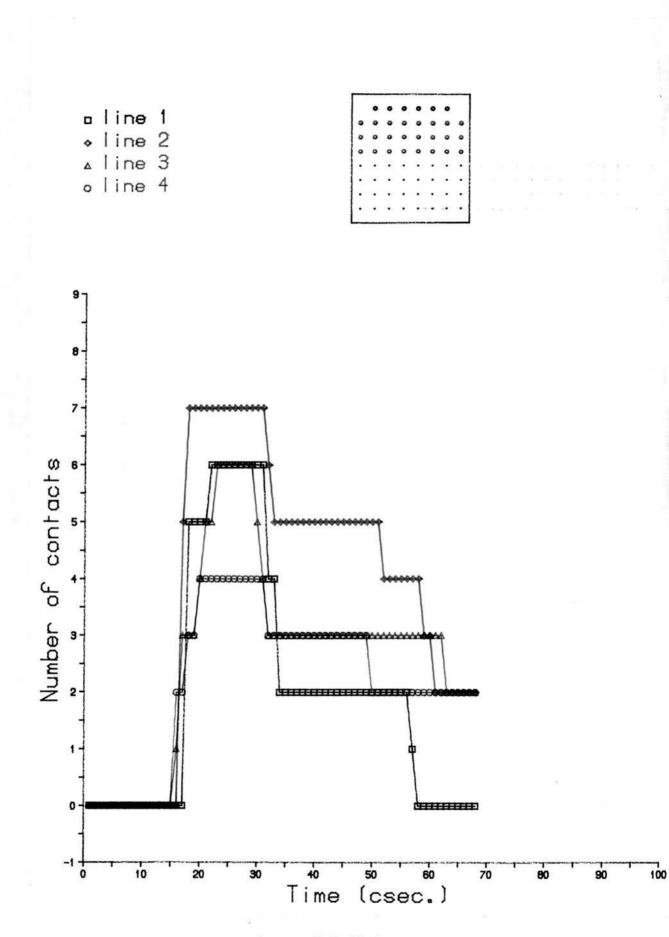


Figure 3.3.14.d

/ħat ismi/

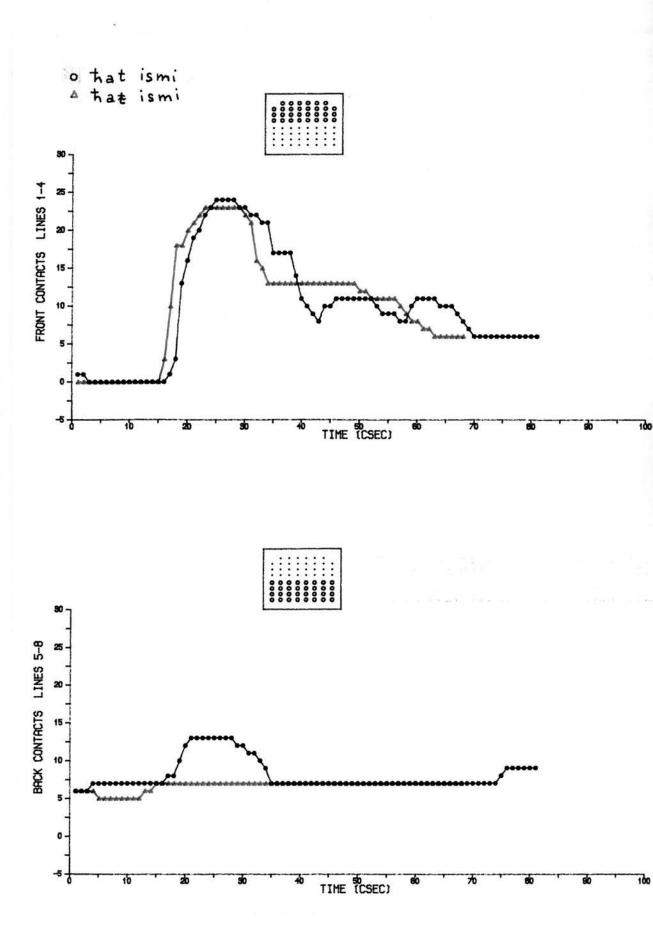


Figure 3.3.14.e

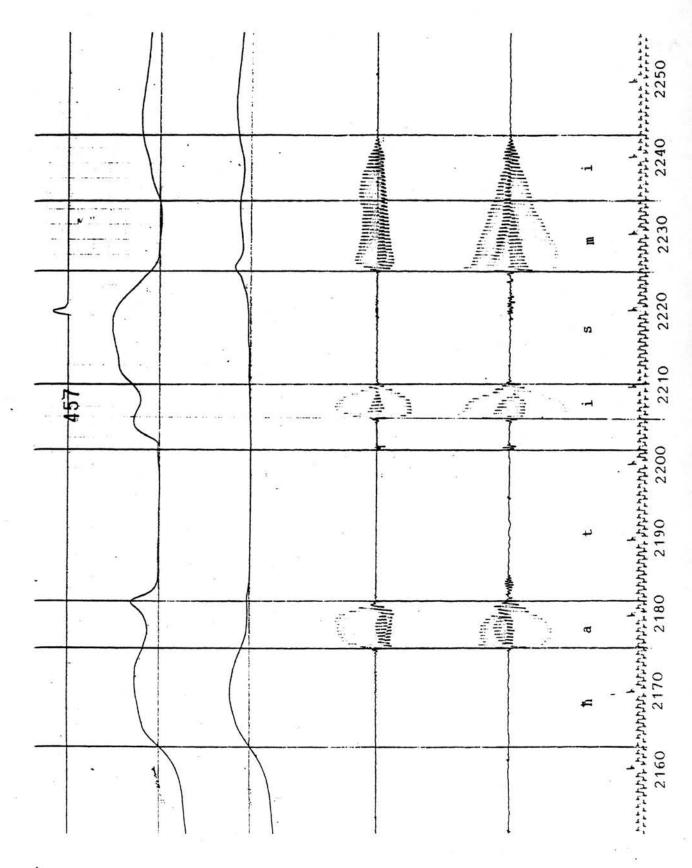


Figure 3.3.14.f

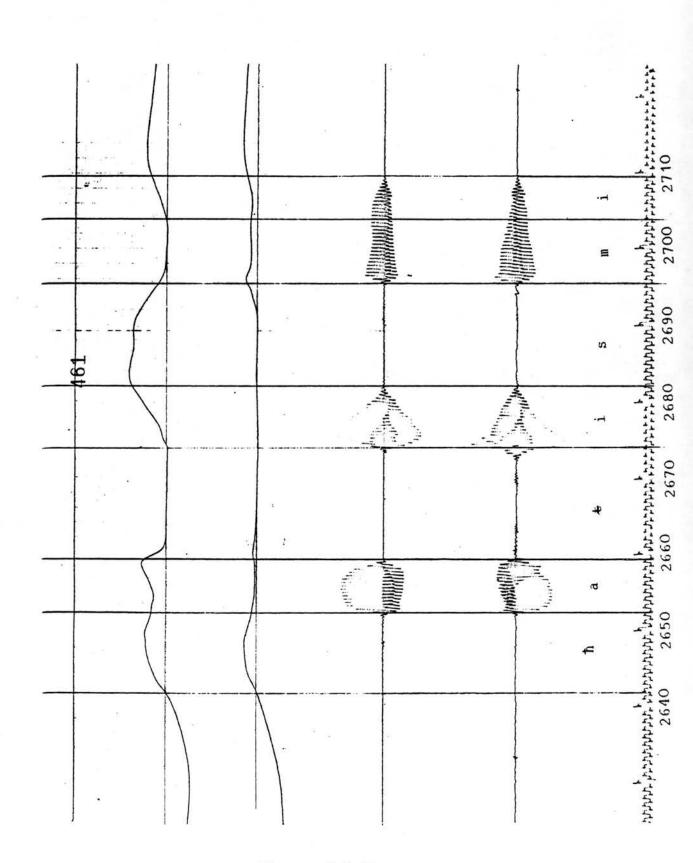


Figure 3.3.14.g

slightly lower nasal airflow rate and is 10 msec shorter. /i/ has slightly lower airflow rate and is 20 msec shorter.

From the above analysis we may summarize that pharyngealized or emphatic sounds exhibit the the following articulatory characteristics in contrast to their non-emphatic counterparts: (1) retraction in the primary place of articulation; (2) a larger area of lingual-palatal contacts in the alveolar region; (3) a smaller area of lingual-palatal contacts in the palatal region; (4) a wider untouched area in the centre line of the palate; (5) zero VOT for the emphatic voiceless plosive; (6) a longer duration.

The retraction in the place of articulation, that is tongue tip and blade retraction during the production of the alveolar emphatic sounds is a result of the retraction of the body of the tongue towards the upper pharyngeal wall, a movement required in achieving emphasis. This supports the impressionistic claim made in the literature that emphatic sounds involve tongue tip and blade retraction (Harrell 1957). The extensive area of lingual-palatal contacts in the alveolar region is possibly a result of the increased tension felt during the production of the emphatic sounds, causing a firmer

constriction between the alveolar ridge and the tip and/or blade of the tongue. This also supports the impressionistic claim made in the literature, (Harrell 1957, Lehn 1963), that pharyngealized sounds are more fortis than non-pharyngealized sounds as they are produced with "increased tension of the entire oral and pharyngeal musculature" (Lehn 1963, p.30). The smaller number of lingual-palatal contacts in the palatal region for the pharyngealized sounds exhibited in the EPG data is a consequence of lowering the front of the tongue and retracting its back and root towards the posterior wall of the pharynx. The wider untouched central area associated with the emphatic sounds is a result of lateral spreading and tongue depressing or hollowing. The generally slightly lower airflow rate associated with the pharyngealized segments could be interpreted as a result of a larger oral cavity created by tongue lowering and retraction.

3.4. Coarticulatory Effects:

In this section the effect of emphatic consonants on neighbouring non-emphatic vowels and consonants will be examined. This will be mainly inferred from the lingual-palatal contact patterns observed in the EPG data during their production.

3.4.1 Effect of emphatic consonants on vowels

Generally all vowels are backed in the neighbourhood of pharyngealized consonants. The front close and half-close vowels, /i:/, /i/ and /e:/, all exhibited a smaller number of touched electrodes in the anterior region of the palate when they were next to emphatic sounds as a result of the rearward movement of the tongue. So the front vowels become central and the close vowels become more open. /i/ becomes [9], /i:/ becomes [$\frac{1}{2}$:] and /e:/ becomes [$\frac{6}{2}$:].

The front open vowel /a/, the back open vowel /a:/ and the back half close vowel /o:/ all exhibited fewer contacts in the posterior region of the palate next to emphatic consonants, indicating a backing effect. /a/ becomes an open back vowel [q], /o:/ becomes lowered [q:] and /a:/ becomes more backed [a:].

3.4.2

Effect of emphatic consonants on neighbouring non-emphatic consonants

In general, all consonants exhibited less lingual-palatal contacts in the environment of pharyngealization. The labials /b/ and /m/ showed less contacts both in the alveolar and palatal regions. The alveolars /n/, /1/, /r/, /s/, /t/ and /d/ have a retracted

primary place of articulation and many fewer lingual-palatal contacts in the palatal region. The palatals $/\int/$ and /j/ were also backed as they have fewer touched electrodes both in the anterior and posterior regions. The uvular /X/ does not seem to be affected by pharyngealization as it is a back sound itself. The pharyngeal $/\hbar/$ exhibited fewer contacts in the back lines of the palate, so it is backed in the neighbourhood of emphatic consonants.

3.5 The scope of emphatic coarticulation

In the following sections, the scope and magnitude of emphatic coarticulation as exhibited in the EPG data will be discussed.

3.5.1 Anticipatory Coarticulation:

It is evident from the above analysis that the effect of an emphatic consonant can potentially spread over an entire word regardless of the quality or duration of the neighbouring segments. $/\frac{1}{2}$ in $/\int 0.\frac{1}{2}$ induces backing and retraction on the preceding segments though their production requires an antagonistic forward

movement by the anterior part of the tongue. Also /s/ in /ris/ affects the preceding vowel /i/ where its place of articulation is retracted resulting in a central instead of front vowel. /r/ also is affected as it becomes a tense instead of a lax segment by exhibiting a firmer constriction. The effect of the final /t/ in /na(i:t/spreads backwards to cover the four preceding segments in spite of the fact that the first two neighbouring segments $/\int/$ and /i:/ are palatal, they did not block or prevent the spread of pharyngealization to the first syllable of the word /na/. The effect of emphasis is bidirectional, that is to say it affects the preceding as well as the following segments. In the word /nisi:b/ though /s/ is sandwiched between two front vowels, this did not prevent the spread of emphasis to cover the whole word. In /Xatte:na:/ the effect of the emphatic geminate /H/ spreads to cover the entire word, causing retraction to all the segments.

3.5.2 Perseverative Coarticulation

The effect of the emphatic consonants in the words /ti:n/, /si:n/ /sa:d/, /sid/, /tal/ and /sa:matla/, spreads perseveratively to cover the entire words.

In the case of /sa:matla/ it extends over 6 segments. Syllable boundary does not seem to block or weaken the

spread of emphasis in either the backward or forward direction.

3.5.3 The effect of word-boundary on

emphatic coarticulation

In the phrase /be:t \pm a:jir/ the effect of the emphatic / \pm / which is the initial consonant of the second word spreads backwards to cover the entire first word where the presence of the front vowel /e:/ did not prevent its spreading, and it spreads forward to cover the entire scond word. This is contrary to the findings of Ghazeli (1977) where his results for Tunisian Arabic showed that the effect of pharyngealized consonants does not cross a word boundary, "a backing gesture can extend over an entire word (400 to 600 msec), it will not extend over 15 msec across a word boundary" (p.183). It is also contrary to Laradi's (1984) findings for Libyan Arabic where she confirmed that "the influence of retraction never extends across word boundary, but it may extend over the entire word" (p.321).

Although the effect of $/\frac{1}{2}$ in the phrase /bas isi:r/ did not seem to have influence on the preceding word in the EPG data, it did exhibit a strong influence on both the preceding and following vowels in the acoustic data as the F2 value of /a/ in the first word drops from 1500 Hz to 1250 Hz (see Chapter 4). The effect of emphasis thus crosses the word boundary from right-to-left in spite of the intervening front vowel /i/.

In the phrase /ħaŧ ismi/, the effect of the final emphatic segment /₺/ in the first word extends backward to cover the entire word. But its effect on the following word is not very strong. /s/ seems to be pharyngealized as it has a larger area of contact in the alveolar region. The final /i/ also seems to be affected by emphasis as it exhibits fewer contacts in the palatal region. The initial /i/ does not show any sign of pharyngealization in the EPG data, but the airflow record shows that it is 30 msec longer in duration which is one of the characteristics of emphatic sounds, that is having a longer duration than the non-emphatic counterparts.

In summary, the above electropalatographic experiment has shown that emphasis can spread from the phonologically emphatic consonants to affect neighbouring consonants and vowels regardless of the quality or duration of the segments and regardless of syllable or word boundaries to about 600 msec (or 6 segments). Also it has been shown that the perseverative effect has approximately the same magnitude as the anticipatory effect.

CHAPTER FOUR

THE ACOUSTIC PROPERTY OF EMPHASIS

4. Acoustic Characteristics of Emphatic-Consonants

The most important acoustic cue of the presence pharyngealization is the lowering of the second of formant frequency of the adjacent vowel, as there is some correlation between the degree of tongue backing and the value of the second formant "there is a direct relation between back-and-up tongue retracting and F2 frequency lowering; the more the tongue is retracted, the more the frequencey of F2 is lowered" (Delattre 1951, p.872). This acoustic fact about emphasis has been confirmed by several acoustic studies of different dialects of Arabic: Jakobson 1957 on Northern Palestinian, Obrecht 1968 on Lebanese and Egyptian, Coady 1967 on Iraqi, Saudi Arabian, Egyptian and Tunisian, Odisho 1973 on Iraqi, Ghazeli 1977 on Tunisian, Ahmed 1979 on Egyptian, Giannini and Pettorino 1982 on Iraqi, and Card 1983 on Palestinian.

Obrecht, 1968, found that "acoustically, emphasis is detectable as a lowering of the second formant in the speech segment" (p.22), and that the lowering of F2 locus or F2 transition in the CV context is what distinguishes emphatic consonants from the non-emphatic ones. Coady's 1967 study confirms Obrecht's results as he finds that the locus of the emphatic consonant is always

significantly lower in frequency than that of the plain and that the minimum difference between the locus of the plain and that of the emphatic is 200 Hz with the emphatic being lower. Odisho's 1973 study reveals that the most characteristic acoustic feature of emphasis is the "proximity of F1 and F2 which appear as a single dark band on the spectrogram" (p.47). As we will see later, this statement is only true of the open vowels. Odisho gives the following table which represents the F2 values of the emphatic and non-emphatic consonants in a nonsense disyllabic minimal pairs:

t	1800	ŧ	1100
s	1750	9	1100
đ	1700	ð	1100
ъ	1600	*	1000
1	1600	Ť	1100
r	1450	Ŧ	1100
b	1250	ъ	900
m	1150	Ŧł-	900

Ghazeli (1977), in his acoustic investigation of pharyngealization in six dialects of Arabic (Tunisian, Libyan, Algerian, Egyptian, Jordanian and Iraqi), writes that "the acoustic cue most indicative of the presence of Pharyngealization in all the dialects investigated is the low onset (or end) of the second formant of vowels

adjacent to pharyngealized consonants" (p.77). He gives the following table, which represents the average values of onsets of the second formant of vowels adjacent to the emphatic and non-emphatic consonants:

	S	5	t	ŧ	
i	2100	1500	2100	1300	
u	1300	900	1100	900	
æ	1600	-	1800	-	
a	-	1200	-	1300	(p.78)

Giannini and Pettorino (1982) report that the "general trend obtained from the spectrographic data shows F1 aproaching F2 in the environment of an 'emphatic' consonant" (p.23). Card's 1983 study also confirms that "the main acoustic cue for emphasis is a lowered second formant" (p.49).

This lowering of the second formant is a powerful cue in the perception of pharyngealization which leads to the impressionistic perceptual description of the emphatic sounds as being 'low pitched', 'thick', 'fat', 'dark' 'corpulent', 'heavy', and 'magnified' ; and to the acoustically based features [+Flat] (Jakobson 1957), and [+F2 drop] (Card 1983) which are proposed to represent emphasis in the phonology of Arabic.

In the following sections we will report the spectrographic experiment conducted for this study.

4.1 Acoustic Investigation of Emphasis

The aim of this experiment is to delineate the acoustic characteristics and correlates of the emphatic consonants in Q.A. and the influence they exert on the neighbouring sounds and the scope of their influence.

4.1.1 Technique

The Kay Digital Sona-Graph, model 7800, with its accompanying printer, model 7900, is used in this experiment.

The Digital Sona-Graph is a powerful acoustic analyzer which analyzes and displays complex signals in the 0-16 KHz range in terms of their frequency, duration and intensity componants. It consists of a high speed spectrograph, an audio waveform printer, an audio spectrum analyzer and an electric signal splicer. Its memory can store the incoming signals through a connected microphone or a tape recorder of the length of 64k 'words' or data points. The stored signals can then be analyzed in six different modes: 1. the three dimensional analysis of the signals into their frequency, amplitude and duration with a choice of five different analysis filter bandwidths; 2. amplitude versus time

analysis; 3. amplitude versus frequency analysis; 4. fundamental frequency versus time analysis; 5. display of the amplitude envelope of the signal ; and 6. a contour type analysis which can display intensity in 6 dB steps in 8 distinct shades of grey

Thus spectrography gives us information on many parameters of speech and enables us to carry out an acoustic analysis of both segmental and suprasegmental features.

For the purpose of our study the first mode of analysis is used with a wide filter bandwidth of 300 Hz and a range of 8000 Hz. Permanent record of the analysis is produced by the printer which was connected to the Sona-Graph by a cable, on a B/65 paper type. Frequency (pitch) is represented on the vertical axis of the spectrogram and covers the speech range from 0 to 8000 Hz; duration (time) is represented on the horizontal axis and covers 2.56 sec. on a paper of 32.5 cm. long (thus 1 mm= 7.87 msec.); intensity (loudness) is represented by the degree of darkness of the marks on the paper. The black lines across the spectrograms are the calibration lines which are to be taken as the centre of the calibration frequencies and spaced out every 500 Hz. Formant value is delimited by the middle part of the formant.

4.1.2 Subjects

Two male adults native speakers of Q.A. read the acoustic data.

4.1.3 Data

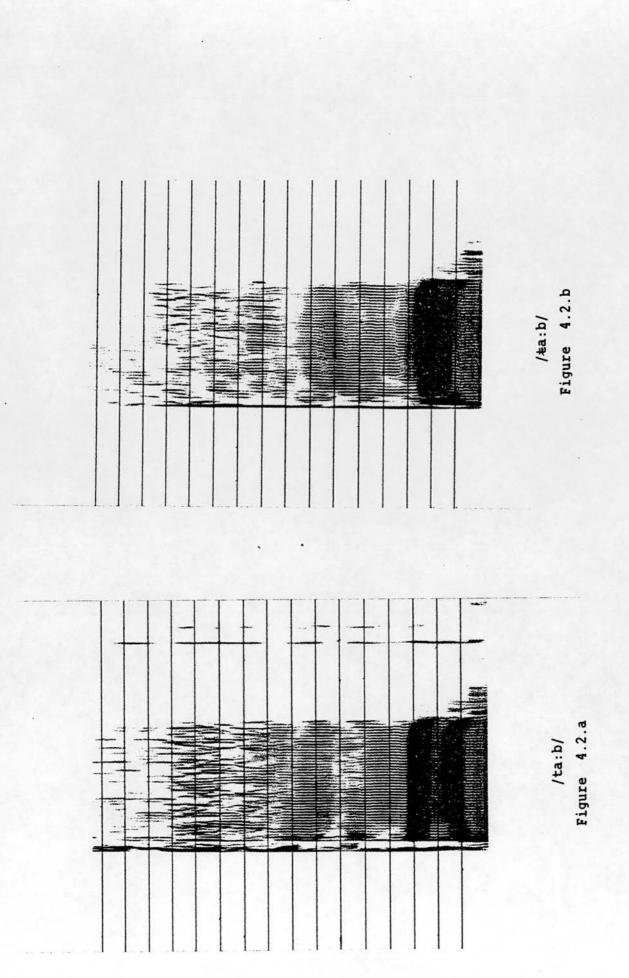
A list of meaningful test words and phrases (see appendix G) were read three times at a normal conversational rate by each of the two subjects and recorded in a soundproof recording studio. The recorded data were then played on a tape recorder which was connected to the spectrograph and spectrograms were made of the first two repetitions of each word and phrase.

4.2 Emphatic consonants versus non-emphatic consonants

The acoustic characteristics of the pharyngealized consonants and their non-pharyngealized counterparts will be considered in this section.

/t/ versus /t/

Both /t/ and $/\frac{1}{2}$, (see Figures 4.2.a-b), are characterized by a blank gap on the spectrograms,

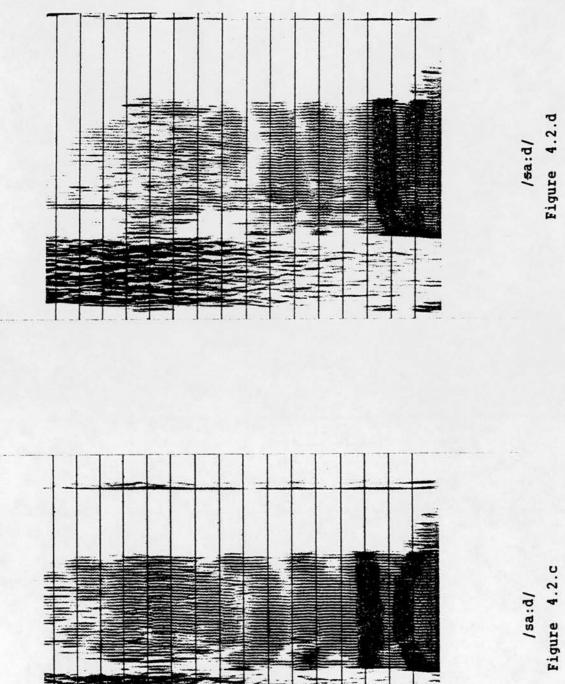


representing the closure period. This blank gap is followed by an energy burst visible as a strong vertical spike extending from 0 Hz to 8000 Hz. But when they are followed by a vowel, the gap between the release of $/\frac{1}{2}$ and the onset of the vowel is much shorter than the gap between the release of /t/ and the onset of the vowel; it is 0-15 msec in the case of $/\frac{1}{2}$ and 30-50 msec in the case of /t/. This difference in the VOT represents the aspiration which is present in /t/ and lacking in $/\frac{1}{2}$.

Also one notices that the closure period for $/\frac{1}{4}$ is longer in most cases than /t/. This may be due to the kinesthetically felt tense articulation; according to Chomsky and Halle (1968) "in tense sounds, both vowels and consonants, the period during which the articulatory organs maintain appropriate configuration is relatively long" (p.424). This firm and tense articulation of the pharyngealized consonant enables the tip and blade of the tongue not to lose contact under the pressure of tongue lowering and backing.

/s/ versus /s/

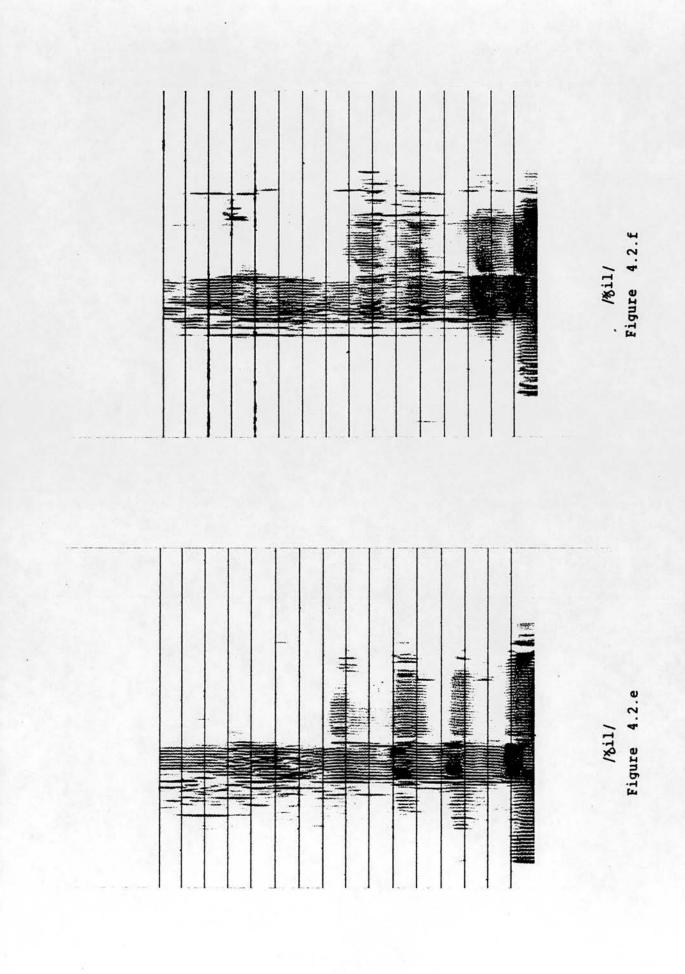
The spectra for both /s/ and /s/ (Figures 4.2.c-d) are very similar. They both exhibit a random noise with a concentration of energy from around 3000 Hz and up. This energy is even visible from 0 Hz in some cases. Thus there is no clear cut difference between the acoustic spectra of /s/ and /s/ as they both demonstrate the



characteristics of voiceless alveolar fricatives. This is due to the fact the acoustic spectra for these sounds are generally determined by the posture of the vocal tract at and anterior to the primary place of Both /s/ and /s/ have similar vocal tract articulation. configuration at the primary stricture except for a slight retraction in the case of /s/ which does not seem to have any noticeable acoustic consequences. 151 demonstrates, in most instances, a longer duration than /s/ indicating a greater intensity.

/%/ versus /%/

Both $/\frac{\pi}{2}$ and $/\frac{\pi}{2}$ (see Figures 4.2.e-f) exhibit vowel-like formant frequencies on the spectrograms. But $/\frac{\pi}{2}$ displays a much lower second formant frequency than $/\frac{\pi}{2}$. The average F2 value for $/\frac{\pi}{2}$ next to /i:/ is 1000 Hz, next to /a:/ is 850 Hz and next to /u:/ is 750 Hz. While the average F2 value for $/\frac{\pi}{2}$ next to /i:/ is 1500 Hz, next to /a:/ 1300 Hz and next to /u:/ is 1300 Hz. In general, $/\frac{\pi}{2}$ displays less friction than $/\frac{\pi}{2}$. This could be a result of a firmer partial contact of the tip of the tongue against the back of the upper teeth which reduces the velocity of air and consequently reduces friction.




/1/ versus /1/


Both /l/ and /t/ (see Figures 4.2.g-h) exhibit vowel-like formant frequencies and can be easily distinguished by their second formant value, which is much lower in the case of /t/. The pharyngealized lateral displays an average F2 value of 1000 Hz and the non-pharyngealized lateral displays an average F2 value of 1500 Hz.

4.3 The acoustic effect of emphasis on

the neighbouring vowels

The most important acoustic effect of the emphatic consonants on the adjacent vowels is the lowering of the onset or offset of their second formant frequency. Inspecting the following tables and graphs (Figures 4.3.1-6), we notice that they have the most dramatic effect on the onset of the long palatal vowels. /i:/ shows a displacement of 850 Hz next to /%/ as compared to /%/. /i:/ and /e:/ exhibit the following displacement next to /s/ as compared to /s/: 1000 Hz and 850 Hz respectively. They exhibit the following displacement when adjacent to /k/ as compared to /t/: 1150 Hz and 975 Hz respectively. The spectrograms in Figures 4.3.7-10 reveal that both /i:/ and /e:/ have a





/Xaffe:na:/ Figure 4.2.h

> /Xalle:na:/ Figure 4.2.9

Vowels	13/	1**8/	extent of displacement
/i/	1750	1100	650
/i:/	1850	1000	850
/e:/	-	1100	-
/a/	1500	1100	400
/a:/	1400	1000	400
/u/	-	-	-
/o:/	-	-	-
/u:/	1500	750	750

F2 onset values in Hz

Figure 4.3.1

÷.

Vowels	/s/	/=/	extent of displacement
/i/	1700	1025	675
/i:/	2000	1000	1000
/e:/	1850	1000	850
/a/	1750	1150	600
/a:/	1500	1100	400
/u/	-	1000	-
/o:/	1400	1000	400
/u:/	1500	750	750

F2 onset values in Hz

Figure 4.3.2

Vowels	/t/	/눈/	extent of displacement
/i/	1850	1100	720
/i:/	2250	1100	1150
/e:/	2000	1025	975
/a/	1700	1100	600
/a:/	1300	1100	200
/u/	1500	1000	500
/o:/	1500	1075	425
/u:/	1450	750	700

F2 onset values in Hz

Figure 4.3.3

Graph showing the average value of onsets of the second formant of the vowels /i/,/i:/,/e:/,/a/, /a:/,/o/,/o:/,/u:/ adjacent to the emphatic consonant /8/ and its non-emphatic counterpart /8/.

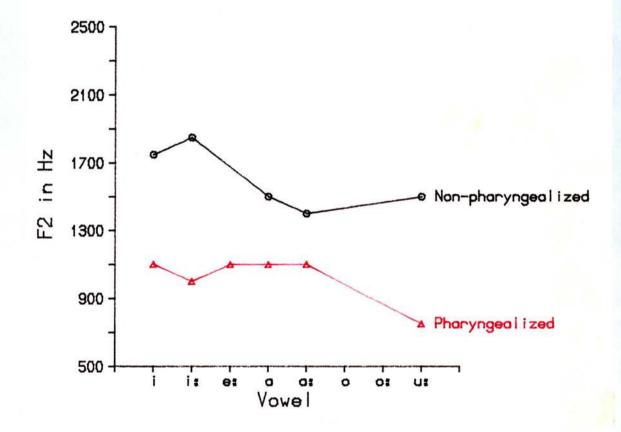


Figure 4.3.4

Graph showing the average value of onsets of the second formant of the vowels /i/,/iz/,/ez/,/a/, /az/,/o/,/oz/,/uz/ adjacent to the emphatic consonant /S/ and its non-emphatic counterpart /S/.

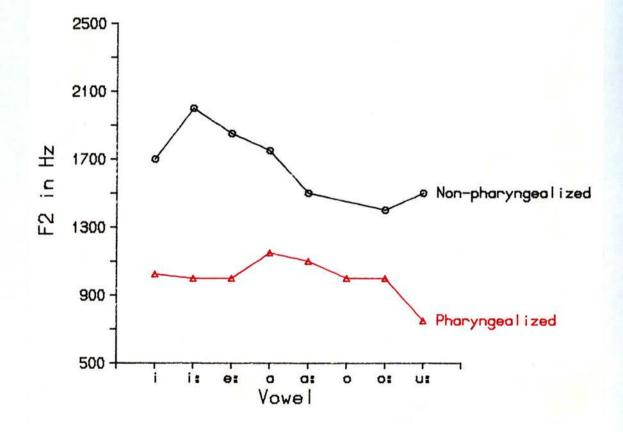


Figure 4.3.5

Graph showing the average value of onsets of the second formant of the vowels /i/,/iz/,/ez/,/a/, /az/,/o/,/oz/,/uz/ adjacent to the emphatic consonant /t/ and its non-emphatic counterpart /t/.

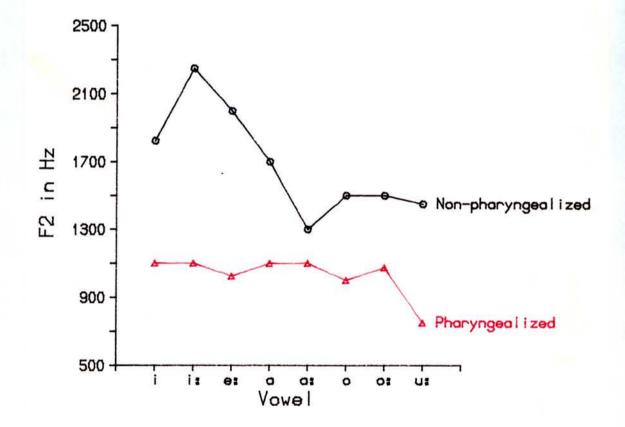
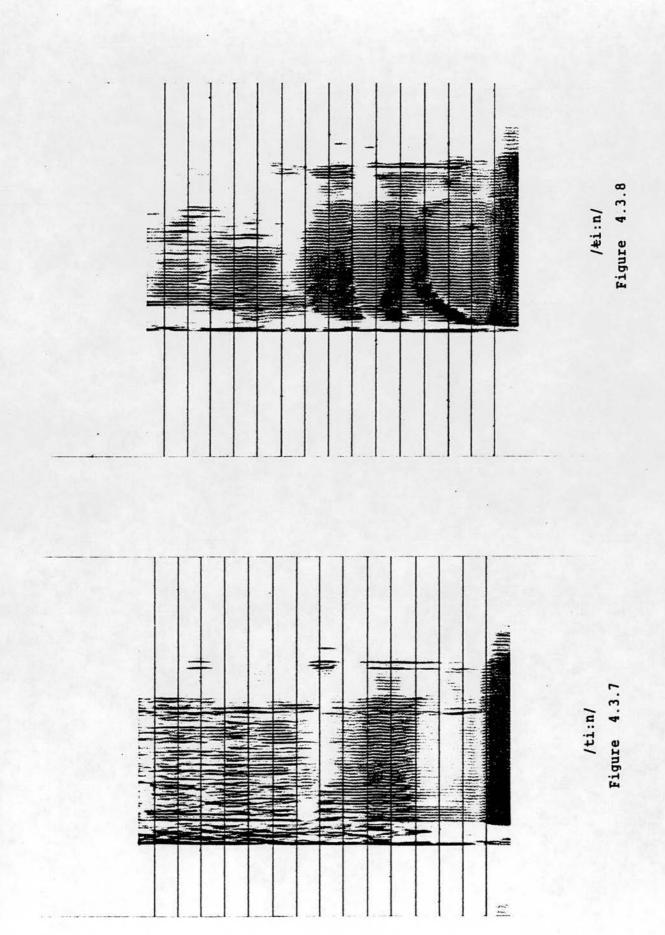
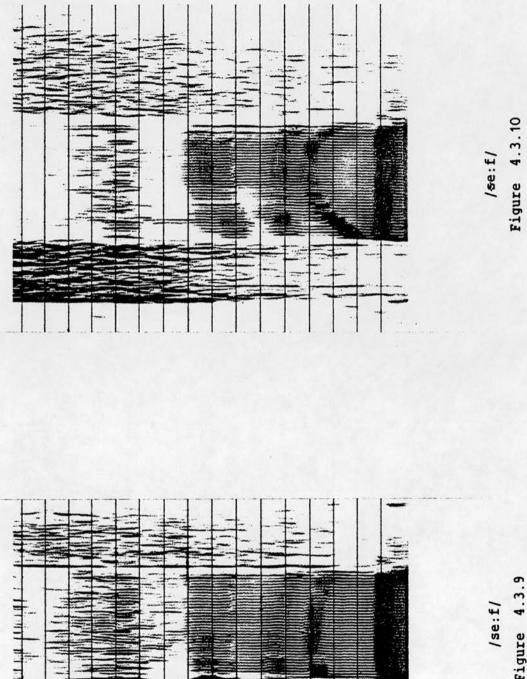


Figure 4.3.6



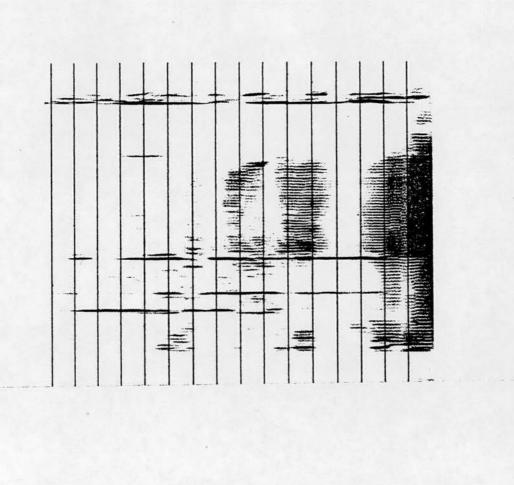


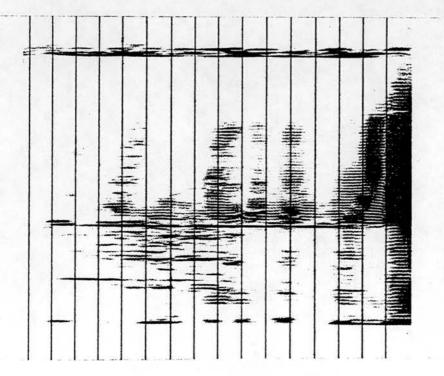
-

Figure 4.3.9 /se:f/

long F2 transition (about one third of their duration) when adjacent to pharyngealized consonants before they reach their steady state value which is 2000-2250 Hz for /i:/ and 1850-2000 Hz for /e:/. This low onset or offset of the front close vowels and their long transition when adjacent to an emphatic consonant reflect the changes in the vocal tract configurations in moving to and away from an emphatic consonant. As we found out in the last chapter, the most important articulatory feature of pharyngealization is the lowering of the body of the tongue and the rearward movement of the back of the tongue towards the pharyngeal cavity causing a large oral cavity. This large oral volume results acoustically in a low second formant. As the massive back of the tongue is not as briskly mobile as the tip or blade of the tongue, it takes a relatively longer time for the back of the tongue to achieve or break away from the posture required for pharyngealization. Hence when a high front vowel follows a pharyngealized consonant, upon the release of the primary stricture of the emphatic consonant, the oral cavity is still holding the secondary stricture with a large oral cavity causing the onset of F2 of the following vowel to be very low; but then gradually the back of the tongue moves forward and upward to achieve the required posture for the front high vowel; thus decreasing the volume of the oral cavity and increasing the value of F2.

This gradual and long movement of the posterior part of the tongue results in a longer transition for /i:/ and /e:/ when adjacent to a pharyngealized consonant than when adjacent to a non-pharyngealized consonant, as the distance over which the tongue has to travel from /e/ to /i:/ and /e:/ is longer than from /C/ position to /i:/ or /e:/. This results in a rising transition when a front high vowel follows an emphatic consonant and a falling transition when it precedes an emphatic consonant. /i/ being a short vowel, is pharyngealized all the way through as its F2 lowered from 1750 Hz to 1250 Hz next to a pharyngealized consonant (see Figures 4.2.e-f) resulting in a schwa-like central vowel. In most cases /i/ does not exhibit any transition and the whole vowel is lowered; but there are few cases where the whole vowel is just a transition without a steady state. When the vowel /u:/ follows a pharyngealized consonant (see Figures 4.3.11-12) we find that it exhibits a pattern opposit to that of /i:/. There is no transition between /e/ and /u:/ as all of F2 consists of a steady state at 750 Hz. While there is a transition between /C/ and /u:/ as F2 starts at a value of 1200 Hz and then gradually falls down to reach its steady state value of 750 Hz. This acoustic characteristic of the pharyngealized consonants in relation to /u:/ reflects the physiological articulatory relationship. As the tongue is already retracted or backed for the emphatic consonant, the





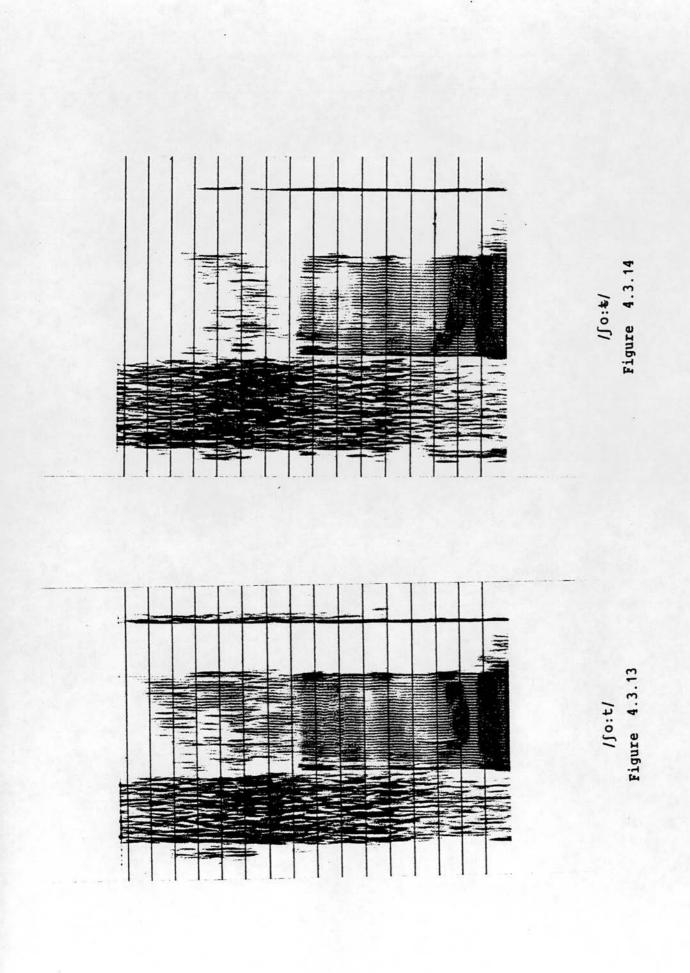
/%u:g/ Figure 4.3.12

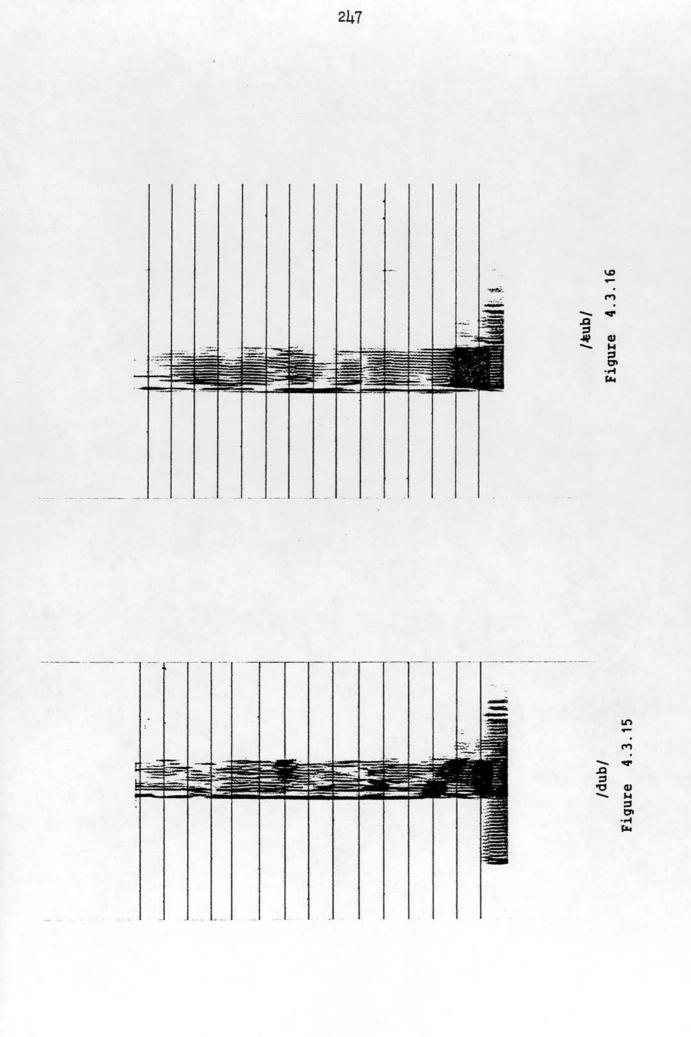
> /%u:g/ Figure 4.3.11

distance it has to travel to achieve the required configuration for the back vowel is very small, hence there is no transition. While for the non-emphatic alveolar consonant, the tongue is not retracted or backed, hence upon its release the back of the tongue has to travel a longer distance backward to achieve the posture required for the back vowel. Thus, resulting in a falling F2 transition when it follows a non-emphatic consonant and a rising transition when it precedes a non-emphatic consonant.

Similarly, the vowel /o:/ (Figures 4.3.13-14) exhibits no transition next to a / \mathcal{C} /, with F2 having a value of 1000 Hz. While it displays a transition next to the non-emphatic counterpart, as F2 exhibits a value of 1250 Hz, then falls to a steady state value of 1000 Hz. As for the short vowel /u/, it shows no transition next to an emphatic consonant, having a low F2 value of 900 Hz, but it exhibits a falling transition next to a non-emphatic consonant from 1500 Hz to 1000 Hz. In fact the whole vowel consists of just a falling transition (see Figures 4.3.15-16).

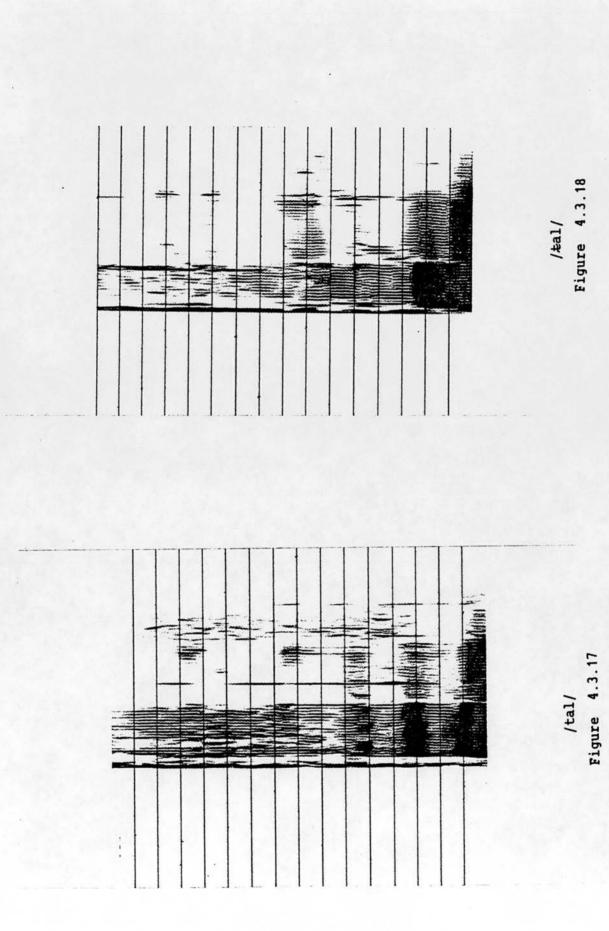
The low central vowel /a:/ does not display any transition whether it is adjacent to / - / or /C/. Butwhen it is adjacent to <math>/ - / the whole vowel has a lowerF2 value and a slightly higher F1 value, causing the twoformants to approximate each other and form a singlethick formant on the spectrogram. In the example given





in Figures 4.2.a-b F2 of /ta:b/ falls from 1400 Hz to 1200 Hz and F1 rises from 700 Hz to 800 Hz. This difference in F2 value and F1 value reflects the fact that upon the release of /k/, the tongue keeps its secondary stricture for the vowel /a:/ as it requires a posture similar to that of the pharyngealized consonant but of a lesser degree, being a low and almost back sound itself. This slight more lowering and backing configuration for /a:/ causes the lowering of F2 and slight raising of F1. Thus /a:/ is rendered [a:]. Figures 4.3.17-18 shows that /a/ displays similar acoustic feature as /a:/ when adjacent to a pharyngealized consonant as it is rendered lower and backer, F2 is lowered from 1500 Hz to 1000 Hz and F1 is raised from 500 Hz to 700 Hz without any transitions as emphasis runs through the whole vowel causing /a/ to become [a]. Thus both [a] and [a:] signal the presence of pharyngealization.

In summary, acoustically, the presence of a pharyngealized consonant next to the open vowels /a/ and /a:/ causes their F2 to be lowered and their F1 to be slightly raised. The back vowels /u/, /o:/ and /u:/ exhibit a falling or a rising transition next to the non-emphatic consonants depending on whether they are preceding or following it. While they exhibit no transition next to the emphatic consonants. The front vowels /i:/ and /e:/ display a long rising or falling transition of F2 next to the pharyngealized consonants



while they do not show any transition next to the non-pharyngealized cognates.

4.4 Coarticulatory Effects

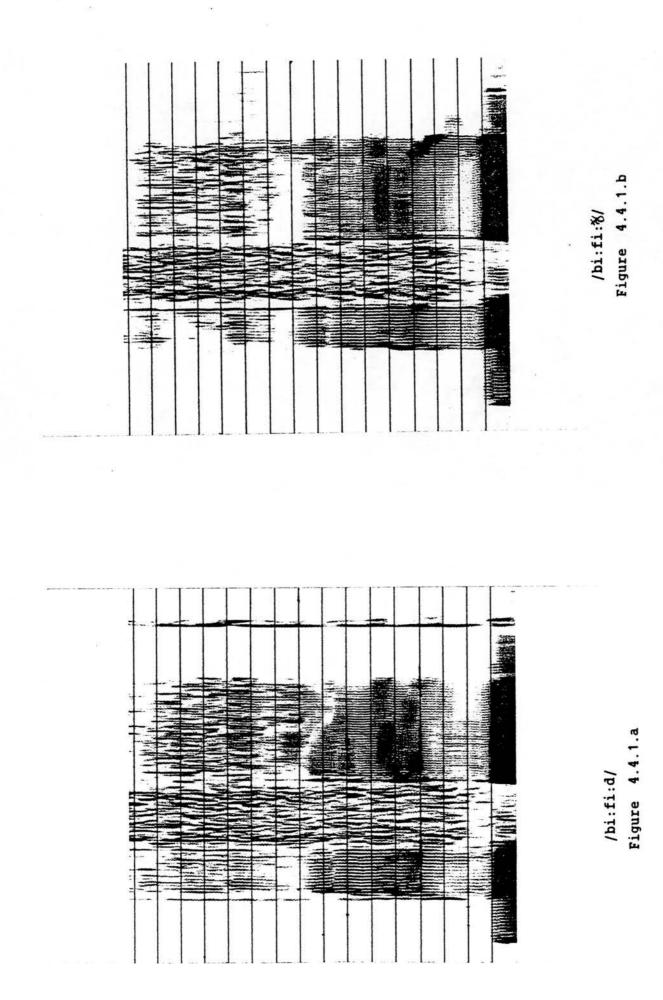
In this section the temporal scope and magnitude of anticipatory and perseverative emphatic coarticulation will be examined. This will be mainly inferred from the presence of certain acoustic cues exhibited in the spectra of segments neighbouring the phonologically emphatic consonants. As we found in the above section, vowels exhibit a low F2 value when adjacent to pharyngealized consonants. The effect of the emphatic consonants on neighbouring non-emphatic consonants is only directly evident in those consonants which have a vowel-like formant structure, that is to say nasals, liquids and voiced fricatives, as their second formant gets lowered under the influence of emphasis. But the effect of emphasis on the other consonants can only be inferred from the transitions of the vowels following or preceding them as they transmit the effect of pharyngealization to them.

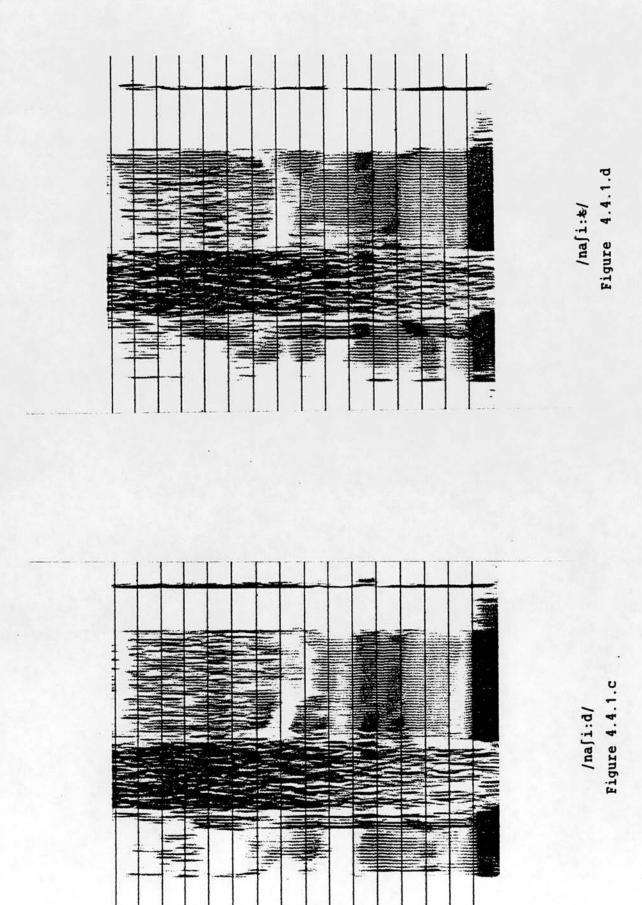
4.4.1 Anticipatory Coarticulation

Spectrograms of the words /bi:fi:d/ and /bi:fi:%/ (Figures 4.4.1.a-b) show that the effect of emphasis can spread from right to left to cover the entire word. The first /i:/ has an F2 value which is 200 Hz lower in the emphatic word without exhibiting any transition. This is probably due to the fact that it is in an unstressed position, hence it has a much shorter duration than the second /i:/ (102 msec as opposed to 212 msec). The second /i:/ starts at a steady state F2 value of 2250 Hz for about two-thirds of its duration, then it falls to 1500 Hz before /%/. Thus, in spite of the high front vowels which require an antagonistic articulatory movement to that required for the pharyngealization, emphasis did spread backwards to engulf the whole word.

Figures 4.4.1.c-d exhibit the spectrograms of the minimal words /ni \int i:d/ and /ni \int i: \pm /. It is evident that the effect of the final / \pm / spreads to affect all the four preceding segments. The adjacent /i:/ has an F2 value which ends at 1500 Hz and then rises gradually to reach its steady state value of 2200 Hz. / \int / does not block the spread of pharyngealization to the preceding short vowel /i/ as its F2 value lowered from 1750 Hz to 1500 Hz. The initial /n/ also exhibits signs of pharyngealization as its F2 is slightly lowered. This contradicts Card's 1983 results where she reports that both /i:/ and / \int / block emphasis as they neither acquire it nor transmit it.

Comparing the words /ma:fa:d/ and /ma:fa: %/ in



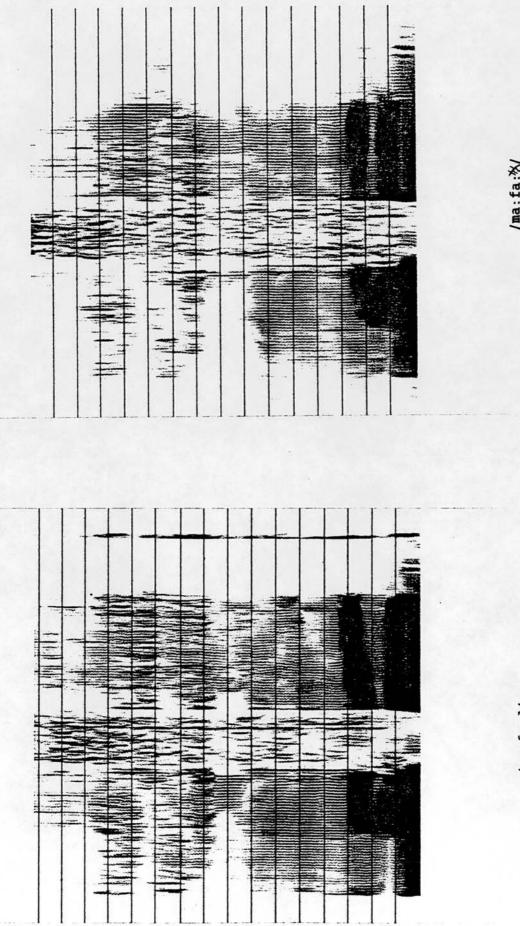


Figures 4.4.1.e-f, we notice that emphasis spreads from the final segment /%/ regressively to affect the entire word. The first /a:/ has an F2 value of 1100 Hz in the emphatic word and 1250 Hz in the non-emphatic word. F2 of the second /a:/ also drops from 1500 Hz to 1200 Hz. The first /a:/ is much shorter in duration, 125.5 msec., than the second /a:/ which has a duration of 204 msec. This is due to the fact that the first vowel is unstressed while the second is stressed.

4.4.2 Perseverative Coarticulation

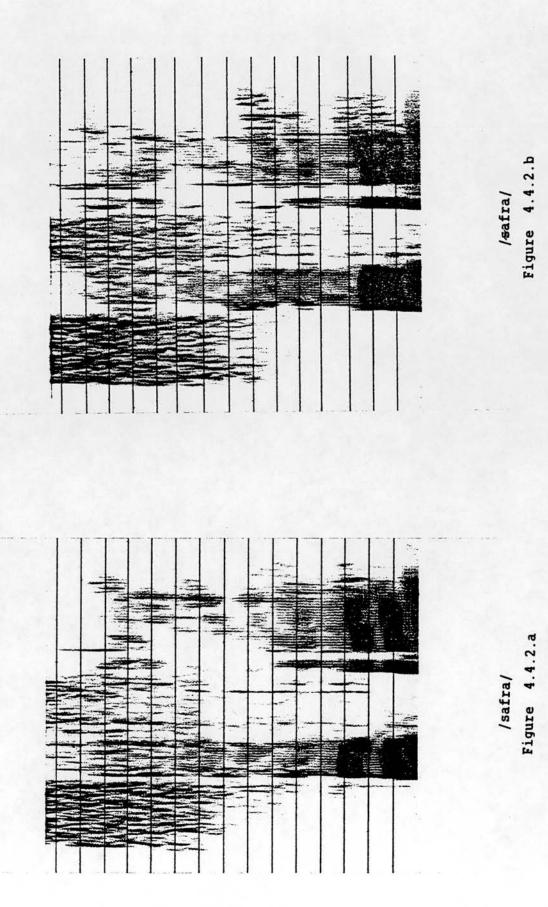
Spectrograms of the words /safra/ and /safra/, Figures 4.4.2.a-b, reveal that pharyngealization spreads forward from /s/ to cover the following four segments. F2 of the first /a/ is lowered from 1500 Hz to 1000 Hz and F1 is raised from 500 Hz to 600 Hz. F2 of /r/ is lowered from 1200 Hz to 900 Hz, and F2 of the final /a/ is lowered from 1250 Hz to 1050 Hz.


Similarly, the minimal pairs /su:mla/ and /su:mla/, /sa:matla/ and /sa:matla/, /tiba: $\int i:r/$, and / $\pm iba: \int i:r/$, Figures 4.4.2.c-h all reveal carry over emphatic coarticulation. /u:/ has a low F2 onset of 750 Hz in /su:mla/, while it has an onset of 1150 Hz in /su:mla/. F2 of /l/ is lowered from 1400 Hz to 750 Hz in the emphatic context, and F2 of /a/ is lowered from 1500 Hz



/ma:fa:%/ Figure 4.4.1.f

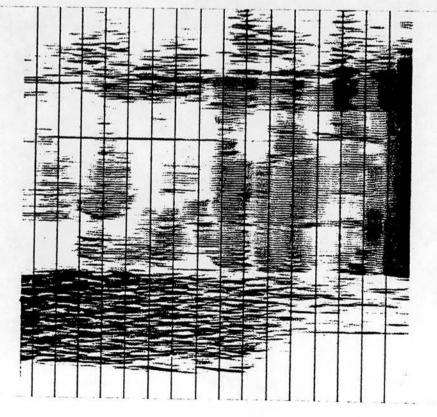
> /ma:fa:d/ Figure 4.4.1.e

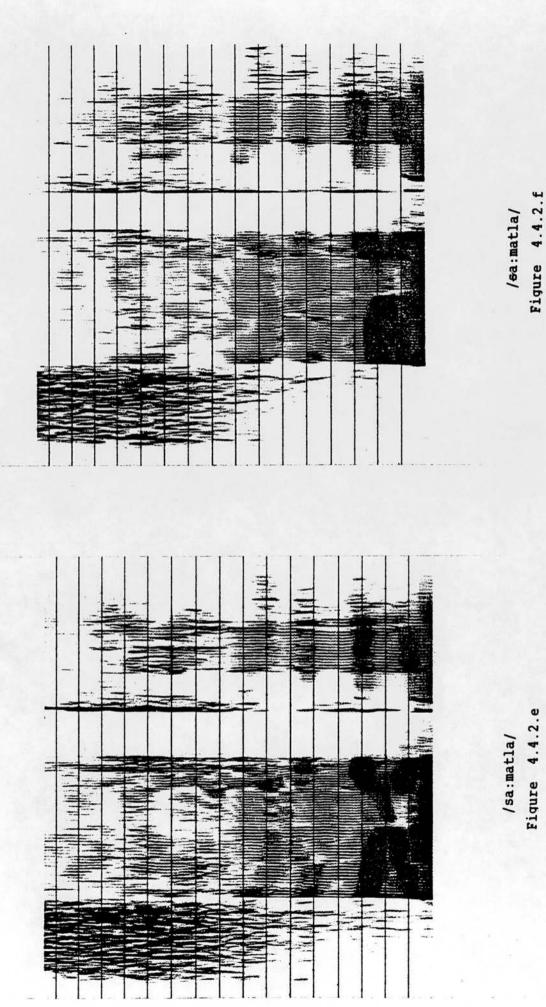






/su:mla/ Figure 4.4.2.c





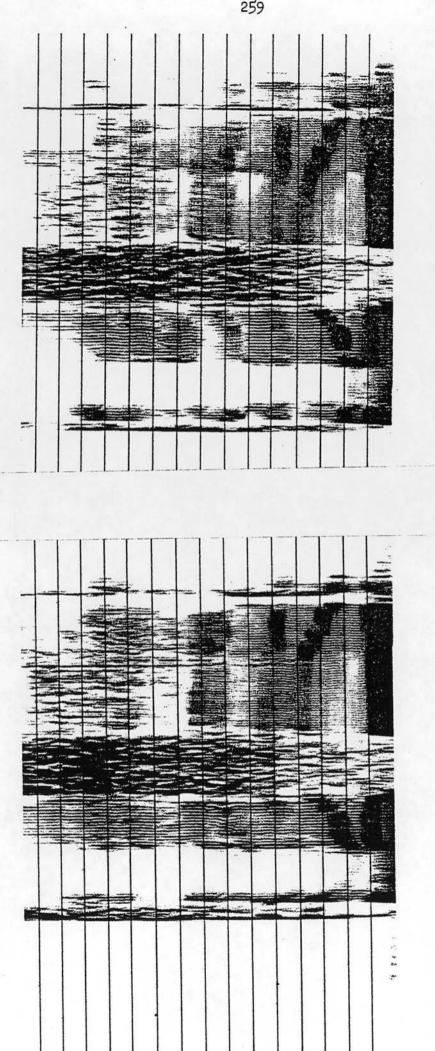
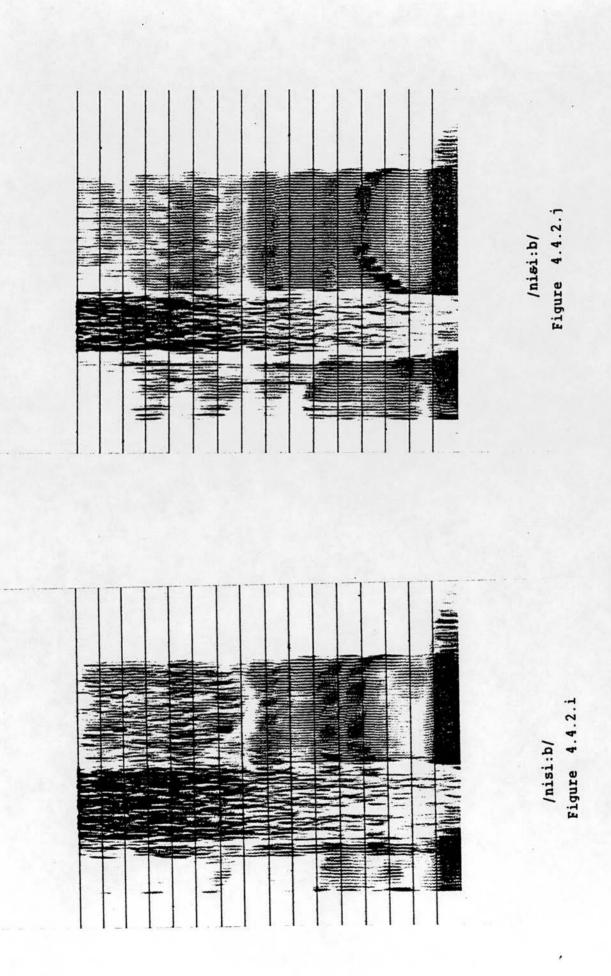


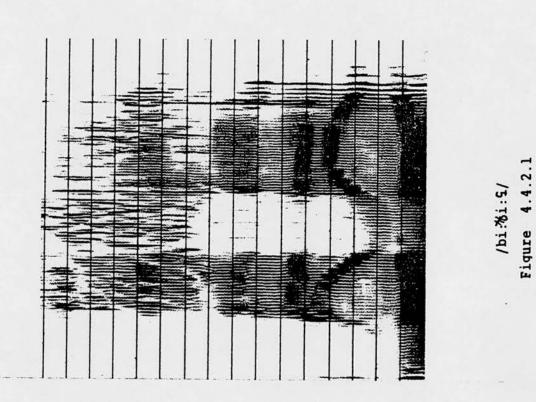
Figure 4.4.2.h /tiba:fi:r/

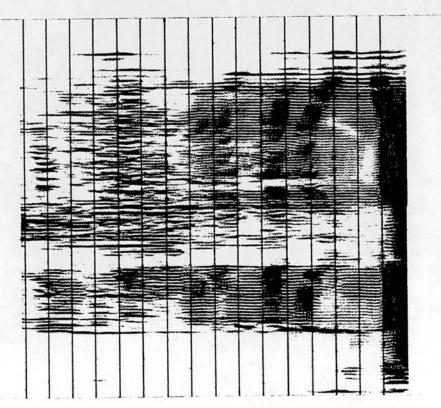
> Figure 4.4.2.9 /tiba:ji:r/.

to 1150 Hz. In /sa:matla/, emphasis spreads from the initial /s/ to engulf the entire word (6 segments), but the degree of its effect gets weaker and weaker as we progress away from the emphatic /s/. F2 of /a:/ drops from 1250 Hz to 1000 Hz, F2 of the first /a/ drops from 1500 Hz to 1250 Hz, F2 of /l/ drops from 1450 to 1300 Hz and F2 of the final /a/ is slightly lowered from 1500 Hz to 1400 Hz. The F2 value of /1/ and /a/ usually drops to 1000 Hz when adjacent to an emphatic consonant; but, in this example, being a few segments away from the phonologically emphatic segment the degree of their pharyngealization is not as extensive. In /tiba: ji:r/ and /tiba: i:r/, it is evident that /i/ is pharyngealized in the emphatic context as its F2 value drops from 1700 Hz to 1000 Hz. /a:/ exhibits a slightly lower F2 onset at 800 Hz and then rises to 1500 Hz before $/\int/./i!/$ has a high F2 onset and a short steady state at 1900 Hz before it falls in a long transition to 1150 Hz before /r/. /r/ also exhibits a slight lowering of its F2 value in the emphatic environment, indicating that it is affected by pharyngealization even though it is 6 segments away from /t/. Also /i:/ ends in a slightly lower value before /r/in emphatic context than before the /r/ in the non-emphatic context. Here the palato-alveolar sound / [/ did not block the spread of emphasis although it did not acquire it, as it has kept the onset and offset of F2 value of the adjacent vowels /a:/ and /i:/ high.

The acoustic effect of pharyngealization is bidirectional. Being in a word medial position, an emphatic consonant affects both the preceding and the exhibited in the following following segments as examples: In /nisi:b/ and /nisi:b/ (Figures 4.4.2.i-j), the effect of /s/ spreads to the left to affect /n/ which shows a lowering in its F2 value, from 1350 Hz to 1000 Hz, and affects /i/ which is lowered from 1750 Hz to 1100 Hz. It also spreads to the right to affect the following /i:/ as its onset is lowered from 2000 Hz to 1250 Hz, and its steady state is also slightly lowered. The pair /bi: bi: c/ and /bi: bi: (Figures 4.4.2.k-1) clearly displays the effect of /% on the adjacent vowels. It causes a long falling transition for the preceding vowel, from 2250 Hz to 1250 Hz, and a long rising transition for the following vowel, from 1500 Hz to 2000 Hz. Its effect on the preceding vowel is more dramatic than on the following vowel. This may be due to the fact that the preceding vowel is unstressed or could be signalling that anticipatory coarticulation is stronger than carryover coarticulation. The effect of /tt/ in /Xatte:ta/ and /Xaffe:na:/ (Figures 4.4.2.n, 4.2.h), cover both the preceding and the following segments. In both words F2 of /X/ is lowered from 1500 Hz to 1250 Hz. F2 of the preceding /a/ is lowered to approximate F1. /e:/ has a low onset of 1250 Hz before it rises to its steady state value of 1750 Hz. The final /a/ has a low F2 value in the first







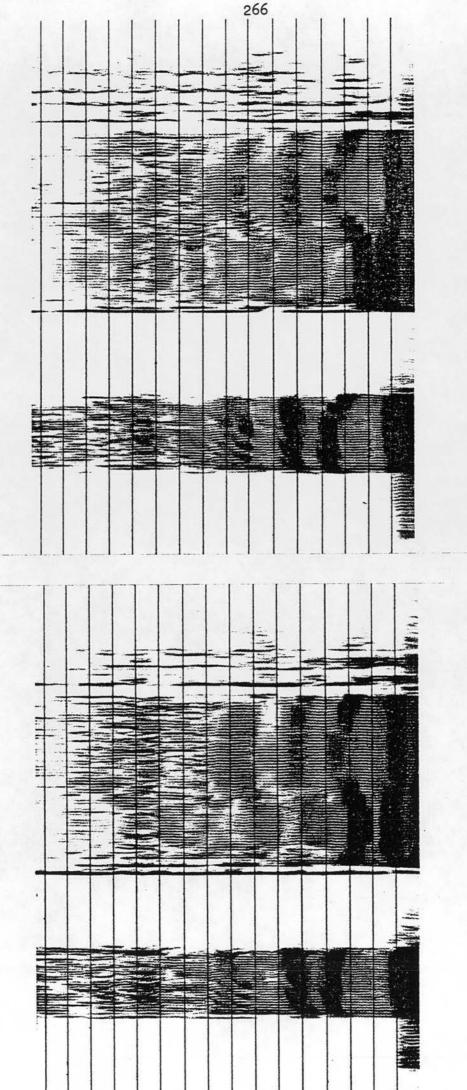
/bi:%i:5/ Fiqure 4.4.2.k /Xalle:ta/ Fiqure 4.4.2.m

264 THE REAL -

/Xałłe:ta/ Figure 4.4.2.n word and high F1 in the second word.

4.4.3 The Effect of Word Boundary

acoustic investigation The result of our of emphatic coarticulation demonstrates that the effect of emphasis does spread to cross a word boundary. This contradicts the results of most previous investigators of emphasis of Arabic who claimed that emphasis does not cross a syllable boundary (Harrell 1957, Lehn 1963, and Ali and Daniloff 1972) or a word boundary (Ghazeli 1977, Card 1983). Ghazeli confirms that "while a backing gesture can extend over an entire word (400 to 600 msec), it will not extend over 15 msec across a word boundary" (p.183). Our spectrographic data reveals that the effect of emphasis can travel backward or forward across word boundaries. If a word ends in an emphatic consonant, the initial segment of the following word is affected; and similarly, if a word begins with an emphatic consonant the last segment of the preceding word is affected. This is illustrated by the following minimal phrases. The two-word phrase /be:t ta:jir/ (Figures 4.4.3.a-b) shows that /e:/ of the first word is pharyngealized as it ends in a much lower F2 value of 1500 Hz as opposed to 1800 Hz in the non-emphatic phrase. This indicates that the final /t/ of the first word has been assimilated to the




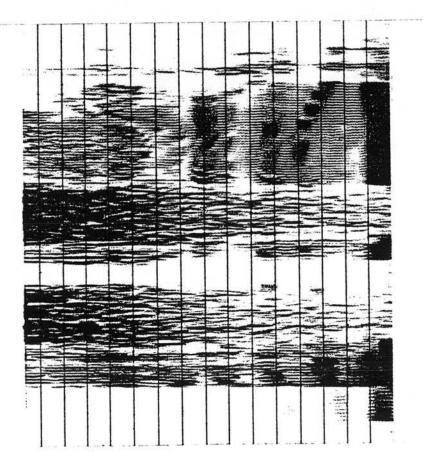
/be:t &a:jir/ Fiqure 4.4.3.b

/be:t ta:jir/ Fiqure 4.4.3.a

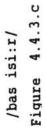
initial /t/ of the second word, thus spreading its effect across the word boundary to /e:/. The effect of $/\frac{1}{2}$ also spreads to the right to cover all the segments as they all exhibit a lower F2 value. The phrase /bas isi:r/ (Figures 4.4.3.c-d) illustrates also that pharyngealization effect can cross word boundary from right to the left inspite of the fact that the front vowel /i/ separates the two words. The effect of /s/ crosses the word boundary to affect the vowel /a/ of the preceding word even though they are 220 msec. apart. The F2 value of /a/ drops from 1500 Hz to 1250 Hz and F2 of /i/ drops from 1850 Hz to 1600 Hz and the following /i:/ has a low F2 onset of 1400 Hz and a low end of 1200 Hz as opposed to 1900 Hz and 1350 Hz respectively in the non-emphatic environment. Thus the coarticulatory anticipatory effects of emphasis extend across word boundaries.


Similarly, the coarticulatory carryover effects of emphasis can extend across word boundaries as it is demonstrated in the phrase /hat ismi/ (Figures 4.4.3.e-f). The word final /t/ spreads its effect across to the word initial /i/ and causes its F2 to fall from 1700 Hz to 1250 Hz. In /Xas ami:ni/ (Figures 4.4.3.g-h), the coarticulatory effect of the word-final /s/ crosses to the word-initial /a/ and causes its F2 value to drop from 1500 Hz to 1250 Hz. Also comparing /bi:fid ilma:j/ with /bi:fit ilma:j/ (Figures 4.4.3.i-j), we find that /%/ which terminates the first word affects /i/ which initiates the second word

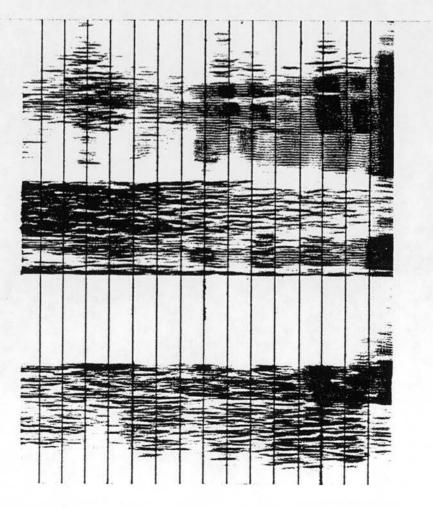




/bas ici:r/ Figure 4.4.3.d

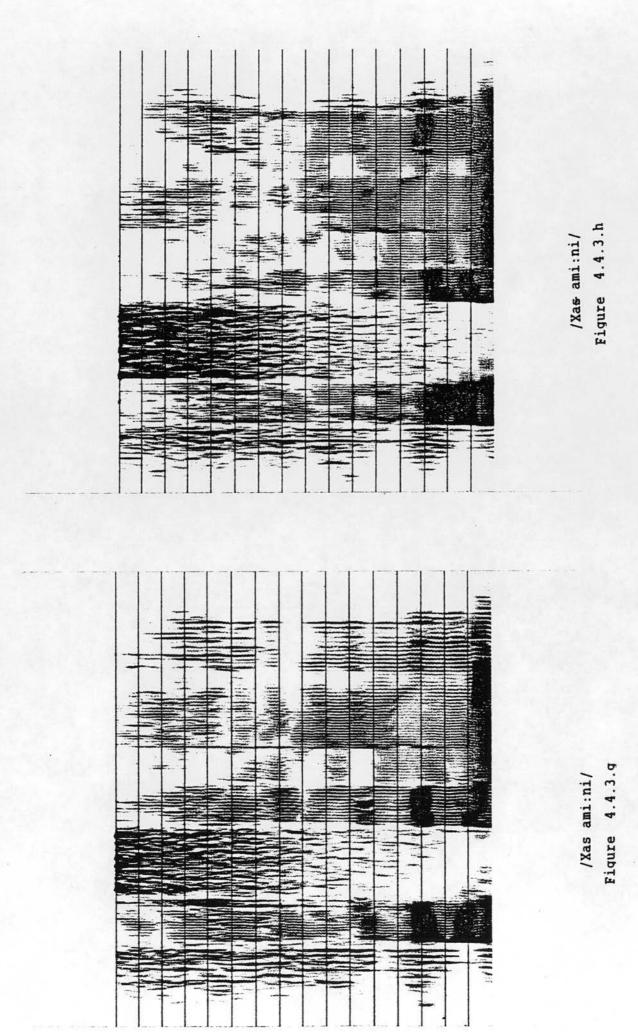








/hat ismi/ Figure 4.4.3.e

Figure 4.4.3.f







and causes the lowering of its F2 value from 1750 Hz to 1250 Hz.

fact that the coarticulatory effect The of pharyngealization pervades regressively and progressively across word and syllable boundaries leads us to consider emphatic coarticulation to be a low level phenomenon, in terms of speech production control system, from the point of view of the control system, all that the system needs to know is the location of the phonologically segments. The domain of emphatic emphatic pharyngealization is then soley a matter of articulatory control, without any need for access to information about the location of boundaries of higher order units such as words and syllables. In this sense the place of emphasis the speech production control system is in quite different in QA from its role in other dialects of Arabic researched so far. Although the speech production control system is thus rather simple in this regard in QA, the articulatory and timing characteristics of performance are quite complex. As we have said earlier, emphasis requires a rather complicated manoeuvre of the vocal organs to achieve the necessary configuration. They have to attain the secondary stricture which requires tongue lowering and backing, then they have to attain the primary stricture which involves tongue tip and blade. This complex configuration requires a certain

time to be achieved, depending on the nature of the other neighbouring segments, it can not be achieved suddenly, but only gradually. Thus the assimilatory effect of emphasis starts further away from the phonologically emphatic consonant and gets stronger and stronger as we proceed towards it. Once the optimal configuration required for the emphatic consonant is achieved it is not terminated suddenly either. The primary stricture is the first to be dissolved as tongue tip and blade move quickly towards the posture required for the following segment; the secondary stricture lasts for a longer duration as the massive back of the tongue is not as briskly mobile as tongue tip and blade. Thus, the following segments get coloured by pharyngealization which fades away gradually as we move away from the phonologically emphatic consonant. Thus, the phonologically emphatic consonant represents the maximum realization of emphasis which spreads phonetic increasingly towards or diminishingly away from the emphatic consonant regardless of syllable or word boundaries.

CHAPTER FIVE

THE PHARYNGEAL CONSONANTS

All dialects of Arabic contain two pharyngeal phonemes, one is the voiced /S/ and the other is the voiceless /L/ and, traditionally, both of them are described as fricatives.

In spite of the difficulties in examining the nature of these two pharyngeal consonants, in terms of their place and manner of articulation, as they are both produced in an inobservable and unaccessible area of the vocal tract, that is the pharynx, attempts have been made to describe these two pharyngeals since the Middle Ages. Ibn Si:na: (980-1037 AD) writes in his 'Risa:lah' on the points of articulations of Arabic speech sounds describing the process involved in producing the pharyngeal /6/(/S/) and /h/(/t/): "In the production of /6/, the obstruction (of the air stream) is again incomplete, but now (the expulsion of the air) is forceful, being driven through the deepest place in the throat, at the opening of the larynx, (where) it is most yielding and most liable to stretch. The expulsion of the air is straight forward so that it agitates and shakes that yielding part equally in all directions; yet without there being any forcing apart or branching. Thus numerous acute sounds which blend togather with the tone and roughen it with the kind of roughness there is in the

(sounds) /kh/ and /gh/, may be produced through the interstices of its parts. In (the production of /6/) the arytenoid cartilage is wide open (while) the nameless cartilage is (only) half way so. Although /h/ shares with /6/ (the place and fashion of articulation), it differs from it in the form of the point of articulation, in the (amount of) obstruction, in the strength (of the air stream), and in the place where the air is released. The opening between the two lower cartilages is narrower (than it is in the production of /6/) and the air is expelled with a greater forward inclination. (The air) strikes the same border of the concave place which the air of /6/ hits while being expelled, and it also strikes that solid edge. The upward pressure (of the air) is also stronger. (This) forces the yielding membrane, making it advance forwards, and causes there in a forcing apart and an out-branching contrary to what (happens while) /6/ (is being produced), and this is the reason why there is heard there a certain roughness produced by weak acute sound, which mingles (or blends) with the tone. /6/ is deeper in the throat, in the place where the air involved in vomiting is located, while /h/ is at the place where the air for clearing the throat is located." (Semaan 1963, pp. 35-37).

With the introduction of x-ray and spectrography techniques in the field of phonetics, interest in the physiological and acoustic properties of the pharyngeal

consonants in different dialects of Arabic began in the late Nineteen Sixties onward. Klatt and Stevens (1969) studied the acoustic properties of the pharyngeal and uvular consonants in the dialect of Lebanese Arabic and came to the conclusion that "there is a class of consonants, with a constriction well back in the vocal tract, having the distinctive property that F1 is high and is relatively close to F2. This property distinguishes the pharyngeal consonants from consonants with a more anterior constriction position, all of which are characterized by a low-frequency first formant ... there are two subclasses within the class of pharyngeal consonants: a more posterior one with a low F3, which is the lowest formant that is excited by noise in the case of a fricative, and a more anterior one with a high F3, which is characterized by excitation of F2 when there is friction noise at the constriction. The more posterior of these two constriction positions is usually called a pharyngeal consonant, and the more anterior one is a uvular consonant." (p.210). They also found that the difference between the glottal consonants /h/ and /2/ and the pharyneal $/\hbar$ and $/\varsigma$ is that the glottal consonants exhibit "no formant transitions at the vowel onsets" (p.211).

Delattre (1971) defines a pharyngeal sound as that "in which the root of the tongue assumes the shape of a bulge and is drawn back towards the vertical back wall

of the pharynx to form a stricture. This radical bulge generally divides the vocal tract into 2 cavities, one below extending from the stricture to the glottis, the other above extending from the stricture to the lips" (p.129). In his study, Delattre examines the pharyngeal features in the consonants of five languages: Arabic, German, French, Spanish and American English through x-rays and spectrograms. In Arabic he investigated the pharyngeals in the speech of a Lebanese. His x-ray film showed that /S/ is "produced with a very low stricture between the tongue root and the pharyngeal wall" (p.133), and that the stricture for $/\hbar/$ is "very low (even lower than for /S/, and its pharyngeal cavity is very small (even smaller than for (ς)). The pharyngeal stricture is also narrower for $/\hbar/$ than for $/\varsigma/$, which is to be expected since in the absence of voicing, the friction noise must be loud enough to carry the load of perception alone. The back of the tongue is cambered, as if the radical bulge toward the lower pharynx forced a compensating hollow above it" (p.134). Acoustically, his results confirm those of Klatt and Stevens in that both $/\hbar$ and $/\varsigma$ exhibit a high first formant which approximates the relatively low second formant.

Hetzron (1969) cites Delattre as describing the pharyngeal consonants of an Iraqi speaker as articulatory having "three motions in common: (a) the root of the tongue backed very sharply toward the lower part of the

pharyngeal wall; (b) the larynx rose considerably ...; (c) the uvula ... lowered far down along the root of the tongue and curled up its tip as if to vibrate" (p.72).

In his acoustic and motion-picture x-ray investigation of the pharyngeal sounds in Standard Arabic as said by an Iraqi speaker, Al-Ani (1970) describes $/\hbar/$ as a "voiceless pharyngeal constricted fricative" and that in producing it the constriction is "formed by the dorsum of tongue against the posterior wall of the pharynx" (p.60). He also found that the "most common allophone of / ς / is actually a voiceless stop and not a voiced fricative" (p.62).

Ghazeli (1977) carried out a cinefluorographic, acoustic and airflow examination of the pharyngeal consonants in Tunisian Arabic. Physiologically, he found that they exhibited "an elevation of structures at the base of the pharyngeal cavity and a compression at the anterior-posterior dimension of the pharyngeal cavity below the epiglottis. The larynx is generally raised approxima tely 9 mm from rest position, and 7 mm from the posture it generally assumes during speech ... Movements of the hyoid bone during the production of pharyngeals are most unpredictable and do not seem to follow any particular pattern. Although an anterior displacement of the hyoid bone of about 2 mm is observable in most instances, horizontal movements can vary from 0 to 4 mm ... the soft palate streches as if its

lower tip is being pulled downward ... the upper posterior tip of the velum slides down the pharyngeal wall but remains in contact with it" (pp.36-39). His airflow measurements showed "no nasal leak during the production of pharyngeals." (p.41). Acoustically, Ghazeli found that /S/ exhibits formant frequencies similar to those of vowels with the vertical spikes being "further apart in [S] than in vowel formants" (p.43). Next to /a/, /S/ was found to have the following average formant frequencies: F1 900, F2 1450, F3 2300; next to /i/ F1 700, F2 1700, F3 2700; and next to /u/ F1 650, F2 1300, F3 1700. As for $/\hbar/$, it was found to be characterized by "strong non-periodic noise but with visible formant structure" (p.45). It has the following formant frequencies next to /a/ F1 1100, F2 1700, F3 2300; next to /i/ F1 700, F2 1800, F3 2700; and next to /u/ F1 550, F2 1100, F3 1700.

Catford (1977) distinguishes two types of pharyngeal articulation : a faucal type in which "the part of the pharynx immediately behind the mouth is laterally compressed, so that the faucal pillars move towards each other. At the same time the larynx may be somewhat raised" and a pharyngeal type in which "the root of the tongue, carrying with it the epiglottis, moves backwards to narrow the pharynx in a front-back dimension" (p.163). The first type seems to be characteristic of the pharyngeal sounds in Caucasian languages while the second type seems to be characteristic of the pharyngeal sounds

in Arabic.

7

In their fibreoptic endoscopic investigation of the pharyngeal consonants in Hebrew, Laufer and Condax (1981) found that during the production of $/\hbar/$ and /S/ "the only structure we see moving to any large extent is the epiglottis, although we can also see smaller movements of the lateral pharyngeal wall that bring it against the lateral edge of the epiglottis. The back of the tongue is seldom seen, and when it is visible in the field of view, it is nevertheless much farther from the pharyngeal wall than is the epiglottis. Thus 'pharyngeal' articulations are clearly made by the epiglottis; in all cases, we see it moving towards the posterior pharyngeal wall" (p.47). Thus they come to the conclusion that the epiglottis is the primary active articulator in the production of the pharyngeal consonants. $/\hbar/$ is described by them as "fully voiceless and well fricated" (p.47), and that its stricture is "made by the epiglottis against the pharynx, and it no way involves the tongue" (p.49). /S/ they say is phonemically a voiced fricative which "has a number of phonetic realizations ranging from stop to semi-vocalic glide" and that "it has a number of different articulations varying between narrow opening to complete closure. What all the articulations have in common is the fact that they are made between the epiglottis and the posterior pharyngeal wall and may involve contact between the epiglottis and the arytenoids" (p.51).

Adamson (1981) examined the acoustic characteristics of the pharyngeal consonants in Sudanese Arabic. Her results showed that /S/ has the following average formant frequencies when preceding /a/ F1 580, F2 1440; when preceding /i/ F1 500, F2 1600; and when preceding /u/ F1 475, F2 1150. While /ħ/ showed the following average formant frequencies when preceding /a/ F1 650, F2 1450; when preceding /i/ F1 433, F2 1800; and when preceding /u/ F1 460, F2 1050. She found great differences between the subjects in the realization of / while there was much less variation between them in the realization of /ħ/. She comes to the conclusion that "/ħ/ is an epilotto-pharyngeal fricative and $/\S$ / an epiglotto-pharyngeal stop, with approximant and a creaky voice allophones, being the results of uncompleted gestures towards a stop" (p.95).

Laradi (1983) conducted an extensive investigation of the pharyngeal consonants in Libyan Arabic using videofluorography, xeroradiography, endoscopy and aerometery techniques. She found that both $/\hbar$ / and $/\varsigma$ / exhibit a "very considerable constriction of the pharyngeal cavity at the level of the epiglottis, an anteroposterior one made by the retraction of the epiglottis towards the back wall of the pharynx-(possibly coupled with a forward movement of the back wall of the pharynx itself). Also, a lateral constriction made by the side walls of the pharynx, which enclose

against the epiglottis" (p.294). Her airflow investigation revealed that "there is a nasal airflow for $/\hbar$ / and $/\varsigma$ /, whether there is a nasal sound in the utterance or not with more nasal airflow for $/\hbar$ / than for $/\varsigma$ /" (p.129). This was only true for the male subject, as the data of the female subject showed no such nasal airflow unless in the neighbourhood of a phonologically nasal consonant.

<u>5.1</u>

The Physiological characteristics of the Pharyngeal Consonants in QA

A xeroradiographic experiment was carried out in the Middlesex Hospital, London, to investigate the place of articulation of the pharyngeal sounds $/\hbar/$ and $/\varsigma/$ in QA and the role of the lips, tongue, velum, epiglottis, hyoid bone, larynx and the pharyngeal walls in their realization.

Xeroradiography is "a relatively new x-ray imaging technique in which the conventional film is replaced by a charged selenium-coated plate. After exposure, the visible image is produced by electrostatic powder-cloud development. The electrostatic development process leads to edge-enhancement of the image ... which improves visualization of detail in low contrast areas ... and increases exposure latitude, i.e. enables bone and soft

tissue detail to be observed simultaneously. These features, combined with low radiation dose ... suitable for use with volunteer informants ... make it attractive for viewing the vocal tract, where soft tissue, airway and bone all make important contributions" (MacCurtain 1981, p.25).

Two subjects took part in this experimant, one female (FB) and the other male (HJ), who were seated comfortably on a chair. Nine lateral xeroradiograms were taken for each of the two subjects. The first exposure was taken with the articulators being in their 'at rest' position. The second and the third were taken while the subject was producing /ħ/ in the words /ħi:li/ and /ħu:t/; the forth, fifth, sixth and seventh exposures were taken while the subject was articulating /\$/ in /\$i:d/, /\$u:d/, /na\$am/ and /na\$am/ respectively; the eighth was taken while the subject was producing /s/ in /sa:d/; and the ninth while producing /\$/ in /\$a:d/. Here we will be only concerned with /ħ/ and /\$/ as we have already examined /s/ and /\$ and /\$ and for three.

The exposure time was very brief, less than 0.2 seconds per image. The radiation dose was 3m Gy (300 m Rad) per exposure. This value is one tenth of the permissible dose to the neck as required by the Middlesex Hospital Ethnical Comittee (MacCurtain 1981).

The xeroradiograms were taken while the speaker were trying to maintain an articulatory posture for the

relevant sound in the word. Consequently the data may not provide a valid description of the pharyngeals as they occur in natural speech. However the general consistency of the images both across the two speakers and within each subject tend to confirm the validity of the xeroradiograms.

Measurement

Tracing was made of all the still life size blue and white prints. The 'at rest' posture was chosen for reference by superimposing each tracing on it and the contrastive gestures were studied in relation to it. Aligment was made by using two fixed reference points: the 'A' point (which is the thin projection of the alveolar ridge) and the 'Bolton's Notch' in the base of skull.

Certain points of reference were chosen and the distances between them were measured in mm and a comparison was made in relation to those in the 'at rest' position and the other sounds. The following are the anatomical parameters chosen for measurements (see Figure 5.1):

Minimum vertical distance between the upper and lower lips.

2. Vertical distance between the tongue and the palate at narrowest point

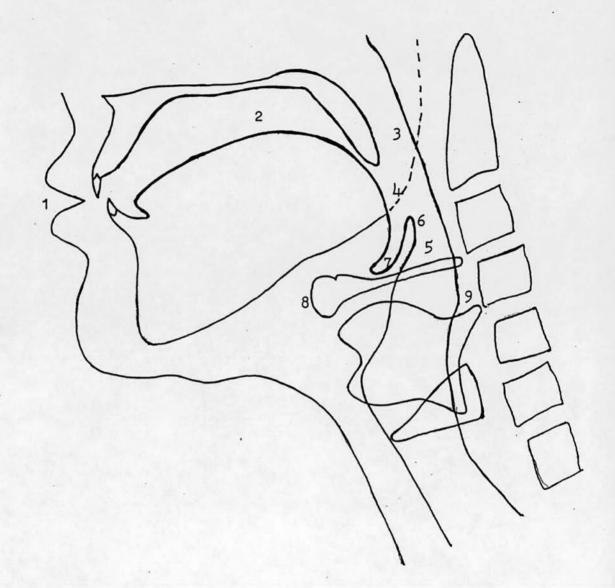


Figure 5.1

Anatomical parameters chosen for measurements

,

3. Minimum horizontal distance between the soft plate and the back wall of the pharynx.

4. Horizontal distance between the tongue and the posterior pharyngeal wall at narrowest point.

5. Horizontal distance between the epiglottis and the back wall of the pharynx at narrowest point.

6. Horizontal distance between the epiglottis tip and the pharyngeal wall.

7. Maximum anteroposterior dimension of the vallecula.

 Horizontal distance between the top of the front of the body of the hyoid bone and the nearest cervical vertebra.

9. Horizontal distance between C2, C3 and C4 and the pharyngeal wall. (MacCurtain 1981; Laradi 1983).

Tables 5.1.1 and 5.1.2 show the results of the measurements of the pharyngeal sounds parameters for both speakers.

5.1.a

The Physiological Properties of /ħ/

Comparing the 'at rest' xeroradiogram (Figure 5.1.a.1) with that of $/\hbar$ / in $/\hbar$ i:li/ (Figure 5.1.a.2), as said by FB, we notice that the constriction for $/\hbar$ / takes place in

Parameters	1	2	3	4	5	6	7	8	9
At Rest	10	4	12	9	2	5	4	34	553
ħi:li	18	5	0.5	1	1	2	1	37	659
ħu:t	5	10	0	6	2	6	3	39	5 4•5 6
Si:d	17	7	1	4	0.5	3	2	38	659
Lu:q	3	12	1	2	1	5	1	38	6 5 7
nagam	-	8	3	7	1	3	3	34	6 5•5 10
nəî d m	15	12	1	1	0	0	0.5	35	6 5.5 10

Table 5.1.1

Measurements of the anotomical parameters Subject FB

Parameters	1	2	3	4	5	6	7	8	9
At Rest	0	13	11	16	8	16	4	46	6 4.5 10
hi:li	4	6	0	6	3	8	4	55	5 6 11
ħu:t	2	10	0	11	3	8	4	49	5 4 6
Şi:d	5	11	0.5	11	4	7	5	48	4.5 4 5
çu:d	2	13	٥	11	. 3	6	5	48	445
nəfəm	-	11	6	14	5	8	7	48	4•5 4 5
na Sîam	-	12	5	11	1.5	5	5	49	5 5 10

Table 5.1.2

Measurements of the anatomical parameters Subject HJ

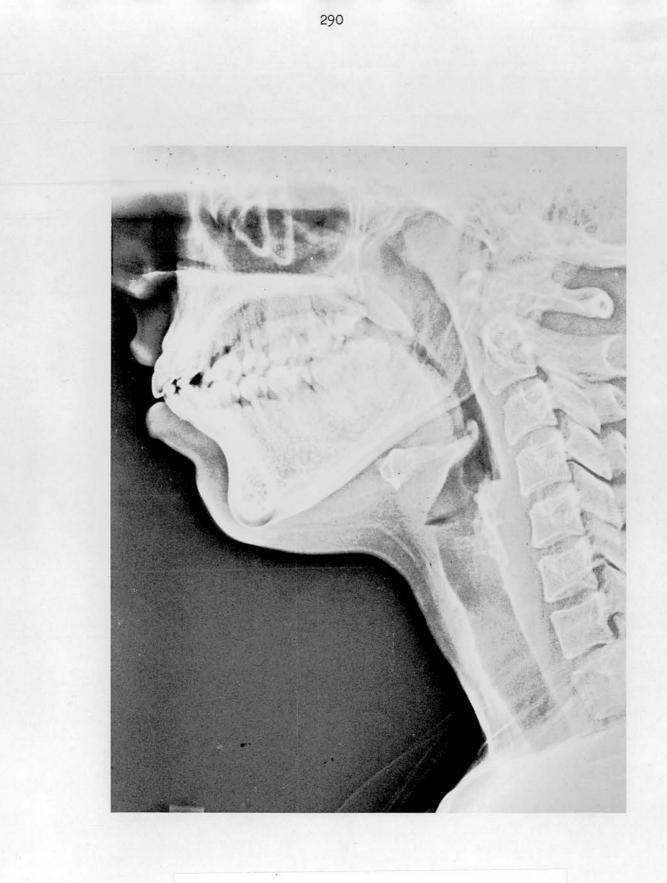


Figure 5.1.a.1: The articulators in the 'at rest' position. Subject FB

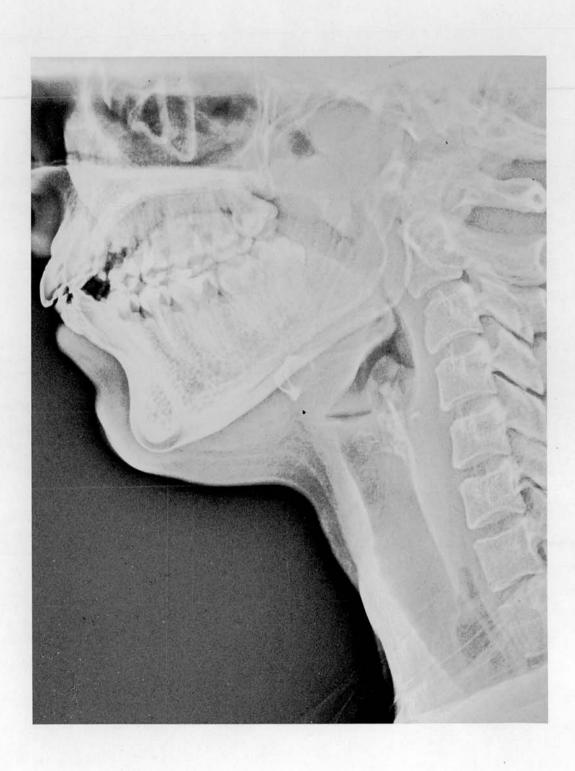


Figure 5.1.a.2 / ħ/ in / ħi:li/ ´trick´
as said by FB

the middle of the pharynx between the epiglottis and the posterior wall of the pharynx at the level of the area between C2 and C3 (C= body of cervical vertebra) leaving a very narrow gap of about 1 mm wide. The larynx is raised by about 8 mm from its 'rest' position. The hyoid bone is displaced upward by about 3 mm and forward by about 5 mm with its horns pointing towards the area between C2 and C3 while they point towards the middle of C3 in the 'at rest' posture. Tongue root is retracted inferiorly and posteriorly to approximate the pharyngeal The epiglottis is bunched up against the root of wall. the tongue probably as a result of the pressure exerted on it by the downward movement of the tongue and the upward movement of the larynx, thus constricting the epiglottis and the vallecula at the base of the epiglottis. Epiglottis tip is in contact with tongue root. The soft palate bunches up against the posterior pharyngeal wall leaving a very narrow velopharyngeal opening of about 0.5 mm wide, compared to 12 mm wide in 'at rest' posture; the uvula hangs away from the wall of the pharynx. Tongue dorsum takes the shape required for the following front vowel /i:/ with its tip lying behind the lower front teeth. The lips are spread in anticipation of the following vowel.

Comparing $/\hbar$ in $/\hbar$ u:t/ (Figure 5.1.a.3), as said by FB, with that of $/\hbar$ i:li/ one notices that the area of constriction is much lower (about 5 mm) and not as big



Figure 5.1.a.3 / ħ/ in / ħu:t/ `whale`
 as said by FB

narrow as that for /hi:li/. The 2 mm wide and constriction takes place between the epiglottis and the pharyngeal wall at the level of C3. The larynx is much lower, almost as low as for the 'at rest'. The hyoid bone is displaced by about 2 mm forward with its horns pointing towards the front top of C3. The ventricle is slightly more open. The epiglottis is not as tightly bunched up with its tip curling forward without touching tongue root. The soft plate assumes a similar posture, but its contact with the pharyngeal wall seems to be a bit firmer at the top. Tongue body is lowered to the floor of the mouth with its back raised towards the pharyngeal wall. The lips are rounded in anticipation of the rounded back vowel /u:/.

Comparing the 'at rest' xeroradiogram (Figure 5.1.a.4) with that of $/\hbar$ / in $/\hbar$:li/ (Figure 5.1.a.5), as said by the second speaker HJ, we find that they exhibit a similar configuration as those of FB. The area of constriction takes place between the epiglottis and the back wall of the pharynx at the level of C3, leaving a narrow airway passage of about 3 mm wide, compared to 8 mm wide when 'at rest'. The larynx is raised by about 6 mm from 'at rest'. The hyoid body is tilted downward while its horns are tilted upward to the level of C3. The root of the tongue is pushed backwards leaving a 6 mm gap between it and the pharyngeal wall. The shape and size of the epiglottis change dramatically during the



Figure 5.1.a.4: The articulators in the 'at rest' position. Subject HJ

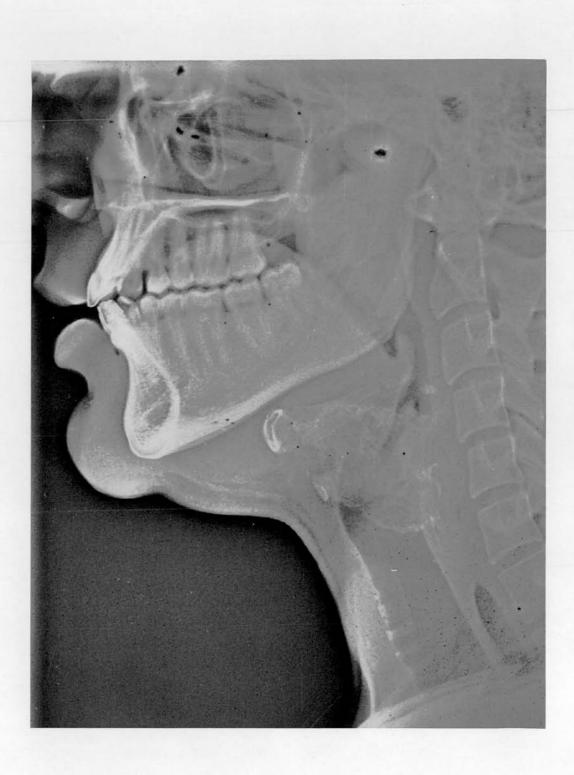


Figure 5.1.a.5 / ħ/ in / ħi:li/ ´trick´
as said by HJ

articulation of /ħ/. In 'at rest' the epiglottis is about 20 mm long, in an upright shape with its tip uncurled and about 4 mm away form tongue root. While during the articulation of $/\hbar$ the epiglottis bunches up and gets shortened to about 6 mm long, its tip curls forward without touching the tongue. This dramatic change is due to the pressure exerted on it by tongue root retraction and larynx raising . The soft palate leaves its 'rest' position, where it lies resting on tongue back and leaving an 11 mm wide naso-pharynx passage, and bunches up against the pharyngeal wall where it gets in contact with it while its tip curves away towards the Tongue front raises against the back of the tongue. middle of the hard palate anticipating the following high front vowel /i:/. The lips are spread.

In /ħu:t/ (Figure 5.1.a.6), as said by HJ, we can see that the larynx is lowered down in the pharynx, even lower than 'at rest' position by about 4 mm, an about 10 mm lower than in /ħi:li/. The hyoid body and horns are lowered by about 5 mm than 'at rest' with the horns pointing towards C4. The place of constriction is also lower in the pharynx, at the level between C3 and C4. The epiglottis has more or less the same shape as for /ħi:li/, but it is much thinner, probably stretched by the pulling down action of the larynx. The back and root of tongue are retracted backward, but not as much as in /ħi:li/. The velum curves up against the posterior wall



Figure 5.1.a.6 / ħ/ in / ħu:t/ ´whale´ as said by HJ of the pharynx. Tongue tip and front are lowered down in the mouth, while tongue back rises and slops backwards with the narrowest point being between tongue back and the far end of the hard palate in preparation for the following back vowel. The lips are rounded.

5.1.b.

The physiological Properties of /S/

Analysis of /S/ in /Si:d/ (Figure 5.1.b.1), as said by FB, shows that it has a similar configuration to that of /ħ/, the main area of constriction takes place between the epiglottis and the posterior pharyngeal wall at the level of the area between C2 and C3. The larynx is not as highly raised as that for /hi:li/, but it is about 4 mm higher than 'at rest' position and about 4mm lower than /ħ/. The hyoid bone is raised for about 2 mm from its 'at rest' with its horns pointing toward the area between C2 and C3, but it is not as anteriorly displaced as in $/\hbar/$. The epiglottis is not as tightly constricted as in /hi:li/, its tip is uncurled and moving away from tongue root towards the pharyngeal wall where it leaves a very narrow passage between them, about 0.5 mm wide. Tongue back and root are not as much retracted as in /hi:li/ where the constriction between tongue root and



Figure 5.1.b.1 / \circlet in / \circletion i:d/ `festival`
as said by FB

pharyngeal wall is about 1 mm wide, while it is 4 mm wide in $/\Si:d/$. The soft palate is raised towards the pharyngeal wall, but without causing a naso-pharyngeal closure as it leaves a narrow gap of about 1 mm wide. Thus /\$/ has a wider velic opening than $/\hbar/$ and also has a flatter tongue position. The lips are spread.

 $\langle \varsigma \rangle$ in $\langle \varsigma u:d \rangle$ (Figure 5.1.b.2), as said by FB, has a similar conFiguration as $/h \rangle$ in $/hu:t \rangle$. The larynx is not at all raised from its 'at rest' posture, it is even slightly lower. The ventricle is more open than in $/\varsigma i:d \rangle$. The hyoid bone is about 4 mm lower than 'at rest' and 6 mm lower than $/\varsigma i:d \rangle$ and its horns point towards C3. The epiglottis is more bunched up and the vallecula is constricted. The constriction between the epiglottis and the wall of the pharynx is 1 mm wide and takes place at the level of C3. The passage between the back of the tongue and the pharyngeal wall is much narrower and bigger for $/\varsigma u:d \rangle$ than for $/\varsigma i:d \rangle$. The nasopharynx is open. Tongue front and tip are down on the floor of the mouth while tongue back is retracted. The lips are rounded.

Figure 5.1.b.3 represents /\$/ in /na\$am/. It has a raised larynx, about 4 mm higher from its rest position. The ventricle is open but slightly narrower. The hyoid body takes the same position as when it is 'at rest' while its horns are slightly tilted upward towards the upper edge of C3. The epiglottis uncurls and constricts



Figure 5.1.b.2 / s / in / su:d/ `stick`
 as said by FB



Figure 5.1.b.3 / r / in /na r am/ 'yes' as said by FB the pharynx at the level of the area between C2 and C3 leaving a 1 mm wide passage. The vallecula and the airway passage are narrowed by the posterior movement of the tongue. The soft palate bunches up but leaves the nasopharynx widely open (about 3 mm wide) as a result of the nasal consonants in the utterance. The tongue takes the posture required for the vowel /a/ with its highest point being central. The lips are neutral.

Figure 5.1.b.4 shows the articulation of the geminate / f / in /nassam/ as said by FB. Comparing this geminate (ς) to the above single (ς) , we find that the geminate has a lower larynx, about 2 mm lower than the single and 2 mm higher than 'at rest'. The ventricle is tightly closed; the hyoid bone is about 2 mm lower; the epiglottis is pressed by tongue root against the posterior wall of the pharynx at the level of C3, thus constricting the oropharynx and the vallecula. The back and root of the tongue are retracted backward leaving a much narrower and bigger area of constriction. The nasopharynx is open, but not as widely as for the single. Tongue dorsum is much flatter and the lips are more open. This shows that the single /S/ is an approximant while the geminate $/\Omega'$ is a plosive. $/\Omega'$ seems to exhibit a double stricture or closure, one is an epiglotto-pharyngeal which involves the epiglottis tip and the posterior pharyngeal wall and the other is glottal



Figure 5.1.b.4 / ss / in /na ss am/ 'to grind' as said by FB which involves a sphentric constriction of the ventricle, the vestibular and the aryepiglottic fold. This glottal constriction seems to support the delicate epiglotto-pharyngeal constriction.

Analysing the xeroradiograms of $/\zeta$ as said by HJ revealed a similar results to those of FB. Comparing $/\varsigma/$ in /Si:d/, (Figure 5.1.b.5) to /ħ/ in /ħi:li/ we notice that /\$/ has a much lower larynx position, about 11 mm lower than /ħ/ and about 4 mm lower than 'at rest'. The hyoid body is lowered by about 6 mm while its horns are lowered by about 13 mm and they point towards C4. The epiglottis is not as tightly constricted, it has a thinner and longer shape and constricts the oropharynx at the level of the lower edge of C3. Both tongue back and root are retracted toward the pharyngeal wall. The soft palate bunches up against the pharyngeal wall but the velic closure is not as tight or firm as for $/\hbar/$, in fact it is very lax, with a very narrow velopharyngeal opening. For the same vowel the tongue has a lower position than that for $/\hbar/$, while the lips are neutral.

Comparing /S/ in /Su:d/ (Figure 5.1.b.6) to $/\hbar/$ in /ħu:t/, as said by HJ, we can see that /S/ has a lower constriction in the pharynx, about 3 mm lower than $/\hbar/$ and 7 mm lower than 'at rest', thus leaving a bigger laryngo-pharyngeal cavity. The body of the hyoid bone is slightly lowered while its horns keep more or less the



Figure 5.1.b.5 / s/ in / si:d/ 'festival' as said by HJ



Figure 5.1.b.6 / s/ in / su:d/ stick as said by HJ same position as in /ħ/ and point towards the upper part of C4. The epiglottis tip unfolds towards the pharyngeal wall where it leaves a 3 mm wide passage. Tongue back and root are not as much retracted as for /ħ/ and tongue dorsum is not as low as for /ħ/ (surprisingly the tongue has a different shape than when /u:/ is the following vowel). The soft palate curves up against the pharyngeal wall where it touches it with its body while the uvula hangs away from the pharyngeal wall. The lips χ have a similar configuration as for /ħ/ which are rounded.

Comparing the intervocalic / \ in /na \ am/ (Figure 5.1.b.7), as said by HJ, with the 'at rest' we notice that the larynx is lowered by about 6 mm. The hyoid body is about 13 mm lower while its horns are only about 4 mm lower and point towards the area between C3 and C4. The root of the tongue is retracted posteriorly where it constricts the vallecula and pushes the epiglottis away towards the pharyngeal wall where it leaves a 5 mm wide passage at the level of the lower part of C3. Tongue back is retracted while the dorsum takes a central position with the highest point being against the hard palate. The soft palate lifts up without constricting the naso-pharynx and leaves a 6 mm wide velopharyngeal opening.

Comparing the geminate $/\Sigma$ in $/na \Sigma$ (Figure 5.1.b.8) to the above single /S, as said by HJ, we see a



Figure 5.1.b.7 / s/ in /na sam/ yes' as said by HJ



Figure 5.1.b.8 / <code>ss/ in /na ssam/ to grind as said by HJ</code>

dramatic change. The larynx is raised to almost its 'at rest position. The hyoid bone is raised by about 8 mm with its horns pointing towards the lower edge of C3. The laryngo-pharynx is much more constricted. The epiglottis is bunched up and constricted to a minimum size and pushed towards the posterior wall of the pharynx where it leaves 1.5 mm gap at the level of C3. Tongue root is retracted and pressed against the body of the epiglottis, thus constricting the vallecula while its tip being pushed away from tongue root. Tongue dorsum maintains a similar posture as for the single /S/, anticipating the following vowel /a/. The velopharynx is wide open as a result of the neighbouring nasal sounds. Here we also suspect that the geminate $/\Omega$ to be a stop as a result of the glottal closure, even though the epiglotto-pharyngeal constriction is not complete. This is to be confirmed later by spectrographic and aerometric analysis.

<u>5.2</u>

The Acoustic Properties of the Pharyngeal Consonants

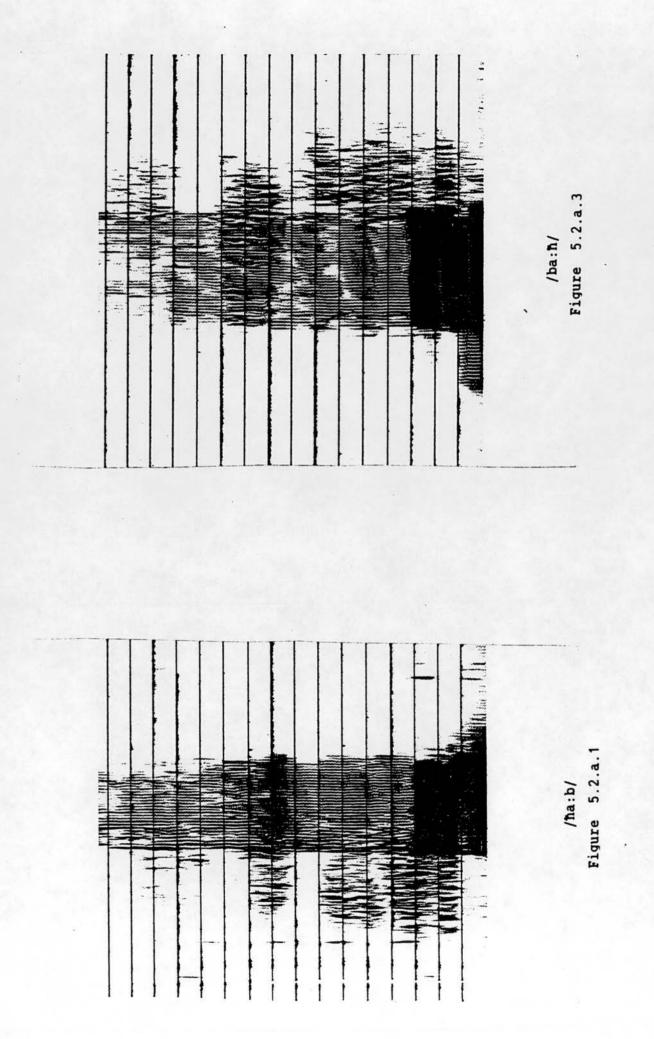
Two male speakers tape-recorded a list of thirty-four words containing the pharyngeal sounds $/\hbar/$ and $/\varsigma/$. Each test item was read three times. Wide band spectrograms were made of the 284 words with a

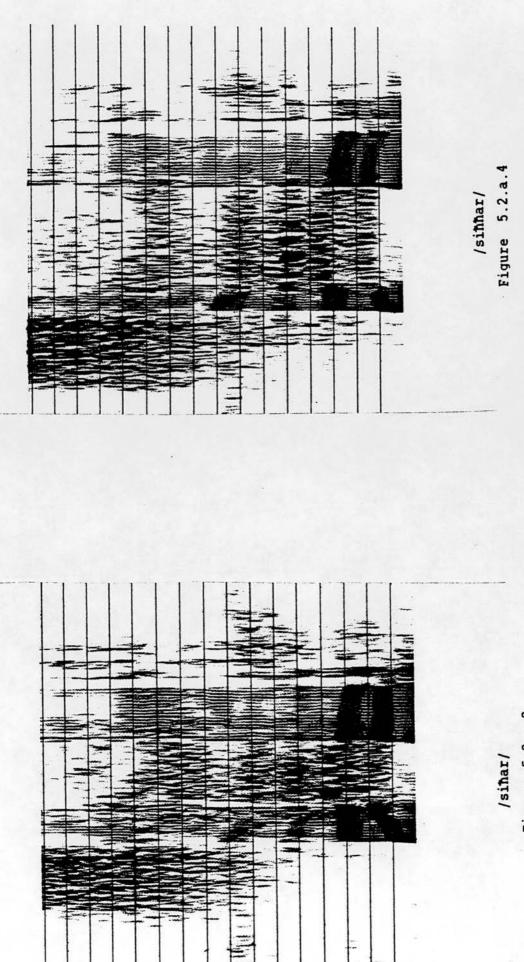
frequency range of 0-8000 Hz. The spectrograms were analysed by measuring the frequencies of the first three formants of the pharyngeal sounds and the adjacent vowels. The mean of the formant frequencies were calculated across the data of the two subjects.

<u>5.2.a</u>

The Acoustic Properties of /ħ/

The voiceless pharyngeal /ħ/ exhibits, acoustically, a clear non-periodic noise (friction) which is concentrated in visible formant-like bands extending from about 500 Hz upward. This acoustic characteristics of $/\hbar/$ is found to consistant across the two speakers and in different positions in the word structure: initially, medially and finally (see Figures 5.2.a.1-3). Next to /a/, /ħ/ exhibits the following average formant frequencies: F1 800, F2 1600, F3 2250; next to /a:/ F1 800, F2 1750 and F3 2500; next to /i/ F1 800, F2 1750 and F3 2650; next to /i:/ F1 750, F2 1750 and F3 2750; next to /u/ F1 750, F2 1500 and F3 2000; and next to /u:/ F1 500, F2 1500 and F3 1800. Having a place of articulation down in the pharynx, tongue dorsum and lips are free to coarticulate with the adjacent vowel and takes the posture required for its production seen in the above xeroradiograms. as Acoustically, the adjacent vowel influences the pharyngeal





315

Figure 5.2.a.2

/ħ/ by affecting its formant frequencies by slightly lowering its first formant when it is a high vowel and lowering its second formant when it is a back vowel and raising it when it is a front vowel.

But the influence seems to be mutual as the low pharyngeal constriction seems to affect the formant frequencies of the adjacent vowels or at least affects their onsets if they are following the pharyngeal consonants or their ends if they are preceding it. Next to $/\hbar/$, /a/ exhibits the following formant frequencies: F1 750, F2 1500, F3 2500; /a:/ F1 800, F2 1250, F3 2100; /i/F1 500, F2 1500, F3 2500; /i:/ F1 300, F2 1800, F3 2800; /u/ F1 500, F2 1200, F3 2000; /u:/ F1 375, F2 1200, F3 2000. Thus it can be seen that $/\hbar/$ influences the adjacent vowels by raising their first formant, lowering the second formant of the front high vowels and raising the second formant of the high back vowels and also lowering the third formant, of almost all the vowels.


5.2.b

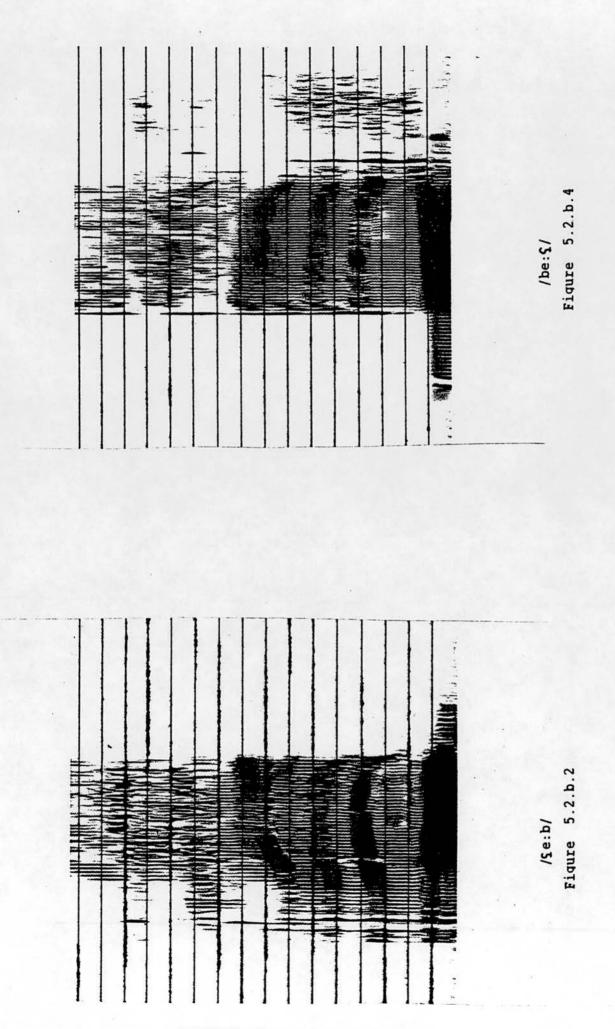
The Acoustic Properties of /S/

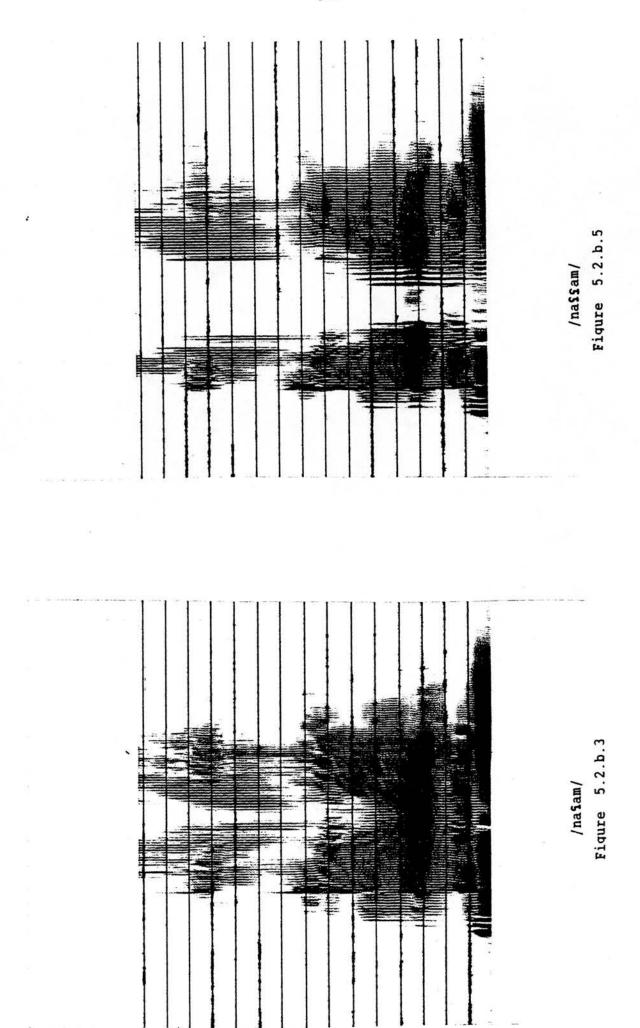
Spectrographic analysis revealed that the most common realization of $/ \zeta /$ is a voiced pharyngeal approximant with the vertical spikes, which indicate the glottal pulses, being slightly further apart than those of

the adjacent vowels (indicating a lower fundamental frequency), and with clear and well defined formant bands similar to those of the vowels and without anv noticeable noise or friction (see Figure 5.2.b.1). But / 5/ seems to have some other realizations depending on its position in the utterance or word structure and whether it is single or geminate. In word-initial position / S/ tends to start as a creak with the voice striations very wide apart for about one third or half of its duration, then as the fundamental frequency rises the striations get closer together and it becomes a vowel-like sound (see Figure 5.2.b.2). In word-medial position, whether in an intervocalic position or not, /S/ is an approximant as it exhibits a very vowel-like structure (see Figure 5.2.b.3). In word or utterance final position $/\varsigma$ can be a vowel-like approximant or it can be a combination of a creaky voice and a stop, indicated on the spectrogram by the slow vertical spikes followed by a short blank gap which may be followed by a voiceless friction at its release (see Figure 5.2.b.4). The intervocalic geminate /SS/ is realized as a stop as it can be seen in /nassam/, Figure 5.2.b.5; compare it to /na Sam/ in Figure 5.2.b.3 where / s/ is a glide, a continuation of the preceding /a/to the following /a/ with a very similar formant structure.

Like $/\hbar/$, $/\varsigma/$ affects the formant frequencies of the neighbouring vowels and gets affected by them. Next to







 $/a/, /\varsigma/$ exhibits the following formant frequencies: F1 800, F2 1500, F3 2250; next to /a:/ F1 800, F2 1250, F3 2000; next to /e:/ F1 500, F2 1700, F3 2650; next to /i/F1 700, F2 1500, F3 2500; next to /i:/ F1 500, F2 1700, F3 2750; next to /u:/ F1 350, F2 1250, F3 1750. Thus the first formant of $/\varsigma/$ gets lowered next to high front and back vowels while it stays unaffected by the front low vowels. Its second formant gets raised next to the high front vowels while it gets lowered next to high back vowels. Its third formant gets raised by the front vowels. Its third formant gets raised by the front

Next to $/\varsigma/$ the vowel formants or their onsets get affected, /a/ exhibits the following formant frequencies: F1 800, F2 1500, F3 2200; /a:/ F1 800, F2 1250, F3 2000; /e:/ F1 500, F2 1700, F3 2600; /i/ F1 600, F2 1500, F3 2500; /i:/ F1 350, F2 1500, F3 2650; /u:/ F1 300, F2 1200, F3 1800. Thus all the vowels have a higher F1 onset and a lower F3 onset, while the front vowels have lower F2 onset and the back vowels have a higher F2 onset.

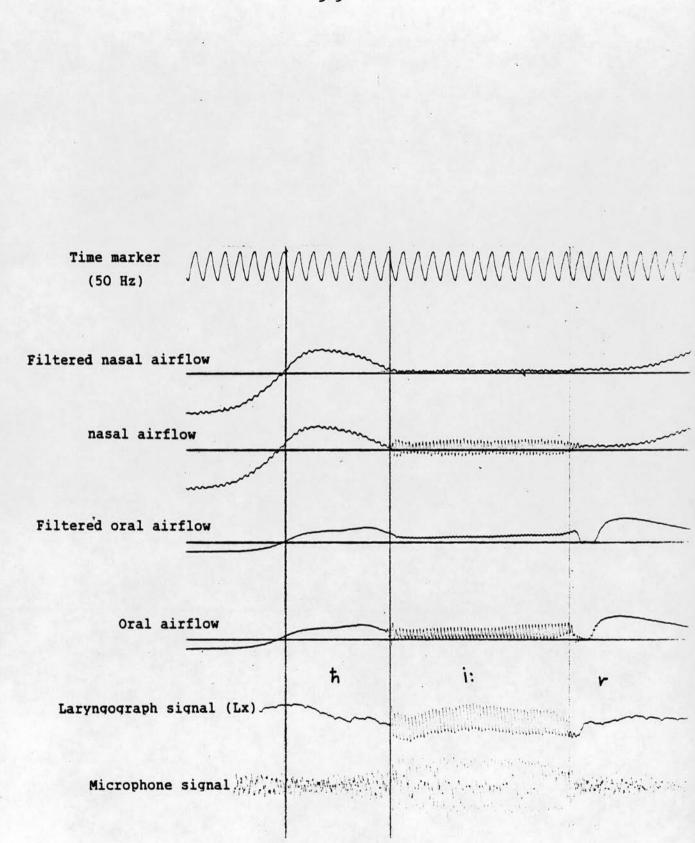
5.3 Nasal Airflow During the Production

of the Pharyngeal Consonants

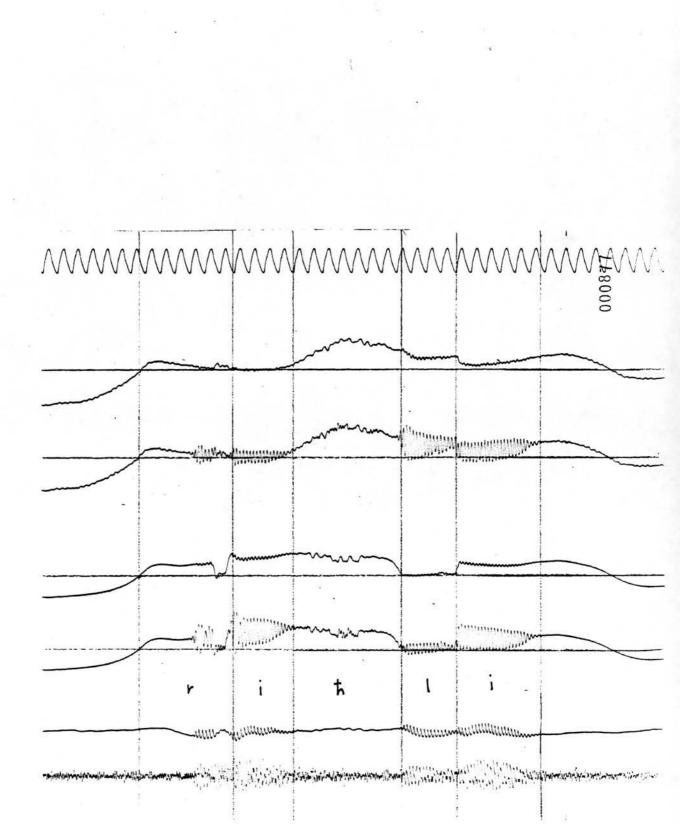
Aerometric recordings of words containing the pharyngeal consonants in different word positions were

made by two subjects, one male, HJ, and the other is female, FB, in order to examine whether the oral of pharyngeal consonants is articulation these accompanied by a concomitant nasal airflow (see appendix H for a full list of the test items). FB aerograms revealed that the voiceless pharyngeal $/\hbar$ exhibits a significant nasal airflow during its production, no matter whether it is in word-initial, medial or final position, whether it is single or geminate and whether it is in the environment of a phonologically nasal sound or not. While the voiced pharyngeal $/\varsigma/$ exhibits a zero or very little nasal airflow during its articulation, unless it is in the neighbourhood of a nasal consonant then it becomes heavily nasalized.

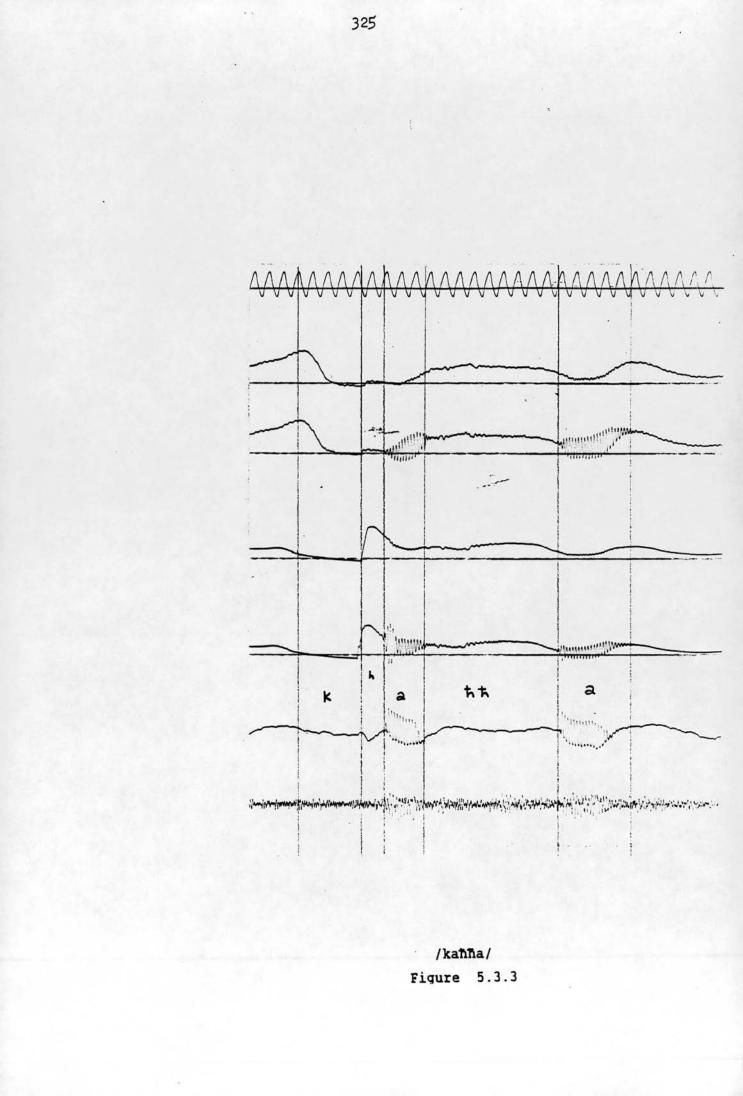
Figure 5.3.1 shows that $/\hbar/$ in $/\hbar$ ir/ is nasalized initially where the nasal airflow increases to a maximum of 96 ml/sec at about one third of its duration, then it decreases gradually to reach a zero-flow with the onset of the following vowel. Medially, $/\hbar/$ in /riħli/ (Figure 5.3.2) exhibits a nasal flow which starts from the end of the preceding vowel /i/ to reach a maximum flow of about 89 ml/sec half way through its articulation where it starts decreasing but continues through the rest of the word. Figure 5.3.3 reveals that the geminate $/\hbar\hbar/$ in /kaħħa/ is also accompanied by nasal airflow of about 55 ml/sec which starts half way through the preceding vowel to continue through the following vowel. In

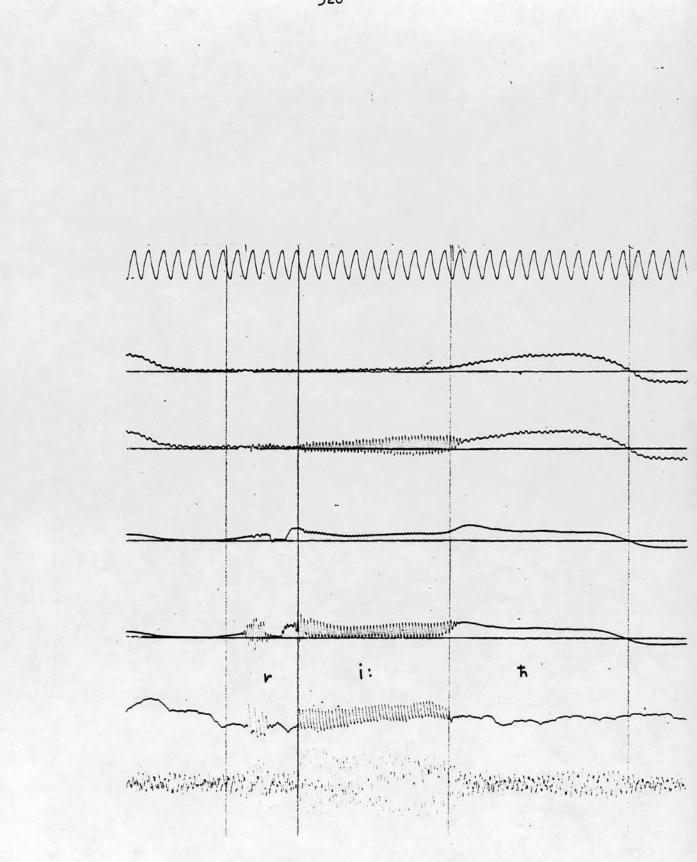


/ħi:r/ Figure 5.3.1



/rifili/ Figure 5.3.2

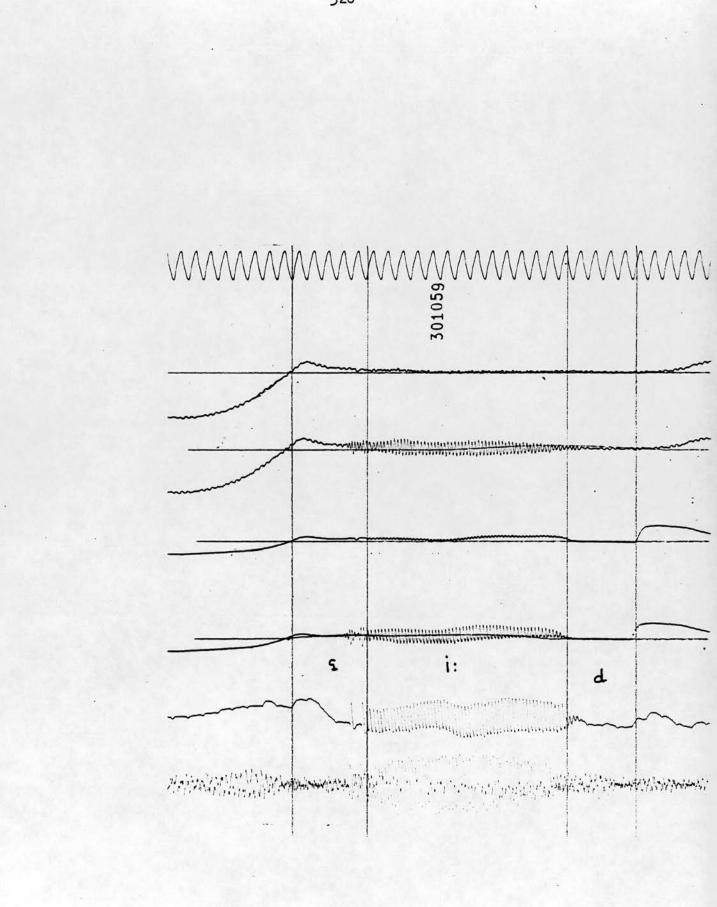




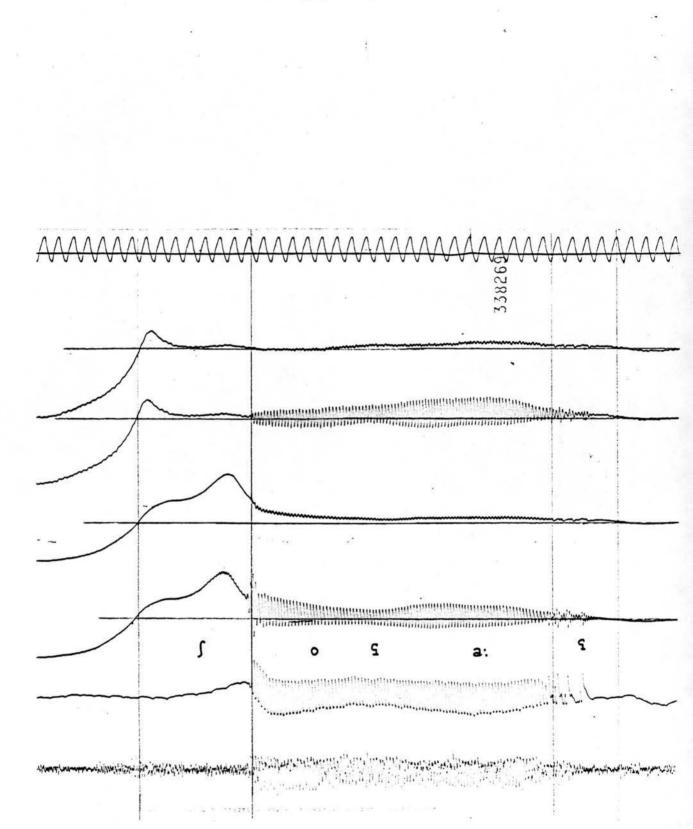
[/]ri:ħ/ Figure 5.3.4

word-final position /ħ/ is produced with a concomitant nasal airflow as can be seen in Figure 5.3.4 of /ri:ħ/ with a maximum flow of about 72 ml/sec. In word-initial position / ς / exhibited a very slight nasal airflow as can be seen in / ς i:d/, Figure 5.3.5, where it has a flow of about 15 ml/sec. Medially and finally / ς / is articulated with zero or very little nasal airflow as can be seen in / $\int u \varsigma_a: \varsigma$ /, Figure 5.3.6. But / ς / gets heavily nasalized in the context of nasal consonants as can be seen in /na ς am/, Figure 5.3.7, where it exhibits a nasal airflow of about 45 ml/sec; while the geminate / ς ς /, being a plosive, displays zero nasal airflow even when it is in the neighbourhood of nasal consonants as can be seen in /na ς Sam/, Figure 5.3.8.

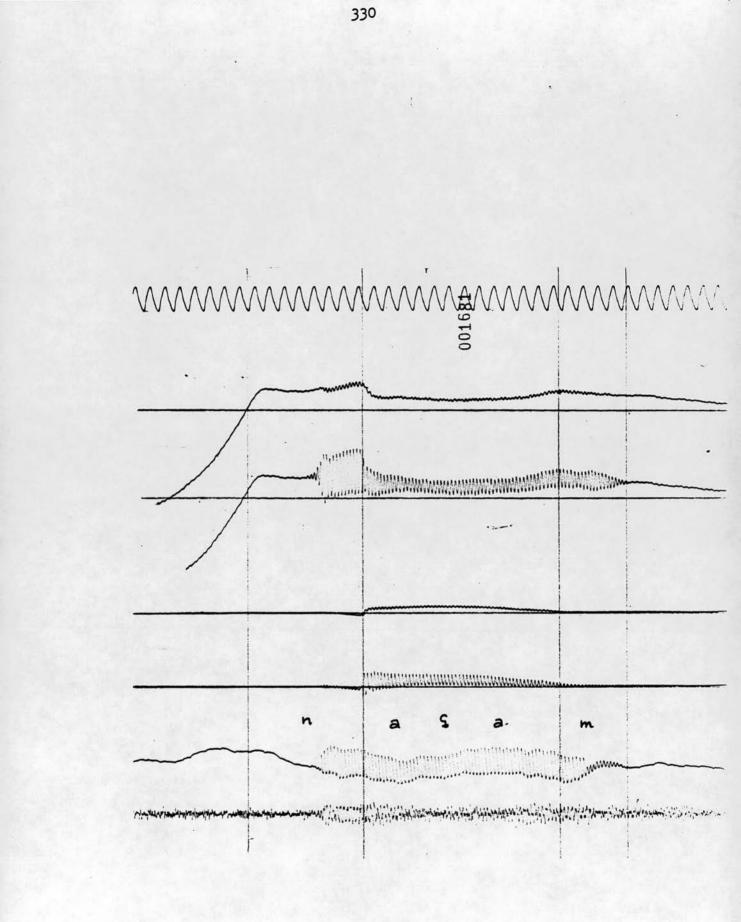
These airflow findings contradicts our expectation from the the xeroradiography findings. As we have seen earlier, the xeroradiograms of $/\hbar$ showed a velic closure during its production, but it seems that the closure is not tight or firm, thus permitting the air to leak through the nasal cavity to produce nasal airflow on the aerometric recordings. On the other hand, the xeroradiograms of /S/ showed a velic opening, thus we expected it to have some air flowing through the nasal cavity, but the aerograms showed no such nasal airflow. This could be explained by the fact that, to acheive its nasal quality, / f/ seems to use the naso-pharynx chamber plus the oro-pharynx chamber while it keeps the lateral



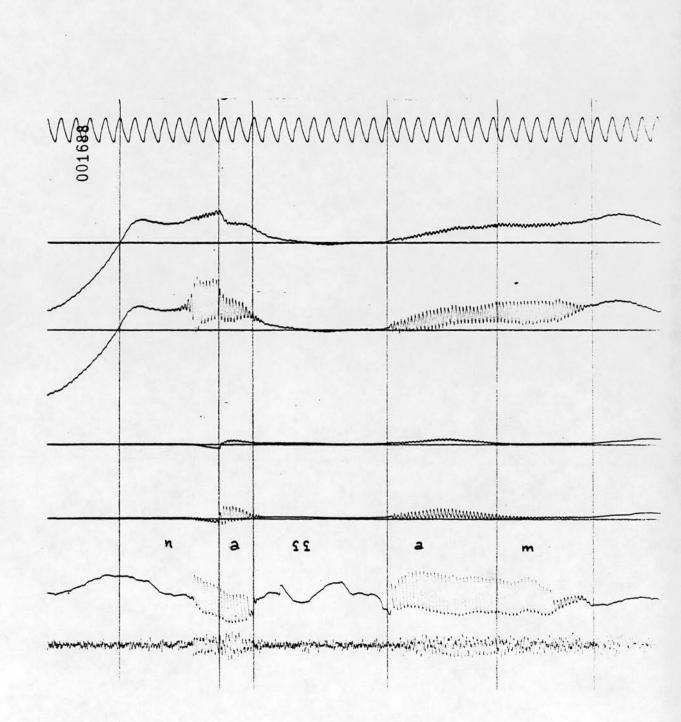
/si:d/ Figure 5.3.5



/ʃoia:/ Figure 5.3.6



/na%am/ Figure 5.3.7



/nassam/ Figure 5.3.8

wall of the naso-pharynx contracting to close off the velopharyngeal airway, thus preventing the air from nose (MacCurtain, personal passing through the communication). The perceived nasal quality of the pharyngeal sounds could be enhanced by the constriction and tensing of the pharynx as Curry (1910), cited in Zemlin (1968), believes that they do result in an audible nasalization "nasality could be caused by insufficient velopharyngeal closure, by pharyngeal constriction, or by excessive tensing, or by a combination of all of these" (p.210). This nasal quality of the pharyngeals is supported by the fact that these sounds are reduced to the nasal /n/ in some other semitic languages like East Gurage (a south Ethiopic language) "n occurs in a context where there had been ... initial laryngeal h or ... followed by a vowel that is, in its turn, followed by another consonant ... In this context, the laryngeal is reduced to $h \rightarrow h$ and $S \rightarrow 2$..., and an n appears between the vowel and the subsequent consonant" (Hetzron 1969, p.71).

By examining HJ airflow records we found that both $/\hbar$ / and $/\S$ / exhibit very little or zero nasal airflow during their production unless in the neighbourhood of a nasal consonant where they display nasal airflow even higher than the nasal consonant itself.

5.4 Summary

The physiological, acoustic and airflow characteristic of the pharyngeal $/\hbar$ and /S in QA were investigated in sections. Physiologically, they the above are characterized by a considerable retraction of tongue back and root and a narrow constriction of the pharynx at the level of the epiglottis. Larynx and hyoid bone position differe according to the nature of the adjacent vowel. They are raised when they are adjacent to front vowels lower when adjacent to back vowels. and This contradicts the results of previous research in which it was found that the larynx can be only raised during the production of the pharyngeals; it certainly contradicts Delattre's (1969) findings where he states that the height of the larynx increases as the adjacent vowel gets backer "the larynx rose considerably (by about 8 mm after /i/, 13 mm after /a/ and 15 mm after /u/)" (p.72).

Acoustically, the narrow constriction of the laryngo-pharynx is translated into a relatively high F1 and low F2 which affects the adjacent vowels by raising their first formant and lowering their second formants if they are front vowels, and raising their first and second formants if they are back vowels. The pharyngeal formants also get affected by the adjacent vowels by lowering their first formant and raising their second formant next to front vowels and by lowering both their first and second formants when next to back vowels. /ħ/ has been shown to be a voiceless fricative

with the non-periodic noise being structured in formant-like bands; $/ \varsigma /$ has shown to be a voiced approximant in most cases with creaky voice and stop variations.

Airflow investigation showed that the articulation of $/\hbar$ / is accompanied by nasal airflow in the data of one of the two subjects only, while both speakers showed no nasal airflow during the production of $/\zeta$ / unless it is in the context of a phonologically nasal consonant. CHAPTER SIX

VOWEL DURATION

6. Vowel Duration

Previous research on many languages has revealed that timing patterns are carefully controlled in speech production and closely attended to in speech perception (Lehiste 1970, Lisker 1974, Klatt 1976, Mitleb 1981). That there is a law which governs the variations in vowel duration. This law sheds some light on the various phonetic-universal and language-specific phenomena.

By vowel duration we mean a physical measurable duration of their articulation. Following Lehiste (1970) the duration of a speech sound is defined as "the physical correlate of timing of articulatory sequences" which represents the "time dimension of the acoustic signal" (p.9).

In this study we will try to delineate the factors which cause variations in the duration of vowels in QA and find out whether these variations are language-universal or language-specific, i.e. whether the factors determining the variations in vowel duration are inherent in the physiological process of articulation or imposed by the phonology of the language.

The duration of a vowel is affected by two main types of phonetic conditioning factors:

1) Intrinsic or internal factors which are related to the nature of the vowel itself. Thus the intrinsic duration of a vowel is determined by its phonetic quality. Vowel height is one of the intrinsic factors which influences the temporal correlate of the vowel. Lehiste (1970) states that "as far as the vowels are concerned, their duration appears to be correlated with tongue height: other factors being equal, a high vowel is shorter than a low vowel." (p.18), and that this difference in vowel duration according to tongue height or degree of opening is "physiologically conditioned and thus constitutes a phonetic universal" (p.19).

Vowel length is another factor which influences vowel duration. This factor is phonologically and not physiologically determined and it operates in languages where the durational difference between short and long vowels is phonologically significant. The lengthening of a long vowel is deliberately maintained by the speaker to differentiate it from its corresponding short vowel.

2) Extrinsic or external factors which can be either segmental or suprasegmental factors. By segmental factors we mean the influence exerted by the following consonant on the duration of the preceding vowels. This influence varies according to voicing, manner of articulation and place of articulation of the consonant that follows the vowel. By suprasegmental factors we mean the effect of stress and tempo on the duration of

a vowel.

Delattre (1962) proposes eight factors which influence vowel duration in American English apart from stress and tempo, "three 'internal' factors that are in the vowel itself, and five 'external' factors all to be found in the single consonant that follows the vowel. The internal factors are: vowel abridging/vowel expanding, less open vowel/more open vowel and monothong/diphthong. The external factors are: surd consonant/sonorant consonant, stop consonant/fricative consonant, liquid consonant/solid consonant (all except r and l), oral stop consonant/nasal stop consonant, and more front consonant/more back consonant" (p.1141).

6.1.

Electro-aerometric investigation of vowel duration in QA

In the following sections an aerodynamic investigation of vowel duration is carried out to delineate the intrinsic and extrinsic factors that may influence the duration of vowels in QA.

6.1.1 Technique

The electro-aerometer used for the experiment

was the Edinburgh Aero Equipment MKII manufactured by Gaeltec Limited (Isle of Skye, Scotland) for measuring oral and nasal airflow. It has a face mask, an adapted anaesthetic mask, which is divided into two separate chambers, by a relatively hard rubber diaphragm, the upper part for the nose and the lower part for the mouth. Each part is fitted with a pneumotachographic head (supplied by Mercury Electronics Limited) which is basically an air pipe across which there is a fine wire mesh. The system is linear in that the flow through the mesh is proportional to the pressure across it. Attached is a small, sensitive, semi-conductor to the head transducer (a Gaeltec pressure transducer) whose diaphragm is deflected by the difference in pressure which in turn changes the resistive balance of an electrical bridge resulting in a change in the voltage output. The airflow is first measured in terms of pressure, the pressure is then converted into voltage which is increased by the amplifier connected to the transducer. Thus we have volume velocity---> pressure---> voltage---> deflection. A difference of 1cm of water pressure (1cm Aq.) at the transducer gives a difference of 1 volt at the output of the amplifier which is recorded on a high-speed mingograph (ink-jet oscillograph) at a paper speed of 25 cm. per second and gives 2 cm. deflection of the trace on the paper. The system is calibrated by determining the flow rate

through the pneumotachographic head which results from a pressure difference of 1 cm. Aq. across the mesh. (Hewlett & Anthony 1982).

An electrical laryngograph was also used in this It was the voicescope made by experiment. the Laryngograph Limited, London, which is developed by Fourcin and Abberton (1971). It is an "electrical impedance technique for the direct examination of vocal fold closure, which does not interfere with phonation" (Fourcin 1974, p.315). There are three types of waveform which can be obtained from the laryngograph: Gx waveform which represent the gross movement of the waveform which extracts larynx. Fx fundamental frequency from the speech wave form and displays a visual correlate of intonation. Lx waveform which represents the larynx vibration output. It reflects the nature of the vocal folds adduction and abduction from one cycle to another. "The main contribution to the detailed form of Lx comes from the area and nature of the electrically conducting surfaces that are in contact during vocal fold adduction. In consequence, if there is a change in area, or in the nature of a contacting area, from one cycle of vibration to another this will be shown by a corresponding change in Lx amplitude." (Fourcin 1974, p.32). For the purpose of our investigation, Lx waveform was chosen to detect the presence or absence of voicing. Two electrodes were positioned

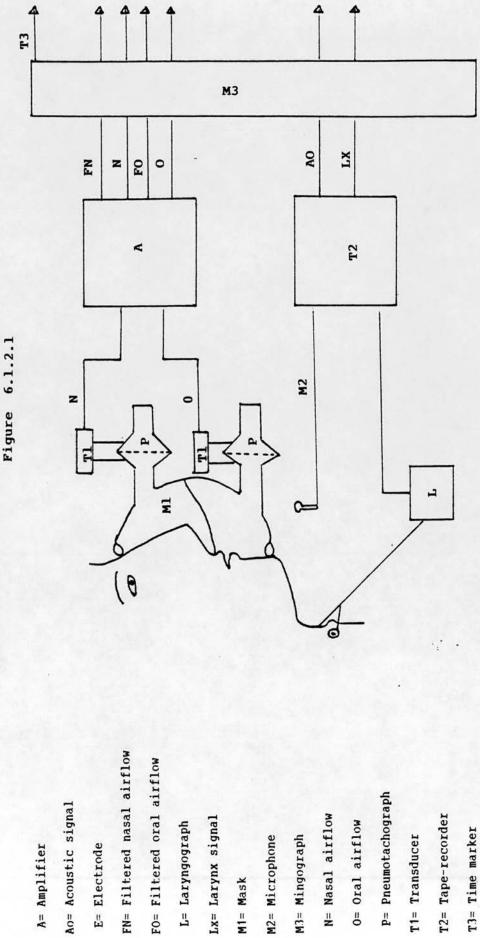
superficially on each side of the thyroid cartilage (a constant voltage source) as the input to the subject's neck and they detect the current output from the larynx in a low impedance circuit which changes as the vocal folds change their configuration.

6.1.2. Experimental set-up

experiment was carried out in The the cleft-palate speech laboratory of the Royal Hospital for sick children in Edinburgh. The aerometer was calibrated first. The flow head used for the oral flow measurement had a flow of 42.5 liters per minute, that is 708 ml. per second for a pressure difference of 1 cm. Aq. across the This pressure applied to the transducer and its mesh. amplifier gives 1 volt which is when applied to the Mingograph gives a deflection of the trace on the paper of 2 cm. To give a nasal trace comparable in overall size to that of the oral trace it was necessary to increase the gain of the nasal amplifier of the Mingograph by four times, so 1 volt would give a deflection of 8 cm. The flow head used for the nasal flow measurement had a flow of 40 liters per minute for a pressure of 1 cm. Aq. across the mesh.

After the calibration of the system, the subject was seated comfortably on a chair and two small

electrodes were placed superficially on each side of his larynx, at the level of the thyroid cartilage. One electrode transmits the signal from the oscillator and the other electrode picks up the signal and sends it to the detector, which measures the attenuation of the signal between the two electrodes and a permanent record of the Lx output is displayed by the Mingograph. The mask was lightly pressed on the subject's face covering the nose and mouth areas to prevent the leakage of air in and out around the mask edge. Α microphone which was connected to a Revox tape recorder, was placed in front of the mouth of the subject to pick up the speech radiated from the outlet of the pneumotachograph as he read the word list. To get a permanent and a simultaneous record of the output of the mask, the laryngograph and the microphone, they were all connected to the Mingograph (see Figure 6.1.2.1 for a block diagram of the experimental set-up). Thus a permanent mingographic record was obtained which displays the oral and nasal airflow waveforms from the mask, a time calibration waveform, a laryngographic waveform and an acoustic speech waveform. Figure 6.4.1.c.1 represents a mingographic record with seven traces, from top to bottom: trace 1 is the time trace (T) with a paper speed of 25 cm. per second, 1 millimeter equals 4 milliseconds, it provides the calibration for measuring the duration of segments; trace 2 is a filtered nasal airflow



342

4

Experimental setup for simultaneous aerometric, acoustic and

electrolaryngographic recording

₼

(FN), using a low-pass filter of 90 Hz for the male speaker and of 130 Hz for the female speaker; trace 3 is the actual waveform of the nasal airflow (N), it represents the airflow out through the nose and thus indicates the degree of velum closing and opening during speech; trace 4 is the filtered oral airflow (FO) wave form; trace 5 is the unfiltered oral airflow waveform (O), it represents the airflow through the mouth and thus it indicates the degree of obstruction and/or the direction of the air-stream in the mouth during the production of sounds; trace 6 is the Lx trace which represents the presence or absence of voice during speech and thus shows the presence of voicing by a regular waveform (a spiky line) and the absence of it by a straight line; trace 7 represents the actual speech waveform picked up by the microphone; it is the acoustic signal (AO).

As the acoustic quality of speech was considerably affected by the enclosure of the mouth and the nose in the cavity of the mask and by the interference of the noise of the mingograph in the background, the utterances to be investigated were first tape recorded in a recording studio without the mask on. This initial recording was done in the recording studio of the Phonetic Laboratory of the Department of Linguistics at the University of Edinburgh.

The subject was asked first to breathe in and out through the nose only and then through the mouth only

to ensure that there was no leakage through the rubber partition separating the nose from the mouth. The subject then read each of the test items three times in isolation and three times in the carrier phrase /ču:f...ħa:lan/ ('see...now'). Speech tempo or rate was not directly controlled. But it was hoped that by reading the long list of test items three times in citation form in one breath group and three times in context would put the speaker in a consistent rhythm which would reduce the variations in the rate of the utterances.

6.1.3. Subject

Two adult native speakers of QA, one was male and the other female, read the test items.

6.1.4. Data

The data consisted of words in citation forms and in context. By imbedding the words in a carrier phrase it is hoped to elicit more natural utterances from the informants.

Each subject read a word list of 729 items six times, three times in isolation and three times in a carrier phrase (giving us a total of 8748 items), at a normal conversational rate with fixed stress and pitch pattern. The test word list exploits all the conditions that may influence the duration of the four vowels /i/, /a/, /i:/ and /a:/: vowel height, vowel length, voicing, place of articulation, manner of articulation, gemination, pharyngealization, word length, position in the word and stress (see Appendix H for a full list of the test-words).

6.2. Analysis

The corpus of the data is reduced by analysing only two repetitions out of the six repetitions for each test item: the middle repetition in the isolated word list and the middle repetition in the phrase list. Thus reducing the corpus to 2916 items only. From the airflow records, one can see that speech is made up of continuous patterns reflecting the continuous movements of the articulators. It is not made of separated discrete segments, hence dividing or segmenting the continuous waveforms of speech on the airflow records into different types of consonants and vowels is artificial and arbitrary to some extent. But a knowledge of the acoustics, articulatory and aerodynamic characteristics of speech helps in making a fairly accurate segmentation.

The airflow records were first analyzed by drawing the zero-flow lines horizontally across the records for both the nasal and oral airflow traces and then drawing segmental lines vertically. The convergence of the oral

trace and its zero or base line indicates a complete obstruction of the airflow through the mouth, thus indicating a complete oral closure. And the convergence of the nasal trace and its zero flow line indicates a complete obstruction of the airflow through the nose. Any upward excursion of the nasal and oral traces from their base lines indicates a lack of complete oral and nasal closure. The amplitude of the curve depends on the amount of airflow executed through the nose and/or the mouth. The Lx trace indicates the presence of voicing by a spiky line, representing the vibration of the vocal folds, and indicates the absence of voicing by a straight line. Thus segment boundaries were generally drawn at every point where there is a significant change in the pattern of the tracings, mirroring a change in articulation. Plosives are easily identified by the absence of oral and nasal airflow showing a straight line on the mouth and nose tracings (they were measured from the moment articulators begin to come together indicated by a significant drop in the airflow rate) and their release is characterized by a sharp upward peak immediately after the closure and aspiration is indicated by the delay in voicing onset time. Nasals also are easily recognized by the presence of an upward excursion on the nasal trace indicating a lowered velum and flow of air through the nose, while the flow through the mouth decreases to zero as it approaches its base line.

Fricatives exhibit normally a two-humps pattern, as the oral airflow rises upward to a peak and then falls downward and then rises up again. Vowels exhibit a rising oral airflow trace which continues in a straight line above the base line without changing the pattern during its duration and exhibits a simultaneous periodic voice waveform on the Lx trace. Vowels were first measured in millimeters on the mingograms where 250 millimeters represent one second. The millimeters were then converted to milliseconds as 1 millimeter equals 4 milliseconds.

6.3. Intrinsic Factors Influencing Vowel Duration

6.3.1. Vowel height

There are quite a number of studies in the literature which investigated the intrinsic duration of vowels in several languages: In English by Heffner 1937, House and Fairbanks 1953, Peterson and Lehiste 1960, House 1961 and Delattre 1962; in German by Maack 1949; in Danish by Fischer-Jørgensen 1955; in Swedish by Elert 1964; in Thai by Abramson 1962; in Lappish by Aima 1918; in Spanish by Navarro Tomás 1916; in Arabic by Absi 1966 (Standard Arabic) and Al-Jazary 1981 (Iraqi Arabic). All

these studies have revealed that open or low vowels are longer in duration than close or high vowels, thus, proving likely to be a universal characteristic of human speech. Absi's 1966 acoustic study of vowel duration in standard Arabic revealed that open vowels are longer than close vowels as he reports that the average duration for the vowels /a/ and /i/ to be 146 msec and 132 msec respectively and the average duration for /a:/ and /i:/ to be 288 msec and 250 msec respectively. Al-Jazary's (1981) acoustic and aerodynamic investigation of vowel duration in Iragi Arabic confirms Absi's results as he found that all open vowels are significantly longer than their corressponding close vowels no matter whether they are long or short, back or front, rounded or unrounded. The average durations of /a/, /i/ and /u/ were 87.5 msec, 60 msec and 72.5 msec respectively; and the average durations for /a:/, /i:/ and /u:/ were 175 msec, 112.5 msec and 117.5 msec respectively.

The result of our investigation of the relation between the height of the vowel and its duration for QA supports the claim reported in the literature. Tables 6.3.1.a and b are represented graphically in Graphs 6.3.1.a, b and c. They show that in the isolated word list /i/ and /a/ have an average duration of 87 msec and 106 msec respectively. The ratio between the two means is 0.82. The difference between the two means is highly significant (t338=5.38, p<0.001). /i:/ and /a:/ have an

Table 6.3.1.a

Average durations in msec and ratios of high to low vowels when all the consonant environments are pooled in isolated words. Subject FB.

Vowel	Duration	Ratio	Significance
i a	87 106	0.82	p< 0.001
i: a:	184 218	0.84	p< 0.001

Table 6.3.1.b

Average durations in msec and ratios of high to low vowels when all the consonant environments are pooled. In phrase. Subject FB.

Vowel	Duration	Ratio	Significance	
i a	71 81	0.87	p< 0.001	
i: a:	138 178	0.77	p< 0.001	

Graph showing the average durations of /i/, /a/, /i:/ and /a:/ when all environments are pooled in isolation and phrase. Speaker FB.

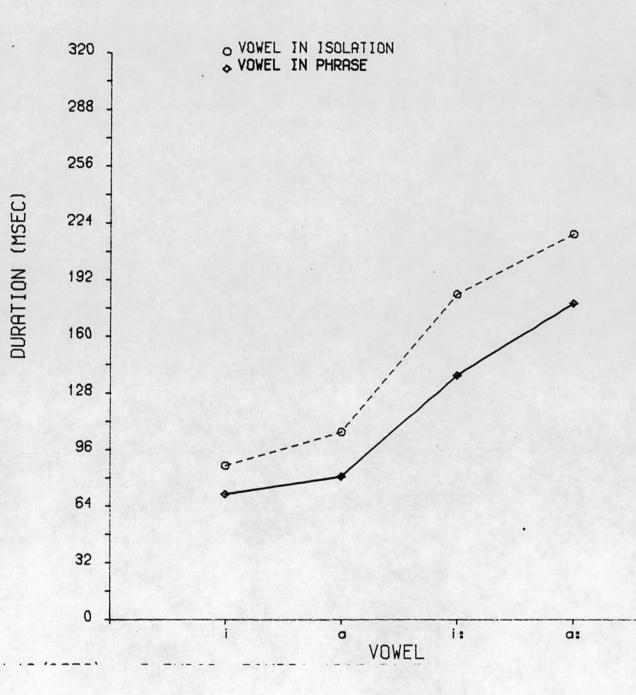
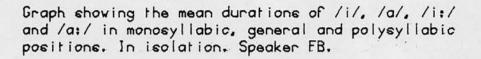


Figure 6.3.1.a



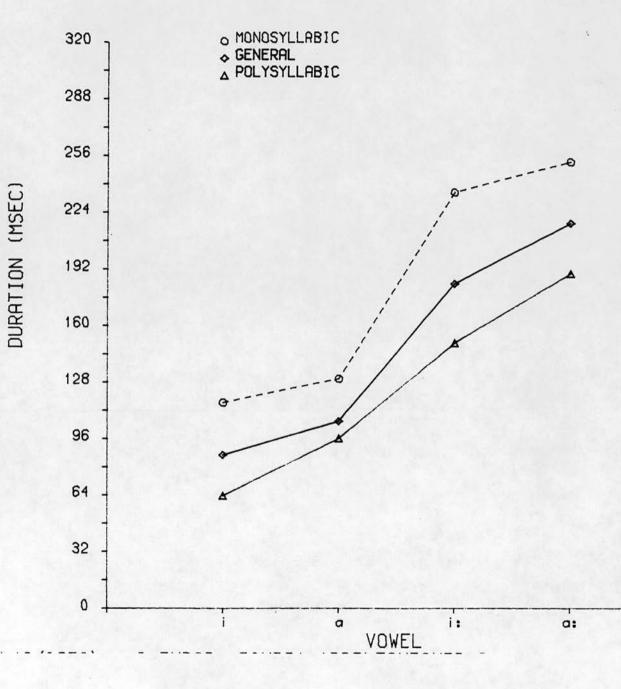
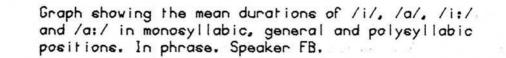


Figure 6.3.1.b



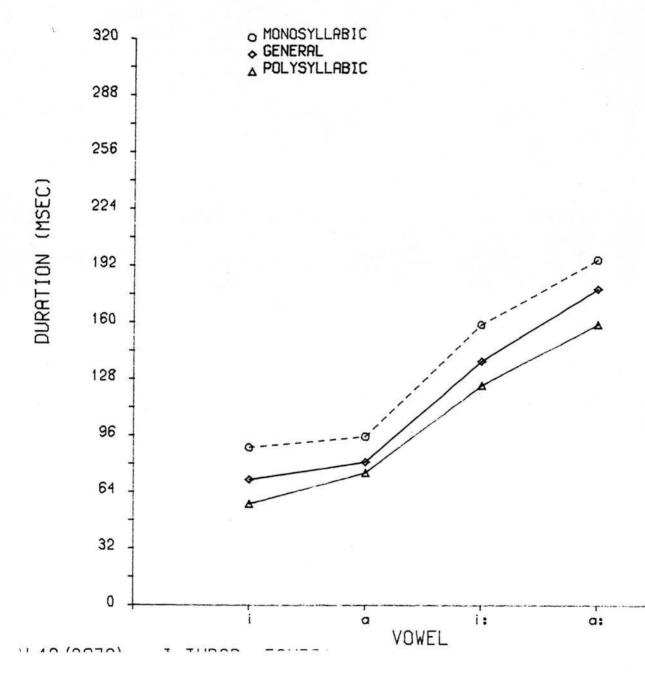


Figure 6.3.1.c

average duration of 184 msec and 218 msec respectively, the ratio between the two values is 0.84. The durational difference between the two means is very significant (t224=4.20,p<0.001). In phrase (in words embedded in the context of the carrier phrase) /i/ is 71 msec long and /a/ is 81 msec long and the ratio between them is 0.87 and the difference is reached a highly significant level (t337=4.10,p<0.001); /i:/ is 138 msec long and /a:/ is 179 msec long, the ratio between them is 0.77, and the difference is very significant (t221=7.04,p<0.001).

The durational difference between high and low vowels seems to be only phonetically significant as it hovers around the just-noticeable differences value (JND's) suggested by Lehiste (1970) "the just-noticeable differences in duration are between 10 and 40 msec." (p.13). Thus it is not likely to have any perceptual effect.

Attempts to explain the acoustic durational differences between open and close vowels resulted in two hypotheses: the 'energy expenditure' hypothesis and the 'the articulatory distance' hypothesis. The 'energy expenditure' hypothesis was first suggested by Meyer (1903) who is quoted in Lindblom (1968) as follows "the temporal organization of speech sounds is determined by the amount of physiological energy that is consumed in producing them. During a close vowel more energy is expended than during an opener one. If the energy per

vowel were kept constant [i] would be shorter than [a]" Thus this hypothesis claim that high vowels (p.22). require more energy than low vowels because of the elevation of the tongue and that this compensation of shortening of the vowel. energy causes a The 'articulatory distance' hypothesis was first suggested by Jespersen (1926) who was quoted by Lindblom as saying that "the duration of a vowel is a function of its articulatory 'distance' to the adjacent consonants" (p.23). This hypothesis provides a plausible interpretation for the variations in vowel duration as a function of tongue height. Thus the longer articulatory movement the tongue has to make to achieve a certain configuration for the following consonant, the more time it takes. longer movement required for the open vowel takes more time to achieve, thus causing the lengthening of its duration. This hypothesis was substantiated by House & Fairbanks (1953), Maack (1953), Fischer-Jørgensen (1964) Lindblom (1968) who examined the open-close and dimension of vowels not in terms of tongue height, but in terms of jaw opening and he found that "when vowel duration in the context of bilabial stops is plotted against mandibular position a positive correlation can be observed...the lower the jaw the longer the vowel" (p.25).

6.3.2. The effect of vowel length

Vowel length is another factor which influences the acoustic duration of vowels. It has been reported in the literature that in languages where there is a phonemic distinction between short and long vowels, the long vowels are twice as long as their corresponding short vowels and that in general the ratio of short to long vowels is about 50%. Fischer-Jørgensen (1955) reports that in Danish the average duration of the short vowels is 50.5% of that of the long vowels. Zwaardemaker & Eijkman (1928) found that the duration of short vowels in Dutch to be 40-50% of that of long vowels. Abramson (1962) study of Thai revealed that the ratios of short to long vowels are in the range of 28-50%. Absi's (1966) study of Arabic showed that the average ratio of i/i: to be 52.8%, a/a: 50.7% and u/u: 52.7%.

Tables 6.3.2.a and b show that in QA long vowels are very significantly longer than their short counterparts. In isolated words /i/ has an average duration of 87 msec and /i:/ is 184 msec. The ratio between them is 0.47 and the difference (97 msec) is very significant (t208=-15.97, p<0.001). /a/ has a mean duration of 106 msc and /a:/ 218 msec. The ratio between the two means is 0.48 and the difference (112 msec) is highly significant (t354=-24.65, p<0.001). In phrase /i/ is on average 71 msec long and /i:/ is 138 msec long. The ratio between the two values is 0.51 and the difference (67 msec is very significant (t206=-17.08, p<0.001). /a/ has an average duration of 81

Table 6.3.2.a

Average durations in msec and ratios of short to long vowels when all the consonant environments are pooled. In isolated words. Subject FB.

Vowel	Duration	Ratio	Significance	
i	87	0.15		
i:	184	0.47	₽<0.001	
a	106	0.10		
a:	218	0.48	p<0.001	

Table 6.3.2.b

Average durations in msec and ratios of short to long vowels when all the consonant environments are pooled. In phrase. Subject FB.

Vowel Duration		Ratio	Significance	
i	71	0 51	0.004	
i:	138	0.51	p < 0.001	
a	81	0.1.7		
a:	179	0.45	p < 0.001	

msec and /a:/ 179 msec. The ratio between them is 0.45 and the difference (98 msec) is very significant (t352=-29.12, p<0.001). Thus the result of our investigation is in agreement with those studies reported in the literature. The durational difference between long and short vowels is much bigger than the JND's value, as long vowels are double the length of the short vowels. Thus it is expected to be perceptually and phonologically significant. This durational difference is not physiologically determined, it is not inherent in the physiological process, but "it is a language-specific phenomenon planned at a higher linguistic level and deliberately maintained by the speaker for phonological objectives" (Al-Jazary 1981, p.357).

6.4. Extrinsic Factors Influencing Vowel Duration

6.4.1. Segmental Factors

The effect of the preceding consonants on the durations of the following vowels has been investigated in a few languages: in English by Meyer (1903) and Peterson and Lehiste (1960), in Hungarian by Meyer & Gombocz (1909) and in Norwegian by Fintoft (1961). The results of all these studies showed that the preceding consonants did not exhibit any clear or significant

influence on the duration of the following vowels. Therefore, in this study we will be investigating the influence of the immediately following consonants on the duration of the immediately preceding vowels only, as it has proved to have a considerable effect.

6.4.1.a The effect of voicing

The lengthening effect of a following voiced consonant on the preceding vowel has been observed and investigated in many languages: In English by House & Fairbanks (1953), Lisker (1957), Peterson & Lehiste (1960), House (1961), Sharf (1962), Delattre (1962), Umeda (1975), Klatt (1973 & 1976), and Chen (1970); in French by Belasco (1953), Mack (1982); in Spanish by Zimmerman & Sapon (1958); in Norwegian by Fintoft (1961); in Icelandic by Einarsson (1927); in German by Meyer (1904); in Polish by Keating (1979); in Czech by Keating (1984); in Italian by Metz (1914); in Hungarian by Meyer & Gombocz (1909); in Kurdish by Aziz (1976); in standard Arabic by Absi (1966); in Jordanian Arabic by Mitleb (1981); in Iraqi Arabic by Al-Jazary (1981); in Saudi Arabian Arabic by Fle_ge (1979) and Fle ge & Port (1981).

House and Fairbanks's (1953) study of the influence of consonant environments upon the duration of vowels in American English revealed that a vowel is significantly longer when it is followed by a voiced consonant than

when it is followed by a voiceless one; they state that a "comparison of voiceless environments with their voiced cognate environments reveals larger values for the voiced environments in every case ... when all responses are pooled this characteristic...there respect to is with a statistically significant difference of 0.79 sec between the two means" (p.108). Their results also showed that a vowel is longer when followed by a voiced fricative than when followed by a voiced plosive. They propose the following interpretation for the lengthening effect of voicing "the voicing of a vowel in a voiceless environment, in contrast to a voiced environment is withheld until the physiological vowel 'target' is more clearly approximated, and terminated sooner in the transition to the following consonant." (p.108). Peterson & Lehiste's (1960) study confirmed the result of House & Fairbanks study. In their investigation of the consonantal environment on the duration of stressed vowels and diphthongs in American English they found that the duration of a vowel is considerably shorter before a voiceless consonant than before a voiced consonant and that the "ratio of vowel before voiceless consonant to vowel before voiced consonant is approximately 2:3" (p.700). On the whole their results showed that vowels become longer in the following order: voiceless stop < voiceless fricative < voiced stop < voiced fricative as they report that the "average

durations of the syllable nuclei, in ascending order, were: 18.4 csec before the voiceless plosive, 22.8 csec before the voiceless fricative, 28.0 csec before the voiced plosive, and 37.6 csec before the voiced fricative." (p.700). In his percentage change model for American English, Klatt (1973) proposes the following rule for the effect of voicing "if a vowel is followed by a voiceless consonant within the same word, shorten the vowel by 25% (relative to its duration when followed by a voiced consonant within the same word)" (p.1102).

This articulatory investigation of the effect of the voicing of the postvocalic consonant in English is confirmed by an auditory investigation. Denes (1955) investigated the effectiveness of vowel duration as a cue for the voicing characteristic of the following consonant. His result clearly showed that "the relative durations of vowel and final consonant can be used as a cue for hearing the final sound as voiced or unvoiced" (p.76). Raphael's 1972 experiment confirmed the results of Denes as he found that "all final consonants and clusters were perceived as voiceless when preceded by vowels of short durations and as voiced when preceded by vowels of long duration" (p.1298).

In his cross-language study of the effect of voicing in English, French, Russian and Korean, Chen (1970) found that, in general, in all the languages studied the duration of the vowel was longer before voiced plosives than

before voiceless plosives. But the difference was more marked for English than for the other languages. He reports the following ratios of the duration of vowels before voiceless and voiced consonants: French 0.87, Spanish 0.86, Russian and Norwegian 0.82, Korean 0.78 and English 0.61. Thus he concludes that "voicing of the adjacent consonant influences its preceding vowel to different degrees in different languages" (p.138). Chen arrives at two tentative conclusions to explain the phenomenon of voicing effect "(a) it is presumably a language universal phenomenon that vowel duration varies as a function of the voicing of the following consonant, and (b) the extent, however, to which an adjacent voiced consonant affects its preceding vowel or voiceless duration is determined by the language-specific phonological structure" (p.139).

The investigation of the effect of voicing in Arabic revealed a contradictory result. Absi's (1966) study of Standard Arabic showed that vowels before voiced consonants are longer in duration than vowels before voiceless consonants as the average duration of the short vowels was 143 msec before voiced consonants and 127 msec before voiceless consonants (the ratio is 0.88), and the average duration of the long vowels was 282 msec and 249 msec before voiced and voiceless consonants respectively (the ratio is 0.88). AL-Jazary's (1981) study of Iraqi Arabic also revealed that vowels are significantly

longer when preceding voiced consonants than when preceding voiceless consonants, but with the ratio being 0.74 for fricatives and 0.90 for plosives. Thus the difference between the effect of voiced and voiceless fricatives is more significant than the difference between the effect of voiced and voiceless plosives. The findings of the above two studies of Arabic support the claim for the universality of voicing effects.

Fledge's (1979) cross-language study of the temporal correlate of voicing in Saudi Arabian Arabic and American English revealed that in Arabic the durational differences between vowels preceding voiced versus voiceless consonants are very small (6 msec) and non-significant while in English the differences are much bigger (40 msec) and very significant. Thus voicing has no effect on vowel duration in Arabic. This temporal correlate of voicing is found to be used by Arabs when speaking English as Fledge found that in Arabic-accented English "the difference in duration of vowels before /k/ vs. /g/ and /t/ vs. /d/ is far smaller than produced by Americans" (p.173). Mitleb (1981) and (1984) investigated the effect of voicing of the following consonants on the duration of the preceding vowels in Jordanian Arabic, American English and Arabic-accented English. His results showed that in English vowels before voiced consonants were significantly longer than before voiceless consonants (p<0.001); while in Arabic voicing did not show a

significant effect on preceding vowel duration. As for Arabic-accented English there was a durational difference, but the size of the effect was much smaller than that for English, and the difference between the Jordanians and Americans was significant at the level of p<0.001. Thus Mitleb concludes that voicing effect on vowel duration is not an absolute universal but rather a language-specific variable which "must be learned by second language learners to sound like speakers of the target language" (p.26).

Tables 6.4.1.a.1-4 and Graphs 6.4.1.a.1-4 reveal the result of our investigation of voicing effect in QA. FB's data exhibit the following average durations for /i/, /a/, /i:/ and /a:/ in isolated words: 93.02 msec, 100.92 msec, 179.25 msec and 220.85 msec respectively when followed by voiceless consonants; and 90.10 msec, 109.59 msec, 202.68 msec and 227.43 msec when followed by voiced The ratios of these four vowels when consonants. preceding voiceless to voiced consonants are 1.03, 0.92, 0.88 and 0.97 respectively. When all the four vowels are pooled they have a mean duration of 140.92 msec when followed by voiceless segments and 154.36 msec when followed by voiced segments. The durational difference is small (13.44 msec) and non-significant (t431=-1.93, p<0.10), and the ratio is 0.91. In phrase /i/ is 75.33 msec long, /a/ is 81.65 msec long, /i:/ is 136.08 msec long and /a:/

Table 6.4.1.a.1

Vowel	Voiceless	Voiced	Ratio	Significance
i	93.02	90.10	1.03	p > 0.20
a	100.92	109.59	0.92	p<0.10
i:	179.25	202.68	0.88	p<0.10
a:	178.34	179.35	0.99	p>0.20

Average durations in msec ratios of vowels when preceding voiceless and voiced consonants. In Isolated words. Subject FB

Table 6.4.1.a.2

Average durations in msec ratios and significance levels of vowels when preceding voiceless and voiced consonants. In phrase. Subject FB.

Vowel	Voiceless	Voiced	Ratio	Significance
i	75.33	74.35	1.01	p> 0.20
a	81.65	87.21	0.93	p<0.10
i:	136.08	148.81	0.91	p<0.20
a:	178.34	179.35	0.99	p> 0.20

Table 6.4.1.a.3

Mean durations in msec , ratios and significance levels of vowels preceding voiceless and voiced consonants. In isolated words. Subject HJ.

Vowel	Voiceless	Voiced	Ratio	Significance
i	146.90	143.85	1.02	p > 0.20
a	133.37	127.49	1.04	p > 0.20
i:	199.84	183.19	1.09	p < 0.20
a:	212.61	211.48	1	p > 0.20

Table 6.4.1.a.4

Mean durations in msec , ratios and levels of significance of vowels preceding voiceless and voiced consonants. In phrase. Subject HJ.

Vowel	Voiceless	Voiced	Ratio	Significance
i	124.04	117.30	1.05	p >0.20
a	113.77	112.79	1	p >0.20
i:	148.16	137.11	1.08	p <0.10
a:	171.55	168.83	1.01	p >0.20

Graph showing the mean durations of /i/ /a/, /i:/ and /a:/ when preceding voiced and voiceless consonants. In isolation. Speaker FB.

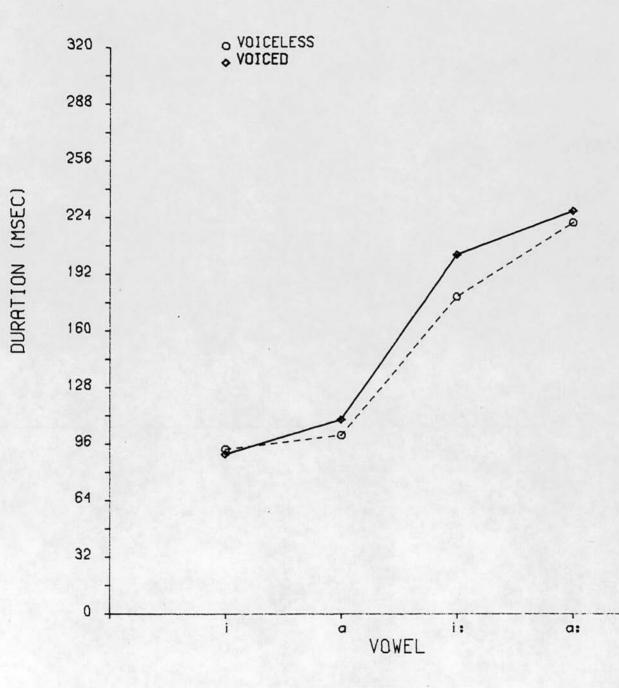
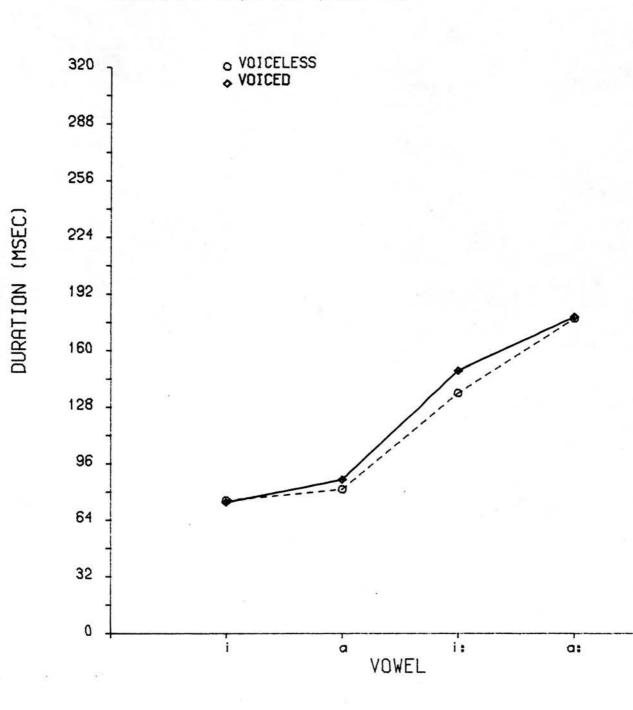


Figure 6.4.1.a.1



Graph showing the mean duration of /i/, /a/. /i:/ and /a:/ when preceding voiced and voiceless consonants. In phrase, Speaker FB.

Figure 6.4.1.a.2

Graph showing the mean durations of /i/, /a/, /i:/ and /a:/ when preceding voiced and voiceless consonants. In isolation. Subject HJ.

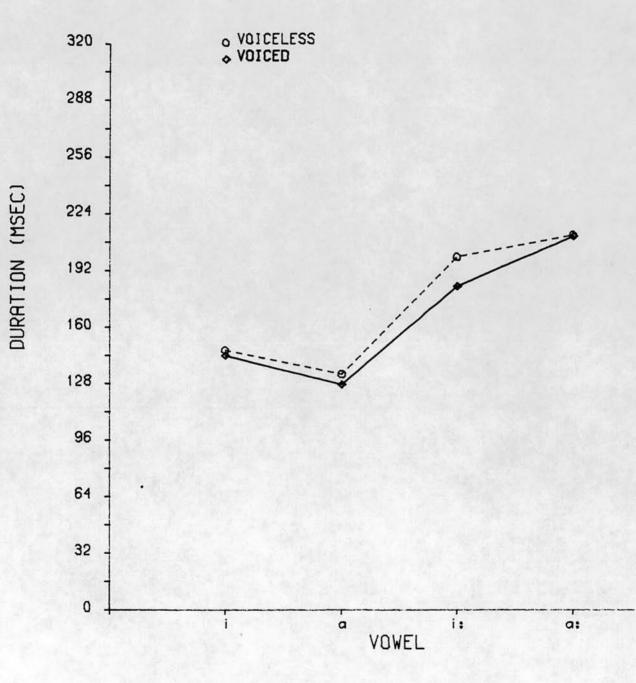


Figure 6.4.1.a.3

Graph showing the average durations of /i/, /a/, /i:/ and /a:/ when preceding voiced and voiceless consonants. In phrase, Speaker HJ.

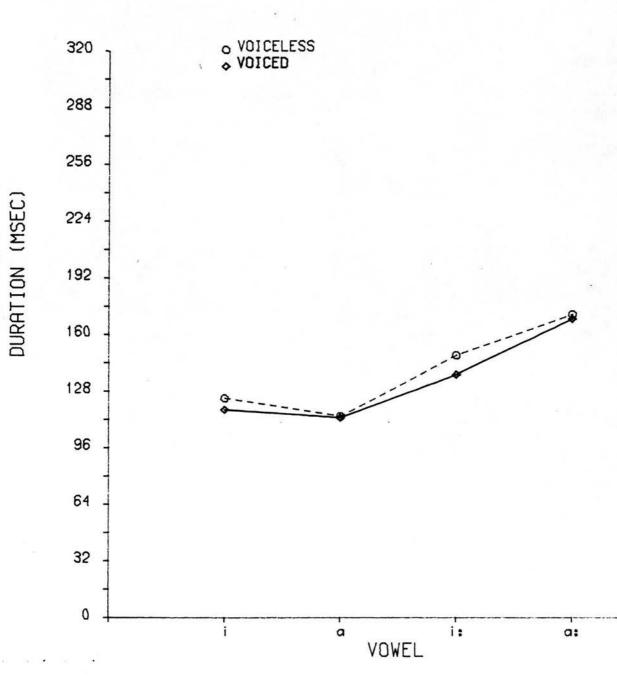


Figure 6.4.1.a.4

is 178.34 msec long before voiceless consonants; and 74.35 msec, 87.21 msec, 148.81 msec and 179.35 msec respectively before voiced consonants. The ratio of the two sets of means are as follows: 1.01, 0.93, 0.91 and 0.99. When all the four vowels are pooled they have an average durtion of 112.74 msec when preceding voiceless consonants and 120.35 msec when preceding voiced consonants. The durational difference between the vowels in the two contexts is very small (7.61 msec) and is non significant (t428= -1.48, p<0.20). In isolated words HJ's data show that the duration of /i/ is 146.90 msec, /a/ 133.37 msec, /i:/ 199.84 msec and /a:/ 212.61 msec before voiceless segments; and 143.85 msec, 127.49 msec, 183.19 msec and 211.48 msec respectively before voiced segments. The difference between vowels in voicless and voiced contexts is very slight and insignificant and the ratios between them are 1.02, 1.04, 1.09 and 1 respectively. Thus vowels preceding voiceless consonants are even slightly longer than when preceding voiced consonants. When the durations of all four vowels are pooled they have an average length of 166.17 msec in the voiceless context 163.78 msec in the voiced context. and The ratio between the two means is 1.01 and the difference is very small (2.39 msec) and non significant (t548=0.48, p>0.20). In phrase, /i/, /a/, /i:/ and /a:/ have the following mean durations: 124.01 msec, 113.77 msec, 148.16 msec and 171.55 msec respectively before voiceless consonants; and

117.30 msec, 112.79 msec, 137.11 msec and 168.83 msec respectively before voiced consonants. The ratios between the two sets of means are 1.05, 1, 1.08 and 1.01 respectively. When the durations of all four vowels are pooled they exhibit the following values: 136.29 msec when adjacent to voiceless consonants and 133 msec when adjacent to voiced consonants. The ratio between the two values is 1.02 and the difference is very small (3.29 msec) and highly insignificant (t548=0.97, p>0.20).

Thus, the result of our investigation of the effect of voicing in QA disagrees with the findings of Absi's (1966) and Al-Jazary's (1981) studies, but it agrees with the findings of Fledge's (1979), Fledge & Port's (1981) and Mitleb's (1981 & 1984). Our findings also in agreement with Keating's (1979) results for Polish where she found that voicing has no effect on the durations of vowels as the ratio of vowels before voiceless and voiced consonants was 0.99. Keating (1984) also found a similar result for Czech where the ratio of /a/ before voiceless to voiced consonants was 0.95 and was not significant (t30=-0.37, p>0.20). We may conclude that the effect of voicing is not automatic and not language-universal as it does not occur universally across languages. It is a language-specific phenomenon as it operates in some languages like English, French and Russian while it does not operate in other languages like Arabic, Polish and Czech.

There are a number of hypotheses which have been offered to explain the differences in vowel duration as a function of the voicing of the following consonant, like the "laryngeal adjustment" hypothesis which was first suggested by Halle & Stevens (1967) who claim that the abduction of the vocal folds in voiceless consonants takes less time to achieve than the adjustment needed in the adduction position required for the voiced consonants and hence "the longer laryngeal adjustment time required for voiced consonant would necessitate an increased а the preceding vowel; the duration of consonantal constriction cannot be effected before the vocal cords positioned in a that will are way guarantee uninterrupted vocal cord vibration during the constricted interval" (pp.269-270). This hypothesis has been rejected by Fisher-Jørgensen (1968), Chen (1970) and Lisker (1974) as neither electromyographic nor fiberoptic investigaion confirmed adjustment such laryngeal for voiced consonants. The "temporal compensation" hypothesis was first suggested by Kozhevnikov & Chistovich (1967) 'to interpretation for the difference in the provide an acoustic durations of vowels preceding voiced versus voiceless consonants as they state that the "difference in the interval of the intervocalic consonants (the closure for 'p' should be longer than the closure for 'b') should be accompanied by a compensating change of the duration of the adjacent vowel." (p.106). Thus the closure

intervals of the following consonants vary as a function of voicing. Voiced consonants are shorter in duration than voiceless consonants and thus they are inversely related to the durations of the vowels. The shorter duration of the vowel is compensated for by the longer duration of the following voiceless consonant closure and vice versa. This hypothesis may only explain the voicing effects in languages like English where there is a correlation between vowel length and the voicing of the following consonants. It does not explain the absence of variation in vowel duration even though there is a variation in the consonant duration, between voiced and voiceless consonants like Arabic and Polish where the durations of voiceless consonants are much longer than voiceless consonants, but this variation in consonant duration does not affect the duration of the preceding vowels. This "indicates that the vowel shortening effect, in those languages where it occurs, is not physiologically determined by the closure duration effect" (Keating 1984, p.40).

Thus the effect of voicing is not a phonetic universal nor it is automatic and predictable. It is a language-specific phenomenon. Keating (1984) states that this "example of extrinsic vowel duration patterning shows that a supposed phonetic universals not in fact universally attested. Because of this fact, and because the extent and level of duration differences varies across those languages with the pattern, the pattern cannot be automatic or predictable. Each language must specify its own phonetic facts by rule." (p.41).

6.4.1.b.

The effect of manner of articulation

The influence of the manner of articulation of a following consonant upon the duration of a preceding vowel is not as intensively investigated as the effect of voicing. But in general, most of the studies have revealed that vowels are longer in duration before fricatives than before plosives. House and Fairbanks (1953) and Peterson and Lehiste (1960) found that in English the duration of a vowel increases in the following order when the postvocalic consonants are voiceless stops< voiceless fricatives< nasals< voiced stops voiced fricatives. Thus vowels are longest before voiced fricatives and shortest before voiceless stops. In Swedish, Elert (1964) found that vowels are shortest before nasals and longest before voiced fricatives and that the length of a vowel increases in the following order: nasals< voiceless plosives< voiceless fricatives< voiced plosives< voiced fricatives. Absi's 1966 study revealed that in Arabic plosives have the most shortening effect while liquids have the most lengthening effect on preceding vowels and that the duration of a vowel increases in the following order: stops< nasals< fricatives< liquids. Al-Jazary's 1981 study of Iraqi Arabic showed that vowel length increases in the following order when preceding voiceless plosives< voiceless fricatives< voiced plosives< voiced fricaives.

Tables 6.4.1.b.1-4 and Graphs 6.4.1.b.1-4 show the influence of the manner of articulation of the postvocalic consonants on the preceding vowels in QA (VDF=voiced fricative, VSF=voiceless fricaive, N=nasal, VDP=voiced plosive, VSP=voiceless plosive and PHZD= pharyngealized). FB's data show that vowels, in the isolated words, have the tendency to decrease in their duration value in the following order as an effect of manner of articulation of the following consonants:

/i/ Voiced fricatives> voiceless fricatives> emphatics>
nasals> voiced plosives> voiceless plosives.

/a/ voiced fricatives> voiced plosives> nasals>
emphatics> voiceless fricatives> voiceless plosives.

/i:/ voiced plosives> voiced fricatives> nasals> voicesless
fricatives> emphatics> voiceless plosives.

/a:/ voiced fricatives> voiced plosives> voiceless
plosives> nasals> emphatics> voiceless plosives.

In the phrase condition the tendency is that

/i/ voiced fricaives> voiceless fricaives> emphatics>

Table 6.4.1.b.1

Mean durations of vowels when preceding voiced fricatives, voiceless fricatives, nasals, voiced plosives and pharyngealized consonants. In isolated words. Subject FB.

Vowel	VDF	VSF	N	VDP	VSP	PHZD
i	101.42	99.03	87.88	80.70	79.71	97.84
a	113.52	101.67	109.88	111.07	98.48	108.08
i:	201.55	186.13	196	208.36	167.77	171.50
a:	238	226.94	210	237.18	204.92	208.66

Table 6.4.1.b.2

Mean durations of vowels when preceding voiced fricatives, voiceless fricatives, nasals, voiced plosives, voiceless plosives and pharyngealized consonants. In phrase. Subject FB.

Vowel	VDF	VSF	N	VDP	VSP	PHZD
i	81.42	79.40	71.88	68.70	66.14	77.07
a	91.75	81.94	84.11	89.55	81.20	87.82
i:	141.25	138.80	152	144	131.55	127.75
a:	179.90	180.35	165.36	187.50	173.07	172.80

Table 6.4.1.b.3

Mean durations in msec of vowels when preceding voiced fricatives voiceless fricatives, nasals, voiced plosives, voiceless plosives and pharyngealized consonants. In isolated words. Subject HJ.

Vowel	VDF	VSF	N	VDP	VSP	PHZD
i	148.25	159.54	147.57	137.26	123.79	131.04
a	140.53	141.02	122.33	121.35	121.58	120.57
i:	185.77	205.76	186.84	180.60	187.25	174.22
a:	227.91	223.05	189.23	212.64	193.71	223

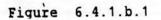
Table 6.4.1.b.4

Mean durations in msec of vowels when preceding voiced fricatives, voiceless fricatives, nasals, voiced plosives, voiceless plosives and pharyngealized consonants. In phrase. Subject HJ.

Vowel	VDF	VSF	N	VDP	VSP	PHZD
i	123.16	134.18	113.78	118.93	105.51	114
a	125.88	119.51	100.33	112.28	104.91	110.76
i:	144.88	155.76	133.61	139.20	132.	133.55
a:	173.41	176.47	155.14	176.16	162.66	183.87

0/1/ 320 · /a/ A/i:/ - /a:/ 288 256 DURATION (MSEC) 224 192 160 128 96 64 32 0 VDF VSF VDP Ń VSP PHZD MANNER OF ARTICULATION

Graph showing the effect of manner of articulation of the following consonant on the duration of vowels. In isolation, speaker FB



Graph showing the effect of manner of articulation of the following consonant on the duration of vowels. In phrase, speaker FB

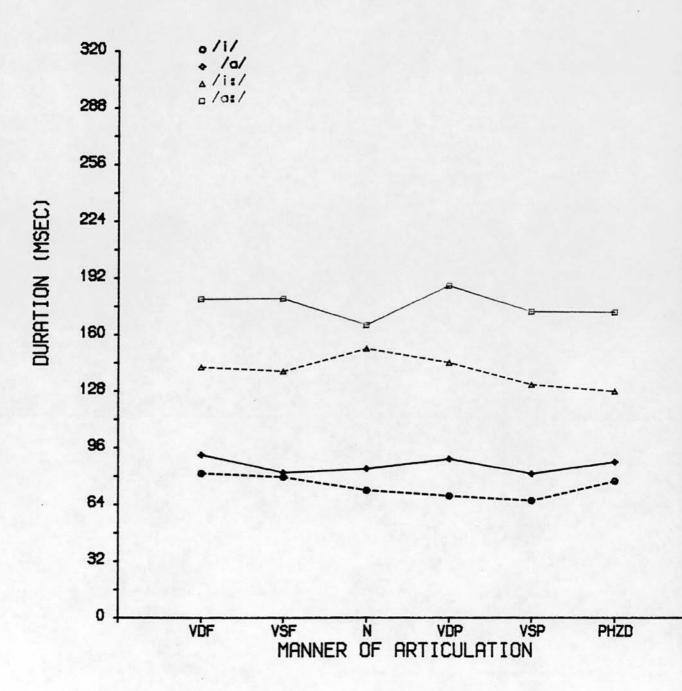


Figure 6.4.1.b.2

Graph showing the effect of manner of articulation of the following consonant on the duration of vowels. In isolation, speaker HJ.

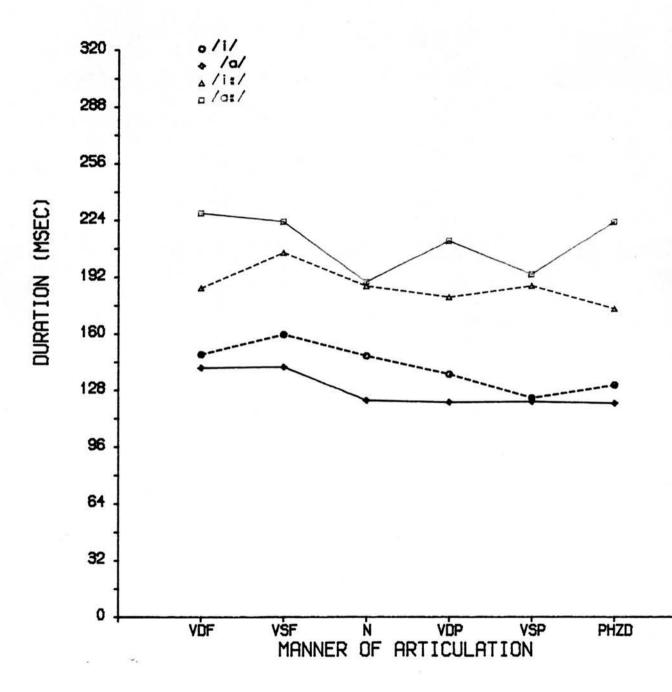


Figure 6.4.1.b.3

Graph showing the effect of manner of articulation of the following consonant on the duration of vowels. In phrase, speaker HJ.

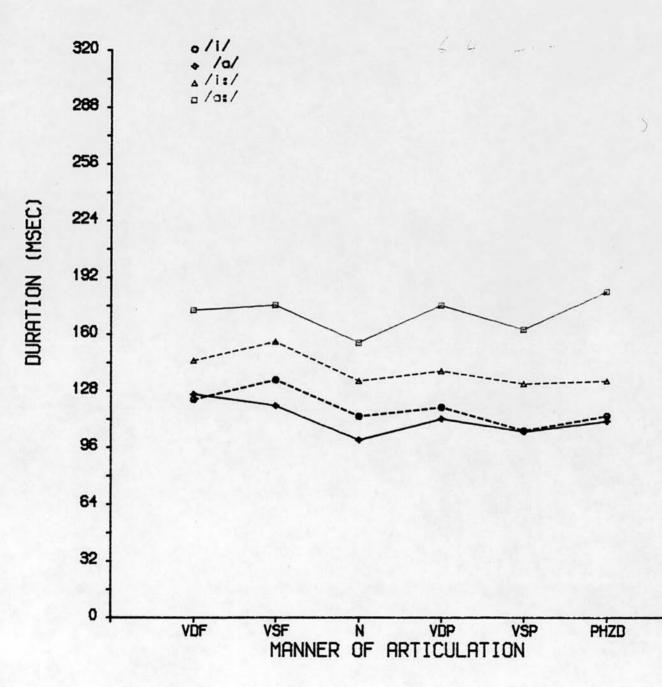


Figure 6.4.1.b.4

nasals> voiced plosives> voiceless plosives.

/a/ voiced fricatives> voiced plosives> emphatics>
nasals> voiceless fricatives> voiceless plosives.

/i:/ nasals> voiced plosives> voiced fricatives> voiceless
fricatives> voiceless plosives> emphatics.

/a:/ voiced plosives> voiceless fricatives> voiced
fricatives> voiceless plosives> emphatics> nasals.

Thus the short vowels /i/ and /a/ are longest when preceding voiced fricatives and shortest when preceding voiceless plosives in both the isolation and phrase conditions. /i:/ is longest before voiced plosives and shortest before voiceless plosives in isolation, and longest before nasals and shortest before emphatics in phrase. /a:/ is longest before voiced fricatives and shortest before voiceless plosive in isolation , and longest before voiceless plosive in isolation , and shortest before voiceless plosive in isolation , and longest before voiced plosives and shortest before nasals in phrase.

HJ's data reveal that in isolated words vowels have the tendency to decrease in their duration in the following order:

/i/ voiceless fricatives> voiced fricatives> nasals>
voiced plosives> emphatics> voiceless plosives.

/a/ voiceless fricatives> voiced fricatives> nasals> voiceless plosives> voiced plosives> emphatics.

/i:/ voiceless fricatives> voiceless plosives> nasals>
voiced fricatives> voiced plosives> emphatics.

/a:/ voiced fricatives> voiceless fricatives> emphatics>

voiced plosives> voicesless plosives> nasals.

In phrase vowels have the following tendency:

/i/ voiceless fricatives> voiced fricatives> voiced
plosives> nasals> emphatics> voiceless plosives.

/a/ voiced fricatives> voiceless fricatives> voiced
plosives> emphatics> voiceless plosives> nasals.

/i:/ voiceless fricatives> voiced fricatives> voiced
plosives> nasals> emphatics> voiceless plosives.

/a:/ emphatics> voiceless fricatives> voiced plosives>
voiced fricatives> voiceless plosives> nasals.

Thus /i/ is longest when preceding voiceless fricatives and shortest when preceding voiceless plosives in both the isolated word and phrase conditions. /a/ is longest before voiceless fricatives and shortest before emphatics in the isolated words condition, and longest before voiced fricatives and shortest before nasals in the phrase condition. /i:/ is longest before voiceless fricatives in both conditions, whiles it is shortest before emphatics in the isolation and before voiceless plosives in phrase. /a:/ is longest before voiceless plosives and shortest before nasals in isolated words, while it is longest when preceding emphatics and shortest when preceding nasals in phrase.

In general, we may say that vowels are longest before voiced fricatives and shortest before voiceless plosives for subject FB. While for subject HJ vowels are

longest before voiceless fricatives and shortest before voiceless plosives. The statement that vowels are longer in duration when preceding fricatives than when preceding plosives proved to be true for only one of the two subjects. Tables 6.4.1.b.5-6 and Graphs 6.4.1.b.5-6 show HJ data which reveal that vowels are on average longer before fricatives than before plosives. In isolated words /i/, /a/, /i:/ and /a:/ have the following mean durations before plosives: 130.64 msec, 121.46 msec, 183.55 msec and 204 msec respectively; before fricatives they have the following means: 156.02 msec, 140.82 msec, 198.84 msec and 224.93 msec respectively. The ratio of the means before plosives to before fricatives are 0.83 for /i/, 0.86 for/a/, 0.92 for /i:/ and 0.90 for /a:/. The durational differences proved to be significant for all the vowels except for /i:/: p<0.01 for /i/, p<0.02 for /a/, p>0.20 for /i:/ and p<0.05 for /a:/. When all the four vowels are pooled they have an average length of 152.64 msec before plosives and 175.44 msec before fricatives. The ratio of the two means is 0.87 and the difference between them (22.8 msec) is highly significant (t401= -3.91, p<0.001).

In phrase /i/, /a/, /i:/ and /a:/ have the following lengths when preceding plosives: 112.33 msec, 108.88 msec, 136 msec and 170 msec respectively; and 136.75 msec, 122.14 msec, 152 msec and 175.29 msec respectively when preceding fricatives. The ratio of the means in the two

Table 6.4.1.b.5

Vowel	Plosive	Fricative	Ratio ,	Significance
i	130.64	156.02	0.83	p < 0.01
a	121.46	140.82	0.86	p < 0.02
i:	183.55	198.84	0.92	p >0.20
a:	204	224.93	0.90	p >0.05

Mean durations in msec and ratios of vowels preceding plosives to vowels preceding fricatives. In isolated words. Subject HJ.

Table 6.4.1.b.6

Mean durations in msec and ratios of vowels preceding plosives to vowels preceding fricatives. In phrase. Subject HJ.

Vowel	Plosive	Fricative	Ratio	Significance
i	112.33	136.75	0.82	p< 0.01
a	108.88	122.14	0.89	p< 0.02
i:	136	152	0.89	p< 0.05
a:	170	175.29	0.96	p> 0.20

Graph showing the mean durations of /i/, /a/, /iz/ and /az/ when preceding plosives and fricatives. In isolation. Speaker HJ.

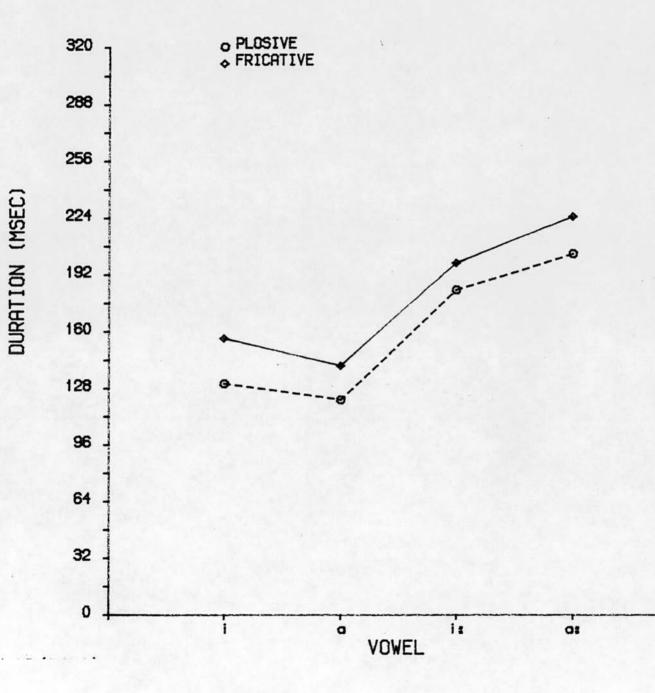
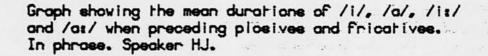


Figure 6.4.1.b.5



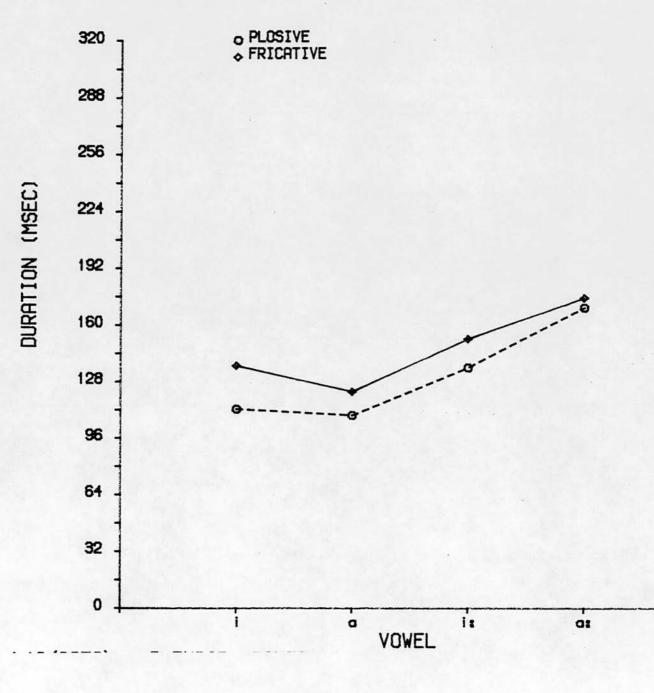


Figure 6.4.1.b.6

invironments are 0.82 for/i/, 0.89 for /a/, 0.89 for /i:/ and 0.96 for /a:/. These ratio reached a significant level for all the vowels except /a:/: p<0.01 for /i/, p<0.02 for /a/, p<0.05 for /i:/ and p>0.20 for /a:/. When all the vowels are pooled they have an average duration of 128.90 msec before plosives and 142.90 msec before fricatives. The ratio between the two means is 0.90, and the difference between them (14 msec) is highly significant (t401= -3.52, p<0.001).

Tables 6.4.1.b7-8 and Graphs 6.4.1.b7-8 represent FB data. In isolated words /i/, /a/, /i:/ and /a:/ have the following mean durations when preceding plosives: 80.29 msec, 104.90 msec, 190.10 msec and 225.20 msec respectively; and when preceding fricatives 99.77 msec, 106.45 msec, 191.91 msec and 231.16 msec respectively. The ratio of the means in the two contexts are 0.80, 0.98, 0.99 and 0.97 respectively. The durational difference between them reached a significant level for only /i/ at the level of p < 0.02. When all the vowels are pooled they have an average duration of 141.17 msec before plosives and 152.74 msec before fricatives. The ratio of the two means is 0.92 and the difference between them (11.57 msec) is non-significant (t324=-1.43, p<0.20).

In phrase, /i/, /a/, /i:/ and /a:/ have the following average durations before plosives: 67.64 msec, 85.53 msec, 138.10 msec and 182.14 msec respectively; and before fricatives: 80.08 msec, 85.80 msec, 139.65 msec and 180.18

Table 6.4.1.b.7

Vowel	Plosive	Fricative	Ratio	Significance
i	80.29	99.77	0.80	p< 0.02
a	104.90	106.45	0.98	p> 0.20
i:	190.10	191.91	0.99	p> 0.20
a:	250.20	231.16	0.97	p>0.20

Mean durations in msec and ratios of vowels preceding plosives to vowels preceding fricatives. In isolated words. Subject FB.

Table 6.4.1.b.8

Mean durations in msec and ratios of vowels preceding plosives to vowels preceding fricatives. In phrase. Subject FB.

Vowel	Plosive	Fricative	Ratio	Significance
i	67.64	80.08	0.84	p < 0.02
a	85.53	85.80	0.99	p >0.20
i:	138.10	139.65	0.98	p >0.20
a:	182.14	180.18	1.01	p >0.20

Graph showing the mean durations of /i/, /a/, /i:/ and /a:/ when preceding plosives and fricatives. In isolation. Speaker FB.

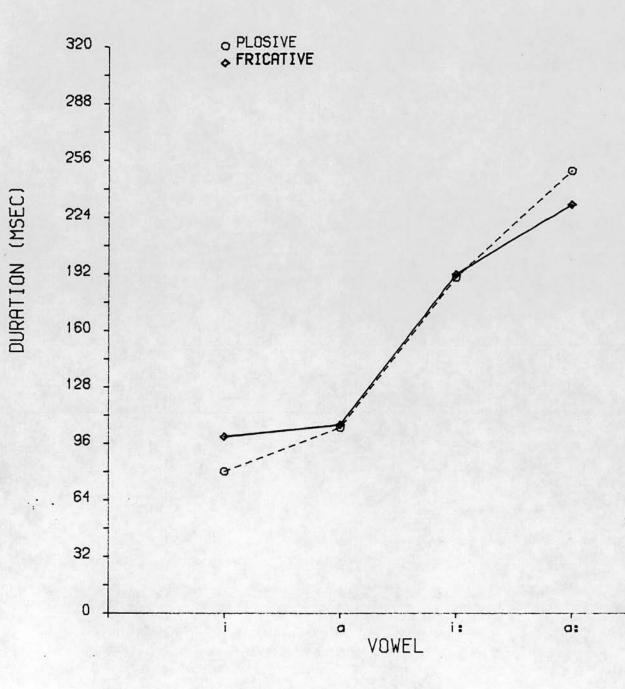


Figure 6.4.1.b.7

Graph showing the mean durations of /i/, /a/, /i:/ and /a:/ when preceding plosives and fricatives. In phrase. Speaker FB.

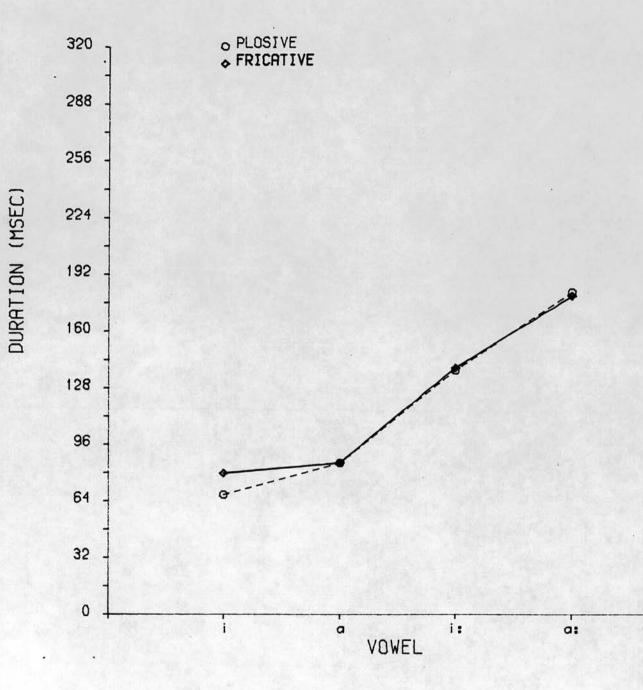


Figure 6.4.1.b.8

msec respectively. The ratio between the means in the two contexts are 0.84, 0.99, 0.98 and 1.01, and the differences are only significant for /i/ at the level of p<0.02. When the four vowels are pooled they have an average length of 112.47 msec when preceding plosives and 119.34 msec when preceding fricatives. The ratio between these two means is 0.94, and the difference (6.87 msec) is non-significant (t322=-1.16, p>0.20).

Thus the fricativeness of the following consonant is found to have a significant lengthening effect on the preceding vowels for HJ, while it has a very slight and non-significant effect for FB.

6.4.1.c.

The effect of pharyngealization

Tables 6.4.1.c.1-2 show the pooled value for all the vowels when adjacent to emphatic and non-emphatic consonants. They reveal that a vowel is lengthened when adjacent to a pharyngealized consonant as compared to when adjacent to a non-pharyngealized counterpart. The average durations of the vowels in the emphatic context is 163.40 msec and in the non-emphatic context is 144.93 msec for FB. The ratio the two means is 0.88, and the durational difference (18.46 msec) is highly significant Table 6.4.1.c.1

Average durations in msec and ratio of vowels adjacent to non-emphatic and emphatic consonants. Subject FB.

Non-emphatic	Emphatic	Ratio	Signifcance
144.93	163.40	0.88	p <0.001

Table 6.4.1.c.2

Average durations in msec and ratio of vowels adjacent to non-emphatic and emphatic consonants. Subject HJ.

Non-emphatic	Emphatic	Ratio	Significance
187.55	209.33	0.89	p< 0.02

Table 6.4.1.c.3

Average durations and ratio of vowels adjacent to nonemphatic and emphatic consonants. Subject AS.

Non-emphatic	Emphatic	Ratio	Significance
199.15	220.07	0.90	p < 0.05

(p(0.001). HJ data show that vowels have a mean duration of 187.55 msec in the non-emphatic environment and 209.33 msec in the emphatic environment. The ratio between the two means is 0.89 and the durational difference is significant at the level of p < 0.02. The acoustic data of a third subject AS (see Table 6.4.1.c.3) is also in agreement with the results of the above two subjects. In the non-emphatic context vowels are on average 199.15 msec long and in the emphatic context are 220.07 msec long. Thus on average vowels are 20.92 msec shorter in the non-emphatic context than in the emphatic context. This durational difference reached a significant level (p<0.05).

When the data of all the three subjects are pooled, vowels have an average duration of 174.35 msec in the non-pharyngealized context and 194.48 msec in the pharyngealized context. The ratio between the two means is 0.89, and durational difference (20.12 msec) proved to be highly significant (p<0.001).

This result is in agreement with that of Al-Jazary (1981) for Iraqi Arabic as he found that vowels are significantly longer when preceding emphatic consonants than when preceding non-emphatic consonants.

The durational difference between vowels next to pharyngealized and non-pharyngealized consonants hover around the JND's value and therefore it is only phonetically and not phonologically or perceptually

significant, though it might contribute to the other phonetic exponent of the pharyngealization feature to bring about the phonological distinction between the emphatic and its non-emphatic counterpart.

It was observed that vowels are lengthened when they are next to an emphatic consonant, whether they precede or follow it. Compare the duration of /i:/ in the following examples: /ti:n/ (Figure 6.4.1.c.1) (202 msec) and /ti:n/ (Figure 6.4.1.c.2) (238 msec); and of /a:/ in /ba:t/ (Figure 6.4.1.c.3) (244 msec) and in /ba:t/ (Figure 6.4.1.c.4) (262 msec). But the effect of a following emphatic consonant on the preceding vowel is more prominent than the effect of a preceding emphatic consonant on a following vowel, that is to say that vowels are longer when they precede than when they follow emphatic consonants. Compare the duration of /a/ in /bas/ (Figure 6.4.1.c.5) (140 msec) and in /sab/ (Figure 6.4.1.c.6) (112 msec), and /a:/ in /ba:s/ (Figure 6.4.1.c.7) (252 msec) and in /sa:b/ (Figure 6.4.1.c.8) (236 msec). It was also noticed that /s/ has the most lengthening effect on the adjacent vowel and /t/ has the least. Comparing the duration of /i/ in the following words: /gis/, /gi3/ and /git/ we find that it is 160 msec long before /s/, 114 msec before /%/and 108 msec before /t/ (see Figures 6.4.1.c.9-11 FB). The airflow records of the second subject (HJ) exhibit a similar pattern: /i/ in /gis/ is 180 msec long, in /gi%/ 164 msec and in /git/ 152 msec (Figures 6.4.1.c.12-14).

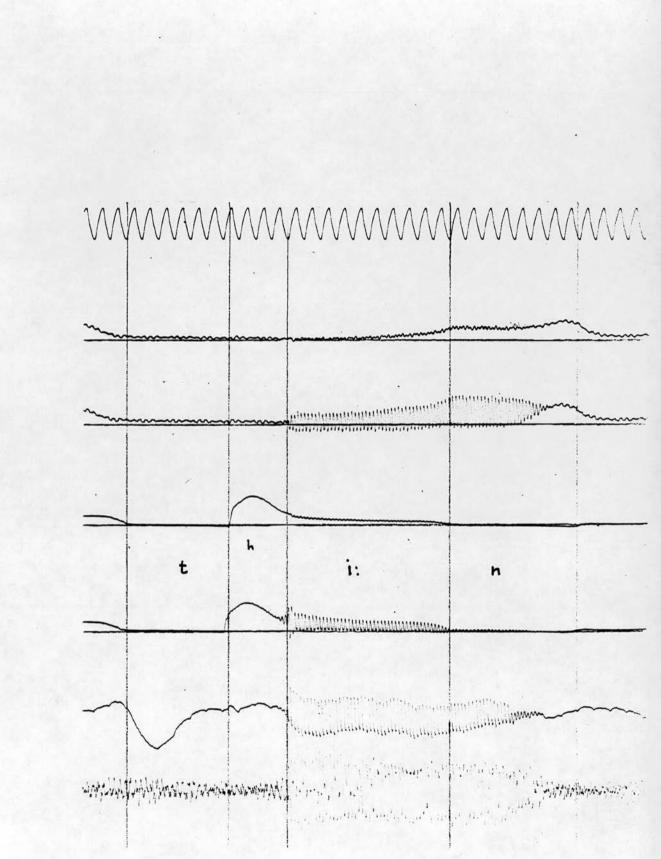
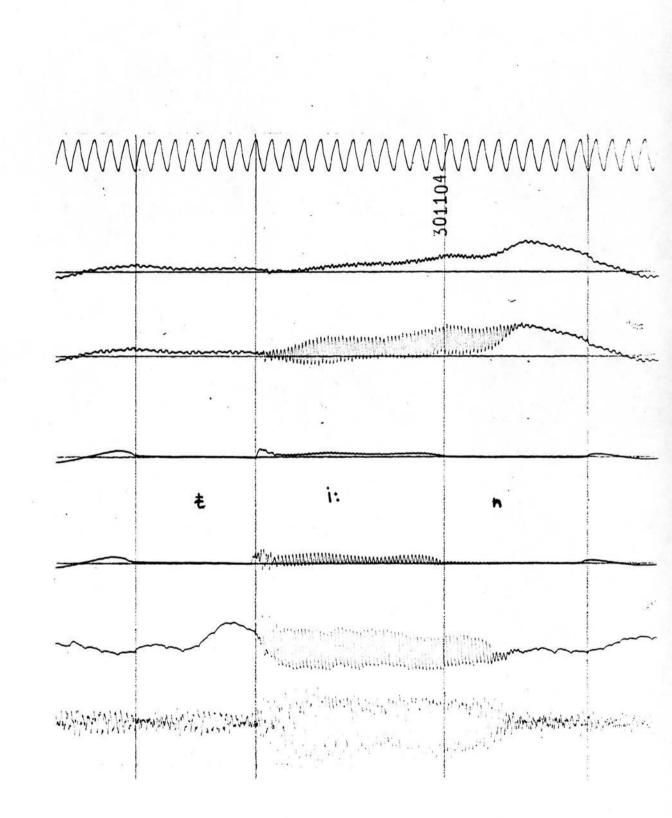
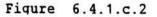


Figure 6.4.1.c.1





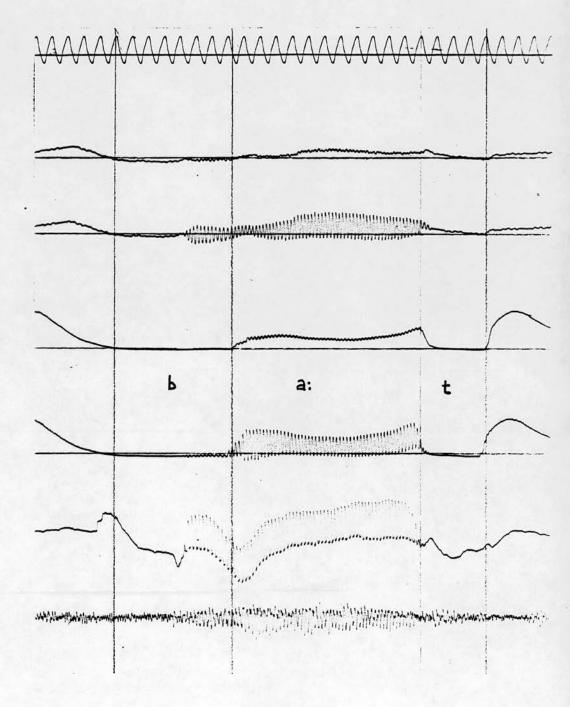


Figure 6.4.1.c.3

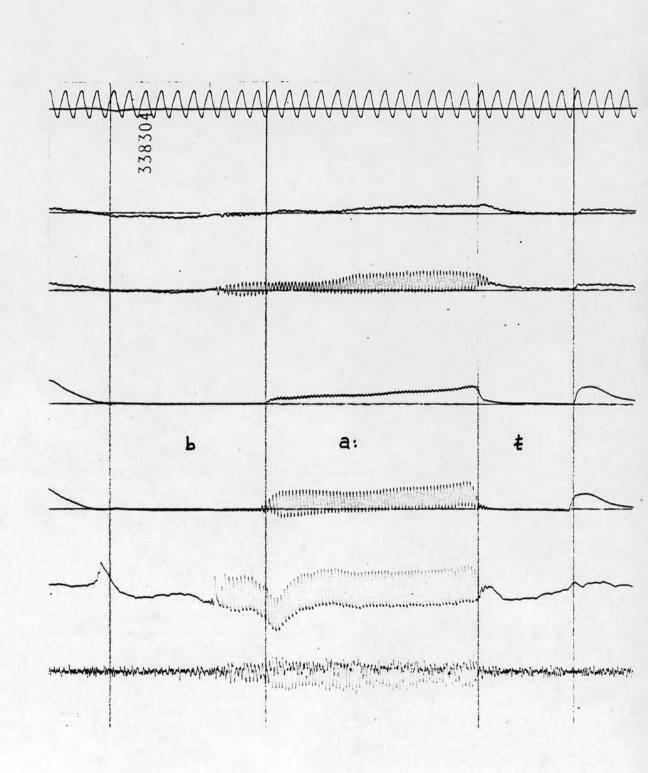


Figure 6.4.1.c.4

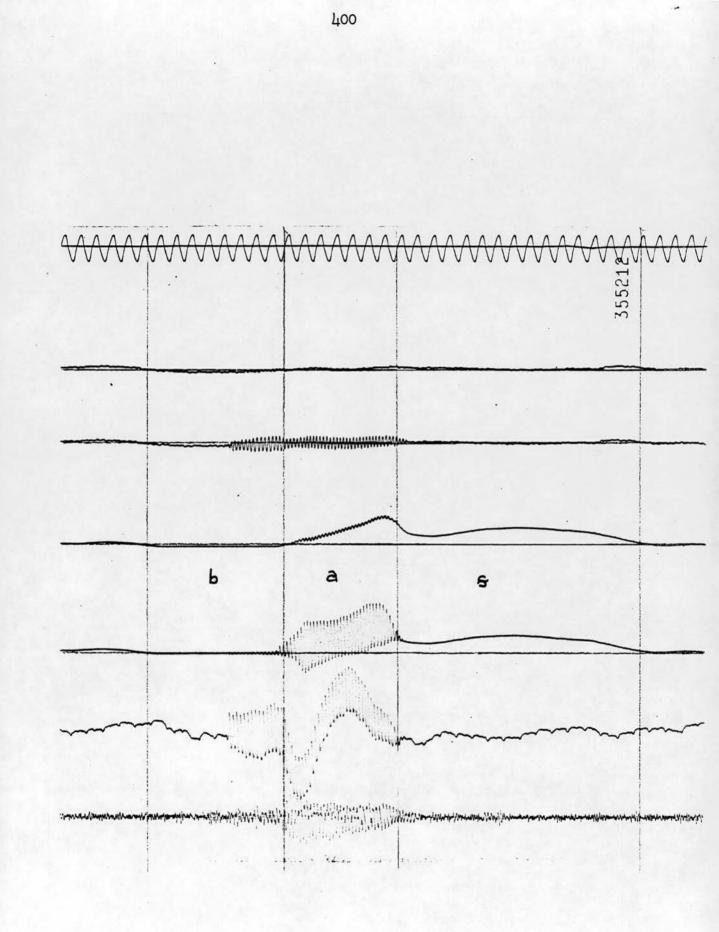


Figure 6.4.1.c.5

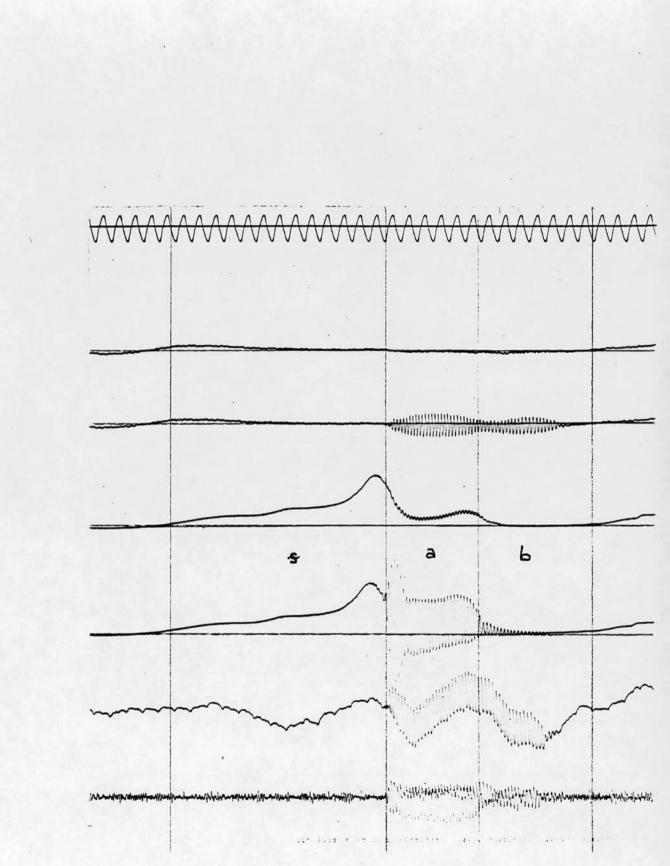
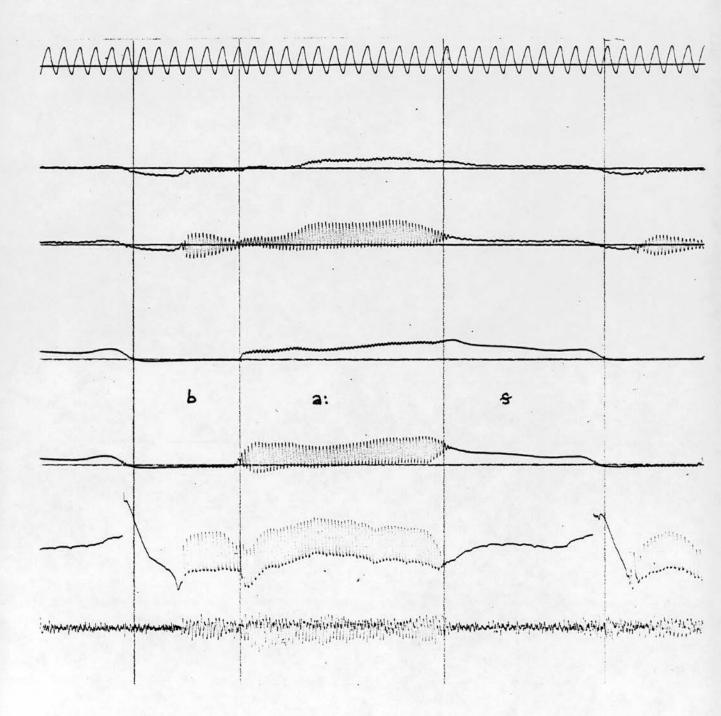
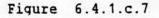


Figure 6.4.1.c.6





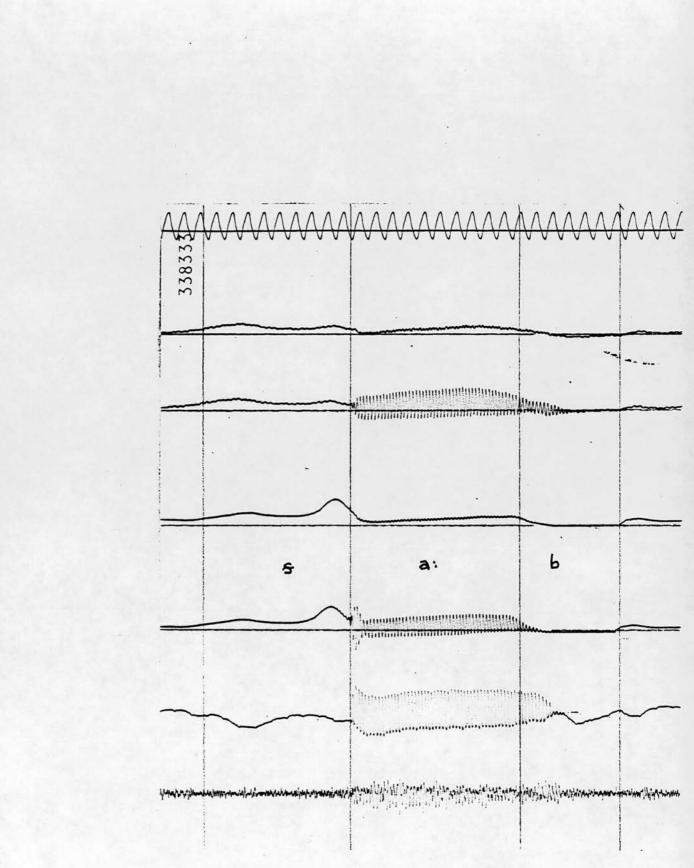


Figure 6.4.1.c.8

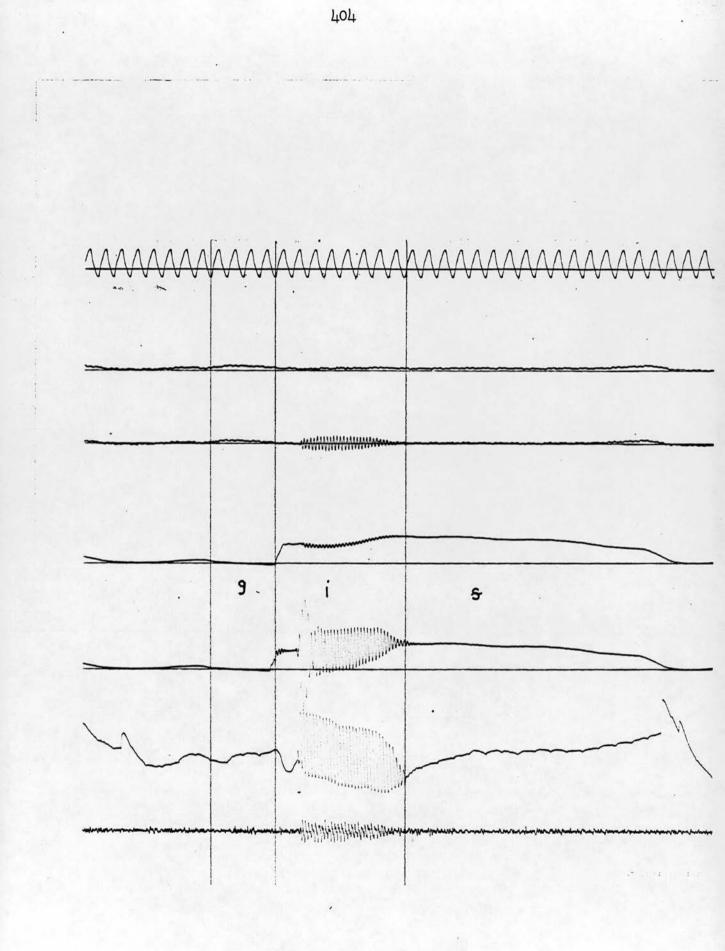


Figure 6.4.1.c.9

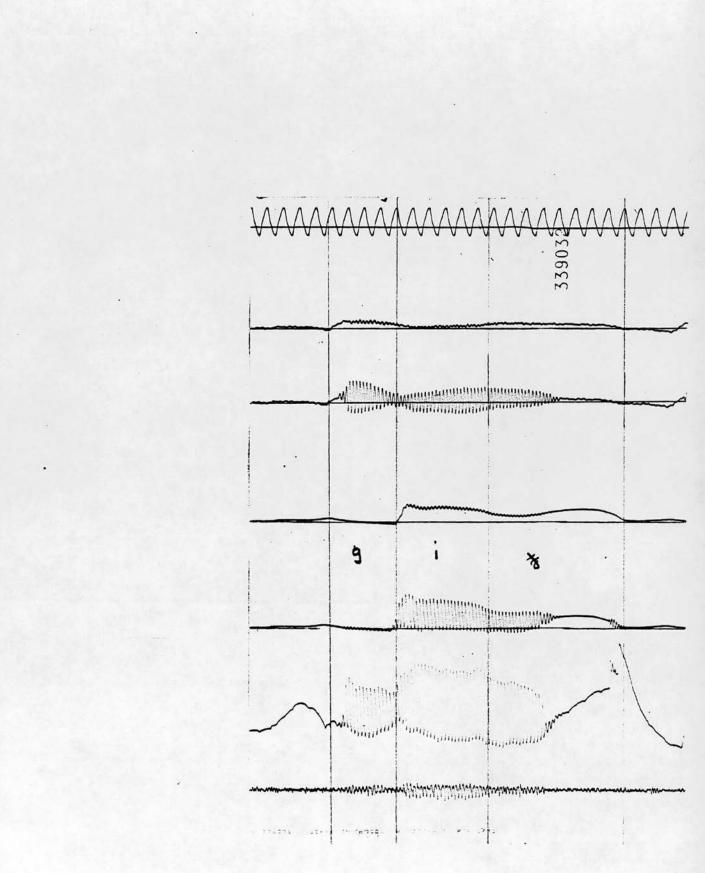


Figure 6.4.1.c.10

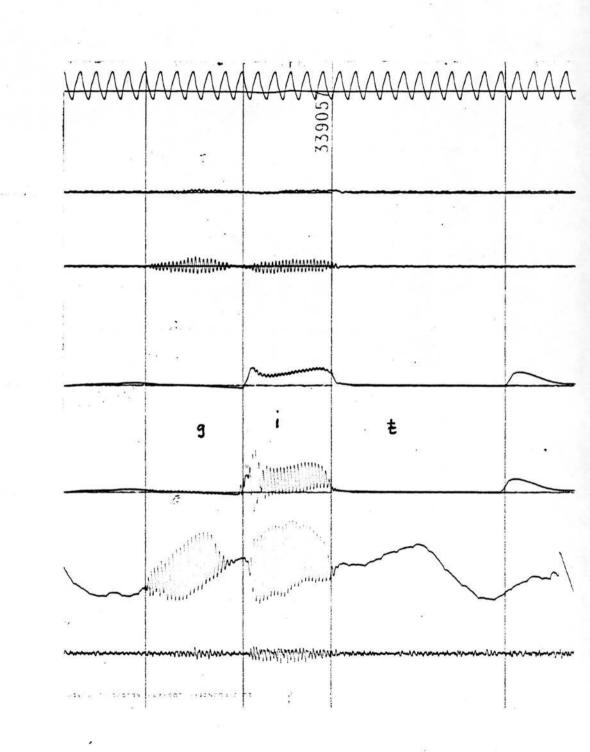


Figure 6.4.1.c.11

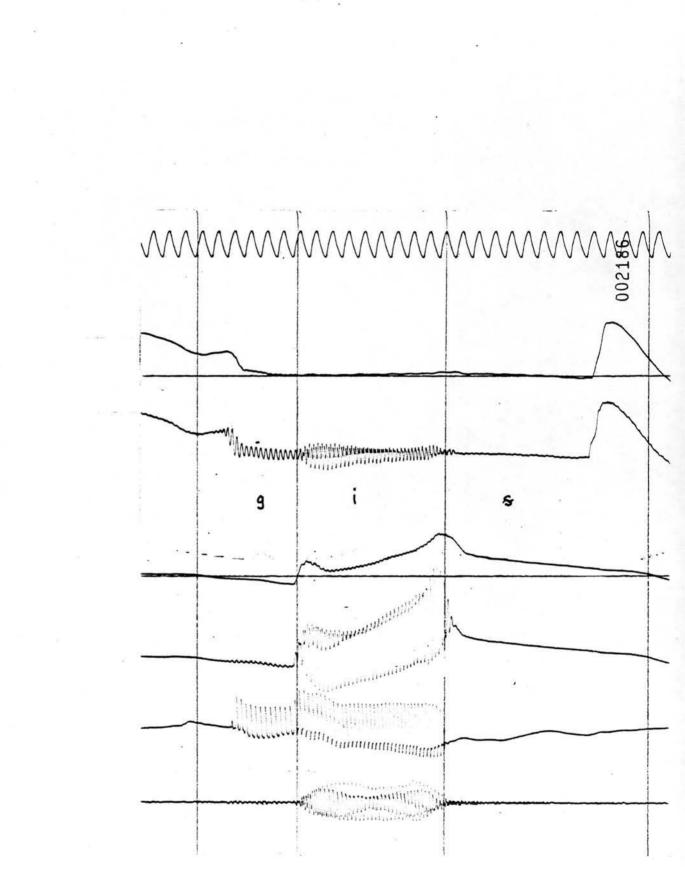


Figure 6.4.1.c.12

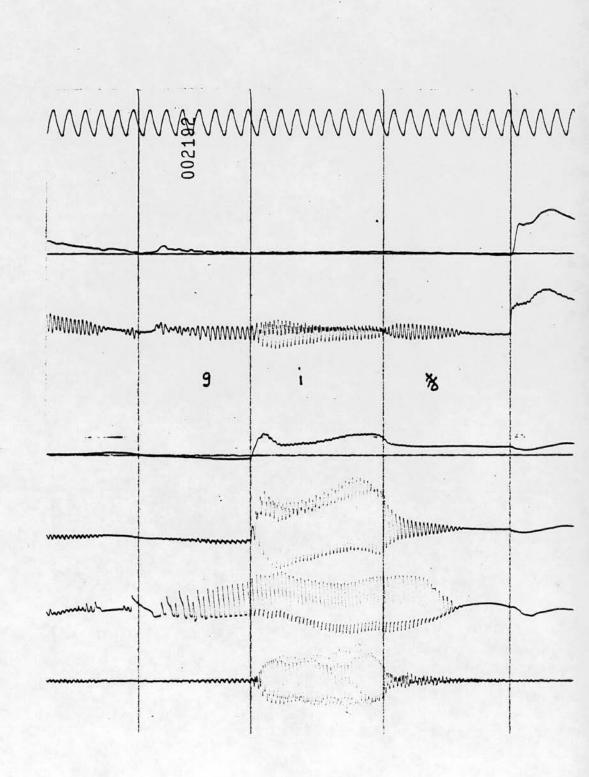


Figure 6.4.1.c.13

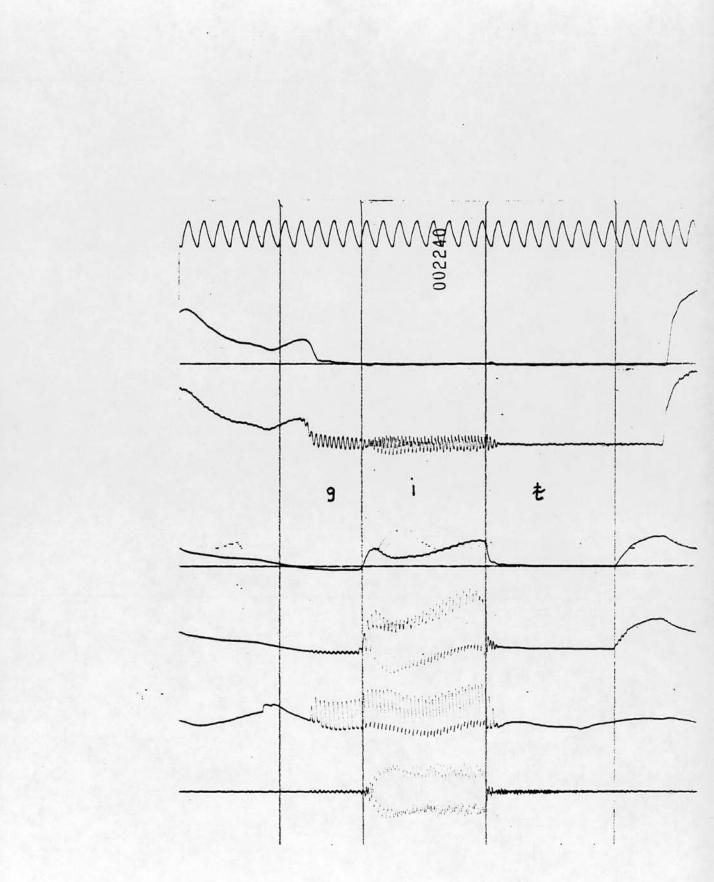


Figure 6.4.1.c.14

Thus we may say that the effect of $\mathfrak{s}>\mathfrak{K}>\mathfrak{k}$, and that vowels before emphatic fricatives are longer in duration than vowels before emphatic plosives. This lengthening effect of the pharyngealized consonants on the preceding vowels can be ascribed to the fact that execution of these consonants is delayed as a result of the rearward movement of the back of the tongue towards the pharyngeal wall, a movement required for pharyngealization before the execution of the primary configuration.

6.4.1.d.

The effect of consonant duration

The effect of gemination and consonant clusters is considered is this section. A geminate consonant is realized here as two identical abutting consonants. And when they occur in intervocalic position, within word boundaries, the first member closes the first syllable and the second member releases the second syllable. Thus the syllable boundary falls in between the two members of the geminate.

Delattre (1971) investigated the effect of gemination across word boundaries in four languages: English, German, Spanish and french. He found that vowels are only slightly shorter before geminates than before sing le consonants. He gives the following average ratios of vowels before geminates to those before non geminates: 0.94 to 1 for Spanish, 0.96 to 1 for English, 0.96 to 1 for French and 0.97 to 1 for German. While in his (1962) study, Delattre found that vowels are shorter in duration when followed by consonant clusters than when followed by single consonants. He states that the vowel [a] in /pakt/ is shorter in duration than in /pak/ due to the "anticipation of a greater effort for the articulation of the cluster [kt] shortens vowels more than the anticipation of the single consonant [k]." (p.96).

Nooteboom & Slis (1972) found that in Dutch consonants following short vowels are consistently longer in duration than consonants following long vowels. Al-Jazary (1981) found that vowels are very significantly longer when they precede non-geminates than when they precede geminates in Iraqi Arabic. He also states that geminate consonants are longer in duration, have a higher intra-oral pressure and shorter time when compared to their non-geminate counterparts. Thus there seems to be an inverse relation between the duration of the consonant and its preceding vowel; long consonants (geminates or clusters) are preceded by, relatively, shorter vowels and short or single consonants are preceded by a relatively longer vowels.

Table 6.4.1.d.1 reveal the results for FB data. The

Table 6.4.1.d.1

Average durations in msec and ratio of vowels preceding geminates to vowels preceding non-geminates. Subject FB.

Geminate	Non-Geminate	Ratio	Significance
93.40	105.80	0.88	p< 0.01

Table 6.4.1.d.2

Average durations in msec and ratio of vowels preceding geminates to vowels preceding non-geminates. Subject HJ.

Geminate	Non-Geminate	Ratio	Significance
84.28	87.14	0.96	p>0.20

average duration of short vowels before geminates is 93.40 msec and before non-geminate counterparts is 105.80 msec. The ratio between the two means is 0.88 and the difference (12.40 msec) is significant (p<0.01). Table 6.4.1.d.2 represents the results for the second subject (HJ). It reveals that the difference in duration between vowels before geminate and non-geminate consonants is very slight and non-significant (p>0.20) and the ratio between them is 0.96.

influence of initial and final clusters The on adjacent vowels was also investigated. The results revealed that vowels are significantly shorter in duration when adjacent to consonant clusters than when adjacent to single consonants. Table 6.4.1.d.3 show that for FB vowels are on average 144 msec long next to clusters and 158.66 msec long next to single consonants. The ratio between the two means is 0.88 and the difference is siginificant (p < 0.01). Table 6.4.1.d.4 reveals that for HJ vowels are on average 166.2 msec long when adjacent to clusters and 190.2 msec when adjacent to single consonants. The ratio between the two means is 0.87 and the difference proved to be highly significant (p<0.001).

The durational difference between vowels preceding geminates or clusters and single consonants hover around the JND's value and therefore we expect it to be only phonetically significant. While the durational difference between a geminate and non-geminate counterpart is

Table 6.4.1.d.3

Average durations in msec and ratio of vowels adjacent to consonant clusters to vowels adjacent to single consonants. Subject FB

Cluster	Single	Ratio	Significance
144	158.66	0.88	p < 0.01

Table 6.4.1.d.4

Average durations in msec and ratio of vowels adjacent to consonant clusters to vowels adjacent to single consonants. Subject JH.

Cluster	Single	Ratio	Significance
166.2	190.2	0.87	p <0.001

much longer than JND's value, hence, it is expected to be both perceptually and phonologically significant. However the shorter acoustic duration of vowels before geminates is not compensated for by the longer duration of the geminates as the overall durations of the words containing geminates are much longer than the words containing single counterparts. Compare the duration of the following words: /basar/ (558 msec) and /basar/ (606 msec), /sihar/ (542 msec) and /sihhar/ (644 msec) /hasan/ (734 msec) and /hassan/ (766 msec). Thus there is no indication of a temporal compensatory adjustment between the preceding vowel and the following geminate/non-geminate consonant.

6.4.1.e. The effect of place of articulation

The influence of consonants with different places of articulation on the preceding vowel has been extensively investigated. The result of these investigations did not seem to have any cosistent pattern. Meyer (1903) did not find that the duration of English vowels varied according to the place of articulation of the following consonant, while House & Fairbanks (1953) found that vowels preceding labio-dentals and post-dentals are generally longer than those preceding bilabials and velars in American English and they come to the conclusion that

place of articulation is the least important of the consonant characteristics as it has the least effect. Peterson & Lehiste (1960) study of American English found alveolars and palatoalveolars have a greater that lengthening effect on the preceding vowel than labials and velars. Maack (1953) found that in German, front vowels are longer before labials and velars than before dentals; and back vowels are longest before labials and shortest before velars. According to Fintoft (1961) vowels before labials are shorter than those before dentals in Norwegian. Fischer-Jørgensen (1964) conducted an extensive investigation of the effect of place of articulation in Danish. She found that there are three factors of place which influence the duration of a vowel "a) the place of articulation of the vowel itself: u is on the whole longer than i. b) The place of articulation of the following consonant: vowels are, on the whole, shorter before b than before d and g. c) The specific vowel-consonant combination: There is an evident tendency u(d) > u(g) > u(b), a weaker tendency y(g) > y(d)> y(b) and a slight tendency i(g) > i(b) > i (d)." (p.191). In Swedish, Elert (1964) found that the duration of vowels decreases in the following order when preceding retroflex > dental > labial > palatal-velar. Absi (1966) arranges the consonants which differ in their place of articulation according to their shortening effect on preceding vowels in the following order for Arabic: dental < velars <

pharyngeals < labials < palatals. While Al-Jazary (1981) study showed that all vowels preceding back consonants (glottal and pharyngeal) are very sig nificantly shorter than those preceding front and central consonants. The duration of the preceding vowel decreased in the following order: denti-alveolars > palato- alveolars > labio-dentals > uvulars > pharyngeals. Delattre (1962) claims that the duration of vowels increases as the place of articulation of the postvocalic consonant gets further back in the vocal tract, i.e. that vowels are longest before back consonants and shortest before front consonants. Delattre bases his rule on the study of Spanish and English vowel duration by Zimmermann and Sapon (1958).

Tables 6.4.1.e.1-4 and Graphs 6.4.1.e.1-8 reveal that in QA both the short front high vowel /i/ and the long front high vowel /i:/ are longest when preceding palato-alveolar and pharyngeal consonants, and shortest when preceding velar consonants (LB=labial, DT=dental, AV=alveolar, PAV=palato-alveolar, VL=velar and PHGL=pharyngeal). The duration of /i/ decreases in the following order according to the place of articulation of the following consonants:

palato-alveolar> alveolar> dental> pharyngeal> labial>
 velar (one word list, FB)

- palato-alveolar> alveolar= pharyngeal> labial> dental> velar (phrase, FB.)

Table 6.4.1.e.1

Average durations in msec of vowels preceding labial, dental, alveolar, palato-alveolar, velar and pharyngeal consonants. In isolated words. Subject FB.

Vowel	LB	DT	AV	PAV	AT	PHGL
i	114.5	119.5	120.5	127.5	93•5	118.5
a	125	123	133	130	132.5	142
i:	247	239	229	232	199.5	262
a:	260.5	255.5	246	274.5	258	258

Table 6.4.1.e.2

Average durations in msec of vowels preceding labial, dental, alveolar, palato-alveolar, velar and pharyngeal consonants. In phrase. Subject FB.

Vowel	LB	DT	AV	PAV	AT	PHGL
i	88	87.5	90.5	102.5	77.5	90.5
a	92.5	90	95	88	100	103
i:	160	159	157	172	146	174.5
a:	203	178.5	199	201.5	188	178.5

Table 6.4.1.e.3

Average durations in msec of vowels preceding labial, dental, alveolar, palato-alveolar, velar and pharyngeal consonants. In isolated words. Subject HJ.

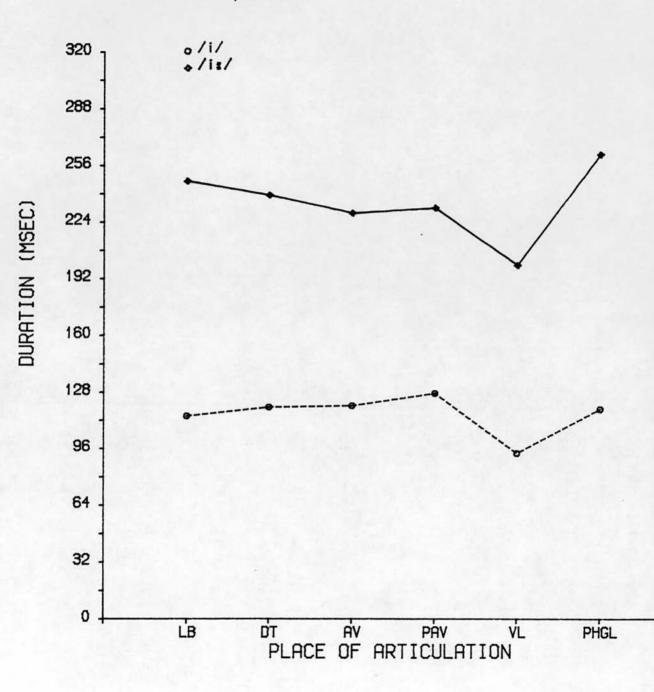
Vowel	LB	DT	AV	PAV	VL	PHGL
i	172.5	166	178.5	208	160.5	178.5
a	154	188	152.5	204	166	167
i:	222	232	226.5	266	216	250
a:	234	268	247	256.5	243	254

Table 6.4.1.e.4

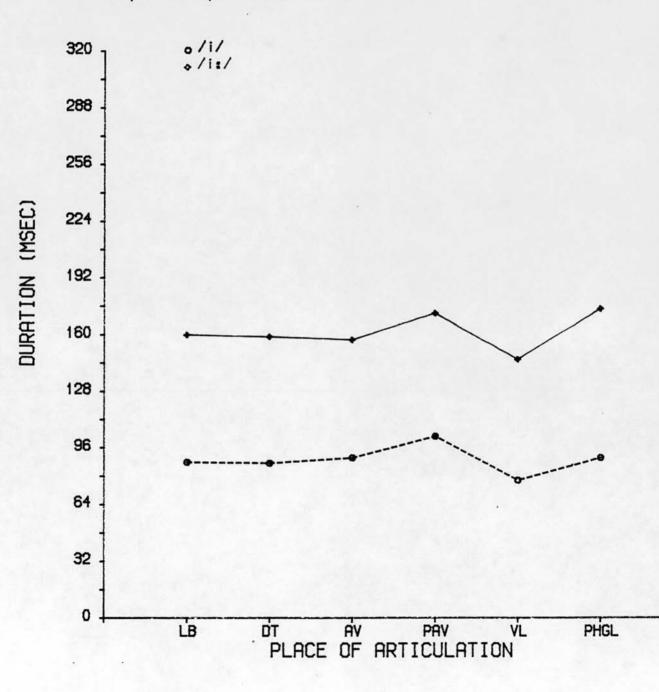
Average durations in msec of vowels preceding labial, dental, alveolar, palato-alveolar, velar and pharyngeal consonants. In phrase. Subject HJ.

Vowel	LB	DT	VA	PAV	VL	PHGL
i	137.5	130.5	148.5	154	135.5	137.5
a	136.5	142	145.5	156	137	137.5
i:	157.5	160	153.5	154	141.5	169
a:	187.5	187	192	186	178.5	183.5

Graph showing the effect of place of articulation of the following consonant on the durations of the vowels /i/ and /i:/ in monosyllabic position. In isolation, speaker FB.



Graph showing the effect of place of articulation of the following consonant on the durations of the vowels /i/ and /is/ in monosyllabic position. In phrase, speaker EB.



Graph showing the effect of place of articulation of the following consonant on the durations of the vowels /i/ and /is/ in monosyllabic position. In isolation, speaker HJ.

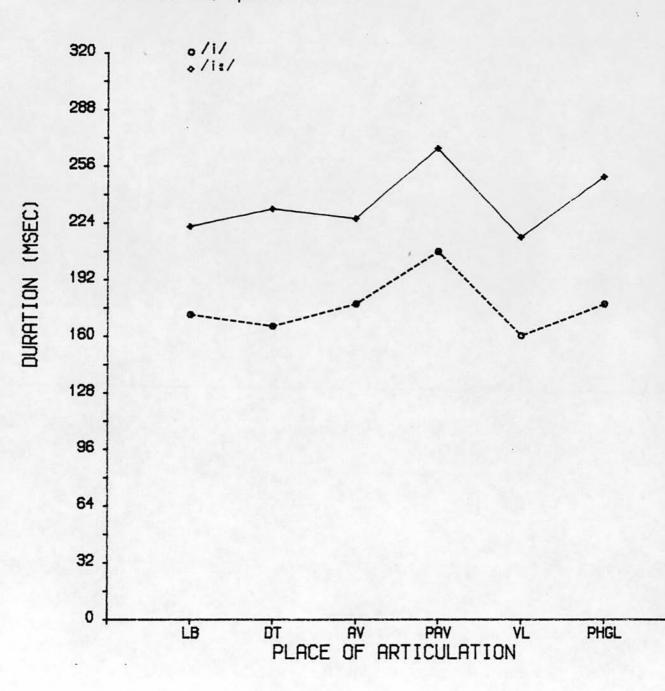


Figure 6.4.1.e.3

Graph showing the effect of place of articulation of the following consonant on the durations of the vowels /i/ and /iz/ in monosyllabic position. In phrase, speaker HJ.

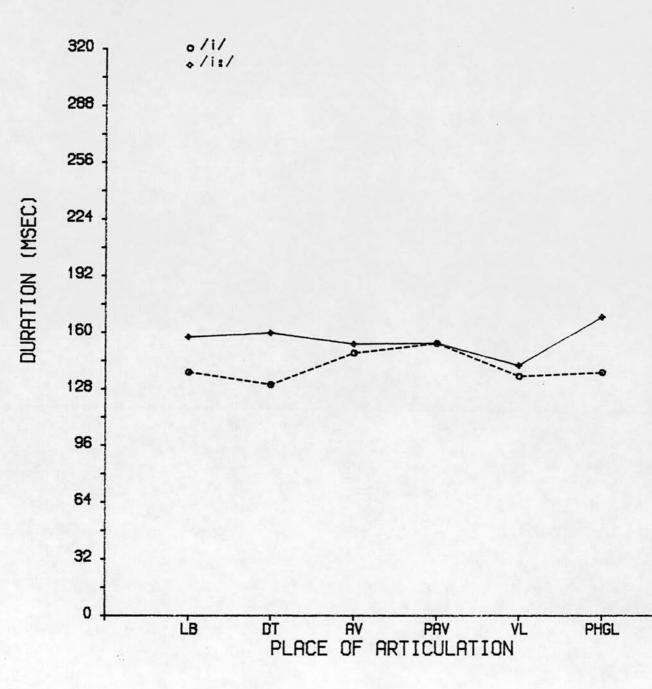


Figure 6.4.1.e.4

palato-alveolar> alveolar= pharyngeal> labial> dental>
 velar (one-word list, HJ)

- palato-alveolar> alveolar> labial= pharyngeal> velar> dental (phrase, HJ)

The duration of /i:/ decreases in the following order as an effect of the place of articulation of the following consonants:

pharyngeal> labial> dental> palato-alveolar> alveolar>
 velar (one- word list, FB)

pharyngeal> palato-alveolar> labial> dental> alveolar>
 velar (phrase, FB)

- palato-alveolar> pharyngeal> dental> alveolar> labial> velar (one- word list, HJ)

- pharyngeal> dental> labial> palato-alveolar> alveolar> velar (phrase, HJ).

This result is in agreement with the findings of House and Fairbanks (1953) and Peterson and Lehiste (1960) for American English where they found that vowels are shortest before velars and longest before palatoalveolars and alveolars. It disagrees with Al-Jazary's results as he found that vowels are shortest before pharyngeals. The fact that vowels preceding velars are shortest while vowels preceding front and central consonants are longest contradicts Delattre's (1962) hypothesis that vowels are longest before back consonants and shortest before front consonants.

As for the open vowels /a/ and /a:/ the data do

not reveal a very regular pattern in the variation of their duration as a result of the variation in the place of articulation of the postvocalic consonants (see Tables 6.4.1.e.3-4 and Graphs 6.4.1.e.5-8).

The duration of /a/ decreases in the following order as aresult of point of articulation of the following consonant:

- pharyngeal> alveolar> velar> palato-alveolar> labial> dental (one-word list, FB)

- pharyngeal> velar> alveolar> labial> dental> palato-alveolar (phrase, FB)

palato-alveolar> dental> pharyngeal> velar> labial>
 alveolar (one-word list, HJ)

- palato-alveolar> alveolar> dental> pharyngeal> velar> labial (phrase, HJ)

/a:/ gets shortened in the following order:

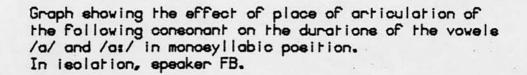
palato-alveolar> labial> pharyngeal= velar> dental
 (one-word list, FB)

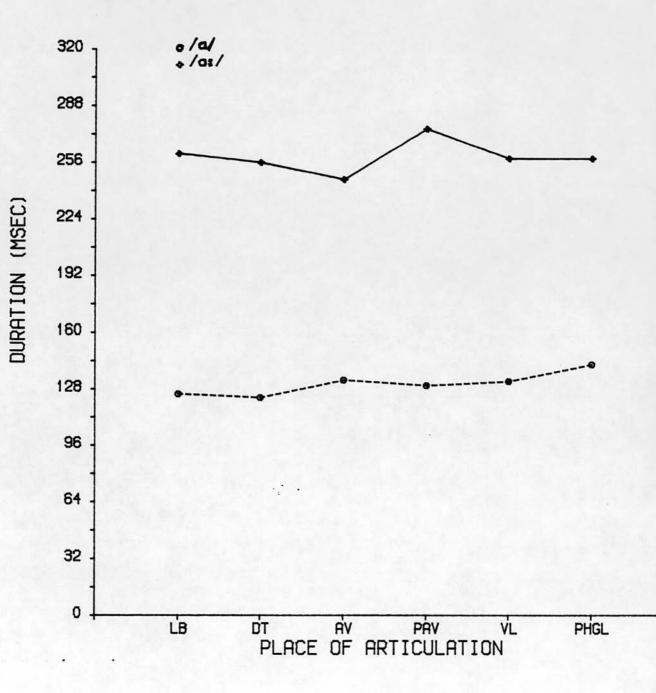
labial> palato-alveolar> alveolar> velar>
 dental=pharyngeal (phrase, FB)

- dental> palato-alveolar> pharyngeal> alveolar> velar> labial (one -word list, HJ)

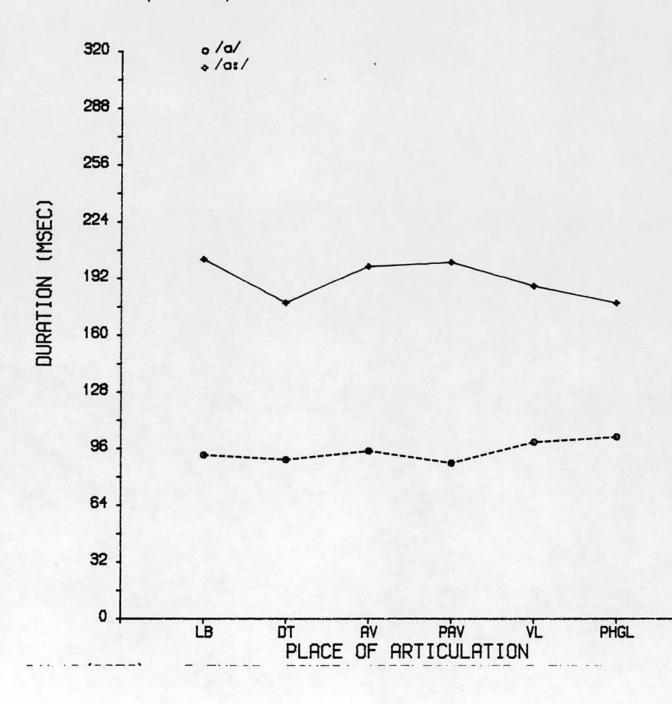
alveolar> labial> dental> palato-alveolar> pharyngeal>
 velar (phrase, HJ)

The above patterns show that open vowels do not have as consistent a pattern as the close vowels, though

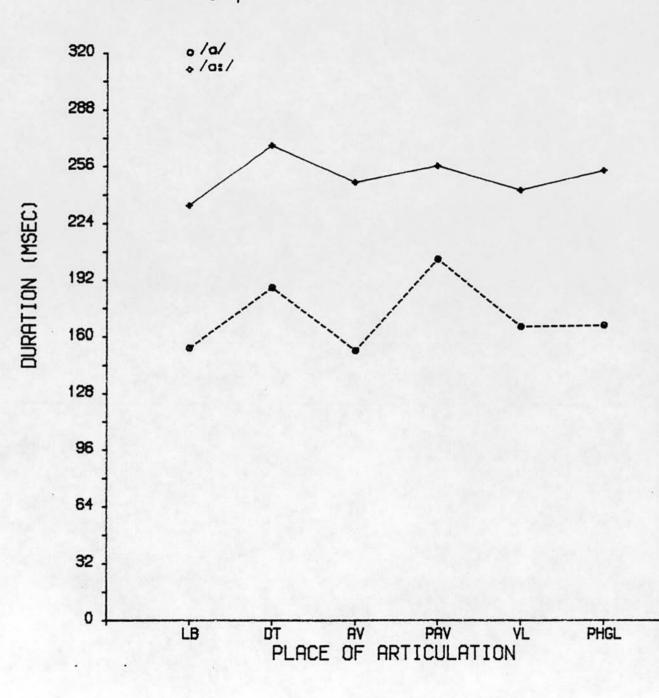




Graph showing the effect of place of articulation of the following consonant on the durations of the vowels /a/ and /as/ in monosyllabic position. In phrase, speaker FB.



Graph showing the effect of place of articulation of the following consonant on the durations of the vowels /a/ and /az/ in monosyllabic position. In isolation, speaker HJ.



Graph showing the effect of place of articulation of the following consonant on the durations of the vowels /a/ and /az/ in monosyllabic position. In phrase, speaker HJ.

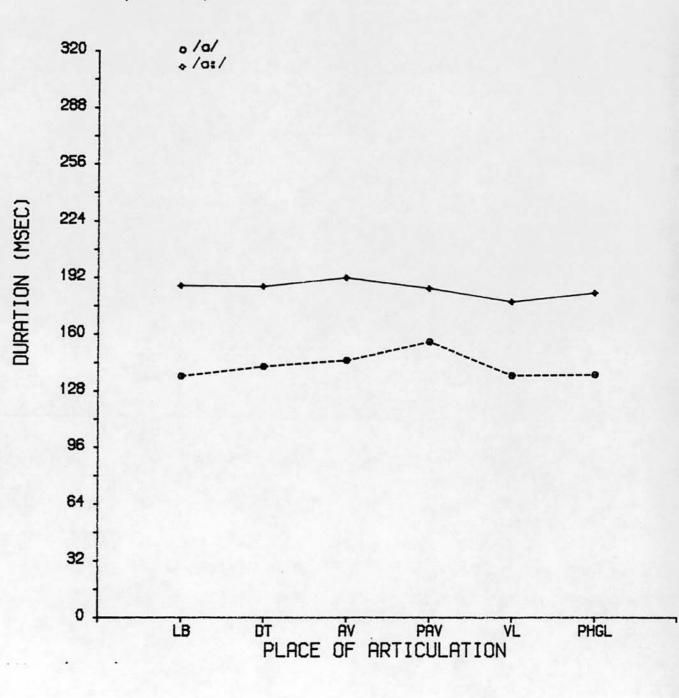


Figure 6.4.1.e.8

there is a slight tendency for them to be lengthened before central and pharyngeal consonants and to be shortened before velars, labials and dentals.

The fact that vowels are shorter in duration before labials could be attributed velars and to the coarticulatory effect. As the lips are not involved in the articulation of the vowels they are free to coarticulate in anticipation of the following labial consonant, thus causing the preceding vowel to end earlier. Also the front vowels involve only the front part of the tongue in their articulation, leaving the back of the tongue free to coarticulate and assume the position of the following velar consonant before the complation of the vowel itself, thus resulting in a relatively shorter duration.

The fact that high front vowels are longest before palato-alveolar and pharyngeal consonants may be ascribed to the lack of such coarticulatory effects. The pharyngeals require the retraction and lowering of the whole body of the tongue, a movement against the nature of the front high vowels, thus the articulation of the vowel has to be fully completed before the tongue starts taking the required configuration for the following pharyngeal consonant. The production of a following palato-alveolar consonant involves more or less the same articulators as those required for the production of the preceding front high vowel. But as the production of a

fricative requires a somewhat more complex and subtle adjustment than the preceding vowel, it takes a relatively longer time to achieve, resulting in lengthening the preceding vowel.

The above data revealed some rather consistent relations between the front high vowel's duration and place of articulation of the following consonants. The fact that some of these relations have been found in other languages, that vowels are shorter before labials and velars and longer before alveolars and palato-alveolars, makes us assume that they are language universal.

6.5. The effect of stress

Beside pitch and intensity, duration has been proved to be one of the important acoustic correlates of stress in some languages, and that the longer duration of vowels in stressed syllables is one of the phonetic manifistations of stress. Vowels are considerably longer in stressed than unstressed syllables, a fact proved to be true for several languages. In English, the average stressed vowel is approximately 50% longer than the average unstressed vowel, claim Parmenter and Trevino (1935). Fry (1955) made measurements of vowel duration in stressed and unstressed syllables in English and found

that vowel duration is considerably longer in stressed than in unstressed syllbles . Tiffany's (1959) study of American English showed a similar result as he found that vowel duration is significantly longer in stressed syllables than unstressed syllables. Delattre (1966) cross-linguistic study of the influence of stress on vowel duration in four languages (English, German, Spanish and French) revealed that stressed syllables are longer than unstressed syllables in all the four languages though the ratio is not equal for all of them "English has the widest ratio of syllable lengths from stressed to unstressed, German has a narrow ratio and Spanish the narrowest" (p189). Absi's (1966) study of Arabic showed that the ratio of unstressed to stressed vowel is 70.6%; he also reports the following ratios for some other languages: Swedish 65%, German 65%, Italian 56% and Danish 50%. Al-Jazary (1981) found that vowels in stressed syllables are considerably longer than vowels in unstressed syllables in Iraqi Arabic and that the difference between them is very significant.

But this lengthening effect of stress on vowel duration does not seem to be a language-universal phenomenon as there are languages in which stress does not affect the duration of its vowels or it has a very small effect as in Czech, Finnish and Estonian (Lehiste 1970).

The average durations of stressed and unstressed

vowels in polysyllabic words in the one-word list and the phrase list in QA are represented in Tables 6.5.1-4 and Graphs 6.5.1-4. The data show that stress has a significant effect on the duration of the long vowels /i:/ and /a:/ and that it has no or little effect on the duration of the short vowels /i/ and /a/.

FB's data reveal that in isolated words /i/ is 60.14 msec long in unstressed position and 65.11 msec in stressed position. The ratio of the two means is 0.95 and the difference between their duration (4.97 msec) is not significant (t69=0.60, p>0.20). In phrase, /i/ has an average value of 53 msec in unstressed syllables and 60 msec in stressed syllables. The ratio between the two values is 0.88 and difference (7 msec) is non-significant (t69= 1.94, p<0.10). /a/ has an average duration of 99.08 msec in unstressed syllables and 89.73 msec in stressed syllables in isolated words. The ratio between the two means is 1.10 and the difference (9.35 msec) is non-significant (t152=-1.93, p<0.10). In phrase /a/ is on average 72.87 msec in unstressed syllables and 80 msec in stressed syllables. The ratio between the two means is 0.91 and the difference proved to be significant (t150=2.34, p<0.02). In isolated words /i:/ is 130.90 msec long in unstressed position and 156 msec long in stressed The durational difference between the two position. means (25.1 msec) proved to be statistically significant (t47=2.02, p=0.5) and the ratio is 0.83. In phrase /i:/ has

Table 6.5.1

Average durations in msec and ratios of vowels in unstressed to stressed position. In isolated words. Subject FB.

Vowel	Unstressed	Stressed	Ratio	Significance
i	60.14	65.11	0.95	p > 0.20
a	99.08	89.73	1.10	p<0.10
i:	130.90	156	0.83	$\mathbf{p} = 0.05$
a:	118.11	211.16	0.55	p<0.001

Table 6.5.2

Average durations in msec and ratios of vowels in unstressed to stressed position. In phrase. Subject FB.

Vowel	Unstressed	Stressed	Ratio	Significance
i	53	60	0.88	p<0.10
a	72.87	80	0.91	p<0.02
i:	101.63	130.89	0.77	p<0.02
a:	108.44	174.67	0.62	p<0.001

Table 6.5.3

Average durations in msec ratios of vowels in unstressed to stressed position. In isolated words. Subject HJ.

Vowel	Unstressed	Stressed	Ratio	Significance
i	99.13	88.24	1.12	p<0.20
a	126.18	102.08	1.23	p < 0.001
i:	127.40	160.59	0.79	p < 0.01
a:	129.22	198.43	0.65	p < 0.001

Table 6.5.4

Average durations in msec and ratios of vowels in unstressed to stressed position. In phrase. Subject HJ.

Vowel	Unstressed	Stressed	Ratio	Significance
i	81.90	81.67	1	p>0.20
a	99•37	99•53	0.99	p > 0.20
i:	119.60	129.86	0.92	p<0.20
a:	122.58	168.19	0.72	p<0.001

Graph showing the mean durations of /i/, /a/, /i:/ and /a:/ in stressed and unstressed positions. In isolation. Speaker FB.

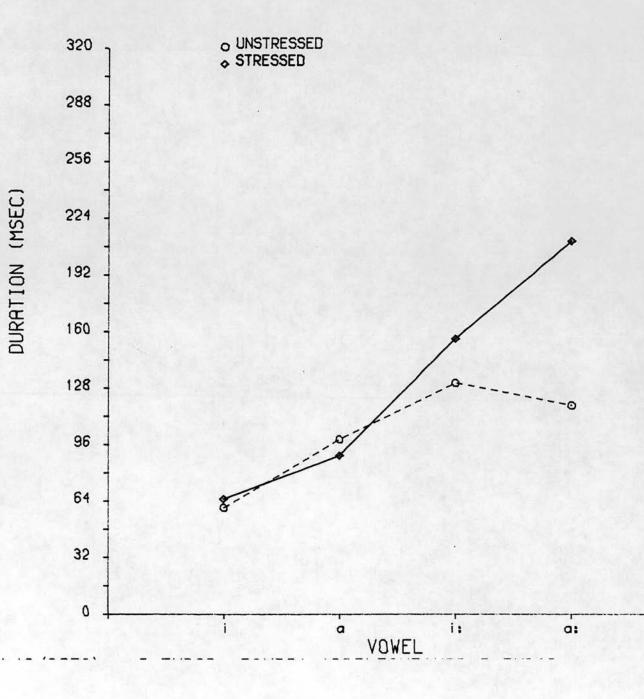
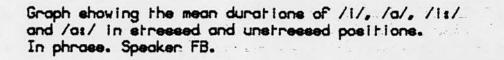


Figure 6.5.1



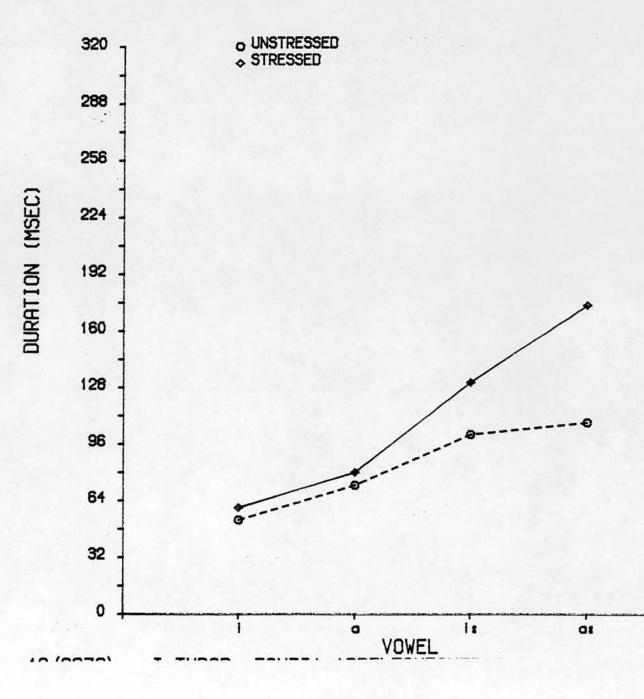


Figure 6.5.2

Graph showing the mean durations of /i/, /a/, /i:/ and /a:/ in stressed and unstressed positions. In phrase, Speaker HJ.

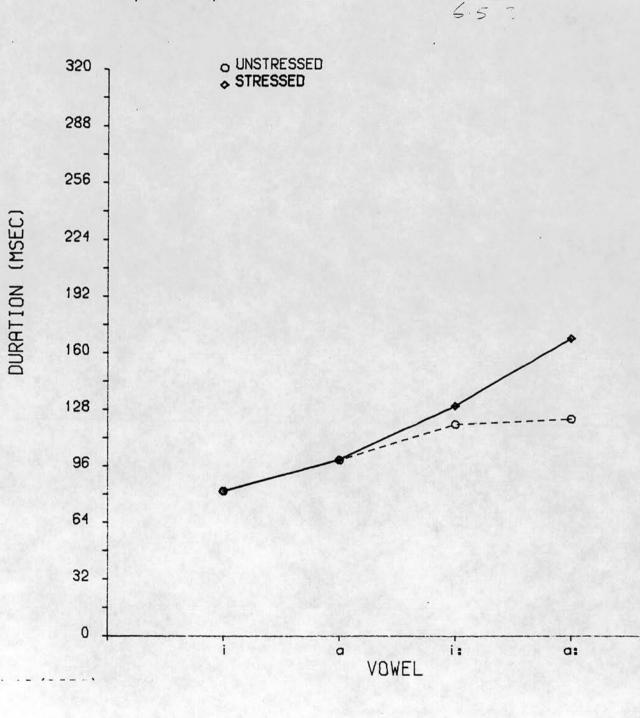
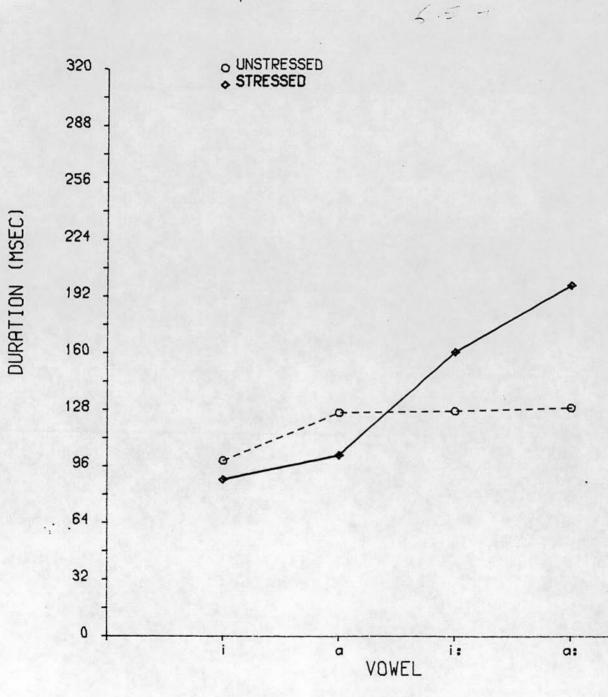


Figure 6.5.3



Graph showing the mean durations of /i/, /a/, /i:/ and /a:/ in stressed and unstressed positions. In isolation. Speaker HJ.

Figure 6.5.4

an average duraion of 101.63 msec in unstressed syllables and 130.89 msec in stressed position. The difference between the two means (29.26 msec) is very significant (t47=2.67, p < 0.02) and the ratio is 0.77. /a:/ has an average duration of 118.11 msec in unstressed syllable and 211.16 msec in stressed syllables in isolated words. The difference between the two means (93.05 msec) is statistically very significant (t76=8.35, p < 0.001) and the ratio is 0.55. In phrase /a:/ is 108.44 msec in ustressed position and 174.67 msec in stressed position. The durational difference between the two values (66.23 msec) is highly significant (t74=7.20, p < 0.001) and the ratio is 0.62.

HJ's data show that /i/ has a mean duration of 99.13 msec in unstressed syllables and 88.24 msec in stressed syllables in isolated words. The ratio between the two means is 1.12 and the difference (10.89 msec) is insignificant (t91=-1.52, p<0.20). In phrase /i/ is 81.90 msec long in unstressed position and 81.67 msec long in stressed position. The durational difference between the two means is almost non-existent and very insignificant (t91=-0.05, p>0.20) and the ratio is 1. In isolated words /a/ is on average 126.18 msec in ustressed syllables ad 102.08 msec in stressed syllables. Thus /a/ is significantly longer in unstressed position than in stressed position (t174=-3.65, p< 0.001) and the ratio is 1.23. While in phrase it has more or less the same

length in stressed (99.53 msec) and in unstressed syllables (99.37 msec). The ratio is 0.99 and the difference is very insignificant. In isolated words /i:/ is 127.40 msec long unstressed syllables and 160.59 msec in stressed in syllables. The ratio between these two means is 0.79 and the difference (33.19 msec) is highly significant (t69= 2.84, p<0.01). In phrase /i:/ has a mean duration of 119.60 msec in ustressed position and 129.86 msec in stressed position. The ratio between the two values is 0.92 and the difference (10.26 msec) is non-significant (t69=1.42, p<0.20). /a:/ is significantly longer in duration in the stressed position than the unstressed position. It is 129.22 msec long in unstressed syllables and 198.43 msec stressed syllables. The ratio is 0.65 and the in difference (69.12 msec) is highly significant (t102=11.36, p<0.001). In phrase /a:/is 122.58 msec in unstressed position and 168.19 msec in stressed positon. The ratio between the two means is 0.72 and the difference is highly significant (t102=10.07, p<0.001).

The above results reveal that stress has no effect on the duration of the short vowels /i/ and /a/ since they are as long or even longer in unstressed syllables than they are in stressed syllables. The longer duration of /a/ in unstressed position than in the stressed position may be explained by the fact that when it is unstressed it occurs in word-final open syllables in most instances while when it is stressed it occurs in

non-word-final positon as stress usually falls on the penultimate syllables. Hence the lengthening effect of utterance final open syllables is more marked than the effect of stress. In phrase this effect seems to diminish as the word-final short vowel is not utterance final as it is followed by more segments of the carrier phrase.

The results also revealed that stress has a significant effect on the duration of the long vowels /i:/ and /a:/ which suggest that vowel duration is a very important acoustic correlate of stress for the long vowels but not for the short vowels.

6.6. The effect of word length

The shortening of the phones in polysyllabic words has been observed in many languages, e.g. English (Sharf 1962 Harris and Umeda 1974), Hungarian (Meyer & Gombocz 1909), Spanish (Menzerath & Oleza 1928), Swedish (Elert 1964) and Maltese (Azzopardi 1981). Tables 6.6.1-8 and Graphs 6.6.1-4 reveal a similar result for QA. The number of syllables in the word does influence the duration of long and short vowels as vowels in monosyllabic words are much longer than when they are in multisyllabic words.

FB's data show that in isolated words /i/ has a mean duration of 116.50 msec in monosyllabic words, 64.75

Mean durations in msec and ratios of vowels in monosyllabic words to bisyllabic words. In isolated words. Subject FB.

Vowel	1-syllable	2-syllable	Ratio	Significance
i	116.50	64.75	0.55	p < 0.001
a	130.20	99.68	0.76	p<0.001
i:	235.48	168.07	0.71	p < 0.001
a:	252.68	212.46	0.84	p < 0.001

Table 6.6.2

Mean durations in msec and ratios of vowels in monosyllabic words to bisyllabic words. In phrase. Subject FB.

Vowel	1-syllable	2-syllable	Ratio	Significance
i	89.20	57.71	0.64	p<0.001
a	95.42	75.85	0.79	p.≼0,001
i:	158.78	135.92	0.85	p<0.001
a:	195.5	172.41	0.88	p<0.001

Average durations in msec and ratios of vowels in bisyllabic words to trisyllabic words. In isolated words. Subject FB.

Vowel	2-syllable	3-syllable	Ratio	Significance
i	64.75	60.93	0.94	p>0.20
a	99.68	82.29	0.82	p < 0.001
i:	168.07	128.63	0.76	p < 0.001
a:	212.46	144.15	0.67	p < 0.001

Table 6.6.4

Average durations in msec and ratios of vowels in bisyllabic words to trisyllabic words. In phrase. Subject FB.

Vowel	2-syllable	3-syllable	Ratio	Significance
i	57.71	55.60	0.96	p > 0.20
a	75.85	71.11	0.93	p = 0.20
i:	135.92	110.09	0.80	p < 0.01
a:	172.41	131.60	0.76	p < 0.001

Mean durations in msec and ratios of vowels in bisyllabic words to monosyllabic words. In isolated words. Subject HJ.

Vowel	1-syllable	2-syllable	Ratio	Significance
i	177.58	95	0.53	p <0.001
a	163.27	125.40	0.76	p <0.001
i:	231.03	173.30	0.75	p <0.001
a:	248.66	189.20	0.76	p <0.001

Table 6.6.6

Mean durations in msec and ratios of vowels in bisyllabic words to monosyllabic words. In phrase. Subject HJ.

Vowel	1-syllable	2-syllable	Ratio	Significance
i	143.48	82.05	0.57	p < 0.001
a	142.16	102.45	0.72	p<0.001
i:	156.90	136.74	0.87	p < 0.001
a:	189.70	162.13	0.85	p <0.001

Average durations in msec and ratios of vowels in trisyllabic words to bisyllabic words. In isolated words. Subject HJ.

Vowel	2-syllable	3-syllable	Ratio	Significance
i	95.13	86.63	0.91	p>0.20
a	125.40	94.81	0.75	p < 0.001
i:	173.30	129.21	0.74	p < 0.001
a:	189.20	150.96	0.79	p <0.001

Table 6.6.8

Average durations in msec and ratios of vowels in trisyllabic words to bysyllabic words. In phrase. Subject HJ.

Vowel	2-syllable	3-syllable	Ratio	Significance
i	82.05	80.73	0.98	p >0.20
a	102.45	84.44	0.82	p <0.001
i:	136.74	115.64	0.84	p <0.001
a:	162.13	136.83	0.84	p <0.001

Graph showing the effect of the number of syllables in a word on the duration of the vowels /i/, /a/, /i:/ and /a:/. In isolation, speaker FB.

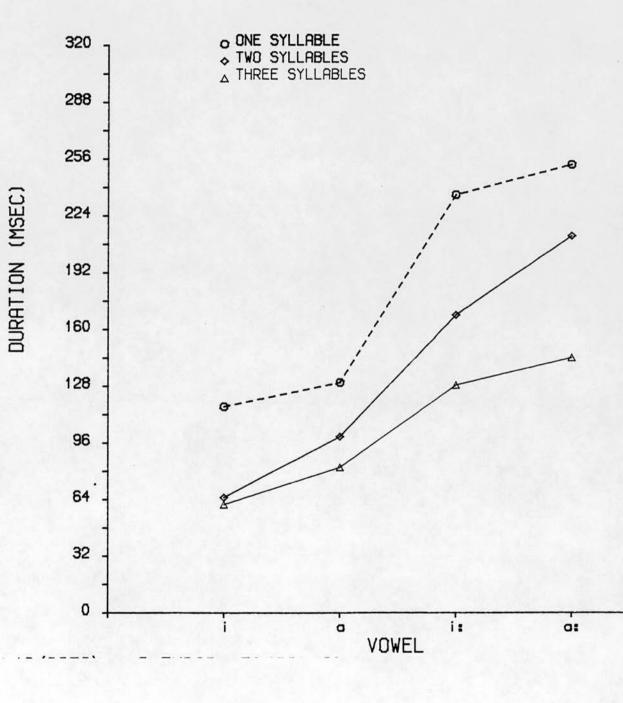


Figure 6.6.1

Graph showing the effect of the number of syllables in a word on the duration of the vowels /i/, /a/, /i:/ and /a:/. In phrase, speaker FB.

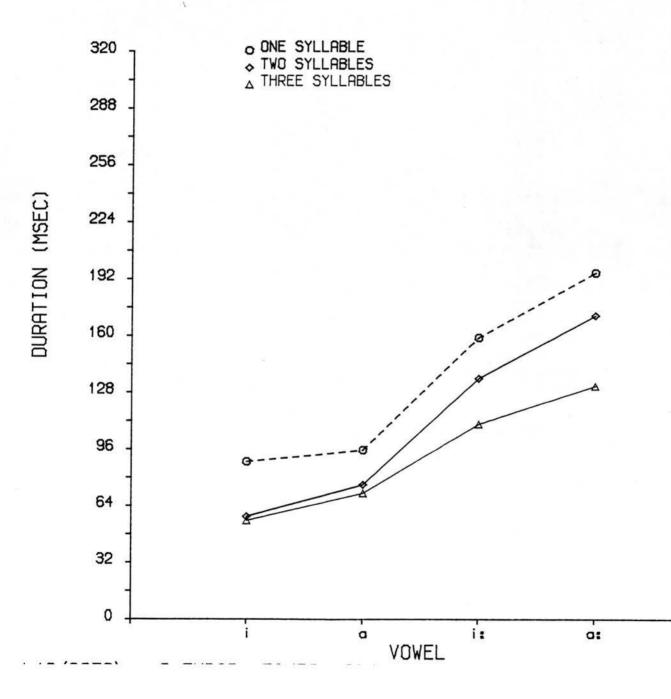


Figure 6.6.2

msec in bisyllabic words and 60.93 msec in trisyllabic The durational difference between the vowel in words. the monosyllabic and disyllabic words (51.75 msec) is highly significant (t109=12.84, p<0.001) and the ratio is 0.55. But the difference between the disyllabic and trisyllabic words is very slight (3.82 msec) and is not significant (t69=0.64, p>0.20) and the ratio between them is 0.94. In phrase /i/ is 89.20 msec long in monosyllabic, 57.71 msec in bisyllabic and 55.60 msec in trisyllabic words. The durational difference between the vowel in monosyllabic and bisyllabic words (31.49 msec) is very significant (t109=10.12, p< 0.001) and the ratio is 0.64. While the difference between bisyllabic and trisyllabic words is very small (2.11 msec) and very insignificant (t69=0.48, p>0.20). /a/ is on average 130.20 msec long in one-syllable words, 99.68 msec in two-syllable words and .82.29 msec in three-syllable words. The durational difference between the vowel in one-syllable and two-syllable words is big (30.52 msec) and proved to be very significant (t183=7.53, p<0.001) and the ratio is 0.76. The difference between the two-syllable words and the three-syllable words is much smaller (17.39 msec) but still significant (t150=3.04, p<0.01) and the ratio is 0.82. In phrase /a/ is 95.42 msec long in monosyllabic words, 75.85 msec in disyllabic words and 71.11 msec in trisyllabic words. The difference between the first and the second values (19. 57 msec) is highly significant

(t182=6.92, p<0.001) and the ratio is 0.79. While the difference between the second and the third values is very small (4.74 msec) and non-significant (t148=1.28, p=0.20) and the ratio is 0.93. /i:/ is 235.48 msec long in 1-syllable words, 168.07 msec in 2-syllable words and 128.63 in 3-syllable words in isolation. msec The difference between the first two means (67.41 msec) is very significant (t60=7.16, p<0.001) and the ratio between them is 0.71. The difference between the last two means is also big (39.44 msec) and highly significant (t47=4.27, p<0.001) and the ratio is 0.76. In phrase /i:/ is 158.78 msec long in monosyllabic, 135.92 msec in bisyllabic and 110.09 in trisyllabic words. The msec durational difference between the first and the second values (22.86 msec) reaches a significant level (t58=3.05, p<0.01) and the ratio is 0.85. And the difference between the second and the third values (25.83 msec) is also very significant (t47=2.87, p<0.01) and the ratio is 0.80. In isolated words /a:/ is 252.68 msec long in monosyllabic words, 212.46 msec in bisyllabic words and 144.15 msec in trisyllabic words. The differece between the first and the second mean (40.22 msec) is highly significant (t114=5.49, p<0.001) and the ratio is 0.84. And the difference between the second and the third mean (68.46 msec) is also highly significant (t47=4.27, p<0.001) and the ratio is 0.76. In phrase /a:/ is 195.50 msec in 1-syllable words, 172.41 msec in 2-syllable words and 131.60 msec in 3-syllable

words. The durational difference between the first and the second measurement (23.09 msec) proved to be highly significant (t114=3.54, p<0.001) and the ratio is 0.88; and the difference between the second and the third measurement (40.81 msec) reached a highly significant level (t74=4.18, p<0.001) and the ratio is 0.76.

HJ's data show a very similar result to those of FB (see Tables 6.6.5-8 and Graphs 6.6.3-4). All the four vowels are very significantly shorter in duration in bisyllabic words than monosyllabic words (p<0.001) in both the isolation and phrase condition. Also all the vowels, except /i/, are very significantly shorter in trisyllabic words than in bisyllabic words (p<0.001).

Thus our results confirm those reported in the literature. Vowels are realized as longer in monosyllabic words than in multisyllabic words, so the longer the word or the more syllables it has the shorter is the duration of the vowels it contains. Vowels in monosyllabic words are significantly longer than those in bisyllabic words; and vowels in bisyllabic words are longer than those in trisyllabic words. But the greatest difference exists between vowels in one-syllable and two-syllable words and their duration decreases progressively as the number of syllables increases. Elert (1964) does not believe that the duration of a syllable is directly dependent on the number of syllables contained in the word as he ascribes the shorter duration of

Graph showing the effect of the number of syllables in a word on the duration of the vowels /i/, /a/, /i:/ and /a:/. In isolation, speaker HJ.

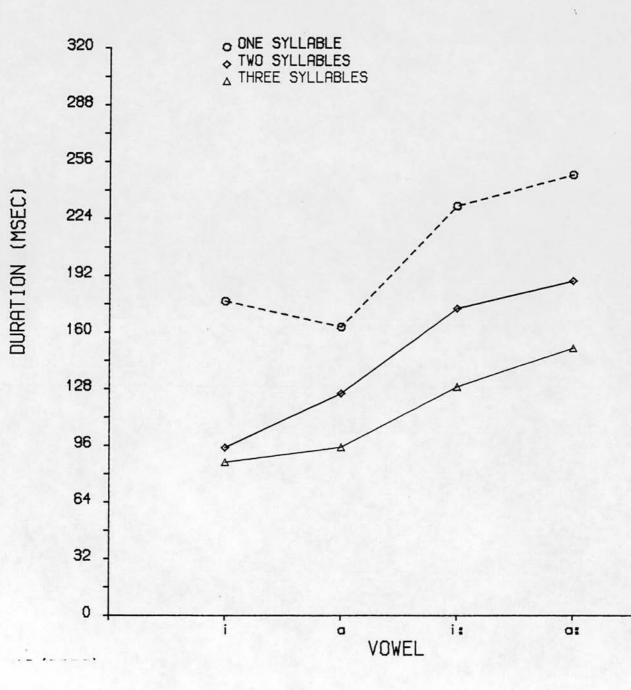
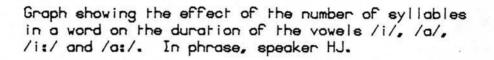
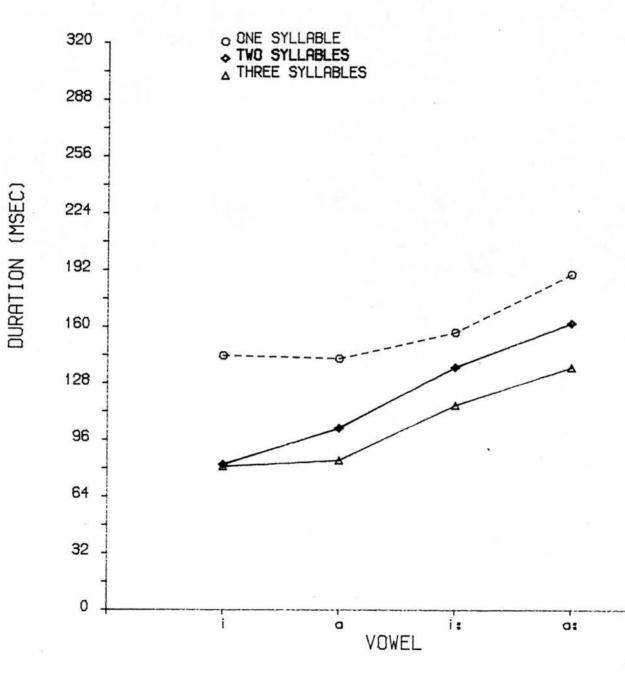


Figure 6.6.3





vowels in polysyllabic words to the stress or rhythm of the language "It is likely that the primary cause of the shortening of the phones in long words is not the length of the word itself but the fact that, when words are long, the intervals between stressed syllables contain more syllables and phones. If now, the duration of such intervals in speech is equalized, the individual phones will have longer duration in those containing few syllables and phones than those containing a larger number." (pp.137-138).

6.7. The effect of vowel place in word structure

Vowels in word-final position are significantly longer in duration than vowels in non-word-final open syllable position. FB's data (see Tables 6.7.1-2 and Graphs 6.7.1-2) reveal that in isolated words /i/ has an average duration of 59.11 msec in non-word-final position and 93.14 msec in word-final position. The difference between the two means (34.03 msec) is very significant (t23=4.89, p<0.001) and the raio is 0.63 msec. While in phrase /i/ is 57.88 msec in non-word-final position and 53.71 msec in word-final position. The difference between the two means (4.17 msec) is very insignificant (t23=0.72, p>0.20) and the ratio is 1.07. /a/ is 82.80 msec in non-word-final position and 124 msec in word-final

Table 6.7.1

Average durations in msec and ratios of vowels in nonword-Final (NWF) position to Word-Final (WF) position. In isolated words. Subject FB.

Vowel	NWF	WF	Ratio	Significance
i	59.11	93.14	0.63	p< 0.001
a	82.80	124	0.66	p< 0.001
i :	136.57	239	0.57	p< 0.001
a:	161.77	254.66	0.63	p< 0.001

Table 6.7.2

Average durations in msec and ratios of vowels in nonword-Final position to word-Final position. In phrase. Subject FB.

Vowel	nwf	WF	Ratio	Significance
i	57.88	53.71	1.07	p> 0.20
a	68.27	75,15	0.90	p< 0.20
i:	106.14	165	0.64	p < 0.01
a:	144.55	208.66	0.69	p< 0.001

Graph showing the mean durations of the vowels /i/, /a/, /iz/ and /az/ under two positional conditions: open syllable word-final and open syllable non-word-final. In isolation, speaker

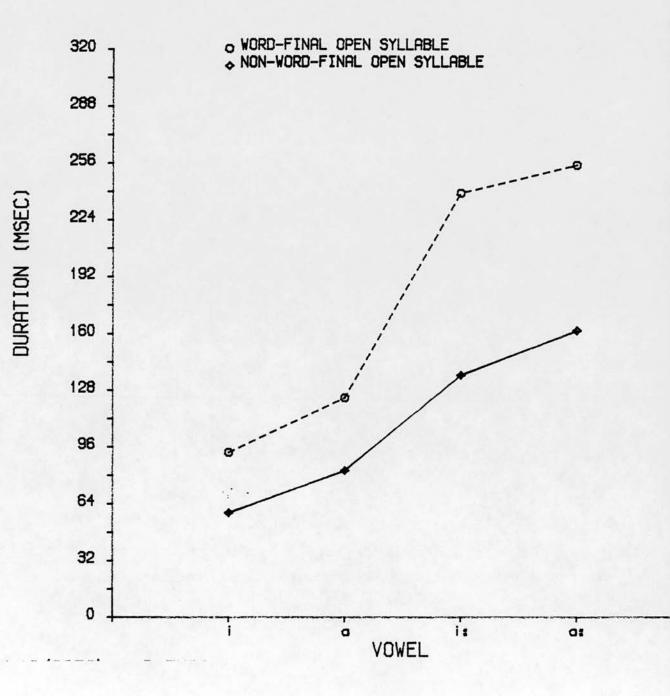


Figure 6.7.1

Graph showing the mean durations for the vowels /i/, /a/, /i:/ and /a:/ under two positional conditions: open syllable word-final and open syllable non-word-final. In phrase, speaker FB.

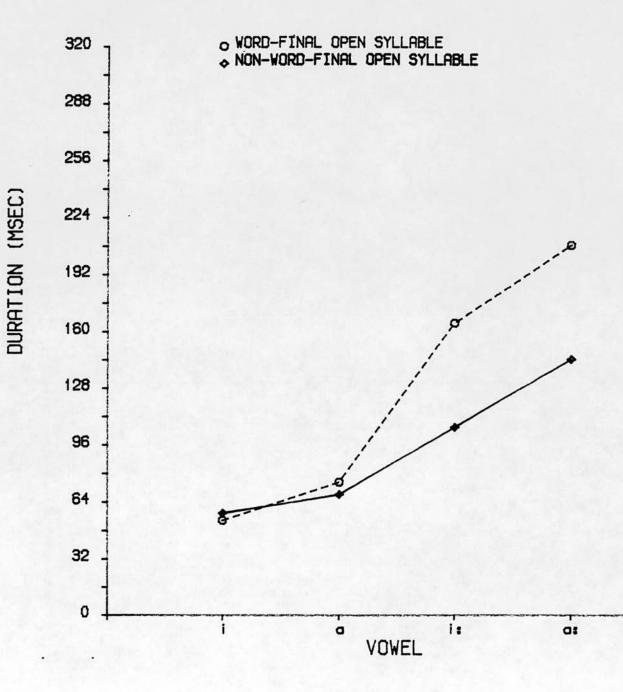


Figure 6.7.2

position in isolation. The durational difference between the two values (41.2 msec) is highly significant (t66=7.30, p(0.001) and the ratio is 0.66. While in phrase the difference between the two means is very small (6.88 msec) and non-significant (t65=1.42, p<0.20) and the ratio is 0.90. /i:/ is 136.57 msec long in non-word-final position and 239 msec in word-final position in isolation. The ratio between the two means is 0.57 and the difference is very big (102.43 msec) and highly significant (t14=4.27, p<0.001). In phrase, the durational difference is smaller (59 msec) but still significant (t14=3.52, p<0.01). In isolation, /a:/ has an average value of 161.77 msec in non-word-final position and 254.66 msec in word-final position. The ratio between the two means is 0.63 and the difference is large (92.89 msec) and very significant (t22=6.39, p<0.001). In phrase, the ratio between the two means is 0.69 and the difference (64.11 msec) is highly significant (t22=4.30, p<0.001).

Thus, all the four vowels are significantly longer in word- final position than in non-word-final position in isolation. While in phrase only the long vowels /i:/ and /a:/ are significantly longer in word-final position than non-word-final position as the short vowels /i/ and /a/ do not exhibit any significant difference in their duration when they are in word-final and non-word-final position. This may be explained by the fact that short vowels are always unstressed when they occur in word-final position, while the long vowels are always stressed when they occur in word-final position. Also vowels in word-final position are utterance final position in isolation, while they are not so in phrase as they are followed by the consonants of the following words, thus we expect word-final vowels to be much longer in the isolated word condition than in the phrase condition.

HJ's data (see Tables 6.7.3-4, and Graphs 6.7.3-4) show that vowels are significantly shorter in non-word final position than in word-final position no matter whether they are short or long in isolation or in phrase.

6.8. Summary

To summarize the results of the above investigation of vowel duration, the following factors were shown to affect the duration of vowels in QA:

1. Vowel height: low or open vowels are longer than high or close vowels. And the difference between them hovers around the JND's value. This result is in agreement with those found for other languages and supports the claim for its universality. This lengthening effect of low vowels is physiologically conditioned by the height of the tongue and the position of the lower jaw which delay the constriction of the following consonant thus lengthening the preceding open vowel. Table 6.7.3

Average durations in msec and ratios of vowels in nonword-Final (NWF) position to word-Final (WF) position. In isolated words. Subject HJ.

Vowel	NWF	WF	Ratio	Significance
i	79.89	162	0.49	p < 0.001
a	87.45	165.76	0.52	p <0.001
i:	137.56	252	0.54	p <0.001
a:	165.92	251.33	0.66	p <0.001

Table 6.7.4

Average durations in msec and ratios of vowels in nonword-Final position to word-Final position. In phrase. Subject HJ.

Vowel	nwf	WF	Ratio	Significance
i	71.15	123	0.57	p< 0.001
a	81.72	122.92	0.66	p<0.001
i:	122.34	162	0.75	p<0.001
a:	152.72	205.11	0.74	p<0.001

Graph showing the mean durations for the vowels /i/, /a/, /iz/ and /az/ under two positional conditions: open syllable word-final and open syllable non-word-final. In isolation, speaker HJ.

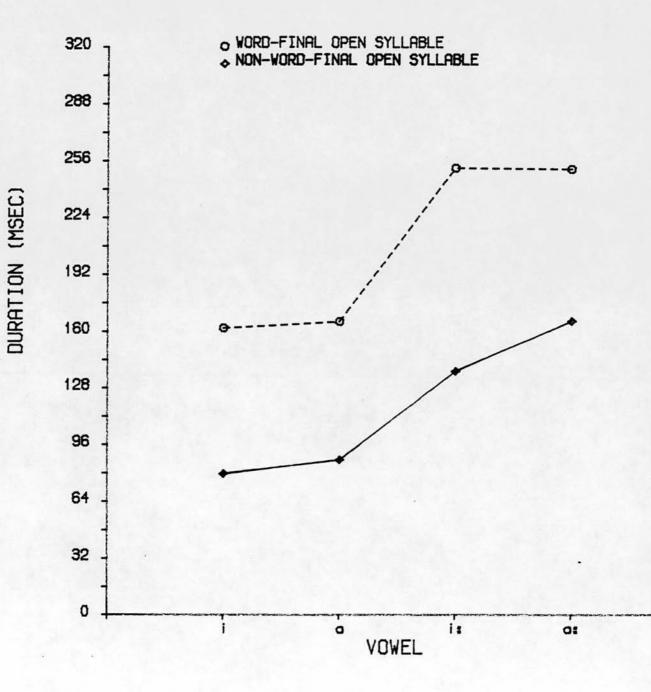


Figure 6.7.3

Graph showing the mean durations for the vowels /i/, /a/, /i:/ and /a:/ under two positional conditions: opensyllable word-final and open syllable non-word-final. In phrase, speaker HJ.

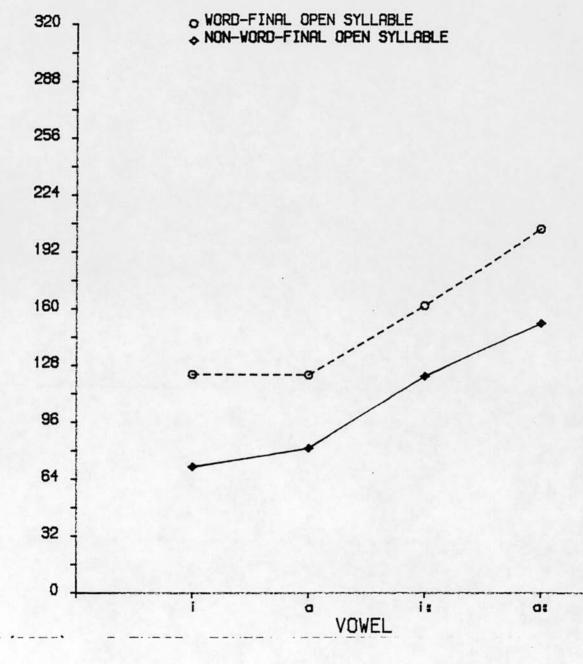


Figure 6.7.4

DURATION (MSEC)

2. Vowel length: phonologically long vowels are almost twice as long as the phonologically short vowel. The durational difference between them is much higher than the JND's value and is phonologically significant as long vowels are deliberately lengthened by the speaker to differentiate them form their corresponding short vowels for phonological reasons. Thus, this factor is not a language-universal one, but a language-specific one determined by the phonological system of QA.

3. Manner of articulation: vowels are longer when preceding fricatives than when preceding plosives. But the difference between them reached a significant level for only one of the two speakers. This factor does not seem to be specific to QA as it has been shown to be true for several other languages. House and Fairbanks, (1953), ascribe this factor to the fact that "the gradual, controlled movements of continuants favour longer vowel duration more than the abrupt, ballistic movements of the stop plosives." (p.108).

4. Pharyngealization: vowels proved to be significantly longer before pharyngealized consonants than those before non-pharyngealized counterparts. The durational difference between them hovers around the JND's value. This lengthening effect of pharyngealization seems to be physiologically conditioned as it seems to be caused by the secondary articulation which delays the constriction for the primary articulation of the emphatic consonants.

This factor seems to be a language-specific one, but it may be a language-universal one operating in languages where pharyngealization exists.

5. Consonant duration: vowels preceding geminates and clusters are significantly shorter than those preceding single consonants. This may be a language-universal factor as it has shown to operate in some other languages, and no counter-observations have been made.

Place of articulation: The data showed that vowels 6. (especially front high vowels) have a tendency to be velars shortest before and longest before palato-alveolars and pharyngeals. This is a language-specific phenomenon as other languages revealed different and inconsistent patterns.

7. Stress has a significant effect on the duration of long vowels only as it has been shown that they are much longer in stressed syllables than in unstressed syllables; while it has no effect on the duration of short vowels as they are as long or even in some cases longer in unstressed syllables than stressed syllables. This phenomenon seems to be particular to QA.

8. Word length: Vowel duration is related to the number of syllables in a word as it has been shown that vowels are much longer in monosyllabic words than in multisyllabic words. Thus the more syllables a word has the shorter is the duration of the vowels it contains. This could be a language-universal factor as it is found to operate in other languages.

9. Vowel place in word structure: Vowels in word-final open syllable position are much longer in duration than vowels occuring elsewhere in the word. This phenomenon is reported to operate in several other languages, thus we might expect it to be a language-universal one.

10. Voicing proved to have little or no effect on the duration of vowels in QA, as vowels before voiceless consonants are as long or even, in some cases, longer the those before voiced consonants. This means that the lengthening effect of voicing is not a language-universal phenomenon but rather a language-specific one. CHAPTER SEVEN

CONCLUSION

7.1 Conclusion

Xeroradiographic analysis revealed that the main physiological difference between the pharyngealized consonants and their non-pharyngealized counterparts is that they exhibit a large and a narrow constriction between the back of the tongue and posterior wall of the pharynx at the level of C2 and/or C3 with the highest point of the tongue being under the soft palate.

Electropalatographic investigation of the emphatic consonants showed that they exhibit a slight tongue tip and/or blade retraction in their primary area of constriction as compared to their non-emphatic cognates. They also exhibit a larger number of linguopalatal contacts in the anterior part of the palate, indicating a bigger area of primary constriction, while they exhibit a fewer linguopalatal contacts in both the posterior and the central regions of the palate as a result of tongue lowering and retraction. Furthermore, it was found that the primary constriction the pharyngealized for consonants is held for a longer period of time than that for the non-pharyngealized counterparts in most cases. Airflow analysis showed that the emphatic consonants exhibit a slightly lower oral airflow and the emphatic voiceless plosive has almost a zero VOT. Acoustically, the

emphatic consonants exhibit a much lower second formant value than their non-emphatic counterparts.

Xeroradiographic investigation of the pharyngeal consonants $/\hbar$ and $/\varsigma$ revealed that physiologically they are characterized by a considerable retraction of tongue back and root towards the posterior wall of the pharynx causing a very narrow constriction between the epiglottis and the pharyngeal wall at the level of C3 and/or C4. During the production of the geminate / { \$ }/, this close approximation stricture between the epiglottis and the pharyngeal wall turns into a complete closure accompanied by a glottal closure, thus, resulting in a double articulation. The position of the hyoid bone and the larynx seem to depend on the quality of the adjacent vowel. They are raised when adjacent to front vowels and they are lowered next to back vowels, while their position is only slightly affected by the low central vowels. The velopharyngeal opening observed during the production of the single / S / did not result in a nasalairflow on the airflow record. This is probably due to the lateral walls contraction of the nasopharynx. This velopharyngeal opening seems to be necessary for the audible nasal quality of $/\zeta/$. /ħ/ exhibited a very slight velopharyngeal opening which seems to be idiosyncratic as only one of the two speakers showed nasal airflow during its production. Both $/\hbar/$ and /S/ become heavily nasalized in the neighbourhood of a nasal consonant as they exhibit a wide velopharyngeal opening and a considerable nasal airflow.

Acoustically, the pharyngeal consonants are characterized by a relatively high first formant value and low second formant value. $/\hbar/$ has been shown to be a voiceless fricative, exhibiting a non-periodic noise with a visible formant-like bands. $/\varsigma/$ has been shown to be a voiced approximant exhibiting vertical spikes and vowel-like formant bands with a creaky voice and a stop variant.

Having a place of articulation down in the oropharynx, the pharyngeal consonants leave tongue dorsum free to coarticulate with the adjacent vowels. Thus, while a pharyngeal consonant is articulated, tongue dorsum takes the posture required for the adjacent vowel. Acoustically, this low pharyngeal constriction effect on the vowels results in raising the first formant and lowering the second formant of front high vowels, raising the first and second formants of high back vowels and lowering the third formant of almost all the vowels.

Tongue and lips gestures for the adjacent vowel, in turn, affect the pharyngeal consonants by lowering their first formant next to high front and back vowels, and raising their second formant next to high front vowels and lowering their second formant next to high back

vowels. The low central vowels do not seem to affect or be affected by the pharyngeal consonants as their production involve a similar articulatory gestures. The scope of both anticipatory and perseverative coarticulatory effects of the pharyngeal consonants is found to be small as they only influence the immediately neighbouring vowels.

It has been observed that coarticulatory effects of pharyngealization or tongue back retraction spills over from a phonologically emphatic consonant to influence both its preceding and following segments. In the word /na [i:t/, for example, anticipatory effects of the word-final segment /t/ is observed during the articulation of the word-initial segment /n/, thus, all the preceding four segments (600 msec) coarticulate with /t/ despite the intervening high front vowel /i:/ and the palatoalveolar consonant $/\int/$ which were found to block or weaken the spread of emphasis by previous researchers. Similarly, perseverative coarticulatory effects of emphasis were found to extend over about 600 msec or as many as six segments as in the word /sa:matla/, where the backing effect of the word-initial /s/ spreads to cover all the following segments in the word.

It was found that both anticipatory and carryover

effects of pharyngealization may cross word boundaries. That is to say, if a word ends with a phonologically emphatic consonant, the initial segment of the following word is affected; and, similarly, if a word begins with an emphatic consonant, the last segment of the preceding In the word is affected. phrase /be:t ta:jir/ (CV:C#CV:CVC), for example, it was observed that the word-initial emphatic consonant /*/ of the second word is anticipated during the production of the first word and carried over to the segments of the second word. In the phrase /bas isi:r/ (CVC#VEVC) the word-medial /s/ anticipatory effects influence all the segments of the first word regardless of the front high vowel /i/ and the word boundary. Similarly, in /hat ismi/ (CVC#VCCV) the perseverative effects of the word-final /*/ is carried over to all the segments of the second word even though it starts with a high front vowel.

Thus, the result of our investigation of linguopharyngeal coarticulation associated with the production of the emphatic consonants in QA seems to be agreement with those results found in for labial coarticulation associated with rounded vowels (Lubker 1981, Sussman & Westbury 1981) and velopharyngeal coarticulation associated with nasal consonants (Moll & Daniloff 1971, Dixit & MacNeilage 1972, Benguerel 1974, Benguerel et al. 1977a,b) where it was found that

coarticulatory effects spread across both syllable and word boundaries and that their influence is detected by about 600 msec or as many as 6 segments ahead of the concerned segment.

Most of the studies on coarticulation have claimed that anticipatory coarticulatory effects are more extensive than perseverative coarticulatory effects and that anticipatory coarticulation is deliberately programmed and controlled by a high level articulatory mechanism, while perseverative coarticulation is a result of a low level mechano-inertial constraints and that it is caused by the "sluggish" response of the articulators. The majority also explain anticipatory effects within the frame of Henke's (1966) binary-feature look-ahead model of speech production or a modefied version of it (Bladon & Al-Bamerni 1976, Bladon 1977, Sussman & Westbury 1981) in which "coarticulation effects attributable to following or future phonemes result from a "look ahead" procedure that may invoke goals of future phonemes when such goals do not conflict with the goals of the current or more immediate phonemes" (Henke 1966, p.2).

But in the present study, it was shown that both anticipatory and perseverative linguopharyngeal coarticulation are of the same nature and magnitude; their propagation is not restrained by syllable and word boundaries nor by antagonistic segments like /i:/ and /f/

which require tongue body raising and fronting; also they expand to a maximum distance of about 600 msec prior to the production of the emphatic consonant and continue to a maximum distance of 600 msec after its articulation. This leads us to agree with Bladon's & Al-Bamerni's (1976) claim that both anticipatory and carryover coarticulation are caused by the same mechanism of articulatory control.

Furthermore, this indicates that both perseverative and anticipatory linguopharyngeal coarticulation associated with the emphatic consonants to be a result articulatory control mechanism. of a low level Pharyngealized or emphatic consonants require a rather complicated manoeuvre from the vocal organs to achieve their optimal configuration. The secondary stricture has to be attained first by lowering and retracting the back of the tongue towards the posterior wall of the pharynx, then the primary stricture has to be attained by tongue tip and/or blade. To be achieved, this complicated configuration requires a certain amount of time, depending on the status of the organs and the nature of the neighbouring segments. Thus, pharyngealization can not be achieved suddenly, but only gradually, as it starts at a certain distance away from the emphatic consonant and gets stronger and stronger as we proceed towards it . Once the optimal configuration needed for the emphatic consonant is achieved, it is not terminated suddenly either. The primary stricture is first to be dissolved as

tongue tip and/or blade moves quickly towards the posture required for the following segment, the secondary stricture last for a longer period of time as the massive back of the tongue, being not as briskly mobile as tongue tip and blade, slowly disengages itself, resulting in the following segments being coloured by pharyngealization which gradually fades away as we move away from the emphatic consonant. Thus the phonologically emphatic consonant represents the maximum realization of emphasis which spreads increasingly towards or diminishingly away from the pharyngealized consonant regardless of syllable or word boundaries.

Investigation of variation in vowel duration as a function of the intrinsic quality of the vowel itself and the nature of the following consonant has revealed that some factors are physiologically conditioned by the intrinsic property of the vocal apparatus and are in agreement with results found for other languages, proving likely to be language-universal factors; while other factors seemed to be conditioned by the phonology of QA and did not agree with findings for other languages, thus proving to be language-particular factors.

Voicing characteristics of the following consonant is not anticipated by the duration of the preceding vowel in QA, as it is the case in some other languages such as English. Other factors being equal, vowel duration before

a voiced consonant is the same or even, in some cases, slightly shorter than when preceding a voiceless consonant. This insignificant effect of consonant voicing on vowel duration could be constrained by the sound system of the dialect. Vowel length is phonemically contrastive in Arabic and lengthening vowels before voiced consonants may disturb their phonemic opposition (Anderson 1981).

The phonological opposition between short and long vowels is realized phonetically by the long vowel having a duration almost double the length of its short vowel counterpart. This significant durational difference between short and long vowels is requisite of the phonemic structure of Arabic.

Stress was found to affect the duration of long vowels only as they proved to be significantly longer in stressed syllables than in unstressed syllables, while it did not affect short vowels' duration as they exhibited more or less similar values in both stressed and unstressed syllables. This may be ascribed to the fact that, in most cases, when they are unstressed the short vowels have a word final position or occur in open syllables.

Pharyngealized consonants were found to lengthen the duration of their preceding vowels. This lengthening effect of pharyngealization seems to be due to the relatively slow movements of the back of the tongue

which results in a slight delay in attaining the primary stricture for the emphatic consonant and thus lengthens the duration of its preceding vowel. As this factor seems to be physiologically conditioned, we may claim its universality, that is to say that we expect languages with pharyngealization to exhibit a similar behaviour.

Word length and consonant length were found to have a shortening effect on the duration of vowels, in other words, the more segments or syllables a word contains the shorter is the duration of the vowels it contains. Also postvocalic long consonants (geminates and clusters) shorten the duration of their preceding vowels. Such results have been reported for other languages, so we may consider them likely to be a language-universal phenomenon.

Another factor which gave evidence to support its universality is vowel height. In agreement with reports on other languages, low or open vowels were found to be significantly longer than high or close vowels.

Both manner and place of articulation of the postvocalic consonants did not reveal a very consistent pattern of effect on their preceding vowels. But there was a tendency for vowels to be longer when preceding fricatives than when preceding plosives, and a tendency for them to be longest before palatoalveolar and pharyngeal consonants and shortest before velar consonants.

7.2 Suggestions for future research

1. The articulatory investigation of the coarticulatory effects of the pharyngealized consonants on neighbouring segments need to be supplemented by a perceptual investigation in which a perceptual test is designed to find out the significance of linguopharyngeal coarticulatory effects for the speech perception process, its inteligibility and naturalness, and to find out whether the listener can predict the presence of an emphatic consonant from its coarticulatory effects even though the emphatic consonant itself is spliced away.

2. A more thorough acoustic investigation of the coarticulatory effects of emphasis is needed by extending it to more speakers and dialects in order to be able to precisely quantify its gradient nature, so rules can be constructed for the amount of influence an emphatic consonant exerts on segments which are zero-msec away, 50-msec away, 100-msec away, etc.

3. A further study is needed in order to be able to construct rules, similar to those developed by Klatt (1979) for English, for vowel duration under combined

influence of the various contextual factor found in the present study.

4. A detailed perceptual test is needed to find out the perceptual importance of the variations in vowel durations as a function of the factors investigated in this study, to establish whether the factors observed to have a significant effect on the duration of the vowels during their production are also significant for their perception, i.e. whether they are used by the listener as cues for the nature of the following consonant. APPENDICES

APPENDIX A

The following examples illustrate the different syllable-initial two-consonant clusters, CC-, in QA:

/bgara/	'COW'
/btufag/	with a gun'
/bkilmi/	with a word
/bdiwij/	'bedouin'
/bqar[i/	with a bottle
/bnu:g/	'banks'
/bma:j/	with water
/bla:d/	'country'
/brika/	'blessing'
/bsiri/	'unripe date'
/bfard/	with a gun
/bfalu/ /bou:r/	'pimples'
	'seeds'
/b%u:r/	
/bza:r/	a mixture of spices
/bʃu:t/	'cloaks'
/bXala/	misers
/bhu:r/	'seas'
/bha:ra:t	'spices'
/bčalb/	with a dog
/bd3idir/	with a pot
/bwe:k/	a small purse
/bju:t/	'houses'
/bsi:d/	far away
/bŧu:n/	'stomachs'
/b%ab/	with a lizard
/bsala/	'onion'
/tbu:g/	'she steals'
/tta:bi\$/	'she follows'
/tdaris/	'she teaches'
/tkalam/	'he spoke'
/tgu:1/	'she says'
/t2ajjid/	'she supports'
/tma:ni\$/	'she refuses'
/tna:dij/	'she calls'
/tla:1/	'hills'
/tra:b/	'earth'
/tfa:ga/	'guns'
/teu:r/	'she rebels'
/t%il/	'she humiliates'
/tsu:m/	'she asks about the price'
/tzu:r/	'she visits'
/tʃa:wir/	'she consults'
/tXu:n/	'she betrays'
/thib/	'she loves'
/thu:n/	'she becomes easy'
/tčallib/	she hooks
, courting	SHE HOOKS

....

/tdgasim/	'she distributes'
/twaddij/	she takes away
/tju:s/	'billy goats'
/tsu:d/	'she returns'
/tta:lis/	she looks
/t%ir/	'she harms'
/teadig/	'she believes'
/ coadig/	She belleves
/dba:b/	'fat' (pl.)
/dga:g/	<pre>`thin' (pl.)</pre>
/dga:m/	'assimilation'
/dma:n/	'addiction'
/dla:1/	'coffee pots'
/dra:m/	'cylindrical container'
/dfa:f/	'lady's cloaks'
/dXa:n/	'name of a town in Qatar'
/dha:n/	'paint or oil'
The second se	'debts'
/dju:n/	debts
/kba:r/	'big or old' (pl.)
/kta:b/	'book'
/kna:r/	'a kind of cherry'
/kla:b/	'dogs'
/kru: \$/	'paunches'
/kfu:f/	'slaps'
/k0a:r/	too many
/ksu:r/	fractions
/kwe:t/	'Kuwait'
/kja:s/	'bags'
/gba:1/	'in front of'
/gdu:m/	'the coming'
/gma:r/	'gambling'
A CONTRACT OF A	'cardamom'
/gna:d/	
/gle:t/	false jewels
/gra:ħ/	wounds
/gfu:1/	locks
/gza:z/	'glass'
/gʃu:r/	'peels or husks'
/gfia:b/	whores
/ghawa/	`coffee`
/gwe:tij/	'small box'
/gja:s/	'measurements'
/ggu:d/	'sitting down' (pl.)
/gæirij/	'Qatari' (mas. sing.)
/głu:b/	'hearts'
/g*21:*8/	'holes'
/gsu:r/	'palaces or shortage'
/qta:1/	fighting
/qza:r/	deep
/qra: ʃ/	'bottles'
/qla:mij/	'a type of earrings'
/qwe:rij/	'a small tea pot'
194 - 194 - 195 - 195 - 195 - 195 - 195 - 195 - 195 - 195 - 195 - 195 - 195 - 195 - 195 - 195 - 195 - 195 - 195	

/mbajjin/ 'appearing' /mtabal/ pickles aubergine /mdawwar/ 'round' /mkajjif/ 'happy' /mgasir/ 'not doing his best' /mgasil/ 'he has washed' /m2ajjid/ 'he is supporting' 'salted' /mmallan/ 'cots' /mna:zi/ /mla:1/ 'bowls' 'curried sauce' /mriga/ /mfa:rig/ 'leaver' 'triangle' /m@ala0/ /m%awwib/ *melter* /msa:fir/ 'traveller' /mzawwir/ 'forger' /mʃawwiʃ/ 'not clear' /mXajjim/ 'camper' /mfa:sib/ 'accountant' /mharrib/ 'smuggler' /mcallib/ 'hooker' /mdga:bil/ 'facing' 'taker /mwaddij/ 'experiencer' /mjarrib/ 'teacher' /mgallim/ 'drumer' /mtabbul/ /m%a:rib/ 'fighter' /msawwir/ 'photographer' /nbu:g/ 'we steal' /ntu:b/ 'we repent' /ndu:s/ 'we tead on' /nku:n/ 'we become' /nga:1/ it was said 'we get jealous' /nga:r/ /n?ammin/ 'we trust' /nmu:t/ we die /nna:m/ we sleep /nlu:m/ 'we blame' /nru:h/ we go' /nfa:X/ 'swell' /n@u:r/ we rebel /n %u:r/ 'vows' /nsu:m/ we ask about the pice we visit /nzu:r/ we see /n∫u:f/ /nXała/ 'palm tree' /nha:n/ 'he was insulted' /nħa:s/ 'copper' /nčab/ 'he prostrated' 'she succeeded' /nd; ihat/ /nwaddij/ we take

/qju:m/

480

'clouds'

/nju:m/	'stars'
/nSaji/	'ewe'
/nta:lig/	'we see'
/n%irat/	<pre>`she looked`</pre>
/nsifat/	'she halved'
(1)	'cloths'
/lba:s/ /ltam/	'he got together'
/lka:b/	the dish
/lga:n/	'large round metal plates with raised brim'
/lma:1/	'the money'
/lla:m/	'the "l"'
/lfa:r/	'the mouse'
/10a:m/	'veil'
/lsa:n/	'tongue'
/1Xa: 1/	'the uncle'
/lħa:m/	'solder'
/lha:m/	'inspiration'
/lwe:n/	'to where'
/lja:j/	the comer
/1 S a:m/	'last year'
/rba:t/	'tier'
/rta:ħ/	'to rest'
/rga:g/	'thin flat loaf of bread'
/rma:1/	'sand'
/rfu:f/	'shelves'
/rsu:m/	'drawings'
/rsu:{/	'spray'
/rXi:&/	'cheap'
/rwe:d/	'radish'
/rju:1/	feet
/rçadi/	'shiver'
/rsa:s/	'bullets'
/fta:g/	'hernia'
	'he dies for you'
/fne:ji:l/	'a small coffee cup'
/fga:r/	vertebrae'
/flu:s/	`money`
	`bed`
	viciousness'
	'boasting'
	legs
/fħami/	a piece of coal
	'gaps'
/fwe:riŧ/ /fju:z/	'name of a town in Qatar' 'fuze'
	'gems'
, 194.01	yemb
/0ga:1/	'heavy'
· · · · · · · · · · · · · · · · · · ·	'two'
	heavy
/0we:r/	small ox'

'clothes' /eja:b/ /%bihaw/ 'they slaughtered' 'males' /%ku:r/ 'they went away' /%lifaw/ 'cubit' /%ra: \$/ /%ja:b/ *wolves* 'hospital' /sbe:ta:r/ 'teacher' /sta:3/ 'they stopped talking' /skitaw/ /sgu:f/ ceilings /smiSaw/ 'they heard' 'soot' /snu:n/ 'weapon' /sla:ħ/ /sru:r/ 'happiness' /sse:r/ 'the belt' /sha:mik/ 'your arrows' 'driving' /swa:ga/ 'swords /sju:f/ /ssa:1/ 'coughing' /stu:r/ *'lines'* 'rubbish' /zba:li/ 'quickly' /zta:t/ 'it became nicer' /zda:n/ 'flu' /zka:m/ /zra:r/ 'button' /zze:n/ the goodness 'flowers' /zhu:r/ 'vomit' /zwa: \$/ /zja:ra/ 'visit' 'screaming' /zsa:g/ 'what did he steal?' /fba:g/ 'he longed' /Sta:g/ /[ka:1/ 'what did he weigh?' /fga:1/ 'what did he say?' /ſqa:b/ 'earrings' /fna:n/ 'a kind of herb' / \$10:n/ 'how?' 'sail' /fra:\$/ /SSe:b/ 'the grey hair' /Shami/ 'a piece of fat' /f hu:r/ 'months' 'food for animals made of husk' /Swa:r/ 'tree' /∫jara/ 'never mind' /[Sa:d/ /{tu:1/ 'how long?' //sa:r/ 'what happened?' /Xba:ni/ 'hemming' /Xta:n/ *circumcision* /Xdu:d/ 'cheeks'

/Xla:1/	'spit'
/Xre:5/	'fool'
/Xfa:f/	'light' (pl.)
/Xsa:ra/	'loss'
/X%a/	'take it!'
	noses'
/Xʃu:m/	
/Xwa:n/	'brothers'
/Xju:1/	'horses'
/ħbu:b/	'pills'
/hta:r/	'he got puzzled'
/ħgu:g/	'rights'
/hta:d3/	'he needed'
/ħma:r/	'donkey'
/ħnu:č/	'chins'
/hlu:d3/	'mouths'
/hra:m/	'garments of the Mecca pilgrim'
/ħ%a:k/	near you
/ħsa:b/	arithmetic
/fiza:m/	'belt'
/ħwajjir/	'small nymph'
/ħju:1/	'bracelets'
/ħŧuba/	'a piece of wood'
/ħ¥u:%/	'lucks'
/hsa:n/	'horse'
/hba:1/	'craziness'
/hta:f/	'cheerings'
/hma:1/	'negligence'
/hna:k/	'there'
/hla:1/	'crescent'
$/hwa: \int/$	'quarrel'
/ IIwa. J /	quarter
/čtu:f/	'shoulders'
/čma:m/	'sleeves'
/čla:b/	dogs
/čfu:f/	'backs of the hands'
12 2 1	
/d3du:r/	pots
/dgna:zi/	funeral
/dglu:d/	'skins'
/dzdzaw/	'the weather'
/dzwe:tij/	a small pair of shoes
/dʒju:b/	'pockets'
/wka:d/	'certain'
/wle:d/	'small boy'
/wriga/	'a piece of paper'
/wju:h/	'faces'
/Sta:d /	'old' (pl.)
/Sda:1/	<pre>wholesome (pl.)</pre>
/ g ga:1/	'men's head band'
/Sma:n/	'Oman'
,,	

/sne:zi/	'small goat'
/slu:č/	chewing gum'
/gru:d3/	'veins'
/Seiraw/	'they found'
/gyiraw/	'they excused'
/gsa:wa/	'brooms'
/Sce:fi/	'small plait'
/Swe:n/	'small eye'
/sju:n/	'eyes'
/Steu:r/	'perfumes'
/s%a:ma/	'bones'
,	
/zbu:1/	'drums'
/tga:s/	'wind'
/tma:m/	'ceiling'
/tna:zi/	'object of ridicule'
/tra:ra/	'begging'
/ælu:£/	'sprouts of hair'
/twe:r/	'small bird'
/tju:r/	'birds'
/tte:r/	'the bird'
/%lu:\$/	'ribs'
/%ru:s/	'teeth'
/%wa:g/	<pre>`tight' (pl.)</pre>
/%gwa:9/ /%ju:f/	'guests'
/%sa:f/	week' (pl.)
/ 5 La. 1/	week (pr.)
/sba:r/	'Indian fig'
/sda:s/	'headache'
/ s gu:r/	'hawks'
/sqa:r/	<pre>`small' (pl.)</pre>
/sma:m/	'valve'
/sno:bar/	pine nuts
/sra:X/	'screaming'
/slu:m/	nuts without their shells
/sfu:f/	'classrooms'
/ s Xala/	'lamb'
/she:n/	'small plate'
/swe:nijji/	'small tray'
/sja:m/	fasting
/ssawa/	'swallow'
/ ss i:n/	the china

APPENDIX B

The following examples illustrate all possible word-medial two-consonant sequences, -CC-, in phonemic transcription with English gloss.

/-bC-/				
/habbe:t/	'I loved'			
/nabti/	'a plant'			
/čabdi/	'liver'			
/tibkum/	'your medicine'			
/jubga/	'he remains'			
/nabqij/	we want			
/libni/	'concentrated yogurt'			
/habli/	'a fool' (fem.)			
/Xabra/	'inform him!'			
/mabeu:r/	'pustulated'			
-	'seeded'			
/mabyu:r/	'imprison him!'			
/hibsa/				
/Xubzij/	my bread			
/mabju:r/	grated			
/mubXar/	fumigator			
/sabha/	'bathe him!'			
/habhi/	'her seeds'			
/jabčij/	'he cries'			
/labdji/	'suitable'			
/labwa/	<i>lioness</i>			
/sibja:n/	'servants'			
/sabsi/	'seven'			
/sabta/	'smooth it!'			
/Xabła/	<pre>'crazy' (fem.)</pre>			
/nab%a/	'his pulse'			
/Xabsa/	mess			
/-tC-/				
/bitbu:1/	'you will urinate'			
/hitta/	'scrape it off!'			
/mitdalil/	'spoiled'			
/jitkallam/	'he speaks'			
/bitgu:1/	'you will say'			
/bitga:r/	'you will get jealous'			
/jit2ammar/	'he orders'			
/bitmil/				
/matna:n/	you will get bored			
	'he got fat'			
/bitlu:m/	'you will blame'			
/matru:s/	full			
/nitfi/	'small piece'			
/biteu:r/	you will rebel			
/bit%i:\$/	you will broadcast			
/bitsim/	you will poison			
/bitzu:r/	'you will visit'			
/bitfi:r/	'you will consult'			
/bitXif/	'you will be light'			

/mathaf/ /bithu:n/ /bitču:f/ /bitd3a:bil/ /fatwa/ /bitjij/ /mutsa/ /bitti:r/ /bit%ir/ /bitsi:r/ /-dC-/ /madbu:1/ /hadda:d/ /hadkum/ /madgu:g/ /jadqim/ /mudmin/ /hudni/ /badli/ /madru:s/ /madfu:n/ /mad@u:r/ /madsu:s/ /madzu:z/ /madju:j/ /madXal/ /ma:dhi:n/ /jadhi/ /jadwij/ /jadji/ /jadsim/ /-kC-/ /makbu:t/ /maktu:t/ /makdu:s/ /makka/ /makman/ /maknu:n/ /fakli/ /fikra/ /jakfij/ /jak0ir/ /jak jib/ /jaksir/ /makju:f/ /makħili/ /akcal/ /Sakwa/ /?akja:s/

/jaksum/

'museum' 'you will become easy' you will see' you will face 'formal legal opinion' 'you will come' 'pleasure' you will fly' 'you will harm' 'you will become' 'hemmed' 'ironsmith' 'your limit' 'ground or hit' 'he assimilates' 'addict' 'cease-fire' 'suit' 'studied' 'buried' 'ancient' 'inserted' pushed 'entered' 'entrance' 'they have praised' 'her hand' 'to echo' 'my hand' 'he hits (by car)' 'suppressed' 'scattered' 'pickled aubergine' 'Mecca' 'hiding place' 'hidden' 'his shape' 'idea' 'it suffices' 'it increases' 'he lies' 'he breaks' 'uncovered' 'kohl container' 'bald' 'complaint' 'bags' 'he suppresses'

/-gC-/ 'accepted' /magbu:1/ /∫igga/ 'tear it!' /lugma/ 'a bite' 'he hunts' /jagnis/ 'he reads' /jigra/ 'locked' /magfu: 1/ 'divided' /magsu:m/ 'a jump' /nagzi/ 'swept' /magfu:f/ 'steering wheel' /migwad/ 'said' /magju:1/ 'seat' /magsad/ 'a dot' /nigta/ 'a frying pan' /mugła/ /mag %u .%/ 'pierced' 'slaughter house' /mageab/ /-gC-/ 'he accepts' /jaqbil/ 'angry' /miqta:%/ 'embroidery' /nagdi/ 'to investigate' /haqqaq/ 'he winks' /jagmiz/ 'it boils' /jaqlij/ 'reduce it!' /sagra/ 'he dozes' /jiqfa/ /jaq@ij/ 'he bothers' 'he washes' /jaqsil/ 'he spins' /jaqzil/ 'cheated' /maq[u:[/ 'cafe' /maqha/ 'he seduces' /jaqwij/ 'lid' /muqta/ 'thrown away' /maqtu:t/ 'awakening' /jaq%a/ `spoiling (someone's pleasure)` /niqsa/ /-2C-/ /sa22al/ 'he asked a lot' 'he believes' /ju2min/ 'familiar' /ma?lu:f/ 'official who performs marriages' /ma23u:n/ /-mC-/ 'samosa' /sambu:si/ /simti:/ 'you asked about its price' (fem.) 'the praiser' (fem.) /hamdi/ 'near you' /jamkum/ /jamgir/ 'he bites' 'your glue' /samqik/ /simma/ 'poison him!' 'clarified butter' /simni/ /hamli/ 'campaign'

15	<pre>'red' (fem.)</pre>
/ħamra/	
/jamsik/	he holds
/qamzi/	wink
/qamji/	'opaque' (fem.)
/samXa/	'deaf' (fem.)
/jimħij/	he wipes off
/2umha/	'her mother'
/hamči/	'a lot'
/samdgi/	'digusting' (fem.)
/jimju:1/	'lower part of a dress'
/jimSi/	'Friday'
/tamtir/	'it is raining'
/ħa:m%a/	<pre>`sour' (fem.)</pre>
/hamsa/	'roast it!'
/ namou/	roust rt.
/-nC-/	
	'it can be shales'
/jinba:g/	it can be stolen
/jintif/	'he plucks out'
/jindas/	it can be inserted
/minkum/	from you' (pl.)
/minga: \$/	'a pair of tongs'
/jinqiz/	'he pricks'
/jinma _[/	it can be wiped
/wanni/	'groan'
/jinla:m/	'he can be blamed'
/jinra //	'it can be sprayed'
/manfi/	'exile'
/jin@ir/	'he scatters'
/jan%ir/	'he warns'
/minsaf/	winnow'
/Xinzi:r/	'pig'
/jinfif/	'it dries'
/janXir/	it eats away
/janhir/	he slaughters
/minha:r/	collapsed
/ganči/	platter
/mund3id/	'helper'
/janwij/	'he intends'
/binjij/	we will come
/munSim/	'benefactor'
/bintil/	we will peep
/min%a:r/	'telescope'
/man s u:f/	'halved'
/-1C-/	
/Sulbi/	'box'
/maltu:t/	'pounded'
/maldu:q/	'stung'
/mulka/	'his property'
/jalguf/	'he grabs'
/malqu:m/	'mined'
/malmu:m/	'gathered'
/ma:lni/	'ours'
/malli/	'bowl'
/ maiii/	DOMT

/milfa f /	<pre>`women's head shawl'</pre>
/mal@u:m/	'veiled'
/jil%a\$/	'it cauterizes'
/malsu:n/	'talkative'
/malzu:m/	'obliged'
/bil\$i/	'difficult situation'
/salXa/	'skin it!'
	'my salt'
/milħij/	
/jilhim/	he coheres
/malči/	writing the marriage contract
/haldgi/	his mouth
/jalwij/	he twists
/ħalji/	rusty (fem.)
/malsab/	'playground'
/Xilta/	'mix it!'
/jal%um/	'to insert thread in a needle'
/jalsig/	'it sticks'
/-rC-/	
/marbu: */	'fastened'
/murtij/	'my wife'
/mardu:d/	returned
/markab/	'ship'
/sirga/	'stealing'
/marqu:b/	'desired'
	woman'
/hurma/	
/hirni/	we got puzzled
/marra/	once
/jarfu%/	'he rejects'
/jar 0 ij/	'he pities'
/jarsim/	'he draws'
/mirza:m/	pipe for draining rain water on the roof
/qarfi/	'bottle'
/farXa/	'chick'
/farħa/	'happiness'
/marham/	'salve'
/birči/	'pond'
/mardzis/	'reference'
/jarwij/	'he waters'
/qarji/	'village'
/marga/	'grassland'
/Sirta/	'police'
/jir%a/	'he agrees'
/marsu:s/	
/marou.o/	'compressed'
/-fC-/	
	'hav'
/mifta:ħ/	'key'
/jafdij/	'he sacrifices'
/2afka:r/	thoughts
/mafgu:d/	'missing'
/dafni/	'his burial'
/jiflis/	'he gets bankrupt'
/hufra/	'pit'
/saffa/	'his class'

/jifsid/ /qafzi/ /maffu:f/ /jifXar/ /jifham/ /jifham/ /mafču:č/ /mafdgu:\$/ /Safji/ /jifsa/ /jaftin/ /jif%aħ/ /jifsaX/ /-0C-/ /ji0bit/ /ji0gal/ /ja@nij/ /mi**ð**la/ /na@ra/ /hi00a/ /2a0wab/ 1-3C-/ /ciabi/ /?a%ka/ /mamu:m/ /2i%nij/ /ma%lu:1/ /haxra/ /hi%fa/ /la 331/ /ma%hu:1/ /ja%wij/ /mixja:\$/ /ma%iu:r/ /-sC-/ /misba:h/ /mastu:r/ /masdu:d/ /miski:n/ /masgu:f/ /mas2u:1/ /masmu:ħ/ /masnu:n/ /muslim/ /masraħ/ /missa/ /jisXar/ /masħu:r/ /lashum/

/misči:n/ /masdzu:n/

'he spoils' 'jump' 'subsided' 'he boasts' 'he silences with arguments' 'he understands' 'open' 'voracious' well done 'he crams' 'he realizes' 'he discloses' 'he takes off (his clothes)' 'he proves' 'he gets heavy' 'he folds' 'like him' 'scatter it!' 'urge him!' 'more rewarding' 'lie' 'more clever' 'blameworthy' 'my ear' 'humiliated' 'warn him!' 'throw it!' 'pleasure' 'stunned' 'it withers' 'radio' 'frightened' 'rosary' 'covered' 'blocked' poor' 'roofed' 'responsible' 'allowed' 'sharpened' 'muslim' theatre' 'touch it!' 'he laughs at' 'bewitched' 'shares' 'poor' 'imprisoned'

/jiswa/ 'it is worth' 'mosque' /masjad/ 'he coughs' /jiscal/ /mastara/ 'ruler' /-zC-/ /mazbili/ 'dunghill' /jizda:n/ 'it becomes prettier' 'he got a cold' /mazku:m/ /lazga/ 'sticker' /jazqid/ 'he catches by the throat' /mazmu:m/ 'gathered' 'he commits adultery' /jaznij/ 'he slips' /jazlig/ /jizras/ 'he plants' 'time' /ħazzi/ /mazXu:X/ 'caught' /jizħar/ 'he eats' ´picnicking´ ´whim´ /nizha/ /nazwa/ /mazju:n/ 'beautiful' /jizsal/ 'he gets angry' 1-SC-/ /ji∫ba¶/ 'he gets satisfied' /jastim/ 'he curses' /mafdu:d/ 'tight' /ja∫kij/ 'he complains' /mafgu:g/ 'torn' 'busy' /majqu:1/ /mas?u:m/ 'ominous' 'sweet basil' /majmu:m/ /ma∫naqa/ 'gallows' /ma \$1u:1/ 'paralysed' 'drink' /majru:b/ /jaffij/ 'he heals' /missa/ 'wipe it!' /majXu:1/ 'drained' /majħu:n/ 'loaded' /mashad/ 'scene' 'he distresses' /jaʃdʒij/ /maſwij/ 'grilled' /ma∫ji/ 'manner of walking' /jaffil/ 'he lights' /ma∫ŧu:b/ 'crossed out' /-XC-/ /muXba/ 'pocket' /jiXta:r/ 'he chooses' /jiXdim/ 'he serves' /maXmal/ 'velvet' /jaXnij/ 'meat sauce' /jiXlij/ 'he empties' /saXra/ 'rock'

/maXfu:s/ /ja:Xða/ /jiXsir/ /maXzan/ /jaXJij/ /muXXa/ /jaXd3il/ /2iXwa/ /jaXtir/ /naXta/ /jiX%ar/ /maXsu:s/ /-ħC-/ /jaħbij/ /jifitar/ /maħdu:d/ /maħku:k/ /jifigid/ /jafiqid/ /laħmi/ /miħni/ /naħli/ /maħru:m/ /maħfu:f/ /tan%ir/ /tansib/ /miħzam/ /maħſij/ /manhad/ /jaħčil/ /jandjib/ /miħwa:s/ /maħju:b/ /maħŧu:ŧ/ /maffyu:%/ /maħsu:b/ /-hC-/ /mahbu:1/ /mahtu:t/ /mahdu:d/ /∫ahga/ /jahmil/ /mihni/ /muhli/ /nahra/ /mahfu:f/ /jahðij/ /jahzim/ /dah∫i/ /mahhad/ /bahdzi/ /gahwa/

'he gets shy' 'brothers' 'it occurs to the mind' 'palm tree' 'it becomes green' 'special' 'he crawls' 'he gets angry' 'limited' 'scrabbed' 'he became embiltered' 'he became embiltered' 'piece of meat' 'misfortune' 'bee' 'deprived' 'surrounded' she bewares' 'she counts' 'belt' 'stuffed' 'nobody' 'he deprives' 'he veils' 'searcher' 'prevented' 'put down' 'lucky' 'he got measles' 'fool' 'free' left in his own 'a gasping inhaling' 'he neglects' 'profession' 'respite' 'his river' whiffled 'he raves' 'he defeats' *'surprise'* 'he facilitated' joy' `coffee'

'destroyed'

'he loses'

'he fears'

'his brain'

'store'

'he takes it'

/mahja:wa/	'small pickled fish'
/jahæil/	it pours down
/nah%a/	'boom'
,	
/-čC-/	
/mačbu:s/	'curried rise'
/mačqu:q/	'pierced'
/mačnu:z/	'full'
/kačli/	'bald' (fem.)
/kačra/	'rubbish'
/mačfu:f/	'hemmed'
/jač0ij/	'it becomes opaque'
/jačžib/	'he lies'
/jačsij/	'he clothes'
/ħačči/	'itching'
/Sičwi/	'tail'
/mačju:1/	'weighed'
/mačSa/	'pluck it!'
,	
/-d3C-/	
/hady ba/	'veil him!'
/nadgdi/	'help'
/madzma1/	'gathering place'
/hadyni/	'our pilgrimage'
/jadglid/	'he flogs'
/hidzra/	'room'
/tad3fij/	'she deserts'
/jad3 0im/	'he weighs heavily on'
/jadz %ib/	'he attracts'
/mad3zu:m/	<pre>vowelless'</pre>
/jid3hid/	'he denies'
/mad3hu:d/	'effort'
/had3 d3 i/	'pilgrimage'
/2ad3wa:2/	'air'
/2ad3ja:1/	'generations'
1	
/-wC-/ /æa:wli/	'table'
/jiwra/	'it lights'
/jawfij/	'he fulfils'
/mawsim/	'season'
/mawzu:n/	'weighed'
/SawSo:/	'girl's proper name' (diminutive)
/jawhij/	'he inspires'
/mawhu:b/	'talented'
/mawdzu:d/	'available'
/2awwal/	'first'
/tawji/	'fold'
/mawSid/	'date'
/mawtin/	'homecountry'
/maw%u:\$/	'topic'
/mawsu:f/	'described'

/-jC-/

'he does not wet' /ma:jbil/ 'he does not pull' /ma:jtil/ /ma:jdil/ 'he does not know the way' 'he does not get tired' /ma:jkil/ 'it does not decrease' /ma:jgil/ /ma:qi\$/ 'he does not cheat' 'he does not trust' /ma:j2ammin/ 'blessed' /majmu:n/ 'mad' /majnu:n/ 'he does not blame' /ma:jlu:m/ 'puzzeled' /hajra:n/ 'it does not boil' /ma:jfu:h/ 'he does not rebel' /ma:jeu:r/ 'he does not scatter' /ma:j%ir/ 'wealthy' /majsu:r/ 'he does not visit' /ma:jzu:r/ /ma:j**j**i:1/ 'he does not lift' 'it does not matter' /ma:jXa:lif/ 'he does not love' /ma:jhib/ 'ill' /majhu:d/ /ma:jču:f/ 'he does not see' 'he does not like' /ma:jwid/ /hajji/ `snake' 'he does not count' /ma:jSid/ 'he does not beg' /ma:jair/ 'he does not harm' /ma:j%ir/ 'plastered' /majsu:s/ /-2C-/ 'toy' /ligbi/ 'idiot' /mastu:h/ 'he excutes' /ja%dim/ /jaSkif/ 'he devotes' 'knotted' /maggu:d/ 'sweet pastry filled with nuts or dates' /masmu:1/ 'meaning' /masni/ 'known' /maSlu:m/ /JaSra/ 'one hair' /jaffij/ 'he forgives' 'he finds' /jas@ir/ /jaS%ir/ 'he excuses' /massu:1/ 'honeyed' /jaSzim/ 'he invites' /mafju:g/ 'lover' 'plaited' /maicu:f/ 'it pleases' /ja%d3ib/ 'twisted' /ma⊆wij/ /ma_ju:f/ 'deserted' 'to grind' /nassam/ /jaStij/ 'he gives' 'bitten' /massu:8/ /rassa/ 'compression'

/-==C-/

/titbaX/ /matgu:g/ /jatqij/ /matmu:m/ /mathizi/ /matlu:b/ /mutrib/ /jitfij/ /matzu:z/ /mathu:n/ /hitha/ /matwij/ /matju:r/ /matsu:n/ /batta/ 1-2C-/ /Xilta/ 1-%C-1 /ma%ku:k/ /mu%ga/ /ma%mu:m/ /ha%ni/ /ma%lu:m/ /ja%rub/ /ja%fij/ /max%u:%/ /ji%hak/ /ji har/ /ji%wij/ /Xi%a/ /-sC-/ /jasbur/ /jasdir/ /masku:k/ /jisqar/ /masmu:m/ /Xasni/ /Xisla/ /masru:f/ /jieXa/ /mushaf/ /jishar/ /haswa/ /masjad/ /jisgab/ /gissa/

'she cooks' 'hit' 'he tyrannizes' 'roofed' 'object of ridicule' 'in demand' 'singer' 'he switches off' 'harmed in the eye' 'ground' 'put her down!' 'folded' 'out of his mind' 'stabbed' 'duck' wedding room 'compressed' 'chew it!' 'gathered' 'our luck' 'unjustly treated' 'he hits 'he adds' 'pumped' 'he laughs' 'he appears' 'it gleams' shake it 'he gets patient' 'he issues' 'closed' 'it diminishes' 'closed with a valve' 'it concerned us' 'lock of hair' 'expenditure' 'he permits' 'Koran' 'he melts' 'small stone' 'trap' 'it gets difficult' 'cut it!'

The following examples illustrate all possible syllable final two-consonant clusters, in phonemic transcription with English gloss:

(·· · · ·
/sabb/	he cursed
/sabt/	Saturday
/Sabd/	[slave]
/kab \$/	'ram'
/šabħ/	slaughtering
/gab%/	'holding'
/hatt/	to scrape off
/fatg/	'opening'
/fath/	'opening'
/ħakk/	'to scratch'
/rigadt/	'I slept'
/hadd/	'limit'
/hagg/	'right'
/wagt/	'time'
/wagf/	'stopping'
/bagg/	'to burst'
/raqs/	'dancing'
/wa?d/	'to bury alive'
/waru/	to bury allve
/simt/	'I asked about the price'
/hamd/	'praising'
/samq/	'gum'
/samm/	'to poison'
/?amn/	'peace'
/lams/	'yesterday'
/2im \$/	'walk!'
/famX/	'scratch'
/fams/	'wax'
/zanb/	'sin'
/bint/	'girl'
/Sind/	with
/bang/	'bank'
/wann/	'to moan'
/Sanz/	'goat'
/hinč/	chin'
/land3/	'boat'
/ rands /	boat
/čalb/	(dog)
/gilt/	I said
/dzild/	'skin'
/mulk/	'property'
/ħilm/	'dream'
/tall/	'to pull'
/milħ/	'salt'

/wilf/	'valve'
/hald3/	`mouth`
-	
/darb/	'path'
/dirt/	'I searched'
/bard/	'cold'
/farg/	'difference'
/barg/	'lightning'
/marr/	'to pass by'
/Sirs/	'wdding'
/jars/	'daring'
/Sird3/	'vein'
	'earth'
/?ar%/	'loaf'
/gire/	'condition'
/fart/	condition
/raff/	'shelf'
/ħaθ θ/	'to urge'
/Ja38/	'to divert'
/libast/	'I put on'
/Xass/	'lettuce'
/wist/	'middle'
/fizt/	'I won'
	'to pierce'
/Xazz/	'cloak'
/bi{t/	
/ba-tt/	ducks
/tubaXt/	I cooked
/faXX/	'trap'
/riħt/	I went
/maħħ/	'to erase'
/had3d3/	'pilgrimage'
/fačč/	'to open'
/gahd/	'promise'
/saww/	'to do'
/wajh/	'face'
/ħajj/	'alive'
/simagt/	'I heard'
/wagd/	'promise'
/Sass/	'to shine'
/gałb/	'heart'
/gałł/	'to decrease'
/gats/	'cutting'
/gatt/	'to throw away
/gasd/	'purpose'
/qasf/	'hitting'
/gass/	'cutting'

APPENDIX D

The	following examples	
vowels that	may precede each o	f the consonant phonemes:
/tib/	'medicine'	
/sab/	'cursing'	
/dub/	'bear'	
/%i:b/	'wolf'	
/Se:b/	`shame '	
/ba:b/	'door'	
/00:b/	'robe'	
/tu:b/	'repent!'	
/sit/	'six'	
/dgat/	'grass'	
/ci:t/	'cotton'	
/be:t/	'house'	
/ma:t/	'to die'	
/mo:t/	'death'	
/mu:t/	'die!'	
/Sid/	'count!'	
/sad/	'dam'	
/\$i:d/	'feast'	
/ge:d/	'bond'	
/ga:d/	'to lead'	
/£o:d/	'big'	
/Su:d/	'stick'	
/sik/	'close!'	
/sak/	'to close'	
/čuk/	ínoí	
/fi:k/	'in you'	
/ke:k/	'cake'	
/ha:k/	'take it!'	
/\$0:k/	'thornes'	
/bu:k/	'purse'	
/Sig/	'tear!'	
/jag/	'to tear'	
/lugma/	'mouthful'	
/%i:g/	'tightness'	
/ba:g/	'to steal'	
/bo:g/	'stealing'	
/bu:g/	'steal!'	
/laqliq/	'make a mess!'	
/luqa/	'language'	
/bali:q/	'eloquent'	
/sa:q/	'to mould gold'	
/p:08/	'jewels'	
/9-U:q/	'mould gold!'	

/la:?/	'no'
/sim/	'poison'
/sam/	'to poison'
/2um/	`mother'
/si:m/	'string'
/qe:m/	'clouds'
/la:m/	<pre>`to blame`</pre>
/lo:m/	'blaming'
/lu:m/	'blame!'
/min/	`who`
/fan/	'art'
/bun/	<pre>'coffee'</pre>
/li:n/	<i>softness</i>
/le:n/	'until'
/la:n/	'to soften'
/lo:n/	'colour'
/Xu:n/	'betray!'
/sil/	'tuberculosis'
/fal/	'to unfold'
/ful/	'Arabic jasmine'
/fi:1/	'elephant'
/%e:1/	'tail'
/ga:1/	'to say'
/go:1/	'saying'
/gu:1/	'say!'
/sir/	'secret'
/mar/	'to pass'
/mur/	'bitter'
/si:r/	'go!'
/se:r/	'belt'
/sa:r/	'to go'
/00:r/	'ox'
/0u:r/	'rebel!'
/lif/	'turn!'
/laf/	'to turn'
/tuf/	'phew'
/si:f/	'shore'
/se:f/	'sword'
/ča:f/	'to see'
/Xo:f/	'fear'
/ču:f/	'see!'
/hi0/	'urge!'
/ħa 0/	'to urge'
/qi:0/	'help!'
/la:0/	'to remain behind'
/lo:0/	'remaining behind'
/lu:0/	'remain behind!'

/ħe: θ /	'as'
/Xið/	'take!'
/Xa%/	'to take'
/la%i:%/	'delicious'
/fa:%/	'abnormal'
/10:3/	'seeking refuge'
/lu:%/	'seek refuge!'
/dis/	'insert'
/das/	'to insert'
/Xi:s/	'get rotten!'
/te:s/	billy goat
/ka:s/	cup
/mu:s/	razor
/ho:s/	'stirring'
/Siz/	'luxury'
/saz/	'to endear'
/ti:z/	'arse'
/me:z/	'drawer'
/fa:z/	'to win'
/mo:z/	'bananas'
/bu:z/	`mouth`
/mi5/	'wipe!'
/mas/	'to wipe'
/ri:5/	feather
/Se:5/	'rice'
/ga: 5/	'to live'
/ho: \$/	'courtyard'
/ħu:5/	'touch!'
/tiX/	'hit!'
/faX/	'trap'
/muX/	'brain'
/si:X/	'skewer'
/Se:X/	<pre>`sheik`</pre>
/ʃa:X/	'silver'
/jo:X/	'broadcloth'
/ku:X/	'cottage'
/kiħ/	'cough!'
/kaħ/	'to cough'
/ri:ħ/	'wind'
/te:ħ/	'falling'
/ta:ħ/	'to fall'
/lo:ħ/	'a piece of wood'
/ru:ħ/	'soul'
/sa:mi {/	'hearer'
/masdan/	'metal'
/rubu£/	'quarter'
/bi: £ /	'sell!'

/be:s/	'selling'
/ba:\$/	'to sell'
/ro: £ /	'fright'
/ku:\$/	'elbow'
/mihni/	íjobí
/%ahra/	'his back'
/muhli/	'time limit'
/Xalli:h/	'leave it!'
/X%e:h/	<pre>`take it!' (fem.)</pre>
/Xalla:h/	'he left it'
/Xallo:h/	'they left it'
/Xallu:h/	'leave it!' (pl.)
/gałbič/	'your heart' (fem.)
/lač/	'for you' (fem.)
/di:č/	'cock'
/Sle:č/	'chewing gum' (diminutive)
/ha:č/	'take it!' (fem.)
/jo:č/	'thorns'
/2ubu:č/	'your father' (fem.)
/sid3/	'true'
/had3/	'pilgrimage'
/zi:dz/	'lace'
/hle:dg/	'mouth' (diminutive)
/sa:dg/	'he is right'
/go:d3/	'plums'
/Sru:d3/	'veins'
/ħiliw/	'sweet'
/saw/	'do!'
/file:w/	'kind'
/ja:w/	they came
/2iXtij/	'my sister'
/naj/	'raw'
/ma:j/	'water'
/bo:j/	'servant'
/2ubu:j/	'my father'
/nit/	'jump!'
/baz/	'duck'
/mut/	'pull!'
/naji:t/	'active'
/Xe:*/	'thread'
/ma:#/	'he has pulled'
/ So: =/	'electrical shock'
/su:#/	'make a mess!'
/Xał/	'vinegar'
/Xała:ł/	'unripe dates'
/	authe dates
/gi%/	'pierce!'

'hole'
'rinse!'
<pre>white (fem. pl.)</pre>
´eggs´
'to lay egg'
'pool'
'go through!'
'half'
'to suck'
'suck!'
'shirt'
'special'
'rinsing'
'strait hair'

APPENDIX E

The following examples illustrate all possible vowels that may follow each of the consonant phonemes, CV, in phonemic transcription with English gloss:

/bir/ /bar/ /gabur/ /bi:r/ /be:t/ /ba:n/ /bo:l/ /bu:g/	<pre>`piety' `desert' `grave' `well' `house' `to appear' `urine' `steal!'</pre>
/til/ /tal/ /ta:m/ /ti:n/ /te:s/ /ta:b/ /to:li/ /tu:r/	<pre>'pull!' 'to pull' 'complete' 'figs' 'billy goat' 'to repent' 'a type of weight' 'tulle'</pre>
/diz/ /daz/ /dub/ /di:n/ /de:d/ /da:s/ /do:r/ /du:r/	<pre>'push!' 'to push' 'bear' 'religion' 'breast' 'to tread' 'turn' 'go round!'</pre>
/ki∫/ /kal/ /be:tkum/ /ki:ra:n/ /ke:f/ /ka:n/ /ko:r/ /ku:b/	<pre>`send away!' `to eat' `your house' `coils' `how' `there was' `coil' `cup'</pre>
/gir/ /gar/ /gum/ /gi:s/ /ge:s/ /ga:m/ /go:l/ /gu:l/	<pre>'settle down!' 'to settle down' 'get up!' 'measure!' 'hopscotch' 'to get up' 'saying' 'say!'</pre>
/qiʃ/ /qaʃ/	´cheat!´ ´to cheat´

/qi:r/	'get jealous!'
/qe:m/	'clouds'
/qa:r/	'to be jealous'
/qo:s/	'arch'
/qu:rij/	'tea pot'
/ 15/	cou poo
/2ihni:/	'here'
/2amal/	'hope'
/2um/	`mother`
/2i:/	'yes'
/2a:ni/	'myself'
/20:%a/	'bedroom set'
/2u:tij/	'iron'
/min/	'who'
/mad/	'to stretch'
/mur/	'bitter'
/mi:1/	'bend!'
/me:z/	'drawer'
/ma:t/	'to die'
/mo:t/	'death'
/mu:t/	'die!'
/nis/	'half'
/namli/	ant
/kani:si/	church
/ne:ri/	a gold coin
/na:r/	fire
/no:m/	sleep
/nu:r/	'light'
/lim/	'hug'
/lam/	'to hug'
/lub/	'essence'
/li:n/	'softness'
/le:n/	'until'
/la:m/	'to blame'
/lo:m/	'blaming'
/lu:m/	'blame'
1-1-51	
/ri \$/	'spray!
/ras/	'to spray'
/rumma:n/	'pomegranates'
/ri:5/	feathers
/re:1/	'train'
/ra:s/ /ro.b/	'head'
/ro:b/	yoghurt
/ru:s/	'heads'
/fil/	'unfold'
/fal/	'to unfold'
/ful/	'Arabic jasmine'
/fi:1/	'elephant'
/se:fe:n/	'two swords'

/fa:1/	'omen'
/fo:g/	'up'
/fu:1/	'broad beans'
/10.1/	Dioud Deans
10:101	'one third'
/0il0/	
/@aman/	'price'
/Oumun/	'one eightth'
/fi00i:/	'urge him'
/ea:r/	'to rebel'
/00:r/	'ox'
	'rebel!'
/eu:r/	rebel!
Psir/	<pre>`scatter!'</pre>
/žabħ/	'slaughtering'
/xuba:n/	'flies'
/%i:b/	'wolf'
/%e:1/	'tail'
/%a:k/	that
/%o:q/	'taste'
/ðu:g/	'taste!'
/sim/	'poison!'
/sam/	'to poison'
/si:m/	'string'
	and the second
/se:f/	sword
/sa:m/	'poisonous'
/so:m/	'asking about the value'
/su:m/	'ask about the value!'
/zim/	'gather'
/zim/	'gather'
/zam/	'gathering'
/zam/ /zi:d /	'gathering' 'lace'
/zam/ /zi:d / /ze:n/	'gathering' 'lace' 'nice'
/zam/ /zi:d /	'gathering' 'lace' 'nice' 'to visit'
/zam/ /zi:d / /ze:n/	'gathering' 'lace' 'nice'
/zam/ /zi:d / /ze:n/ /za:r/ /zo:§/	'gathering' 'lace' 'nice' 'to visit'
/zam/ /zi:d / /ze:n/ /za:r/	'gathering' 'lace' 'nice' 'to visit' 'vomiting'
/zam/ /zi:d / /ze:n/ /za:r/ /zo:§/ /zu:r/	'gathering' 'lace' 'nice' 'to visit' 'vomiting' 'visit!'
/zam/ /zi:d / /ze:n/ /za:r/ /zo:Ç/ /zu:r/ /jim/	<pre>'gathering' 'lace' 'nice' 'to visit' 'vomiting' 'visit!' 'smell!'</pre>
/zam/ /zi:d / /ze:n/ /za:r/ /zo:\$/ /zu:r/ /jim/ /jam/	<pre>'gathering' 'lace' 'nice' 'to visit' 'vomiting' 'visit!' 'smell!' 'to smell'</pre>
/zam/ /zi:d / /ze:n/ /za:r/ /zo:\$/ /zu:r/ /jim/ /jam/ /jumaX/	<pre>'gathering' 'lace' 'nice' 'to visit' 'vomiting' 'visit!' 'smell!' 'to smell' 'he scratched'</pre>
<pre>/zam/ /zi:d / /ze:n/ /za:r/ /zo:\$/ /zu:r/ /jim/ /jim/ /jim/ /jumaX/ /ji:1/</pre>	<pre>'gathering' 'lace' 'nice' 'to visit' 'vomiting' 'visit!' 'smell!' 'to smell' 'he scratched' 'lift!'</pre>
<pre>/zam/ /zi:d / /ze:n/ /za:r/ /zo:\$/ /zu:r/ /jim/ /jim/ /jim/ /jumaX/ /ji:1/</pre>	<pre>'gathering' 'lace' 'nice' 'to visit' 'vomiting' 'visit!' 'smell!' 'to smell' 'he scratched' 'lift!'</pre>
<pre>/zam/ /zi:d / /ze:n/ /za:r/ /zo:\$/ /zu:r/ /jim/ /jam/ /jumaX/ /ji:1/ /je:1/</pre>	<pre>'gathering' 'lace' 'nice' 'to visit' 'vomiting' 'visit!' 'smell!' 'to smell' 'he scratched' 'lift!' 'lifting'</pre>
<pre>/zam/ /zi:d / /ze:n/ /za:r/ /zo:\$/ /zu:r/ /jim/ /jam/ /jam/ /jumaX/ /ji:1/ /je:1/ /ja:1/</pre>	<pre>'gathering' 'lace' 'nice' 'to visit' 'vomiting' 'visit!' 'smell!' 'to smell' 'he scratched' 'lift!' 'lifting' 'to lift'</pre>
<pre>/zam/ /zi:d / /ze:n/ /za:r/ /zo:\$/ /zu:r/ /jim/ /jam/ /jumaX/ /ji:1/ /je:1/ /ja:1/ /jo:č/</pre>	<pre>'gathering' 'lace' 'nice' 'to visit' 'vomiting' 'visit!' 'smell!' 'to smell' 'he scratched' 'lift!' 'lifting' 'to lift' 'thorns'</pre>
<pre>/zam/ /zi:d / /ze:n/ /za:r/ /zo:\$/ /zu:r/ /jim/ /jam/ /jam/ /jumaX/ /ji:1/ /je:1/ /ja:1/</pre>	<pre>'gathering' 'lace' 'nice' 'to visit' 'vomiting' 'visit!' 'smell!' 'to smell' 'he scratched' 'lift!' 'lifting' 'to lift'</pre>
<pre>/zam/ /zi:d / /ze:n/ /za:r/ /zo:\$/ /zu:r/ /jim/ /jam/ /jumaX/ /ji:1/ /je:1/ /ja:1/ /ja:1/ /ju:t/</pre>	<pre>'gathering' 'lace' 'nice' 'to visit' 'vomiting' 'visit!' 'smell!' 'to smell' 'he scratched' 'lift!' 'lifting' 'to lift' 'thorns' 'kick!'</pre>
<pre>/zam/ /zi:d / /ze:n/ /za:r/ /zo:\$/ /zu:r/ /jim/ /jam/ /jumaX/ /ji:1/ /ji:1/ /je:1/ /ja:1/ /jo:č/ /ju:t/ /Xir/</pre>	<pre>'gathering' 'lace' 'nice' 'to visit' 'vomiting' 'visit!' 'smell!' 'to smell' 'he scratched' 'lift!' 'lifting' 'to lift' 'thorns' 'kick!'</pre>
<pre>/zam/ /zi:d / /ze:n/ /za:r/ /zo:\$/ /zu:r/ /jim/ /jam/ /jumaX/ /ji:1/ /ji:1/ /je:1/ /ja:1/ /jo:č/ /ju:t/ /Xir/ /Xar/</pre>	<pre>'gathering' 'lace' 'nice' 'to visit' 'vomiting' 'visit!' 'smell!' 'to smell' 'he scratched' 'lift!' 'lifting' 'to lift' 'thorns' 'kick!' 'leak!' 'to leak'</pre>
<pre>/zam/ /zi:d / /ze:n/ /za:r/ /zo:\$/ /zu:r/ /jim/ /jam/ /jumaX/ /ji:1/ /ji:1/ /je:1/ /ja:1/ /jo:č/ /ju:t/ /Xir/</pre>	<pre>'gathering' 'lace' 'nice' 'to visit' 'vomiting' 'visit!' 'smell!' 'to smell' 'he scratched' 'lift!' 'lifting' 'to lift' 'thorns' 'kick!'</pre>
<pre>/zam/ /zi:d / /ze:n/ /za:r/ /zo:\$/ /zu:r/ /jim/ /jam/ /jumaX/ /ji:1/ /ji:1/ /je:1/ /ja:1/ /jo:č/ /ju:t/ /Xir/ /Xar/</pre>	<pre>'gathering' 'lace' 'nice' 'to visit' 'vomiting' 'visit!' 'smell!' 'to smell' 'he scratched' 'lift!' 'lifting' 'to lift' 'thorns' 'kick!' 'leak!' 'to leak' 'sweep!'</pre>
<pre>/zam/ /zi:d / /ze:n/ /za:r/ /zo:\$/ /zu:r/ /jim/ /jam/ /jumaX/ /ji:1/ /je:1/ /je:1/ /je:1/ /ja:1/ /jo:č/ /ju:t/ /Xir/ /Xar/ /Xum/ /Xi:s/</pre>	<pre>'gathering' 'lace' 'nice' 'to visit' 'vomiting' 'visit!' 'smell!' 'to smell' 'to smell' 'he scratched' 'lift!' 'lifting' 'to lift' 'thorns' 'kick!' 'leak!' 'to leak' 'sweep!' 'get rotten!'</pre>
<pre>/zam/ /zi:d / /ze:n/ /za:r/ /zo:\$/ /zu:r/ /jim/ /jam/ /jumaX/ /ji:1/ /je:1/ /ja:1/ /ja:1/ /ja:1/ /ja:1/ /ju:t/ /Xir/ /Xir/ /Xar/ /Xum/ /Xi:s/ /Xe:1/</pre>	<pre>'gathering' 'lace' 'nice' 'to visit' 'vomiting' 'visit!' 'smell!' 'to smell' 'he scratched' 'lift! 'lifting' 'to lift' 'to lift' 'thorns' 'kick!' 'leak!' 'sweep!' 'get rotten!' 'horse'</pre>
<pre>/zam/ /zi:d / /ze:n/ /za:r/ /zo:\$/ /zu:r/ /jim/ /jam/ /jumaX/ /ji:1/ /ji:1/ /je:1/ /ja:1/ /ja:1/ /ja:1/ /ju:t/ /Xir/ /Xir/ /Xir/ /Xir/ /Xir/ /Xir/ /Xi:s/ /Xe:1/ /Xa:f/</pre>	<pre>'gathering' 'lace' 'nice' 'to visit' 'vomiting' 'visit!' 'smell!' 'to smell' 'he scratched' 'lift!' 'lifting' 'to lift' 'to lift' 'thorns' 'kick!' 'leak!' 'get rotten!' 'horse' 'to be frightened'</pre>
<pre>/zam/ /zi:d / /ze:n/ /za:r/ /zo:\$/ /zu:r/ /jim/ /jam/ /jumaX/ /ji:1/ /ji:1/ /ji:1/ /je:1/ /ja:1/ /jo:č/ /ju:t/ /Xir/ /Xir/ /Xir/ /Xir/ /Xir/ /Xi:s/ /Xe:1/ /Xa:f/ /Xo:f/</pre>	<pre>'gathering' 'lace' 'nice' 'to visit' 'vomiting' 'visit!' 'smell!' 'to smell' 'he scratched' 'lift!' 'lifting' 'to lift' 'thorns' 'kick!' 'leak!' 'leak!' 'to leak' 'sweep!' 'get rotten!' 'horse' 'to be frightened' 'fear'</pre>
<pre>/zam/ /zi:d / /ze:n/ /za:r/ /zo:\$/ /zu:r/ /jim/ /jam/ /jumaX/ /ji:1/ /ji:1/ /je:1/ /ja:1/ /ja:1/ /ja:1/ /ju:t/ /Xir/ /Xir/ /Xir/ /Xir/ /Xir/ /Xir/ /Xi:s/ /Xe:1/ /Xa:f/</pre>	<pre>'gathering' 'lace' 'nice' 'to visit' 'vomiting' 'visit!' 'smell!' 'to smell' 'he scratched' 'lift!' 'lifting' 'to lift' 'to lift' 'thorns' 'kick!' 'leak!' 'get rotten!' 'horse' 'to be frightened'</pre>

'love!'
to love
'love'
'trick'
'circle'
'condition'
<i>closure</i>
'stir!'
'he calmed down'
'glottal stop'
'their house'
'insult!'
'cardimom'
'to become easy'
'quarrel'
'become easier!'
'turn up-side-down'
'turn up-side-down'
'weigh!'
'a dry measure'
'to see'
'seeing'
'see!'
'well'
grass
skull'
generation
pocket
jam'
couple
'a pair of shoes'
'groan!'
to groan
oh
where
'yard'
they made it
'do it!' (pl.)
watermelon'
'hand'
mother!
bring!
pocket
to bring
'day'
'hunger'
`with'

/gabd/	'slave'
/Sumur/	'age'
/ G i:d/	'feast'
/Se:b/	'shame'
/sa:d/	'to return'
/b:02/	'big'
/Su:d/	'stick'
/ .u.u/	BEICK
/tir/	'beg!'
/tar/	'to beg'
/tum/	'cover!'
/ti:r/	'fly!'
/te:r/	'bird'
/ta:r/	'to fly'
/to:r/	(limit)
/zu:1/	'height'
/~u:1/	nerght
/Xa:łij/	'my uncle'
/gałłab/	'he turned over'
/gatta:/	'he fried it'
/gałłi:/	'fry it!' (fem.)
/gałło:/	'they fried it'
/gałłu:/	'fry it!' (pl.)
/gałłu:/	'turn over!'
/gliub/ /gle:b/	'small heart'
/gre.b/	Small heart
/%ir/	'harm!'
/%ar/	'to harm'
/%um/	'hug!'
/%i:g/	'narrowness'
/%se:f/	'guest'
/%a:s/	'to get lost'
/ga%%0:/	'they pierced it'
/gi¾ðu:/	'pierce it!' (pl.
/sik/	'close!'
/sal/	'pray!'
/sub/	'pour!'
/si:n/	'china'
/se:f/	'summer'
/sa:ħ/	'to cry'
/eo:m/	'fasting'
/su:m/	'fast!'
AND CONTRACTOR OF A	335293839372255

)

APPENDIX F

×	*		
0238 00000000000000000000000000000000000	02552 000000000000000000000000000000000	0266 0000 0000 0000 0000 00000000	02B0 0000 0000
0237 00000000000000000000000000000000000	0251 00000	0265 00000 00000 00000 00000 00000 00000 00000 0000000000000	000
0236 00000000000000000000000000000000000	0250 00000 00000 00000 00000 00000 00000 00000 00000 00000 00000 00000	0264 00000 00000 00000 00000 00000 00000 00000 00000 00000 00000	0000
02355 0000000000000000000000000000000000	0249 00000 00000 00000 00000 00000 00000 00000 00000 00000 00000 00000	0263 00000	0000000000000000000000000000000000
0234 0.000 0.000 0.000 0.000 0.000 0.000 0000 0000 0000 0000 0000	0248 00000 00000 00000 00000 00000 00000 00000 00000 00000 00000 00000	0262 00000 00000 00000 00000 00000 00000 00000 00000 00000 00000	00000
0203 00000000 00000000 00000000 00000000	0247 00000 0000 0000 0000 0000 0000 00000 00000 00000 00000 00000	02641 000000000000000000000000000000000000	0000
0232 00 00 0.00 0.00 0.00 0.00 0.00 0.00 0.00 0.00 0.00 0.00 0.00 0.00 0.00 0.00 0.00 0.0.00 0.0.00 0.0.00 0.000000	0246 00000 00000 00000 00000 00000 00000 00000 00000 00000 00000 00000	0260 000 000 000 000 000000	000000000000000000000000000000000

		••••••				
000	000	00	00	000	000	000
0000	0000	0000	0000	000	000	000
0000	0000	00000	00000	000000	00000	00000
0288	0289	0290	0291	0292	0293	0294
					0000	000000
					00000	00000
					0	00
				0	00	0000
0	0	00	0	00		00
00	00	00	00	000		000
000	00	000	00	0000	00	00
000000	00000	00000	000000	0000	0000	0000
0295	0296	0297	0298	0299	0200	0201
000000	000000	000000	000000	000000	000000	000000
000000	000000.00	00000.00	000000.00	00000.00	00000.00	00000.00
0000	0000	0000	0000	0000	0000	0000
0000	0000	0000	0000	0000	0000	0000
000	000	000	0000	0000	0000	0000
00	000	00	000	000	000	000
00	00	00	00	00	00	00
00	00	00	00	00	000	00
0302	0303	0304	0305	0206	0207	0308
000000	000000	000000	000.000	000	0	
00000.00	000000	000000	00000	00000	000	000
0000	0000	0000	0000	0000	00	00
0000	0000	0000	0000	0000	0000	00
0000	0000	00	0000	0000	0000	00
0000	0000	000	0000	000	000	000
00	00	00	00	00	00	00
00	00	00	00	00	00	00

Figure 3.3.1.a

/jo:t/

÷

1007						
:						
-						
:						
:	0					
•••	0					
·····0						
0		n	n			
2874	2875	2876	2877	2878	2879	2880
:						
:						
:						
: '						
				0		•
				Contraction of the		
2881	2882	2883	2884	2885	2886	2887
:				000	000	0000000
0000	00000000	00000000	00000000	00000000		
0000	000000	00000	00000	0000		
0						
:						
2888	2889	2890	2891	2892	2893	2894
000	000	0000	0000	0000	.00000	00000.
00000000	00000000	00000000	00000000	00000000		
00000.000		000000	0000000			
						0
:						0
					0	•
2895	2896	2897	2898	2899		1062
00000	0000000	nonon.				0000
000000	000000	000000	000000	000000	0000	0000
0		00	00	00	00	00
••••	00	00	0	0	0	0
•		00	00	00	00	00
••••		00	00	00	00	0
••••••		•••••	0	0	0	0
2062	2903	2904	2905	2906	2907	2908
0						
0		00	0			
•		00	0	0	0	
		00	00	00	00	
0	0	0	0	0	0	0
0		00	00	00	00	
••••		00	00	00	00	
•						

2824 0000 00000 00000 00000	Sec	8:::::::::	2859 00.000 2866 2866 00.0000 00.0000 00.0000 00.0000 00.0000 00.0000 00.0000 00.0000 00.0000 00.000000
2823	28330 28331	T : : : : : : : : : : : : : : : : : : :	2858 0
2822 000 0000 00000 00000 00000	2824	2	2857 0.000 2864 2864 0.0000 0.0000 0.0000 0.0000 0.0000 0.0000 0.0000 0.0000 0.0000 0.0000 0.000000
2821 00 00000 00000 00000 00000		• • • • • • • • • • • • • • • • • • • •	2856 000000000000000000000000000000000000
2820 0000000000000000000000000000000000	2827	• • • • • • • • • • • • • • • • • • • •	2855
2a19 000000000000000000000000000000000000	•••••••••••••••••••••••••••••••••••••••	2::::::: 2::::::	2854 2854 000000000000000000000000000000000000
2818 00 0000 0000 0000		203	2853 28660 28660 28660 28660 28660 28660 28660 28660 28660 28660 28660 28660 28660 28660 28660 28660 28660 28660 2860 28

/≩:0∫/

Figure 3.3.1.b

0267 0270 01 10 00 00 00 01 00 00 00 00 01 00 00 00 00 01 00 00 00 00 01 00 00 00 00 01 00 00 00 00 01 00 00 00 00 01 00 00 00 00 01 00 00 00 00 01 00 00 00 00 01 00 00 00 00 01 00 00 00 00 01 00 00 00 00 01 00 00 00 00 01 00 00 00 00 01 00 00 00 00 01 00 00	
00000000000000000000000000000000000000	
	0
·800000 : 000000 : 000000 : 0800000 : 0800000 : 0800000 : 0800000	0
	0
0267 0274 0274 0274 0274 0275 0288 0288 0288 0288 0288 0288 0288 028	
0280 0.273 0.273 0.273 0.280 0.280 0.287 0.287 0.287 0.287 0.287 0.287 0.287 0.287 0.280 0.287 0.287 0.287 0.287 0.287 0.280 0.287 0.287 0.287 0.287 0.287 0.280 0.287 0.280 0.280 0.287 0.287 0.280 0.287 0.287 0.280 0.280 0.287 0.280 0.280 0.287 0.280 0.280 0.280 0.280 0.280 0.280 0.290 0.200 0.200 0.200 0.200 0.200 0.0000 0.0000 0.0000 0.0000 0.0000 0.0000 0.0000 0.0000 0.0000 0.0000 0.000000	
0271 0271 0271 0271 0271 0271 0285 0285 0285 0285 0285 0285 0285 0285	G

		474	
0438 0438 0438 0438		459	
643 643 643		6	:::::::
9:::::::	······································	4411 4411 4411 4411 4411 4411 4411 441	
0435 00000000000000000000000000000000000	:0.:::::: 4 ::::: 4 :::: 4 ::::		

0....0 0....00 0....00 0....00 0....00 0....00 0....0 0....00 0....00 0....00 0....00 0....00 000...00 000...00 0....00 0....00 0....00 0....00

0...0 0...0 0....0 0....0 0....0 0....0 0....0 0....0

0.175 0.100 0.110 0.110 0.110 0.110 0.110

000...00 00...00 0....0 0....0 0...0

Figure 3.3.2.b

0000...000 000...000 00....000 00....00 00....00 00....00 00...00

/ris/

0.462 0...0 0....0 0....0 0....0 0....0 0....0

3000	4000	7227	2228	2229	2230	2231
		-		000000	000000	000000
	0000	000000	000000	000000	000000	000000
000000	000000	000000	000000	00000	000000	0000
0000	0000	0000	0000	0000	0000	0000
00	00	00	00	00	00	00
000000	000000	0000	0000	0000	0000	0000
0000	0000	0000	0000	0000	0000	0000
0	0	0	0	•••••	0	0
0200	2233	2234	2235	2236	2237	2238
DODOD	000000	000000	000000	000000	000000	000000
000000	000000	000000	000000	00000	000000	000000
0000	0000	0000	0000	0000	0000	0000
0000	0000	0000	0000	0000	0000	0000
00	00	00	010	00		00
0000	0000	0000	00	0000		000
0000	0000	00	00	00	~	00
0	0	0	0	0	0	0
2239	2240	2241	2242	2243	2244	2245
000000	0000	00	0			
000000	000000	000000	0000	000	000	00
0000	0000	0000	0000	0000	0000	0000
0000		0000	0000	0000	0000	0000
00	00	00	00	00	00	00
000		000	000	000	000	000
00	00	00	00	00	00	00
0	0	0	0	0	o	•••••
-		4 5 1440				

2182 00000 00000 0000 0000 0000 000	2189 00000 00000 00000 00000 00000 00000	2176 00000 00000 00000 00000 00000 00000	2203 0000000000000000000000000000000000	2210 000000 0000000 000000000	2217 200000 00000 00000 00000 00000 00000	2224 000000 000000 000000 000000 00000 00000
2181 000000 00000 0000 0000 0000 0000 0000	2188 0.0000 0.0000 0.0000 0.0000 0.0000 0.0000 0.0000 0.000000	2195	2202 000000 000000	2207 00000 0000 0000 0000 0000	2216 200000 000000 00000 00000 00000 00000	2223 00000 00000 00000 0000 00000 00000
2180 00000 00000 00000 00000 00000 00000 00000	2187 0000 00000 00000 00000 00000 00000	2194	2201 000000 000000000	2208 000000 000000000	2215 000000 000000 00000 00000 00000 00000	2222 00000 00000 00000 00000 00000
2179 000000 00000 0000 0000 0000 0000	2186 000000 0000000 00000000 000000000 00000	2173 2173 0000 0000 0000 000	2200 000000 000000000	2207 00000 0000 0000 0000 0000	2214 000000 00000 00000 00000 00000 00000	2221 00000 00000 00000 00000 00000
2178 000000 00000 0000 0000 000	2185 0000000 0000000 0000000 0000000 000000	2172 000 000 000 000 000	2199 00000 00000 00000 00000 00000	2206 00000 0000 0000 0000 0000	2213 00000 00000 00000 00000 00000 00000	2220 000000 000000 00000 00000 00000 00000 00000
2177 000.00 00000 0000 0000 000	2184 000000 00000 00000 0000 0000 000	2191 00 0000 000 000	2158 00000 00000 00000 00000 00000 00000 00000 00000 00000 00000	2205 00000 00000 00000 00000 00000 00000 00000 00000 00000 00000 00000	2212 00000 00000 00000 00000 00000	2219 00000 00000 00000 00000 00000 00000
2176 000 0000 0000 0000 0000 0000		2170 000 000 000 000 000 000	2197 2197 00000 0000 0000 0000 0000	2204 00000 0000 0000 0000 0000	2211 2211 00000 00000 00000 00000 00000 00000 00000	2218 00000 00000 00000 00000 00000 00000

/na∫i:d/

Figure 3.3.3.a

0783	0784	0785	0786	0787	0788	0789
000	0000	0000	000	000	00	00
0000	000	0000	0000	00	00	
0000	0000	0000				
2						
					n	nnn
·····	nnnn	0000	0000	0000	0000	0000
0000	0000	0000	0000	0000	0000	00
0	0	•••••	0	0	0	0
0290	0791	0792	1793	0794	0705	7020
						3.12
			nn	·····	000000	000000
00	000	00	000	00	00	0000
0000	0000	0000	0000	0000	0000	0000
00	00	00	00	00	00	00
0000	0000	000	000	00	00	00
00	00	00	00	0		
0	0	0	0	•	0	0
7970	0798	0799	0080	0801	0802	0803
0.0.0	000000	000000	000000	000000	000000	000000
0000.000	000.000	000.000	000.000	000.000	000.000	000.000
0000	0.000	0.0000	0.0.000	0.0000	0.0000	0.0.000
0000	0000	0000	0000	0000	0000	0000
00	00	00	00	00	0	
00						
				.	·····	n
0804	0805	0806	0807	OBOB	0809	0810
000000	000000	00000				
000.000	000,000					
0.0000	0.0000	0.0000	0.000			
0000	0000	0000				
0						
0811	0812	0813	0814	0815	0816	0817
0000	00	0				
000000	000000	0000	0000	000	00	00
0000	00	00	00	00	0	0
00	00	00				
					n	0

...... 000....00 000....00 000...00 000...00 000...00 000...00 000...00 0.0000 00....00 00....00 00....00 0....0 00000000 00....00 00....00 00....00 00....00 000....00 000....00 000...00 000...00 000...00 0.0000 00000000 00....00 00....00 0....00 0....00 000000 0000000 00....00 00....00 00....00 0....00 0....00 0....00 0....0 000000 0000000 00....00 00....00 00....0 0.....0 0....0 0....0 0....0 0...0 0...0 0...0 00....00 00....00 00....00 00....00 00....00 00....00 000.0000 000.0000 00....00 6....00 00....00 00....00 0000000 00000000 00....00 00....00 00....0 00....0 00....0 00....0 00....0 00....0 00....0 000....0 000...00 000...00 000...00 000...00 000000 000....00 00....00 00....00 00....0 000....0 000...0 000...0 000...0 000...0 000...0 000...00 0....00 0....00 0....00 0....00 000000 0000000 00....00 00....00 00....00 00....00 00....00 00....00 00....00 00....00 00000000 000....00 00....00 0.....00 0.....0 00....0 00....0 00....0 00....0 00...0

Figure 3.3.3.b

nafi:4/

0422	000000	0.000	0000	0000	0000	0000	0	0429	000000	0000.0000	00	0000	0000	0000	00	0	0436	000	000000	00	0000	0000	0000	00	00	0443	00	000	00	0000	000	nnnn	
0421	000000	0.000	0000	0000	0000	0000	0	0428	000000	0000.000	0.000	0000	0000	0000	00	0	0435	0000	00000	00	0000	0000	0000	00	00	0442	00	00	00	0000	000	mn	
0420	000000	0.000	0000	0000	0000	0000	0	0427	000000	000.000	0.000	0000	0000	0000	00	0	+ 0434	000.000	000000	00	0000	0000	0000	00	00	0441	00	000	00	0000	0000	nnnn	
0419	000000	0.000	0000	0000	0000	0000	0	0426	000000	0000.000	0.000	0000	0000	0000	00	0	0433	000000	000000	000	0000	0000	0000	00	00	0440	00	000	00	0000	0000	50 . 50	
0418	000.00	00	000000	0000	0000	0000	••••••	0425	000000	0000.0000	0.000	0000	0000	0000	00	0	0432	000000	000000	00	0000	0000	0000	00	00	0439	00	0000	000	0000	:		
0417	0000	00	000000	0000	0000	0000	0	0424	000000	0000.0000	0.000	0000	0000	0000	0000	••••••	0431	000000	000000	00	0000	0000	0000	00	·····	0438	000	0000	00	0000	÷		
0416	000	00	000000	0000	00000	0000	0	0423	000000	000,0000	0.000	0000	0000	0000	0000	0	0430	000000	000000	000	0000	0000	0000	00	0	0437	000	0000	00	0000	-	5	

	0380 00000.0.00 0000 0000 0000 0000 0000		0334 000 000 000 000 000 000 000 00 0	0401 0000000000000000000000000000000000	0408 0000 0000 0000 00000 00000	0415 000000000 00000000 00000000 00000000 0000
			0.373			
0371 000000 0000000 0000000 000000000 000000	000000 000000 000 000 000 000 000				9486 000000 000000000	0413 00000 00000 00000
		0384 000000 00.0.00 0000 0000 0000 0000		84X0 0.0000 0.0000 0.0000 0.0000 0.0000 0.0000 0.0000 0.000000	0405 0000 0000 0000 0000 0000 0000 0000 0000 00000000	0412 0000 00000 00000 00000 00000 00000
0.369 0000000 0000000 0000000 0000000 000000					0404 000000000000000000000000000000000	
0368 0000000 0000000 0000000 0000000 000000	000000 00000 00000 00000 00000 00000 00000 00000 000.000 000.000 000.000 000.000 000000	0382 000000 000.0.00 0000 0000 0000 000	0.389 0.0000 0.0000 0000 0000 0000 0000 0000 0000 0000 0000	0.000 0.0000 0.0000 0.0000 0.0000 0.0000 0.0000 0.0000 0.0000 0.00000 0.0000 0.000000	0403 000 000 000 000 000 000 000 000 000 000	
0367 000.00 000.00 000 000 000 000 000	000000 000000 00000 000 000 000 000 000			0395 00000000000000000000000000000000000	$\begin{smallmatrix} & & 0 \\ & & $	

/ti:n/

Figure 3.3.4.a

0785 0787	
0785	
	.000000
0783	.000000
0782	.000000
0781	

8270 00000000 000000000 000000000 00000000		0752 000000 000000 00000 0000 0000 0000 0000 0000 0000 0000		0766 00000		0780 0780 00000000000000000000000000000
0122 0122 0122 0122 0122 0122 0122 0122			0000000 00000000 000000 00000 00000 00000 00000 00000 00000 00000 00000 00000 000000	00000000000000000000000000000000000000	0772 0000000000000000000000000000000000	
0736 000-0-00 0000 0000 0000 0000 0000	0000000 000000000000000000000000000000	000000 0000000000000000000000000000000		00000000000000000000000000000000000000		0778 0000000000000000000000000000000000
0735 00000 00000 00000 00000 00000 00000 00000			0000000 000000000000000000000000000000	00 00000 00000 00000 00000 00000 00000 00000 00000 00000 00000 00000 000.000 000000	00100000000000000000000000000000000000	
0734 00000000000000000000000000000000000		0000000 000000000000000000000000000000		000000 0000000 000000000 000000000 00000	0769 00000000000000000000000000000000000	0776 0000000000000000000000000000000000
2220 2220 000000			000000 0000000 000000 0000 0000 000 000	0000000 00000000 00000 0000 0000 0000 0000 0000	0768 00000 00000 0000 0000 0000 0000	00178 0000000000000000000000000000000000
0732 00000000000000000000000000000000000	00000000000000000000000000000000000000			9750 000000 000000 000000 00000 00000 00000 00000 00000	0767 00000 0000 0000 0000 0000 0000	00000000000000000000000000000000000000

Figure 3.3.4.b

/#i:n/

0528 0000 0000 0000 0000 0000 0000 0000			00000 00000 0000 0000 0000 0000	000000
0527 00000 0000 0000 0000 0000 0000 0000	0534 000000 00000 00000 00000 00000 00000 00000 00000 00000 00000			8555 0000000000000000000000000000000000
0526 00000 00000 00000 00000 00000 00000 00000		0000000 000000 00000 00000 00000 00000 00000 00000 00000 00000 00000 00000 00000 000.000000		00000000000000000000000000000000000000
0525 00000 00000 0000 0000 0000 0000				
0524 000 0.000 00000 00000 00000 0000			000000 000000 0000000 0000000 00000000	00000000000000000000000000000000000000
0523 00000 00000 00000 00000 00000 00000 00000				

Figure 3.3.5.a

si:n/

0508 000...00 00...00 00...00 00...00 00...00 0515 000...00 000...00 000...00 000...00 0522 0.0...00 0.0...00 000...00 000...00 000...00 0.00000 0479 00...0 00...0 0...0 0507 0....00 000...00 00....00 00....00 00....00 00....00 0521 0.0...00 000...00 000...00 000...00 000...00 000...00 00...0 00...0 00...0 00...0 0...0 0...0 00.492 00...0 00...0 00...0 00...0 00...0 00...0 0...0 0...0 0...0 0520 000...00 000...00 000...00 000...00 000...00 0519 000...00 000...00 000...00 000...00 000...00 00...0 00...0 0....0 0...0 0...0 00...0 00...0 00...0 00...0 0...0 0.176 0.176 0.100 0.100 0.100 0.100 0.100 0518 000...00 000...00 000...00 000...00 000...00 000...00 00...0 00...0 0....0 0....0 0....0 0....0 0517 0.000...00 0000...00 000...00 000...00 000...00 0.475 00....0 0....0 0....0 0....0 0...0 0502 0....0 0....0 0....0 0....0 0....0

	1520 0000 00000 00000 00000 00000 00000	1527 000 0.000000 0.000000 0.000000 0000 0000 0000	1534 000000 000.0000 00.00000 00.00000 00.00000 00.00000 00.000000	1541 000000 0.000000 0.000000 0000 000 000 000	1548 000000 000000 000000 0000 0000 0000 0000 0000	
	1517 00000000000000000000000000000000000	1526 0.000000 0.000000 0.000000 0.000000 0.000000	1533 000000 0000000000000000000000000000	1540 000000 00.000000 0.000000 0.000000 0.000000	1547 00 000.0000 0.0000 00000 00000 00000 00000	
	1518 00000000000000000000000000000000000	1525 000.0000 000000 000000 000000 000000 000000 000000	1532 000000 0.0000000 0.0000000 0.000000 0.000000	1539 000000 0000000 00000000 00000000 000000	1546 00.000 000.0000 00.0.000 00.0.000 00.0.000 00.0.000 00.0.000 00.0.000 00.0.000	
	1517 000 0000 0000 0000 0000 0000	1524 00000 00000 00000 00000 00000 00000	1531 000000 0000000 000000000 0000000000	1538 000000 00.000000 00.000000 00.00000 00.000000	1545 00.000 000.0000 00.00.0000 00.000 00.000 00.000 00.000 00.000 00.000 00.000 00.000 00.000 00.000 00.000 0000	
	1516	1523 00000 00000 00000 00000 00000 00000	1530 000000 0.000000 0.000000 0.000000 0.000000	1537 000000 0.000000 0.000000 0.000000 0.000000	1544 000.000 000.0000 00.00.0000 0000 0000 0000 0000	
(EVO	 1515 0000 0000 0000 000000 000000000	1522 000000 000000 000000 00000 00000	1529 000000 0000000 000.0000 000.00000 000.00000 000.000000	1536 000000 0.000000 0000 0000 0000 0000 0000 0000	1543 000,000 000,0000 00,00000 00,00000 00,00000 00,00000 00,00000 00,00000 00,000000	
1607	1514 00000000000000000000000000000000000	1521 00000 00000 00000 00000 00000	1528 000.000 0.000000 000.0000 000.0000 000.000 000.000 000.000 000.000 000.000	1535 000000 00.00000 0000 0000 0000 0000	1542 000000 000,0000 00,00000 00,00000 00,00000 00,00000 00,00000 00,00000 00,00000 00,000000	

0....0 000....00 000....00 000....00 000...00 000...00 000...00 000...00 000...00 000...00 000...00 000...00

/si:n/

Figure 3.3.5.b

1.647	0001	TOME				
2601		0401	1840	184/	1848	1849
:						
0	0	0	0	0	0	0
00	00	00	00	00	00	00
00	00	00	00	00	00	00
00	00	000	00	00	00	00
1850	1851	1852	1853 -	1854	1855	1856
				n	·····	nnn
1857	1858	1859	1860	1861	1862	1863
						0
					0	00
0	0	0	0	0	0	00
00	00	00	00	00	00	00
		00	00	00	00	00
000	00	00	00	00	000	00
1864	1865	1866	1867	1868	1869	1870
0	000.000	000000	000000	000000	000000	000000
00	•	000000	000000	000000	000000	000000
0		0000	0000	0000	0000	0000
00		00	0000	0000	0000	0000
00		00	00	00	000	0000
00	00	00	00	00	00	00
00		00	00	00	00	00
00	o	0	0	•••••	•	0
1871	1872	1873	1874	1875	1876	1877
000000	000000	000000	0000	000	00	
0000	000000	000000	0000			2
0000	0000	0000	0000			
0000	0000	0000	0000			
000	000	0				
	0	0		-		
				•		

000...00 000...00 000...00 00...00 00...00 00...00 0....0 0....0 00....00 00....00 00....00 00....00 00....00 00....00 00....00 0....00 0....00 0....00 0....00 0....0 0....0 0...0 0...0 000...0 000...0 000...0 000...0 000...0 000...0 000...0 000...0 000...0 000...0 000...0 000...0 000...0 00....00 000....00 00....00 00....00 0....00 0....00 0....00 0....00 000...00 000...00 000...00 00...00 00...00 00...00 00....00 00....00 00....00 00....00 00....00 00....00 00...00 0....0 0....0 0....0 0...00 0...00 0...00 0...00 0...00 000...00 000...00 00....00 00....00 00....00 00....00 00....00 00....00 00....00 00....00 00...00 00...00 00...00 000...000 000...000 000...000 000...000 000...000 000...000 000...000 000...000 000...000 000...000 000...000 000...000 000...000 000...000 00...0 00...0 00...0 00...0 00...0 00...0 00...0 00...0 000...00 000...00 000...00 00....0 00...0 000...0 000...00 000...00 00....00 0....00 0....0 00...0 00...0 00...0 00...0 00...0 00...0 00...0 00...00 0....00 0....00 0....00 0....00

3.3.6.a

Figure

sa:d/

00
00
·····
6690
0
0
0
00
00
o
4020
0000-000
00
0000
00
00
00
0
0713
0000
0000.000
0000
0000
00
•

Figure 3.3.6.b

/sa:d/

0000 0000 0000 00 00	0000 0000 0000 000 000 00		0668 0000000000000000000000000000000000
0000 0000 00 00 00			0667 000.0000 000.0000 000.000 000.000 000.0000 000.0000 000.0000 000.0000 000000
	000.00 000.000000	00000 00000 00000 00000 00000 00000 00000 00000 00000 00000 00000 00000 00000 00000 00000 00000 00000	06666 00000000000000000000000000000000
		82% 0000 0000 0000 0000 0000 0000 0000 0000 0000 0000 0000 0000 0000 0000 0000 0000 0000	06655 000-000000
0000 0000 0000 00		0000 0000 0000 00 00	000-000 000-000 000-000 000-000 0000-000 0000-000 0000-000 0000-000 0000-000 0000-000 0000-000 0000-000 0000-000 0000-000 0000-000 000000
0000 0000 0000 00 00	000.00 00000 00000 000 00	0000 0000 0000 0000 0000 0000 0000 0000 0000	000-000 000-000 000-000 0000-0000 0000-000 00000-000 0000-000 0000-000 0000-000 00000-000 000000
	0648 000.00 00000 00.00 00		

sid/

Figure

0....00 0....00 0....00 0....00 0....00 0....00 0....00 0....00 0...00 0...00 0...00 0...00

000000 000...00 000...00 000...00 0....00 0....00 0....00

00...0 000...0 00....0 0....0 0....0 0...0

2112 0000000000000000000000000000000000	2119 00000000000000000000000000000000000	124	2133 00 00000 00000 00000 00000 00000 00000	₹::::::::	2147 00000 00000 00000 00000 00000 00000	2154 00 00000 00000 00000 00000 00000 00000
	2118 00000000000000000000000000000000000	N : : : : : : : :	2132 00 00000 00000 00000 00000 00000 00000 00000 00000	62	2146 2000 2000 2000 2000 2000 2000 2000 20	2153 000000000 0.000000000000000
	2117 00000000000000000000000000000000000	124	2131 000000000 0000000000000000000000000	2138	2145 000000000000000000000000000000000000	2152 000000 00000 00000 00000 00000
2109 00000 00000 00000 00000 00000	2116 00000 00000 00000 00000	123	2130 2000 2000 2000 2000 2000 2000 2000	1 1 1 1 1 1 1 1 1 1 1 1 1 1 1 1 1 1 1 1	2144 00000000000000000000000000000000000	2151 2151 2151 2151 2151 2151 2151 2151
2108 00000000000000000000000000000000000	2115 00000000000000000000000000000000000	8:::::::	2129 00000 00000 00000 00000 00000	2	2143 00000 00000 00000 00000 00000 00000 00000 00000 00000 00000	2150 0000 0000 0000 0000 0000 0000 0000
2107 000 000 000 000 00	2114 00 00000 00000 000 00	9:::::::	2128 000 00000 00000 00000 00		2142 00 00000 0000 0000 0000 000	2149 0000 0000 00 00 00
2106 000 000 000 000 00	2113 00 00000 0000 00	120	2127 00 00000 0000 0000 00	134	2141 000 000000 000000 00000 00000 00000 00000 00000	2148 0000000 0000000 0000000 0000000 000000

Figure 3.3.7.b

2161	000000	00000000	0000	0000	00	00	00	 2168	000000	00000000	0000	0000	00	00	00	 2175	0000	000000	0000	00	00	00	00	·····	0	
2160	000000	00000000	0000	0000	00	00	00	 2167	000000	00000000	0000	0000	00	00	00	 2174	000000	000000	0000	0000	00	00	00	0		
2159	000000	00000000	0000	0000	00	00	00	 2166	000000	00000000	0000	0000	00	00	00	 2173	000000	000000	0000	0000	00	00	00	0		
2158	000000	00000000	0000	0000	00	00	00	 2165	000000	00000000	0000	0000	00	00	00	 2172	000000	000000	0000	0000	00	00	00	0		
2157	000000	0000.000	0000	0000	00	00	00	 2164	000000	0000000	0000	0000	00	00	00	 1210	000000	000000	0000	0000	00	00	00	0		
2156	000000	000000	0000	0000	00	0	00	 2143			0000	0000		00	00	 0216		0000000	0000	0000	00	0	0	0		
3310	000.000	000000	0000	0000	0			 6716			0000					9776	100000		0000	00				0	-	

/sid/

	1759 0000000 0000000 00000 00000 00000 00000 00000	1766	1773 1773 1773 1773 1773 1773 1773 1773		
1751 000000 000000 000000 000000 0000000 0000	1758 0000000 00000 00000 00000 00000 00000 00000 00000 00000 00000 00000	1765	1772 00 00 1779	1786 0.00000 0.00000 0.00000 0.0000 0.0000 0.0000 0.0000 0.0000 0.0000 0.0000 0.0000 0.0000 0.0000 0.0000 0.0000 0.0000 0.0000 0.0000 0.0000 0.0000 0.000000	1773 0000000 0000000 00000000 00000000 00000
1750 000000 000000 0000000 0000000 0000000	1757 0000000 00000 00000 00000 00000 00000 00000 00000 00000 00000	1764 00000 00000 0000 0000 0000 0000	1771 00 00 1778 1778		
1749 0000000 00000 0000 000 000 000 000	1756 00000000 000000000000000000000000000	1763 000000 0000000 00000000 000000000 00000	1770 0000000000000000000000000000000000	1784 1784 1784 1784 1784 1784 1784 1784	
1748 000000 000000 000000 000000 000000 0000	1755 0000000 00000000 00000000 00000000 0000	1762 0000000 0000000 00000000 00000000 00000	1769 1769 00 00 00 00 1776		1730 0000000 00000000 00000000 00000000 0000
1747 00000.0 00 00 00 00	1754 0000000 00000000 00000000 00000000 0000		1768 00 00 00 00 00 00 00 00 00 00 00 00 00 00 00 0.000000	1742 1742 1742 1742 1742 1742 1742 1742	1789 00000000 00000000 000000000 000000000
1746 0000 0000 00 00 00 00 00 00		1760 0000000 0000000 00000 00000 00000 000 000 000	1774 1774	1781 1781	1788 0000000 00000000 000 00 00 00

1795	1796	1797	1798	1799	1800	1801
000000	000000	000000	000000	000000	000000	000000
00000000	00000000	00000000	00000000	00000000	00000000	00000000
00	00	00	00	00	00	000
00	00	00	00	00	00	00
00	00	00	00	00	00	00
00	00	00	00	00	00	00
0	0	0	à	0	0	0
1802	1803	1804	1805	1806	1807	1808
000000	000000	000000	000000	000000	000000	000000
00000000	00000000	00000000	00000000	00000000	00000000	000.0.00
00	000	D00	000	000	00	G00
00	00	00	00	00	00	00
00	00	00	00	00	00	00
00	00	00	00	00	00	00
0	0	0	0	00	00	00
1809	1810	1811	1812	1813	1814	1815
000000	0.0000	0.0.00	0			
000000	0000	00000	000	00		0
00	0	0	0	0	0	0
00	00	00	00	00	0	0
00	00	0		0	0	0
00	00	00	20	00	00	00
00	00	00	00	00	00	00

Figure 3.3.8.a

/tal/

5

1033	1034	1035	1036	1037	1038	1039	
			······				
0	······						
00	00	00	00	0	0		
0	•••••	0	0		0	0	
1040	1041	1042	1043	1044	1045	1046	
					0000000	00000000	
					0000.	0.000.0.	
						0	
			0		0	0	
	0	0	·····o		0	0	
1047	1040	1040	1050	1051	1052	1053	
5		- 9				0	
						0.00000	
	0		0	0			
			0	0	0	0	
1054	1055		-	1058	1059	1060	
0.0.			000	000	000	000	
00000000			00000000	00000000	00000000	00000000	
00000000			0.000000	0.00000	0.00000	0.00000	
					•		
					-		
					-		
1061	1062	1063	1064	1065	1066	1067	
000	000	0.0	0.0	0.00	00	8	
00000000		00000000	00000000	00000000	0000000	00000000	
0.000000		0.00000	0.000000	0.000000	0.000000	0.00000	
0			0	0		·····	
1068	1069		10/1	10/2	10/3	10/4	
00000000	00000000	00000000	00000000	000.000	000000	00000	
0.000000	0.000000		0.000000	0,000000	0.000	00	
0	0		0	0	0	0	
:							
:							
1075	1076		1078	1079	1080		
000000							
00							
0		÷.					

Figure 3.3.8.b

/tal/

		1009 000000 000.0000 000.0000 000.0000 000.0000 000000	
0987 0000 000000000000000000000000000000			$\begin{smallmatrix} 1022\\ 000000\\ 0.000000\\ 0.000000\\ 0.0000\\ 0.0000\\ 0.00$
60000000000000000000000000000000000000		1007 000000 0000000 00000000 00.0.000 00.0.000 1014 1014	
0985 000-000 000 000 000 000 000 000-0000 000-0000 000-0000 000-0000 000-0000 000-0000 000-0000			1020 0000000 0.0000 0.0000 0.0000 0.0000 0.0000 0.0000 0.0.0000 0.0.0000 0.0000 0.0000 0.0000 0.0000 0.0000 0.0000 0.0.00000 0.0.00000 0.0.000000
0484 00000 000 000 000 0000 0.0000 000.0000 000.0000 000.0000 000.0000 000.0000 000.0000 000.0000	0	1005 000000 000.0000 000.0000 000.0000 00.00000 00.000000	1019 000000 0.0.0.0000 0.0.0.000 0.0.00000 0.0.000000

						1001-000 0000 0000 0000 1071 1078
	490000 4900000 00000000					1071 1071 1071
						0 1071 0
	9900 0 0 0 0 0 0 0 0 0 0 0 0 0 0 0 0 0					1071 1071 1071 1071
						1071 1071 1078
						1071 0
				1069 00.000 00.000 00.000 00.000		1078 0
						1071 0 0 0 0
						00000
				0.00.00		0 0 0 0
	8000					0 0 10.78
	••••					0 0 0 1078
						0 0 0 1078
				0	•	0 0 1078
						0 1078
						1078
						1078
	1073	1074	1075	1076	1077	
	0	0	0	0	0	0
	0	0	0	0	0	0
	00	00	00	00	00	00
	0	00	00	00	00	00
				0	0	0
1075	1080	1081	1087	1081	1084	1006
· · · · · · · · · · · · · · · · · · ·			÷.			
1						
		Figure	re 3.	3.9.a		
		30				
		0	/sa:matla/	a/	04	

1022 000 00 00 00 1029 1029	1036	
 1021 0000000000000000000000000000000000	10 10 10 10 10	
1020 00000 00000 00000000	1034	
1019 0000000000000000000000000000000000	64 64	
	1032	
1017 000000 00000 0000 0000 1024 1024 1024 0000 0000 0000	1031	
1016 0000000000000000000000000000000000	1030	

1463 000000 000000 0000 0000 0000 0000 0000 0000 0000 0000 0000 00000 000000	1470 000000 000.0000 000 000 000 000	1477	0	1484		1491		
1462 0000000 000000000 000000000000000000	1469 000000000000000000000000000000000000	1476		1483		1490		
1461 000000 0000000 000000000 0000000000	1 1 1 1 1 1 1 1 1 1 1 1 1 1 1 1 1 1 1	1475		1482		1489		
1460 000000 000000 000000 000000 000000 0000	1467 000000 000.0000 000 000 000 000 000	1474		1481		1488		
1459 00000	1466 000.000 00000 000 000 000 000 000	1473		1480		1487		
1458 00000	1465 000000 000000 0000000000 00000000000	1472		1479		1486		
1457 0000.00 000.00 000.00 000.00 000.00 000000	1464 000000 000000 0000000000 0000000000	1471		1478	 	1485		

..... 1421 0....0 0....00 0....00 0....00 0....00 0....0 14280 1456 00...0 0....0 0....0 0....0 0....0 1435 1449 1413 000....00 000....00 000....00 000....00 000....00 000...00 000...00 000...00 000...00 1420 0...0 0...0 0....0 0...0 0...0 0...0 0..... 1441000 1427 1434 1448 1455000 1426 0....0 0....0 0....0 14000 1447 1433 1454 1428 0...0 0...0 0...0 0...0 0...0 0...0 0...0 0...0 0...0 0...0 0...0 1411 000...000 00...000 00...000 00...00 00...00 00...00 1418 0.000...00 0....00 0....00 0....00 0....00 1439 1446 1453 1432 .000 14 38 14 14 38 14 38 14 38 14 38 14 38 14 38 14 38 14 38 14 38 1445 1431 ***** 1452 1437 0..... .000 1430 1451 1409 1436 1443 1450 1429 1408

525

Figure 3.3.9.b

/sa:matla/

2051 00 000000 000000 000000 000000000	2058 000000000 0000000000000000000000000	2065 000 00000 00000 00000 00000 00000	2072 000 0000 0000 0000 0000 0000	2079 2011 2011 2011 2011 2011 2011 2011 201	2086 00000000000000000000000000000000000
2050 00000 00000 00000 00000 00000 00000 00000 00000	2057 0.00000 00000 00000 00000 00000	2064 000000 000000 000000 000000 000000 000000 000000 0000000 000000000	2071 00 0000 0000 0000 0000 0000	2078 2078 2000 2000 2000 2000 2000 2000	2085 2085 2085 2085 2085 2085 2085 2085
2049 00 00000 00000 0000 00000 00000 00000	2056 00000 00000 00000 0000 0000	2063 00 00000 00000 00000 00000 00000 00000 00000	2070 0000 0000000	2077 2000	2084 2000 2000 2000 2000 2000 2000 2000
2048 00 0000 0000	2055	2062 000 00000 00000 00000 00000 00000 00000	2069 000 0.000 0.000 0.000 0.000 0.000 0.000 0.000 0.000	2076 2076 00000000 00000000 00000000 000000000	2083 2083 2081 2081 2081 2081 2081 2081 2081 2081
2047 00 00000 0000 0000 0000 0000 0000	2054 00000 00000 00000 00000 00000	2061 000 000000000	2068 00 0.000 0.000 0.000 0.000 0.000 0.000 0.000 0.000 0.000 0.0.00 0.0.00 0.000000	2075 00000 00000 0000 0000 0000 0000	2082 2082 00000000000000000000000000000
2046 00 00000 0000 0000 0000 0000 0000	2053 00000 00000 00000 00000 00000 00000	2060 000 000000 000000000	2067 00 00000 00000 00000 00000 00000	2074 00 00000 00000 00000 00000 00000	2081 2081 000000000000000000000000000000
2045 00 00000 0000 0000 0000 0000 0000	2052 0 00000 00000 0000 0000 0000	2059 00 00000 00000 0000 0000 0000 0000	2066 00 0.000 0.000 0.000 0.000 0.000 0.000 0.000 0.000 0.000 0.0.00 0.0.00 0.000 0.000000	2073 00 00000 00000 00000 00000 00000	2080 0000000000000000000000000000000000

/d:isin/

Figure 3.3.10.a

000000 0000...00 000...00 000...00 000...00 000...00 000...00 000...00 000...00 000...00 00...00 00...00 00...00 00...00 00...00 00...00 00...00 0...0 000...00 000...00 000...00 000...00 000...00 000...00 00...00 000...00 000...00 000...00 000...00 000000 000.0.00 000...00 000...00 00....00 0....00 00....00 00...0 000...00 000...00 00...00 00...00 00...00 00...00 0...0 000...00 000...00 000...00 000...00 000000 000...00 00...00 00...00 0....00 0....00 0....00 00...0 00...0 00...0 00...0 00...0 00...0 00...0 000...00 000...00 000...00 00...00 00...00 00...00 00...00 00...00 000...00 00...00 0....00 0....00 0....00 0...0 000...00 000...00 000...00 000...00 000000 000...00 00....00 00....00 00....00 00....00 000000 000....00 000....00 00....00 00....00 00....00 00....00 00....00 00....00 00....00 00...0 000...0 000...0 000...0 000...0 000...0 000...0 000...0 000...0 000...0 0000...00 00...0 000...0 00...00 00...00 00...00 00...00 00...00 00...00 00...00 00...00 000000 000.0.00 000...00 000...00 000...00 000...00 000...00 000...00 0....0 000....0 0....0 0....0 0...0 000000 000...00 00....00 00....00 0....00 0....00 000000 000.0.00 000...00 000...00 000...00 000...00 000...00 000000 000...00 000...00 000...00 000...00 000...00 0...00 000...00 000...00 000...00 000...00 000...00 000...00 000...00 000...00 000...00 000...00 000...00 000...00 000...00 000...00 000...00 000...00 00...0 000...00 000...00 000...00 000...00 000...00 000000 000...00 00....00 00....00 0....00 0....00 0....00 00...0 000...00 000...00 00...00 00...00 00...00 00...00 00...00 000000 000...00 000...00 000...00 000...00 000...00 000...00 0...0 000...00 00...00 00...00 00...00 00...00 00...00 00...0 000...00 000...00

1225 0000 0000 0000 0000 0000 0000 0000	1232 0000 0000 0000 000000 000000000	1239 000000000000000000000000000000000000	1246 0000 0000 0000 000		1260 00000000000000000000000000000000000
1224 0000 000000 000000 000000 000000	1231 00000000000000000000000000000000000	1238 0000 0000 0000 0000 0000 0000 0000	1245 000000000000000000000000000000000000	1222 1222	
1223 0000 00000 00000 00000 00000	1230	1237 1237 0000 0000 0000 0000 0000 0000	1244 00000000000000000000000000000000000	1281 1281	1728 1728 1728
1222 0000 0000 0000 0000 0000 0000	1229	1236 0000 0000 0000 0000 0000 0000 0000 0000 0000 000 0000 0000	1243 00000 00000 00000 00000 00000 00000 00000 00000 00000 00000	1250	1287
1221 0000 0000 0000 0000 0000 0000	1228 0000 0000 0000 0000 0000 0000	1235 000000000000000000000000000000000000	1242 00000 00000 00000 00000 00000	1249 000000 0000000 000000000000000000000	1256
1220 0000000000000000000000000000000000	1227 00000 00000 00000 00000 00000 00000	1234 00000 000000 000000 000000 000000	1241 00000 000000000	1248 000000000000000000000000000000000000	1285 000000000000000000000000000000000000
1219 00000 00000 0000 0000 0000	1226 0000 0000 00000 00000 00000 00000	1233 00000000000000000000000000000000000	1240 000000 000000000	1247 000000000000000000000000000000000000	1254

/nisi:b/

Figure 3.3.10.b

000...00 00...00 00...00 0....0 000...00 000...00 000...00 000...00 000...00 000...00 000...000 000...00 000...00 000...00 000...00 000...00 000...00 000...00 000...00 000...00 000...00 000...00 000...00 ...0...00 0.000000 0000..00 0.....0 0.....0 000...000 000...000 000...000 000...000 000...000 000...000 000...000 000...000 000...000 000...000 000...00 000...00 000...00 000...00 000...00 00.....00 00.....00 00.....00 000...00 000...00 000...00 000...00 6 00.000000 00.000000 00....00 00....00 00....00 00....00 00....00 00....00 0000.000 000...000 000...000 000...00 000...00 0.000000 00.000000 00....00 00....00 0....00 0....00 0....00 000...000 000...000 000...000 000...00 000...00 000...00 000...00 000...00 000...00 000...00 000...00 0....0

1502	1509		152	151	10000 00000 00000	151 154 100 100 100 100 100 100 100 100 100 10
120100000000000000000000000000000000000	1508 0000000 0000000 0000000 00000000 000000	1515	1522	1529	1536	1543
		151 00000000000000000000000000000000000	N	1528	81 81 81 81 81 81 81 81 81 81 81 81 81 8	1542 00
1479	1506 000000			1527	1534	151 00000000000000000000000000000000000
1498		1512 0000.000 000.000 000.000 000.000 000.000 000.000 000.000 000.000 000.000 000.000 000.000 000.000 000.000 000.000 000.000 000 000.000 0000		1526		80000 64
1497 000 000 000	1504		§	1525	1533 00000000000000000000000000000000000	
1496 00 00 00 00	500000 51	1510 0000000000000000000000000000000000	1517	1524	E	1538 000000000000000000000000000000000000

Figure 3.3.11.a

							1460	:				00	0000		1467						000	1474	 000000	000			00	÷	1481	000000	0000	00	00			1488	000000	0			00	-	-	-				00		
1452						000	•	÷	÷	÷		÷	0000		Š.	•		٠	٠	• •		1477		÷	÷	: :	00	0	1480	000000	0000	00	00			1487	000000	00000		0	00			1494		• •	٠		• •	
1451	÷				0	-	1458					00	00								000	1472			-		00	•••••			0000	00	00			1486	000000	0000.000	00	00	00			49						-
4			÷	•		-	•	-	i							:	,	:	•	: :	•	1471			-		00		1478		0000	00	00			1485	000000	000,000	00	00	00			1492						-
1449	:				00		1456	-	ł				00		1460						0000	1470		:	÷		00	-	1477		; ;	00		: :		1484	000000	0000000	00	00	00			1491			0			-
1448	÷	: :	÷	: :	00	÷	1455				-	:	00		2	•		•	•	• •		1469	i		÷		00	-	1476			00	÷	: :	÷	1483	000000	00000000	00	00	00					io	ċ		io	:
1447		: :		: :	0	:	454	-			-	••••	000	1.11.1	1041						0000	1468					00	00	1475		00	00	0			1482	000000		00	00	00			1489	0000	0	0			

2698 000000000000000000000000000000000000	2705 2705 00000000 00000 000 000	2712 2712 00000	2719	728	2735 2735 000000000000000000000000000000000000	2740 2740 000
2697	2704 2000000 0000 0000 0000 0000 0000 0000	2411 2411	2718 000000000000000000000000000000000000	1	2732 00000000000000000000000000000000000	2739 2739 0000
2696 00 00 000 000	2703 00000000 00000 000 000	2710 00000000000000000000000000000000000	2717	2724	2731 2731 000	2738 2738 00
2695 0 000	2702 00000000 00000 000 000	2709 0000 000 00		2723	2730 2730 00	2737 2737 000
2694 000000000000000000000000000000000000	2701 2701 00000000 00000000 000000000 00000000	800000	2715	2722	2729	2736 2736 0000
2693 00 00 00 00 000	2700 00000 0000 0000 0000 0000 0000 0000	6 : E : : : : : : : : : : : : : : : : :	2714 2714	2721	2728	2735
2642 27242 27242 27242 27242 27242 2742 2742 2747 274 274	2699 00000000000000000000000000000000000	N :86 : : : : :	2113 2113 2113 2113 2113 2113 2113 2113	2720	2727 2727 00000000000000000000000000000	2734

/Xalle:na:/

Figure 3.3.11.b

000.0000 00000.000 0.....0 0.....0 0000.000 00.00... 2000..000 00000000 000..... 0....00 0....00 0....0 20000.000 00000000 00.0.0.1 00....00 000..000 00000000 000...00 00...01 0....00 0.....0 00....0 2661 20000000 00000000 000000000 000000000 2675 000..000 00000000 0000...00 00000000. 000000000 000000000 000000000 0000.000 00000000 ...00... 0000...00 000000000 0....0 0000...00 00000000 00....0 00....0 2652 · 00000000 00000000 00.....0 0.....0 2658 0....0 0....0 00....0 00....0 0000.000 0000000 2000...0U 00000000 0.....0 2657 0.....0 2000...00 00000000 ...00... 0000.000 00000000 00.00...

						1000
1681	7991	1683	1664	1685		1687
:	:	::::	:	:		
00	00	00	00	00		00
00	00	00	00	00		00
00	00	00	00	00		00
1688	1689	1690	1691	1692	1693	1694
						0
						00
8	8	8	8	8	8	80
1695	1696	1697	1698	1699	1700	1701
		-				
	0	0	000	00	0000	000
	00	÷	00			000
	0000	-	0000			0000
	00	:	00			00
	0000	į	0000			0000
	0000	-	0000		0000	0000
00		÷				·····
1702	1703	1704	1705	1706	1707	1708
		:		:	:	
		:		:	:	0
		00				0
		1			:	0
					•	
		:		:	:	
	•		0000	n	0000	
1709	1710	1711	1712	1713	1714	1715
					÷	
- 5	÷	0		0	÷	000,0000
:	÷				÷	00
	÷	00		00	÷	00
00	0					
:	÷				:	
:	i				÷	
:	:				3	
1716	1717	1718	1719	1720	1721	1722
				:	•	
0000.0000	0000.0000		000.0.000	:		
				÷ 1	: :	
				: :		
00	00	00	00	00	00	00
00	00		00			
0	0		0	:	÷	

/be:t ta:jir/

Figure 3.3.12.a

	1645 000 0.000 0.000 0.000 1652 1652 000 0.000 0.000 0.0.000		1673 000000 0000000 00000000 00000000 000000
1637 00 00 00 00	1644 00000000000000000000000000000000000		1672 000000 0000000 0000000 0000000 0000000
1636 00 00 00 000 000	1643 00000 00000 00000 00000 1650 00000 00000 00000 00000 00000 00000	1657 0000 0000 0000 00000 1664 00000.00 00000.00 00000.00 00000.00 00000.00 00000.00 00000.00 00000.00 00000.00 00000.00 00000.00 00000.00 00000.00 000000	1671 000000 00000 0000 0000 0000 0000 1678 1678 1678 1678
1635 00 00 000 00	000000000000	1656 0.000000 1663 1663 1663 0000000 0000000 0000000 0000000 000000	1670 000000 0000000 00000000 00000000 00000
1634 00 00 000 000	1641 0.000 0.000 0.000 0.000 1648 1648 0.0.00 0.0.00 0.0000 0.0000 0.0000 0.0000 0.000000	1655 0.000000 1662 1662 1662 0000000 0000000 00000000 00000000 00000	1669 0000000 0000000 00000000 00000000 00000
1633 00 00 00 00 00 00 00 00 00 00 00 00 00 00	1640 000000000 000000000 1647 1647 000000000000000000000000000000000000	1654 00 0.0.000 1661 1661 0.0000 000000 0000000 0000000 0000000 0000	1668 000000 000.0000 0000 0000 0000 1675 1675 000 000 000 000 000 000 000 000 000 000 000.0000 000000
	1633 000 000 000 000 1646 1646 000 000 0.000 0.000 0.000 0.000 0.000		1667 000000 0000000 00000000 00000000 000000

1863		1865	1866	1867	1868	1807
				•		
						00
					00	
			00	•	00	
			00	•	00	
			0		0	
1870	1871	1872	1873	1874	1875	1876
		;			÷	
		÷			÷	
		÷	00		÷	
	0 0	÷	0000		:	0000
:		÷	00		÷	
-		÷	0000		÷	
				0	0	0
		ŝ.				
1877		1879	1880	1881	1882	1863
		•			:	:::::
		•				
000		•			:	
		:				0000
		: :	0000	0000		0000
0			0	0	-	0
1884	188	1886	188			÷.
	:			•		•
	: 0		ic			00
						•
			0			•
0000		0000	00	:		:
000	00	00	0	:	:	•
0		0		:		•
191	1897	2581	1894	1895	1896	1897
	0				÷	
	0 000.0.	000.0	٠	00	÷	•
			•	÷	:	-
			•	-	-	•
			•	-		: :
			0	0		0
1898	1899	1900	1061	1902		1904
		3	:			
			:			
			00	0	00	00
	0		0	00		00
		201		0		0

/be:t &a:jir/

Figure 3.3.12.b

83	÷	÷	: :	:	-	 82	į			 	1834		÷	÷	1	÷	00		000000	000.0.00	00000	00	00	0	0701	000000	000.000		00		1855							1862				
1819		-			-	1826	i			 0	10			÷			00	~~~	000000	000.000	00000	00	00		1047	000000	000.000	0000	00	0	1854	:	; ;	: :		: :		12			:	
1818	•••••	-	: :		-	82	i			 0	1832	1		ł		-	00		000000	000.0.00	0000	00	00		1044	000000	00.0.00	0000		0	1853	-						1860				
1817		-			-	1824	÷			 	10			÷		-	00								-	000000	000.0.00	0000	00	 0	1852				•		: :	1859				
m			: :		-	1823	i			 00				:			00			ė	1		÷		1944	000000	000.0.00	0000	00	 	1851		: :	• •	00	: :		1858	-	:		:
1815		-	: :			1822	ł	•••••		 00	1829	:		-			00	0	0.0	ċ			1		7.601	000000	000.0.00	0000	00	0	1850	ğ			00			1857				:
1814			00	00		 1821	÷			 00	1828			÷			00	1	2:	1	: :		:		2001	000000	00.0.00	0000	00	 0	1845	8.	: :	• •		•	•	1856				-

				00000	00000	000::
						0000
				00	0	00
			2055 00 00000 0000 0000	0	0	
			000 000 000	2056	2057	2058
			0000 000 000	00	0	o
				00000	000000	00000
	2060		000			
	88888 5060 5060 5060 5060 5060 5060 5060				000	000
	2060		0000	0000	0000	0000
	2060 2060 0000 0000		000	00	0000	0000
050	2060 0000 000 000		•••••		•••••	0
			2062	2063	2064	2065
			0	0		0
	888		000000	000000	000000	000000
	88		00	000	000	000
	····					
	000					
			0000	0000		0000
	0		0	0		
2066	2067	2068	2069	2070	2071	2072
	0					
	0000		0000	00	00	000
	00		00	00	00	00
	00		0000	0000	0000	0000
	88		00		000	
	0	0	0	0	0	0
2073	2074	2075	2076	2077	2078	2079
						000000
				0	0000	00000
			0	0	0	0
	0		0	0	0	0
2080	2081	2082	2083	2084	2085	2086
0	000000		00	0		
	000		0000	00	00	00
		:	······	00	0	0

/bas isi:r/

Figure 3.3.13.a

2002 00 00 00	2009 2016 2016 2016 2016 2016 2016 2016 2016	2023 000000000 000000000000000000000000	2037 2011 2011 2014 2014 2014 2014 2014 2014
00000 00000 000000	2008 2015 2015 2015 2015 2015 2015 2015 2015	2022 0000 0000 0000 0000 2029 000000 00000 00000 00000 00000 000000000000	2036 000 000 00000 000000
	2007 00 00 00 2014 2014 00 00 00 00 00 00 00 00 00 00 00 00 00 0.000000	2021 000000000 000000000 00000000 00000000	2035 0000 00000
	2006 00.000 00.000 00.000 2013 2013 2013 00.0000 00.0000 00.0000 00.0000 00.0000 00.0000 00.0000 00.0000 00.0000 00.0000 00.0000 00.0000 00.000000	2020 0000.000 0000.000 0000.000 0000.000000	2034 000 000 000 000 000 2041 2041 2041 0000 00000 00000 00000000
	2005 00 00 00 2012 2012 2012 00 00 00 00 00 00 00 00 00 00 0.000000		2033 00000000 00000000 0000000 0000000 00000
	2004 00 00 00 2011 2011 2011 201	2018 00000000 00000000 00000000 000000000	2032 0000000000000000000000000000000000
1996 00 00 00 00	2003 0	2017 000 000 000 000 000.000000	2031 0000 0.000.00 0.000.00 0.000.00 0.000.00 000.000000

23380 00 00 00 00 00 00 00 00	2394	2401 2401 2401 2401 2401 2401 2401 2401	Q : : : : : : : : : : : : : : : : : : :	2415 000.0000 000 000 000 00	2422 0000000000000000000000000000000000
2379 000 0000 0000 0000 0000 00000 000000	2393	2400 2400 2400 2400 2400 2400 200 2400 200 2	2407 00 000 000 0000	2414 000.0000 0.0.000 0.0.000 0.0.000 0.0.000 0.0000 0.0000 0.0000 0.00000 0.00000 0.000000	2421 000 00 00 00
2378 20000 0000 0000 0000 00.000 00.0000 00.000000	392	234 000000000000000000000000000000000000	2406 00 0000 0000	2413 000.0000 000 00 000 000	2420 000 00 00
2377 0000 0000 0000 0000 0000 0000 0000 0000	885 · · · · · · · · · · · · · · · · · ·	2398 2398 000000000000000000000000000000000000	2405 00 00 0.00 0.00 0.00 0.00 0.0.0 0.0.0 0.0.0 0.0.0 0.000000	2412 000.0000 0000 000 000	2419 0000 00 00 00
2376 000 0000 0000 0000 0000 0000 0000	£8 · · · · · · · · · · · · · · · · · · ·	2397 2397 2397 2000 000 000 000 000 000 000 000 000 0	2404 0000000000000000000000000000000000	2411 000000 000 0000 0000 0000	2418 00000 00 00 00
2375 0000 0000 0000 0000 0000 0000 0000 0000 0000 0000 00000000	382	2336 2336 2336 0000000000000000000000000	2403 000 000 000 000 000 000 000 000 000	2410 0000 0000 0000 0000 0000	2417 00000 00 00 00
2374 00000 00000 0000 0000 0000 0000 0000	2381 000000000000000000000000000000000000	2395 2395 2000 000 000 000 000 000 000 000 000 0	2402 000 00000 00000 00000 00000 000 00000 0000	2409 0000 0000	2416 000000 00 00 00 00

/bas isi:r/

Figure 3.3.13.b

M M	2345 2345 000000000000000000000000000000000000	2352 000.000 0000 0000 000000	2366 237 237 237 237 237 237 237 237 237 237
R : : : : : : : : R	2344 23344 23344 23344 23344	232 000.0000 000000	2365 00000
8 : : : : : : : : 8	2343 2343 000000000000000000000000000000	2356 000000000000000000000000000000000000	2364 00000 00000 00000 00000 00000 00000000
F) F)	0000000 3 4 7 3	2335 2335 2335 2335 2335 2335 2335 2335	2363 000000 000000000
8:::::::	5 5 5 5 5 5 5 5 5 5 5 5 5 5 5 5 5 5 5	2348 000000000000000000000000000000000000	2362 000000 000000 000000 000000 000000 000000 000000 000000 000000 000000 000000 000000 000000 000000 000000 000000 000000 000000 000000000
2333 2335 2333 2333	3:::::::: 第::::::::	2347 0000 0000 0000 000.0000 000.0000 000.0000 000.0000 000.0000 000.0000 000.0000 000.0000 000.0000 000.000000	2361 0000 00000 00000 00000 00000 00000 00000 00000 00000 00000 00000 00000 00000 00000
2325 00 00 00 00 2332 2332) · · · · · · · · · /) · · · · · · · · ·	2346 00 00 00 00 0.0000 0.000 0.0000 0.0000 0.0000 0.0000 0.0000 0.0000 0.0000 0.0000 0.0000 0.0.000 0.0.000 0.0.000 0.0000 0.0000 0.000 0.0000 0.000 0.0000 0.0000 0.0000 0.0000 0.0000 0.0000 0.0000 0.0000 0.0000 0.0000 0.0000 0.0000 0.0000 0.0000 0.00000 0.000000	2360 0000 00000 00000 00000 00000 00000 00000 00000 00000 00000 00000 00000 00000 00000 00000 00000

2212 000 000 000 000 000 000	2219 00 00 00 00 00 00 00 0.0 0 0.000000	2226 0000 0000 0000 0000 0000 0000 0000 0000 00000 00000 00000 00000 00000 00000 00000 00000 00000 00000 00000 00000 00000 00000 00000 00000 00000000	20000000 882 0000000	2240 00 00 00 00 00 00	2247 00 00 00 00 00
2211 0000 0000 0000 0000 0000 0000 00000 00000 00000 00000 00000 00000000	2218 2218 2218 2218 2218 2218 2218 2218	00000000000000000000000000000000000000	0000000 33 30 30 30 30 30 30 30 30 30 30	2234 2234 000000000000000000000000000000	2246 00 00 00 00 00 00 0.000 0.000000
2210 0000 0000 0000 0000 0000 0000 0000 0000 0000 00000 00000 00000 00000000	2217 00 00 00 00 00	2224 000 000 00 00 00 00 00 00	2331 2331	80000000 7338 7338 7338 7338 7338 7338 7	2245 000 000 000 000 000 0000000
2209 000 000 000 000 000 000	2216 00 00 00 00 00	2223 0000 0000 0000 0000 0000 0000 0000 0000 0000 0000	2330 000 000 000 000 000 000 000 000 000 000 000 000 000 000 000 000 000 0000000	80000000 80000000000000000000000000000	2244 00 0.00 0.000 0.000
2208 00 00 00	2315 000000000000000000000000000000000000	2222 0000 0000 0000 0000 0000 00000000	2229 0000000000000000000000000000000000	22236 22376 2000000000000000000000000000000000000	N243 000000000000000000000000000000000000
2207 0000 0000 0000 0000 0000 0000 0000 00000000	2214 00000000000000000000000000000000000	2221 000 00 00 00 00 00	2328 0.00000000000000000000000000000000000	0000000 88 000000000000000000000000000	2242 00 00 00 000 0000
2206 0000 0000 0000 0000 0000 00000000	2213 0000 0000 0000 0000 0000 0000 0000 0000 0000 0000 00000000	00 00 00 00 00	2227 00 00 00 00 00 00 00	2000000 44 00000000	2241 000 000 000 000 000 000

Figure 3.3.14.a

2163							2170				 00	00					-	00		4817		: :	÷	00	1		2191	000.0.00	0.0.000	0000	0000	00		2198	000000	00		00	00	0	202			÷		00	÷
16	÷				-		2169		-	:		•	2176	:	 ł			00		7180	: 5	•	•	000		:		-				000	•	2197	:	00	:		00	:	204	n				00	
2161	•••••			0	00		2168				 00	00	2175				1	00		7187		000.	0000	00	00	00	2189		0.0.0000	0000	0000	00		2196	0.0	÷	•		00	÷	8			:		00	ł
2160							2167	-	÷	:		•	2174	÷	 -		-	00		A	÷	: :	÷		1	:	2188		88	÷	: :	000	:	2195	000.000	00		000	00	0	02	:	: :	:	: :	00	:
E)			1				166			-		•••••	2173	÷	 ÷		-	00	-	2180	÷			0		ł	2187		0.0.0000	0000	0000	000	m	2194	000.0.00	÷				:	_ {	3	8	:		00	•
215à	•	:	: :			00	2165		•••••				2172					00	1	5/17				00			2186		00	0000	0000	000	B	2193	000.0000	0000	0000	0000	00	0	2200		00	000		00	
2157							2164					0	2171		 	0	00	00		NK -	:	: :			: :		2185		0000	0000	0000	00	·····	2192	000.0000	0.0000	0000	0000	000	0	2199		00	000		00	·····

	i	ñ
٠	•	-
	2	þ
	7	H
	à	DII
1	5	2

i.

Figure 3.3.14.b

		00000 0000 0000		00 00 00	00 00 00	00 00 00	00	0·····0	2699 2700 2701 2702		0000 000 000	000 000 000	00 00 00	00 00 00	00 00 00	00 00 00	0 0 0 0	2706 2707 2708 2709	 00 00 00	00 00 00	00 00 00	00 00 00	00 00 00	00 00 00	
			00				00		2698	0	0000	00	00	00	00	00	0	2705	 00	00	00	00	00	00	•
					00				2697	00		00						2704						00	
4997	00	000000	00	00	00	00	00	0	2696	00	0000	00	00	00	00	00	0	2703	 00	00	00	00	00	00	c

0....0 0....00 0...000 0....00 000000 0.0..000 00....000 00....00 0....00 0....00 0....00 00..... 0....0 0000...00 0....00 0....00 0....00 26552 26552 26552 000.000 001.0000 01.01.000 01.01.000 01.01.000 01.01.000 01.01.000 0....0 0....00 0....00 0....00 0....00 0....00 0....00 26651 26651 0....00 0....00 0....00 0....00 0....00 0....00 0....00 000000 0000.0000 000...000 000...00 000...00 000...00 000...00 000...00 000000 0.0..000 00....00 00....00 0....00 0....00 0....0 000...00 0....00 0....00 00....0 0....0 000000 000.0000 0.0...000 00....000 00....00 00....00 00....00 00....00 0....0 0.000...00 0....00 0....00 0....00 0....00 000000 000.0000 00....000 00....00 00....00 00....00 00....00 0....0 0000...00 0....00 0....00 0....00 0....00 000000 000.0000 0.0.0.000 000.0000 000.0000 000.0000 000.0000 000.0000 000.0000 000.0000 000.0000 0....00 0....00 0....00 0....00 0....00 0....00 00....0 2648 2648 2655 0...0 0.000..00 0...00 0...00 0...00 0...00 0...0 0....00 0....00 0....00 0....00 0....00 0....00 000000 0.0...000 0.0...000 0.0...00 0.0...00 0.0...00 0.0...00 0.0...00

The following is the word list investigated in the aerometric experiment:

	'increased'
/za:d/	'he has pierced'
/Xa:z/	'he has caught'
/za:X/	to get rotten
/Xa:s/	
/Xa:&/	private
/Xa:1/	'uncle'
/Xa:r/	it has leaked
/da:s/	'to tread'
/sa:d/	'to prevail'
/ba:b/	door
/ba:t/	'to sleep'
/ta:b/	'to repent'
/ba:g/	'to steal'
/ba:d/	'he has distributed'
/ba:g/	'on fire'
/da:m/	'to last'
/ta:m/	'complete'
/ma:d/	'he has stretched'
/ma:t/	'to die'
/za:m/	'turn'
/ma:z/	'absorbing'
/sa:m/	'poisonous'
/ma:s/	'touching'
/ma:n/	'showing his favour'
/dma:n/	'addiction'
/gfa: S/	'spoons'
/fa: [/	'subsiding'
/bza:r/	'spices'
/za:r/	'to visit'
/nha:s/	'copper'
/ħa:s/	'to stir'
/ba:ga/	'he stole it'
	'he stole him'
/ba:ga:/ /ba:gakum/	'he stole you'
	'he has stolen you'
/ba:ga:kum/ /Xa:zba:z/	'a kind of disease'
/suffa:t/	'scales (of fish)'
	'rosary'
/misba:ħ/	'it can be sold'
/jinba:9/	'blessing'
/baraka:t/	'he has thrown'
/ka:t/	it can be trodden on'
/tinda:s/	'they are pushing you'
/da:zi:nkum/	they are distributing
/ba:ddi:n/	they are distributing
/ba:tti:n/	they are piercing
/Xa:ssi:n/	they give special concern
/da: % mi:n/	they collide with
/sa:m % i:n/	'they hear'

/msa:mħi:n/	'they forgive'
/sa:hri:nhum/	'they bewitch them'
/fa:∫∫i:n/	'they subside'
/da:ssi:nhum/	'they insert them'
/fa:tti:na/	'they break it up'
/fa:t/	'he has crumbled'
	'he has seen it'
/ča:fa:/	'he has called him'
/samma:/	
/dazza:/	he has pushed it
/la/	for him
/kaħ/	to cough
/ħak/	'to scratch'
/Xal/	to leave
/Xał/	vinegar
/gi s /	cut!
/gi%/	'pierce!'
/sik/	close!
/%ik/	cramp!
/trig/	'hit!'
/git/	throw!
/kiħ/	cough!
/hik/	<pre>scratch!</pre>
/Sid/	count!
/diz/	push!
/dis/	insert!
/dist/	I trod on
/sid/	block up!
/tsid/	you block up
/zif/	wed!
/Xiz/	'pierce!'
/bid/	distribute!
/kid/	'work hard!'
/kit/	throw!
/miſ/	wipe!
/mid/	stretch!
/mitt/	'I died'
/\$im/	<pre>`smell!`</pre>
/dim/	'swallow!'
/tim/	complete!
/min/	'who'
/dil/	find the way!
/dir/	'flow copiously!'
/bin/	son of
/bint/	'girl'
/sim/	poison!
/simt/	'I inquired about the value'
/tsim/	she poisons
/čif/	'hem!'
/t∫if/	she traces
/Sif/	'trace!'
/cift/	I saw
/simač/	'fish'
/simačkum/	your fish
/disam/	'grease'

/maktibi/	'library'
/gi ss a/	'cut it!'
/githum/	'throw them!'
/kiħli/	'kohl in the eyes'
/kfhil/	'kohl'
/kiħlathum/	'their kohl'
/si§ra/	its price
/tisis/	'nine'
/hab/	'to love'
/Sag/	'to throw'
/gas/	'something bad'
/bat/	'ducks'
/tab/	<pre>`to jump`</pre>
/eab/	'to pour'
/bas/	'bus'
/sab/	'to curse'
/bas/	'enough'
/bad/	'to distribute'
/bag/	'to go on fire'
/dak/	'to make flat'
/kad/	'to work hard'
/dag/	'to hit'
/das/	'to insert'
/daz/	to push
/Xas/	'lettuce'
/Xaz/	'to pierce'
/Xas/	'to distinguish'
/Xar/	'to leak'
/dam/	'blood'
/sam/	'to poison'
/mad/	'to stretch'
/mas/	'to touch'
/man/	'a weight of 2 "rotl"s'
/gad/	the size of
/sabt/	'Saturday'
/Xałt/	'mixing'
/fam/	'to smell'
/fams/	'sun'
/nmad/	'it stretched'
/ftad/	'it became strong'
/sabbab/	'he caused'
/sababkum/	'your cause'
/sabab/	'cause'
/mar/	'to pass by'
/mara/	'woman'
/marag/	'curry'
/qafmara/	'joking'
/qajmaratkum/	your joking
/sabba/	'he cursed him'
/kaħħal/	'to paint with kohl'
/dassam/	'to support'
/battat/	'he made holes'
/ga%%a%/	'he made small holes'
/baddad/	'he distributed'

/dazzak/	'he pushed you'
/sikat/	'he became silent'
/tinassam/	'he breathed'
/qimaz/	'he winked'
/ma:na§/	'he has objected'
/sa:maħ/	'he has forgiven'
/naffaf/	'he dried'
/SammaX/	'to scratch'
/gatta/	'he threw it away'
/gat/	'to throw away'
/kahha/	'coughing'
/ħatta/	even though
/hazza/	'he incised it'
/la:/	í noí
/Xalla:/	'he left it'
/ba: \$/	<pre>`to sell'</pre>
/9a:b/	'to blame'
/ʃusa:s/	'beams'
/ha:b/	'he is loving'
/ha:b/	it is blowing
/ba:ħ/	'to reveal'
/muħa:ħ/	yoke
/ba:t/	he has made a hole
/ta:b/	to recover
/matta:t/	rubber
/ba:s/	'bus'
/sa:b/	'he has poured' 'bullets'
/risa:s/ /da:z/	
/simsim/	´he has pushed´ ´sesame´
/dizhum/	'push them!'
/sidda/	'block it!'
/dissa/	'insert it!'
/∫ikka/	'impale it!'
/fik/	'impale!'
/rizna:mi/	'calender'
/riz/	'prepare'
/d3ida:mkum/	'in front of you'
/mitha:w∫i:n/	'they have guarelled'
/mis/	'touch!'
/misma:rkum/	'your nail'
/daffi/	'cloak'
/maddi/	ímatí
/madrisi/	'school'
/ziba:ra/	'name of a town in Qatar'
/ʃa:k/	'he has doubted'
/ha:k/	'he has scratched'
/sa:k/	'he has closed'
/ʃa:1/	'he has lifted'
/ħa:1/	condition
/ba:1/	'to urinate'
/ča:/	'tea'
/ma:/	(negation particle)
/ʃa:/	sheep

/∫arika:t/	'companies'
/ſubba:k/	window'
/ka:tta/	'he has thrown it'
/sa:kka/	'he has closed it'
/Sa:ggi:n/	'they have torn'
/sa:bbi:n/	they have cursed
/fa:kki:n/	they have doubted
/∫aðði:n/	'they are abnormal'
/ma:X i:n/	they are taking
/ha:tti:na/	'they have scrape it off'
/la:Thi:n/	'they have insisted'
/ħa:rmi:na/	'they are depriving him'
/ha:li:na/	they have solved it
/qasa:s/	'punishment'
/qara:r/	'decision'
/dala:1/	'pampering'
/*#al:1/	'straying'
/lak/	for you
/hitta/	'scrape it off!'
/litta/	'pound it!'
/sirrik/	
	'your secret' 'bundle'
/sirra/	
/tilla/	pull it!
/dilla/	find it!
/fi:/	in
/fi:kum/	'in you'
/ħibbi:/	'love him!'
/si:d/	'festival'
/bgi:d/	'far away'
/bi:\$/	'sell!'
/ri:ħ/	'wind'
/%i:f/	'add!'
/fi:%/	'overflow!'
/ti:n/	'figs'
/ti:n/	'clay'
/di:n/	'religion'
/ri:\$/	'feathers'
/ʃi:r/ .	'get caught!'
/ji:1/	'lift!'
/bi:b/	
	'drum'
/%i:b/	wolf
/Gazi:z/	'dear'
/Gazi:zkum/	your dear
/Xasi:s/	despicable
/di:k/	´cock´
/na:di:k/	your club
/na:di:kum/	your club' (pl.)
/ti:k/	'teak'
/2aħa:ti:k/	'I worry about you'
/fi:ra:nkum/	'your mice'
/di:da:nkum/	your worms
/mi:da:skum/	'your slippers'
/bi:ba:nkum/	your doors
/d3i:ra:n/	'neighbours'
1.01.10.10	nergibours

/ki:ra:n/ /miza:n/ /si:ba:n/ /Sazi:za:n/ /si:t/ /fi:k/ /di:m/ /si:m/ /mi:m/ /ni:1/ /li:n/ /tli:n/ /Xi:s/ /tXi:s/ /ri: hkum/ /bi:Shum/ /{iri: thum/ /nafi:*/ /di:nkum/ /habi:bhum/ /ni:ra:n/ /%ab/ /%a:g/ /tib/ /%il/ /%il/ /sik/ /%i:g/ /si:n/ /si:n/ Mabji/ /safra/ /taffa/ /lassa:g/ /muta:r/ /muta:rkum/ /min%a:r/ /ta:las/ Ma:ga/ /sa:raX/ /tibkum/ /sikka/ /%iffa/ /ra:%i:na/ /Xa%/ /ma%/ /ba:3/ /ma: =/ /Xa:%/ /Xa:+/ /XiX/ /Xit/ /Xis/

/bi:**/

'coils' 'scale' 'nits' 'a nick name' 'seat' 'in you' 'last' 'string' 'name of the letter "m"' 'indigo' 'soften!' 'she softens' 'be rotten!' 'she gets rotten' 'your wind'
'sell them!' 'their tape' 'active' 'your religion' 'their lover' 'fires' 'lizard' 'to tighten' 'medicine' 'shade' 'humiliation' `close!` 'tightness' 'china' 'name of the letter "s"' 'female gazelle'
'yellow' (fem.) 'switch it off!' 'adherence' 'airport' 'your airport' 'binoculars' 'to look' 'he tasted it' 'he screamed' 'your medicine' 'close it!' 'river bank' 'they bruised him' 'to shake' 'to rinse' 'to lay eggs' 'he has pulled' 'he has gone through' 'he has inscribed' 'shake!' 'inscribe!' 'give special attention! 'white' (pl.)

/Xałłat/ /Xassas/ /hattar/ /Xa%%a:%/ /Xitta/ /gista/ /Xissa/ /jiri:t/ /qami:s/ /mari:%/ /qami:skum/ /mari:%kum/ /lan/ /maħ/ /ta:ħ/ /fa:ħ/ 13a: 4/ /ta:s/ /Sa: [/ /niħ/ /liħ/ /ti:s/ /ti:1/ 'trip' /riħli/ /tigmi/ /nigmi/ /muri:ħ/ /masi:ħ/ /zim/ /damkum/ /wazinkum/ /mankum/ /hama:m/ /hamma:m/ /fimma/ /minkum/ /zimma/ /simma/ /Sari: {/ /ni i:f/ /Xari:f/ /marri:X/ /maz/ /faz/ /Xa%/ /fa*/ 1Saxy /fa:z/ 'gas' /ga:z/ /ʃa:%/ /Xiz/ /sit/ /Xazzak/ 'he pierced you' /dazza:kum/ 'he pushed you'

'he mixed' 'he gave special concern' 'he prepared' shaker 'plan' 'pierce it!' 'give him special regard!' 'tape' 'shirt' 'patient' 'your shirt' 'your patient' 'to insist' 'to erase 'to fall' 'to boil' 'to get lost' 'to obey' 'to be widespread' 'nudge!' 'insist!' obey! 'fall!' 'you become blind' 'wealth' 'comfortable' 'Christ' 'gather!' 'your blood' 'your weight' 'your 2 "rotl"s' 'pigeons' 'bathroom' 'smell it!' from you 'gather it!' 'poison him!' 'arbour' 'clean' 'autumn' 'Mercury' 'to absorb' 'to jump up' 'to take' 'strong' 'to deviate' 'to win' 'deviant' 'pierce!' 'deviate!'

/mumta:z/	'excellent'
/Xabba:z/	'baker'
/baXXa:X/	'spray'
/minga: {/	a pair of tongs'
/jinča:f/	it can be seen
/rassa:s/	'machine gun'
/ziffa/	'get him married'
/miffa/	wipe it!
/niXXij/	'chickpeas'
/iXizkum/	'he pierces you'
/faX/	'trap'
/zaX/	'to hold'
/Xa S/	'to hide'
$/ba\theta/$	'to broadcast'
/ħaθ/	'to urge'
/Xaf/	'to be light'
/raf/	'shelf'
/zaf/	'to be married off to'
/fa:X/	'he is deeply asleep'
/Xa:f/	'to be frightened'
/la:0/	'to remain'
/la:f/	'he has gone round'
/fa:ħ/	'to boil'
/dif/	'enter!'
/ki \$/	'recoil!'
/fi \$/	'subside!'
/Xif/	'hide!'
/li:f/	'fiber'
/sib/	'curse!'
//ib/	'grow!'
/æigga/	'hit him'
/%aba:b/	'fog'
/sima:d/	'fertilizer'
/jinta:g/	'tolerable'
/Gaša:b/	'suffering'
/hisa:b/	'accountancy'
/Sadda:d/	'meter'
/misa:d/	'message'
/sibba/	'curse him!'
/kidda/	'exploit him!'
/tigga/	'hit him!'
/midda/	'stretch it!'
/hibba/	'love him!'
/bi:bhum/	their drum
/%i:bhum/	'their wolf'
/hadi:dhum/	'their iron'
/sidi:g/	'freind'
/kat/	'to throw'
/fat/	'to crumble'
/bag/	'to be on fire'
/makka/	'Mecca'
/maktab/	'office'
/fattan/	'to denounce'
/bitru:ħ/	'you will go'
,	YOU WIII GO

/ma:Xi%/	'he has taken'
/gissi:hum/	'cut them!'
/gitti:hum/	'throw them!'
/gi%%i:hum/	'pierce them!'
/čilla:b/	'hook'
/sa:bir/	'he is patient'
/msa:fir/	'traveller'
/či:t/	'Indian dress material'
/la%i:%/	'delicious'
/niXi:1/	'palm trees'
/Xali:1/	'bosom friend'
/misa:mi:r/	'nails'
/gasa:fi:r/	'birds'
/di:ma/	'let it last!'
/fi:la/	'lift it!'
/Xiffi:/	<pre>`hide it!´ (fem.)</pre>
/hitti:/	<pre>`put it!` (fem.)</pre>
/ba:s/	'to kiss'
/ba: ∫ /	'smiling'
/ba:X/	<pre>`spraying`</pre>
/ba:ħ/	'to reveal'
/ħasan/	´nice´
/ħassan/	'to shave'
/naSam/	yes
/naffam/	'to grind'
/sa:ma:/	'he inquired about its value'
/samma:/	'he poisoned him'
/∫iga/	´misery´
/∫igga/	'tear it!'
/basar/	´eye sight´
/ba ss ar/	<pre>`to predict'</pre>
/bada:li/	instead of him
/badda:li/	<pre>`telephone exchange`</pre>
/siħar/	'to bewitch'
/siħħar/	<i>witches</i>

APPENDIX G

The following is a list of the words investigated in the spectrographic experiment:

/hib/	'love!'
/tib/	'medicine'
/dig/	'hit!'
/tig/	'hit!'
/sid/	<pre>`block!`</pre>
/sid/	'turn away!'
/hit/	<pre>`scrape off!'</pre>
/hit/	'put down'
/ris/	'origin'
/ris/	compress!
/%il/	'humiliation'
/%il/	'shade'
/bi:b/	'drum'
/bi: /	'sell!'
/ti:n/	'figs'
/±i:n/	'clay'
/si:n/	
	name of the letter "s"
/si:n/	'china'
/2:12/	<pre>`broadcast!'</pre>
/%i:s/	<pre>'get lost!'</pre>
/bi:%/	<pre>`lay eggs!'</pre>
/si:b/	'hit!'
/ti:b/	'recover!'
/be:b/	'pipe'
/be: \$/	'selling'
/Se:p/	shame
/be:*/	eggs
/%/e:f/	'guest'
/te:s/	'billy goat'
/te:∫/	'recklessness'
/se:f/	'sword'
/se:f/	'summer'
/hab/	'to love'
/tab/	'to jump'
/bat/	
	'to make a hole'
/tal/	'to pull'
/tal/	to look through
/hat/	'to scrape off'
/ħaŧ/	'to put'
/sab/	'to curse'
/sab/	'to pour'
/bas/	'enough'
/bas/	'bus'
/salb/	'to rob'
/salb/	'hard'
/%al/	to humiliate
/% al/	'to go astray'
/Xa 🏏	'to take'
/Xa*8/	to shake'
24	

/%am/	'to criticise'
/%am/	'to hug'
/kalb/	'dog'
/gałb/	'heart'
/ba:b/	'door'
/ħa:b/	'he has loved'
/sa:b/	'to blame'
/ba:ħ/	<pre>`to disclose'</pre>
/ba:\$/	'to sell'
/ta:b/	'to repent'
/#a:b/	'to recover'
/ba:t/	'to sleep'
/ba:	'he has made a hole'
/sa:b/	'he has poured'
/ba:s/	'bus'
/sa:d/	<pre>`prevailed`</pre>
/sa:d/	'name of the letter "s"'
/Xa:s/	'it became rotten'
/Xa:&/	'especial'
/%a:r/	'he has scattered'
/%a:r/	'harmful'
/ba:*{/	'to lay eggs'
/hub/	'love'
/dub/	'fat'
/tub/	'jump!'
/but/	'make a hole!'
/ s ub/	'pour!'
/so:m/	'asking about the price'
/so:m/	'fasting'
/fo:t/	'kicking'
150:21	electric shock
/eo:b/	'direction'
/bu:ħ/	'reveal!'
/tu:b/	'repent!'
/æu:b/	<pre>`bricks (Egyptian)`</pre>
/su:m/	'ask about the price!'
/su:m/	'fast!'
/mu:s/	'razor'
/mu:~s/	'rinse!'
/%u:g/	'taste!'
/Mu:g/	'taste!'
/bi:fi:d/	'he will be useful'
/bi:fi:%/	it will overflow
/ma:jfi:d/	'he will not be useful'
/ma:jfi:%/	'it will not overflow'
/ma:fa:d/	it did not help
/ma:fa:*/	it did not overflow
/niji:d/	anthem
/ni[i:#/	energetic
/Xami:s/	Thursday
/qami:s/	'shirt'
/maħdu:d/	'limited'
/maħðu:ð/	lucky
/maç%u:%/	'bitten'

journey /safra/ yellow /safra/ 'he asked about its price' /sa:ma/ 'he fasted it' (for the period of Ramadan) /sa:ma/ 'ask about the price for him!' /su:mla/ 'fast for him!' /su:mla/ 'she asked about the price for him' /sa:matla/ 'she fasted for him' /sa:matla/ 'poison' /samma:m/ 'valve' /samma:m/ 'foretokens' /tiba: ji:r/ 'chalk' /tiba: Si:r/ 'he will broadcast' /bi:%i:\$/ 'he will get lost' /bi:%i:\$/ 'he will ask about the price' /bi:su:m/ 'he will fast' /bi:su:m/ they are touching /ma:ssi:n/ they are sucking /ma:ssi:n/ 'a relative by marriage' /nisi:b/ /nisi:b/ 'share' 'l left it' /Xalle:ta/ 'I emptied it' /Xaffe:ta/ 'we left it' /Xalle:na:/ 'we emptied it' /Xatte:na:/ 'empty' /Xa:lij/ /Xa: tij/ 'my uncle' 'she will ask about the price for him' /bitsu:mla/ 'she will fast for him' /bitsu:mla/ 'a rich man's house' /be:t ta:jir/ 'a flying house' /be:t &a:jir/ 'he trod on the sowrd' /da:s ise:f/ 'he trod on the summer' /da:s ise:f/ 'if he just goes' 'if it just happens' /bas isi:r/ /bas isi:r/ 'it will benefit the water' /bi:fi:d ilma:j/ 'the water will overflow' /bi:fi:% ilma:j/ 'one decay' /su:s wa:hid/ 'one chick' /su:s wa:hid/ 'Amina's lettuce' /Xas ami:ni/ 'it concerned Amina' /Xas ami:ni/ 'he scraped off his name on' /hat ismi/ /hat ismi/ 'he put his name'

REFERENCES

- Abercrombie, D. (1967) <u>Elements of General Phonetics</u> Edinburgh University Press
- Abramson, A.S. (1962) <u>The Vowels and Tones of Standard Thai:</u> <u>Acoustical Measurements and Experiments</u> Publication 20 of the Indiana University Research Center in Anthropology, Folklore and Linguistics: Bloomington, Indiana
- Absi, S.A. (1966) Length in Arabic: Acoustic Study M.A. Thesis, Indiana University
- Ahmed, A.A. (1979) A phonetic Study of Men's and Women's Speech, with Reference to Cairene Arabic M.Phil. Thesis, University of Leeds
- Ahmed, M.S. (1984) An Experimental Investigation of "emphasis" in Sudanese Colloquial Arabic Ph.D. Thesis, University of Reading
- Aima, F. (1918) Phonetik und lautlehre des inarilappischen <u>Memoires de la Societe Finno-Urgrienne</u>, 42: 1-118 Helsinki
- Al-Ani, S.H. (1970) <u>Arabic Phonology: An Acoustical</u> <u>and Physiological Investigation</u> The Hague: Mouton
- Al-Jazary, Z.M.H. (1981) An Experimental Study of Vowel Duration in Iraqi Spoken Arabic Ph.D. Thesis, University of Leeds
- Ali, L.H. and Daniloff, R.G. (1972a) A cinefluorographic phonological investigation of emphatic sound assimilation in Arabic <u>Proceedings of the 7th International Congress</u> <u>of Phonetic Sciences</u> : 639-648
- * Adamson, B. (1981) A spectrographic analysis of pharyngeal consonants in Sudanese Arabic Work in Progess, Phoentics Laboratory, University of Reading, 3: 81-96

- Ali, L.H. and Daniloff, R.G. (1972b) A contrastive cinefluorographic investigation of the articulation of emphatic-nonemphatic cognate consonants <u>Studia Linguistica</u>, 18: 81-105
- Ali, L.H. and Daniloff, R.G. (1974) The perception of coarticulation and emphaticness <u>Phonetica</u>, 29: 225-231
- Ali, L.H., Gallagher, T., Goldstein, J. and Daniloff, R.G. (1971) Perception of coarticulated nasality <u>Journal of the Acoustical Society of America</u>, 49: 538-540
- Allen, G.D. (1970) Temporal structure in speech production Journal of the Acoustical Society of America, 47: 58
- Allen, G.D. (1973) Segmental contrast in speech production Journal of Phonetics, 1: 219-237
- Allen, G.D. (1978) Vowel duration measurement: a reliability study <u>Journal of the Acoustical</u> <u>Society of America</u>, 63: 1176-1185
- Allen, G.D. (1979) Formal and statistical models of speech timing: past, present and future <u>Proceedings of the 9th International Congress of</u> <u>Phonetic Sciences</u>, 2: 245-252
- Amerman, J.D. (1970) Cinefluorographic Investigation of Coarticulatory Behavior of the Apex and Body Lingual Articulator Ph.D. Thesis, University of Illinois
- Amerman, J.D., Daniloff, R.G. and Moll, K.L. (1970) Lip and jaw coarticulation for the phoneme /a/ Journal of Speech and Hearing Research, 13: 147-161

- Amerman, J.D. and Daniloff, R.G. (1977)
 Aspects of lingual coarticulation
 Journal of Phonetics, 5: 107-113
- Anderson, S.R. (1981) Why phonology is not natural <u>Linguistic Inguiry</u>, 12: 493-539
- Anthony, J. (1980) Aerodynamic and phonetic analysis <u>Advances in the Management of Cleft Palate</u>, Edited by M. Edwards and A. Watson, Churchill Livingstone-Medical Division of Longman Group Ltd.
- Anthony, J. (1981) Aerodynamic Measurement Manual and Report (draft) on Gaeltec Equipment, Centre for Language and Communication Studies, Trinity College, University of Dublin
- Atal, B.S., Chang, J.J., Mathews, M.V. and Tukey, J.W. (1978) Inversion of articulatory-to-acoustic transformation in the vocal-tract by computer sorting technique. <u>Journal of the Acoustical Society of America</u> 63: 1535-1555
- Aziz, O. (1976) Some Aspects of Kurdish Phonology and Phonetics. M.Phil. Thesis, University of Leeds
- Azzopardi, M. (1981) The Phonetics of Maltese Some Areas Relevant to the Deaf. Ph.D. Thesis, University of Edinburgh
- Bakalla, M.H. (1979) Ancient Arab and Muslim phoneticians: an appraisal of their contribution to phonetics. <u>Current Issues in the Phonetic Sciences</u>, 9: 3-11

- Barry, W. and Kuenzel, H (1975) Co-articulatory airflow characteristics of intervocalic voiceless plosives. Journal of Phonetics, 3: 263-282
- Beckman, M. and Shoji, A. (1984) Spectral and perceptual evidence for CV coarticulation in devoiced /si/ and /syn/ in Japanese. <u>Phonetica</u>, 41: 61-71
- Belasco, S. (1953) The influence of Force of Articulation of consonants on vowel duration. <u>Journal of the Acoustical Society of America</u>, 25: 1015-1016
- Bell, A. and Hooper, J.B. (1978) <u>Syllables and Seqments</u> North-Holland Publishing Company
- Bell-Berti, F. and Harris, K.S. (1976) EMG study of the coarticulation of lip rounding Journal of the Acoustical Society of America, 60: s63(A)
- Bell-Berti, F. and Harris, K.S. (1979) Anticipatory coarticulation: some implication from a study of lip rounding <u>Journal of the Acoustical Society of America</u>, 65: 1268-1270

Bell-Berti, F & Harris, K.S. (1982) Temporal patterns of coarticulation: lip rounding Journal of the Acoustical Society of America, 71: 449-454

Benguerel, A.-P. (1974)

Nasal airflow patterns and velar coarticulation in French <u>Proceedings of the Speech Communication Seminar</u> edited by G. Fant, Almqvist & Wiksell International, Stockholm, Sweden

- Benguerel, A.-P. & Cowan, H.A. (1974) Coarticulation of upper lip protrusion in French Phonetica, 30: 41-55
- Benguerel, A.-P., Hirose, H., Sawashima, M. and Ushijima, T. (1977a) Velar coarticulation in French: a fiberscopic study. <u>Journal of Phonetics</u>, 5: 149-158
- Benguerel, A.-P., Hirose, H., Sawashima, M and Ushijima, T. (1977b) Velar coarticulation in French: an electromyographic study. <u>Journal of Phonetics</u>, 5: 159-167
- Bladon, R.A. (1979) Motor control of coarticulation: linguistic considerations. <u>Proceedings of the 9th</u> <u>International Congress of Phonetic Sciences</u>, 2: 325-331
- Bladon, R.A. & Al-Bamerni, A. (1976) Coarticulation resistance in English /1/. Journal of Phonetics, 4: 137-150
- Bladon, R.A. & Nolan, F. (1977) A video-fluorographic investigation of tip and blade alveolars in English. Journal of Phonetics, 5: 185-193
 - Borden, G. & Harris, K.S (1980) <u>Speech Science Primer</u> <u>Physiology, Acoustics and Perception of Speech</u> Williams & Wilkins, Baltimore/London

Brasington, R.W. & Clark, C.J. A micro-software system for electropalatography. To appear in <u>Work in Progress No.4</u>, Phonetics Laboratory, University of Reading

Brucke, E. (1860)

Beitrage zur Lautlehre der Arabischen sprachen, wiener sitzungsberichte. <u>Philol. Histor</u>, cl. XXXIV: 307-356

Butcher, A. (1977)

Coarticulation in intervocalic voiceless plosives and fricatives in connected speech. <u>Arbeitsberichte</u>, 8: 154-212, Institut fur phonetik, Universitat Keil

- Butcher, A. & Weiher, E (1975) Co-articulation within and across voiceless intervocalic plosives: an electropalatographic investigation. <u>Arbeitsberichte</u>, 5: 80-137, Institut fur phonetik, Universitat Kiel
- Butcher, A. & Weiher, E. (1976) An electropalatographic investigation of coarticulation in VCV sequences. <u>Journal of Phonetics</u>, 4: 59-74
- Card, E. (1983) A Phonetic and Phonological Study of Arabic Emphasis. Ph.D. Thesis, Cornell University
- Carlson, R., Granstrom, B. and Klatt, D. (1979) Some notes on the perception of temporal patterns in speech <u>Fronties of Speech Communication Research</u> edited by B. Lindblom & S. Ohman. Academic Press, London, New York
- Carney, P.J. & Moll, K.L. (1971) A cinefluorographic investigation of fricative consonant-vowel coarticulation. <u>Phonetica</u>, 23: 193-202
- Catford, J.C. (1977) <u>Fundamental Problems in Phonetics</u> Edinburgh University Press
- Chasaide, A. Ni (1979) Laterals of Gaoth-Dobhair Irish and of Hiberno-English. <u>Papers in Celtic Phonology</u>

edited by Donall Baoill. The New University of Ulster Occasional Papers in Linguistics and Language Learning. No.6

- Chen, M. (1970) Vowel duration as function of the voicing of the consonant environment. <u>Phonetica</u>, 22: 129-159
- Clumeck, H. (1976) Patterns of soft palate movements in six languages. Journal of Phonetics, 4: 337-351
- Coady, J. (1967) Emphasis in Four Arabic Dialects: An Acoustic Study. M.A. Thesis, University of Indiana
- Cohen, A. & Broecke, Van Den M. (1983) <u>Abstracts of the</u> <u>Tenth International Congress of Phonetic Sciences</u> Foris Publications: Dordrecht, Netherlands
- Condax, I.D. & Krones, R.R. (1976) Duration of four vowels in manually produced synthetic speech. Journal of Phonetics, 4: 255-264
 - Daniloff, R.G. (1967) A Cinefluorographic Study of Selected Aspects of Coarticulation of Speech Sounds. Ph.D. Thesis, University of Iowa
 - Daniloff, R.G. (1973) Normal articulation processes <u>Normal Aspects of Speech, Hearing and Language</u> edited by F. Minifie, T. Hixon and F. Williams. Prentice-Hall
- Daniloff, R.G. & Hammarberg, R.E. (1973) On defining coarticulation Journal of Phonetics, 1: 239-248
- Daniloff, R.G. & Moll, K. (1968) Coarticulation of lip rounding Journal of Speech and Hearing Research, 11: 707-721
- Daniloff, R.G. & Moll, K. (1971) In response to Hofmann Journal of Speech and Hearing Research, 14: 881-882

DeClerk, J., Landa, L., Phyfe, D. and Silverman, S. (1965) Cinefluorography of the vocal tract <u>Proceedings of the 5th</u> <u>International Congress of Acoustics</u> Liège

- Delattre, P. (1951) The physiological interpretation of sound spectrograms. <u>Publications of the Modern Language</u> Association, 66: 864-875
- Delattre, P. (1962) Some factors on vowel duration and their cross-linguistic validity. <u>Journal of the Acoustical</u> <u>Society of America</u>, 34: 1141-1142
- Delattre, P. (1966) A comparison of syllable length conditioning among languages. <u>International Review of</u> <u>Applied Linguistics in Language Teaching</u>, 4: 183-198
- Delattre, P. (1971) Consonant gemination in four languages: an acoustic, perceptual and radiographic study. <u>International</u> <u>Review of Applied Linguistics in Language Teaching</u>, 9: 31-52, 97-113
- Delattre, P. (1971) Pharyngeal features in the consonants of Arabic, German, Spanish, French and American English. <u>Phonetica</u>, 23: 129-155
- Denes, P. (1955) Effect of duration on the perception of voicing. Journal of the Acoustical Society of America, 27: 761-764
- Dew, D. & Jensen, P. (1977) <u>Phonetic Processing: The Dynamics</u> of Speech. A Bell & Howel Company, Columbus, Ohio
- Dixit, P. & MacNeilage, P.E. (1972) Coarticulation of nasality: evidence from Hindi. A paper presented at the 83rd meeting of the Acoustical Society of America

- Edwards, J. (1984) Contextual effects on lingual-mandibular coordination. <u>Haskins Laboratories: Status Report on</u> <u>Speech Research</u>, SR-79/80: 39-48
- Einarsson, S. (1927) <u>Beitrage zur phonetik der Islandischen</u> <u>Sprache</u>, Oslo
- Elert, C.-C. (1964) <u>Phonologic Studies of Quantity in Swedish</u> Almqvist and Wiksell, Uppsala
- El-Halees, Y. (1983) A fiberoptic and xeroradiographic study of emphasis in Arabic. <u>Abstracts of the Tenth</u> <u>International Congress of Phonetic Sciences</u> Netherlands.
- Fintoft, K. (1961) The duration of some Norwegian speech sounds <u>Phonetica</u>, 7: 19-39
- Fischer-Jorgensen, E. (1955) Om vokallaengde i dansk rigsmal Nordisk Tidsskrift for Tale og Stemme, 15: 33-56
- Fischer-Jørgensen, E. (1964) Sound duration and place of articulation. Zeitschrift fur Phonetik Sprachwissenchaft und Kommunikations Forschung, 17: 175-207
- Fischer-Jørgensen, E. (1968) Voicing, tenseness, and aspiration in stop consonants with special reference to French and Danish <u>Annual Report of the Institute of Phonetics, University</u> <u>of Copenhagen</u>, 3: 63-114
- Flege, J.E. (1979) Temporal correlates of [voice] in Arabic-Accented English. <u>Speech Communication Papers</u> <u>Presented at the 97th Meeting of the Acoustical Society</u> <u>of America</u> edited by J. Wolf & D. Klatt

Flege, J. & Port, R. (1981) Cross-language phonetic interference:

Arabic to English. Language and Speech, 24: 125-146

- Fourcin, A.J. (1974) Laryngographic examination of vocal fold vibration. <u>Ventilatory and phonatory control systems</u> edited by B. Wyke. Oxford University Press, London
- Fourcin, A.J. (1971) First application of a new laryngograph Med. Biol. Illust., 21: 172-182
- Fourcin, A.J. & Abberton (1977) Laryngograph studies of vocal vibration. <u>Phonetica</u>, 34: 313-315
- Fowler, C.A. (1980) Coarticulation and theories of extrinsic timing. Journal of Phonetics, 8: 113-133
- Fowler, C.A. (1981) Production and perception of coarticulation among stressed and unstressed vowels. Journal of Speech and <u>Hearing Research</u>, 24: 127-139
- Fromkin, V. (1966) Neuromuscular specification of linguistic units. Language and Speech, 9: 170-199
- Fry, D.B. (1955) Duration and intensity as physical correlates of linguistic stress. <u>Journal of the Acoustical Society</u> <u>of America</u>, 27: 765-768
- Fujimura, O. (1961a) Bilabial stop and nasal consonants: a motion picture study and its acoustical implications. Journal of Speech and Hearing Research, 4: 233-247
- Fujimura, O. (1961b) Effects of vowel context on the articulation of stop consonants. Paper read at the programme of the 61st meeting of the Acoustical Society of America
- Fujimura, O. (1981) Elementary gestures and temporal organization What does an articulatory constraint mean?

The Cognitive Representation of Speech edited by T. Myers, J. Laver and J. Anderson. North-Holland Publishing Company, Amsterdam

- Gay, T. (1974) A cinefluorographic study of vowel reduction. Journal of Phonetics, 2: 255-266
- Gay, T. (1975) Some electromyographic measures of coarticulation

in VCV utterances. <u>Proceedings of the 5th Experimental Phonetics Symposium</u> Essex, 15-29

- Gay, T. (1977a) Articulatory movements in VCV sequences. Journal of the Acoustical Society of America, 62: 183-193
- Gay, T. (1977b) Cinefluorographic and electromyographic studies of articulatory organization. <u>Dynamic Aspects of</u> <u>Speech Production</u> edited by M. Sawashima & F.S. Cooper University of Tokyo Press, Japan
- Gay, T. (1978) Articulatory units: Segments or Syllables <u>Syllables and Segments</u> edited by A.Bell & J. Hooper North-Holland Publishing Company, Amsterdam. 121-131
- Gay, T. (1981) Temporal and spatial properties of articulatory movements: Evidence for minimum spreading across and maximum effects within syllable boundaries. <u>The Cognitive Representation of Speech</u> edited by T. Myers, J. Laver and J. Anderson. North-Holland Publishing Company, Amsterdam
- Gay, T. & Hirose, H. (1973) Effect of speaking rate on labial consonant production. A combined electromyographic/highspeed pictures study. <u>Phonetica</u>, 27: 44-56

- Gay, T., Ushijima, T., Hirose, H. and Cooper, F. (1974) Effect of speaking rate on labial consonant-vowel articulation Journal of Phonetics, 2: 46-63
- Ghazeli, S. (1977) Back Consonants and Backing Coarticulation in Arabic. Ph.D. Thesis, University of Texas at Austin
- Giannini, A. & Pettorino, M. (1982) The emphatic consonants in Arabic. <u>Speech Laboratory Report</u> Instituta Universitario Orientale Seminario di studi dell'Europa Orientale, Laboratoria di Fonetica Sperimentale, Napoli
- Gilbert, H.R. (1973) Oral air flow during stop consonant production. <u>Folia Phoniatrica</u>, 25: 288-301
- Greenberg, J.H. (1950) The patterning of root morphemes in Semitic. <u>Word</u>, 6: 162-81
- Haggard, M. (1974) Perceptual processing of coarticulation a case study of /1/. <u>Journal of Phonetics</u>, 2: 117-123
- Halle, M. & Stevens, K. N. (1967) On the mechanism of glottal vibration for vowels and consonants. <u>Quarterly Progress Report</u>, MIT, 85: 267-271
- Hammarberg, G. (1976) The metaphysics of coarticulation. Journal of Phonetics, 4: 353-363
- Hammarberg, G. (1982) On redefining coarticulation. Journal of Phonetics, 10: 123-137
- Hardcastle, W.J. (1972) Use of electropalatography in phonetic research. <u>Phonetica</u>, 25: 197-215
- Hardcastle, W.J. (1974) Instrumental investigation of lingual activity during speech. <u>Phonetica</u>, 29: 129-157

Hardcastle, W.J. (1976) <u>Physiology of Speech Production</u> Academic Press, London, New York, San Francisco

- Hardcastle, W.J. (1982) Constraints on coarticulatory processes. In Crystal, D. (ed.) <u>Linguistic Controversies. Essays in</u> <u>Linguistic Theory and Practice in Honour of F.R.Palmer</u> 33-49
- Hardcastle, W.J. & Clark, J.E. (1981) Articulatory, aerodynamic and acoustic properties of lingual fricatives in English. <u>Work in Progress</u>, Phonetics Laboratory, University of Reading, 3: 51-79
- Hardcastle, W.J., Connor, P.M. and Purvis, H.S. (1979) A technique for investigating tongue dynamics. <u>Working Papers of the Speech and Languae Research Centre</u>, Macquarie University, 2: 31-43
- Hardcastle, W.J. & Roach, P.J. (1979) An Instrumental investigation of coarticulation in stop consonant sequences. In Hollien, H & Hollien, P. (eds.) <u>Current Issues in the</u> <u>Phonetic Sciences</u>, 9: 531-540
- Harrel, R. (1957) <u>The Phonology of Egyptian Colloquial Arabic</u> American Council of Learned Societies, New York
- Harris, K.S. (1977) The study of articulatory organization: Some negative progress. In Sawashima, M. & Cooper, F.S.(eds.) <u>Dynamic Aspects of Speech Production</u>. Tokyo University Press
- Harris, K.S. (1984) Coarticulation as a component in articulatory description. <u>Haskins Laboratories:</u> <u>Status Report on Speech Research</u>. SR-79/80: 19-37

Harris, M.S. & Umeda, N. (1974) Effect of speaking mode on

temporal factors in speech: Vowel duration. Journal of the Acoustical Society of America, 56: 1016-1018

- Hatch, E. & Farhady, H. (1982) <u>Research Design and Statistics</u> <u>for Applied Linguistics</u>. Newbury House Publishers, INC., Rowley, Massachusetts.
- Haupt, P. (1890) Uber die semitischen sprachlaute und ihre umschrift. <u>Beitrage zur Assyriologie</u>, Leipzig, bd. I, 249-267
- Heffner, R.-M. S. (1937) Notes on the length of vowels. <u>American Speech</u>, 1.12: 128-134
- Henke, W.L. (1966) Dynamic Articulatory Model of Speech Production Using Computer Simulation. Ph.D. Thesis, Massachusetts Institute of Technology
- Hetzron, R. (1969) Two notes on Semitic laryngeals in East Gurage. <u>Phonetica</u>, 19: 69-81
- Hewlett, N. & Anthony, J. (1982) Air flow and voicing characteristics in some segment types. <u>Work in Progress</u>, Department of Linguistics, University of Edinburgh, 15: 100-118
- Hockett, C.F. (1955) <u>A Manual of Phonology</u> Baltimore, Maryland: Waverly Press
- Hofmann, T.R. (1971) On assimilation at a distance. Journal of Speech and Hearing Research, 14: 880-881
- Houde, R.A. (1967) A Study of Tongue Body Motion During Selected Speech Sounds. Ph.D. Thesis, University of Michigan

Houde, R.A. (1968) A study of tonge body motion during speech

sounds. <u>Speech Communication Research Laboratory</u>, Monograph 2, Santa Barbara, California

- House, A.S. (1961) On vowel duration in English. Journal of the Acoustical Society of America, 33: 1174-1178
- House, A.S. & Fairbanks, G. (1953) The influence of consonant environment upon the secondary acoustical characteristics of vowels. <u>Journal of the Acoustical Society of America</u>, 25: 105-113
- Hudgins, C.V. & Stetson, R.H. (1937) Relative speed of articulatory movements. <u>Archives néerlandaises de</u> <u>phonétique experimental</u>, 13: 85-94
- Huggins, A.W.F. (1972) Just noticeable differences in segment duration in speech. <u>Journal of the Acoustical Society of</u> <u>America</u>, 51: 1270-1278
- Isshiki, N. & Ringel, R. (1964) Air flow during the production of selected consonants. <u>Journal of Speech and Hearing</u> <u>Research</u>, 7: 233-244
- Jakobson, R. (1957) Mufaxxama: The emphatic phoneme in Arabic. In Pulgram, E.(ed.) <u>Studies Presented to Joshua</u> <u>Whatmough</u>, The Hague: Mouton. 105-116
- Jespersen, O. (1926) <u>Modersmalets Fonetik</u> Kobenhavn & Kristiania

Jones, W.J. (1985) A micro computer controlled electropalatograph. <u>Work in Progress</u>, Phonetics Laboratory, University of Reading, No 4 (Forth coming)

Kahn, M. (1975) Arabic emphatics: The evidence for cultural

determinants of phonetic sex-typing. <u>Phonetica</u>, 31: 33-50

- Kaye, A.S. (1970) Modern Standard Arabic and the colloquials. <u>Lingua</u>, 24: 374-391
- Keating, P. (1979) A Phonetic Study of a Voicing Contrast in Polish. Ph.D. Thesis, Brown University
- Keating, P. (1984) Universal phonetics and the organization of grammars. <u>UCLA Working Papers in Phonetics</u>, 59: 35-49
- Kelsey, C.A., Woodhouse, R.J. and Minifie, F.D. (1969) Ultrasonic observations of coarticulation in the pharynx. Journal of the Acoustical Society of America, 1016-1018
- Kent, R.D. (1970) A Cinefluorographic-Spectrographic Investigation of the Component Gestures in Lingual Articulations. Ph.D. Thesis, University of Iowa
- Kent, R.D. (1972) Some considerations in the cineflourographic analisis of tongue movements during speech. <u>Phonetica</u>, 26: 16-32
- Kent, R.D., Carney, P.J. and Severeid, L.R. (1974) Velar movement and timing: Evaluation of a model for binary control. Journal of Speech and Hearing Research, 17: 470-488
- Kent, R.D. and Minifie, F.D. (1977) Coarticulation in recent speech production models. <u>Journal of Phonetics</u>, 5: 115-133
- Kent, R.D. & Moll, K.L. (1972a) Tongue body articulation during vowel and diphthong getures. <u>Folia Phoniatrica</u>, 24: 278-300

- Kent, R.D. & Moll, K.L. (1972b) Cinefluorographic analysis of selected lingual consonants. Journal of Speech and Hearing Research, 15: 453-473
- Kent, R.D. & Moll, K.L. (1975) Articulatory timing in selected consonant sequences. <u>Brain and Language</u>, 2: 304-323
- Kim, C.-W. (1966) The linguistic specification of speech. UCLA Working Papers in Phonetics, 5
- Klatt, D.H. (1971) Generative theory of segmental duration in English. <u>Journal of the Acoustical Society of America</u>, 51: 101(A)
- Klatt, D.H. (1973) Interaction between two factors that influence vowel duration. <u>Journal of the Acoustical</u> <u>Society of America</u>, 54: 1102-1104
- Klatt, D.H. (1976) Linguistic uses of segmental duration in English: acoustic and perceptual evidence. <u>Journal of the Acoustical Society of America</u>,59: 1208-1221
- Klatt, D.H. (1979) Synthesis by rule of segmental duration in English sentences. In Lindblom, B. & Ohman, S. (eds.) <u>Frontiers of Speech Communication Research</u> Academic Press, London, New York, San Francisco
- Klatt, D.H. & Stevens, K.N. (1968) Studies of Articulatory activity and airflow during speech. In Bouhuys, A. (ed.) <u>Sounds Production in Man</u>. Annals of the New York Academy of Sciences, 155: 42-55
- Klatt, D.H. & Stevens, K.N. (1969) Pharyngeal consonants. MIT Quarterly Progress Report, 93: 207-216

- Kozhevnikov, V.A. & Chistovich, L.A. (1965) <u>Speech: Articulation and Perception</u>. Moscow-Leningrad. Joint Publ.Res.Serv., 30, 543, Washington D.C.
- Kramer, M.B, Hoffman, P.R. and Daniloff, R.G. (1982) Effects of lingual anesthetization upon lingual coarticulation. <u>Phonetica</u>, 39: 83-90
- Kuehn, D.P. & Moll, K.L. (1972) Perceptual effects of formant coarticulation. <u>Journal of Speech and Hearing</u> <u>Research</u>, 15: 654-664
- Kuehn, D.P. & Moll, K.L. (1976) A cineradiographic study of VC and CV articulatory velocities. <u>Journal of Phonetics</u>, 4: 303-320
- Laradi, W. (1983) Pharyngealization in Libyan (Tripoli) Arabic: An Instrumental Study. Ph.D. Thesis, University of Edinburgh
- Lass, N.J. (1974) (Ed.) <u>Experimental Phonetics</u>. Mss Information Corporation, New York
- Lass, N.J. (1976) (ED.) <u>Contemporary Issues in Experimental Phonetics</u> Academic Press, New York, San Francisco, London
- Laufer, A. & Condax, I.D. (1979) The epiglottis as an articulator. <u>UCLA Working Papers</u>, 45: 60-83
- Laufer, A. & Condax, I.D. (1981) The function of the epiglottis in speech. Language and Speech, 24: 39-61

Laver, J. (1980)

The Phonetic Description of Voice Quality Cambridge University Press, Cambridge

- Lehiste, I. (1962) Acoustical characteristics of selected English consonants. <u>Communication Science Lab.</u>, Report 9, University of Michigan
- Lehiste, I. (1965) Juncture. <u>Proceedings of the 5th International Congress of Linguistics</u> 172-200, Basel: S. Karger
- Lehiste, I. (1970) <u>Supraseqmentals</u> The MIT Press, Cambridge, Massachusetts
- Lehiste, I. (1971) Temporal Organization of spoken language. In <u>Form and Substance: Phonetics and</u> <u>Linguistic Papers Presented to Eli Fischer Jørgensen</u> 159-169
- Lehiste, I. & Shockey, L. (1972) On the perception of coarticulation effects in English VCV syllables. Journal of Speech and Hearing Research, 15: 500-506
- Lehiste, I., Morton, K. and Tałham, M.A. (1973) An instrumental study of consonant gemination. Journal of Phonetics, 1: 131-148
- Liberman, A.M., Cooper, F.S., Shankweiler, D.P. and Studdert-Kennedy, M. (1972) Perception of the speech code. In David, E. & Denes, P. (eds.) <u>Human Communication:</u> <u>A Unified View</u>. McGraw-Hill, New York
- Liberman, A.M. & Studdert-Kennedy, M. (1978) Phonetic perception. In Held, R. et al. (eds.) <u>Perception</u>

Heidelberg: Springer Verlag

- Lieberman, P. (1977) <u>Speech Physiology and Acoustic Phonetics</u> Macmillan Publishing Co., INC., New York
- Lindblom, B. (1963) Spectrographic study of vowel duration. Journal of the Acoustical Society of America, 35: 1773-1781
- Lindblom, B. (1964) Articulatory activity in vowels. <u>Speech Transmission Laboratory Quarterly Progress</u> <u>and Status Report</u>, 2: 1-5
- Lindblom, B. (1968) Vowel duration and a model of lip mandible coordination. <u>Speech Transmission Laboratory</u> <u>Quarterly Progress and Status Report</u>, 4: 1-29
- Lindblom, B. (1983) Economy of speech gestures. In MacNeilage, P. (ed.) <u>The Production of Speech</u>, 217-245
- Lindblom, B. & Rapp, K. (1973) Some temporal regularities of spoken Swedish. <u>Papers in Linguistics from the</u> <u>University of Stockholm</u>, 21: 1-59
- Lindblom, B. & Sundberg, J. (1971) Acoustical consequences of lip, tongue, jaw and larynx movement. <u>Journal of the</u> <u>Acoustical Society of America</u>, 50: 1166-1179
- Lisker, L. (1957) Closure duration and intervocalic voiced-unvoiced distinction in English. Language, 33: 42-49
- Lisker, L. (1974a) On "explaining" vowel duration variation. <u>Haskins Laboratories Status Report</u>, SR-37-38: 225-232

Lisker, L. (1974b) On time and timing in speech.

Current Trends in Linguistics, 12: 2387-2418

- Lisker, L. (1978) Segment duration, voicing, and the syllable. In Bell, A. & Hooper (eds.) <u>Syllables and Segments</u> North-Holland Publishing Company, Amsterdam. 133-140
- Lisker, L. & Abramson, A.S. (1964) A cross language study of voicing in initial stops: Acoustical measurements. Word, 20: 384-422
- Lisker, L. & Abramson, A.S. (1967) Some effects of context on voice onset time in English stops. Language and Speech, 10: 1-28
- Lowe, J. (1969) Cinefluorographic Investigation of Articulatory Timing. Ph.D Thesis, University of Illinois
- Lubker, J.F. (1968) An electromyographic-cinefluorographic investigation of velar function during speech production. <u>Cleft Palate Journal</u>, 5: 1-18
- Lubker, J.F (1981) Temporal aspects of speech production: anticipatory coarticulation. <u>Phonetica</u>, 38: 51-65
- Lubker, J.F. (1981) Representation and context sensitivity. In Myers, T., Laver, J. and Anderson, J. (eds.) <u>The Cognitive</u> <u>Representation of Speech</u>. North-Holland Publishing Company, Amsterdam. 127-131
- Lubker, J.F. & Curtis, J.F. (1966) Electromyographiccinefluorographic investigation of velar function during speech production. <u>Journal of the Acoustical</u> <u>Society of America</u>, 40: 1272(A)

Lubker, J.F. & Gay, T. (1982a) Anticipatory labial

coarticulation: Experimental, biological and linguistic
variables. Journal of the Acoustical Society of America,
71: 437-448

- Lubker, J.F. & Gay, T. (1982b) Spatio-temporal goals. In Grillner, S. et al. (eds.) <u>Speech Motor Control</u>
- Lubker, J.F. and Lindgren, R. (1983) The perceptual effects of anticipatory coarticulation. Unpublished manuscript
- Lubker, J., McAllister, R. and Carlson, J. (1974) Labial co-articulation in Swedish: A preliminary report. In Fant, G. (ed.) <u>Proceedings of the Speech</u> <u>Communication Seminar</u>, Almqvist & Wiksell International
- Lubker, J., McAllister, R. and Carlson, J. (1975) Electromyographic investigations of labial coarticulation. <u>Proceedings of the 8th International Congress of</u> <u>Phonetic Sciences</u>, Leeds
- Lubker, J.F. & Moll, K.L. (1965) Simultaneous oral-nasal air flow measurements and cinefluorographic observation during speech production. <u>Cleft Palate</u>, 2: 257-272
- McAllister, R. (1978) Temporal asymmetry in labial coarticulation. <u>Papers from the Institute of Linguistics</u>, University of Stockholm, 1-29
- McAllister, R., Lubker, J. and Carlson, J. (1974) An EMG study of some characteristics of Swedish rounded vowels. Journal of Phonetics, 2: 267-278
- McClean, M. (1973) Forward coarticulation of velar movement at marked junctural boundaries. <u>Journal of Speech and Hearing Research</u>, 16: 286-296

McMinn, R.M., Hutchings, R.T. and Logan, B.M. (1981) <u>A Colour Atlas of Head and Neck Anatomy</u> Wolfe Medical Publications Ltd., London

- McNutt, J.C. & Keenan, R.A. (1970) Comment on "the relationship between articulatory deficits and syntax in speech defective children. <u>Journal of Speech and</u> <u>Hearing Research</u>, 13: 669-670
- Maack, A. (1949) Die spezifische lautdauer deutscher sonanten. <u>Zeitschrift fur Phonetik</u>, 1.3: 190-232
- Maack, A. (1953) Die beeinflussung der sonantendauer durch die nachbarkonsonanten. <u>Zeitschrift fur Phonetik</u>, 7: 104-128
- MacCurtain, F. (1981) Pharyngeal Factors Influencing Voice Quality. Ph.D. Thesis, The Middlesex Hospital Medical School, University of London
- MacCurtain, F. (1983) Pharyngeal gestures in contrastive voice qualities. In Cohen, A. & Broecke M.v.d. (eds.) <u>Abstracts of the Tenth International Congress of Phonetic Sciences</u> 99-213
- Mack, M. (1982) Voice dependent vowel duration in English and French monolingual and bilingual production. <u>Journal of the Acoustical Society of America</u>, 71: 173-178
- MacNeilage, P.F. (1964) Electromyographic study of the coarticulation of consonants and vowels. <u>Journal of the</u> <u>Acoustical Society of America</u>, 36: 1989(A)

MacNeilage, P.F. & DeClerk, J.L. (1969)

Cinefluorographic study of speaking rate. <u>Journal of the</u> <u>Acoustical Society of America</u>, 45: 308 (A)

- MacNeilage, P.F. & DeClerk, J.L. (1969) On the motor control of coarticulation in CVC monosyllables. <u>Journal of the Acoustical Society of America</u>, 45: 1217-1233
- Mann, V.A. & Repp, B.H. (1981) Influence of preceding fricative on stop-consonant perception. Journal of the Acoustical Society of America, 69: 548-558
- Manuel, S.Y. & Krakow, R.A. (1984) Universal and language particular aspects of vowel-to-vowel coarticulation. <u>Haskins Laboratories: Status Report on Speech Research</u>, SR-77/78: 69-78
- Marcais, P. (1948) L'articulation de l'emphase dans un parler arabe maghrebin. <u>Annales de l'Institut</u> <u>d'études Orientales</u>, 7, Alger
- Martin, J.G. & Bunnel, H.T. (1981) Perception of anticipatory coarticulation effects. Journal of the <u>Acoustical Society of America</u>, 69: 559-567
- Martin,J., Mills,C., Meltzer,R. and Shields,J. (1980) Anticipatory coarticulation and reaction time to phoneme targets in spontaneous speech. <u>Phonetica</u>, 37: 159-168
- Mattsson, E. (1910) <u>Etudes Phonologiques sur le</u> <u>Dialecte Arabe vulgaire de Beyrouth</u> Uppsala
- Meinhof, C. (1921) Was sind die emphatische laute, und wie sind sie entstanden? <u>Zeitschrift fur</u> <u>eigneborenen Sprachen</u>, bd.11: 81

Menzerath, P. & De Oleza, J. (1928) Spanische Lautdauer, Berlin & Leipzig

- Menzerath, P. & de Lacerda, A (1933) <u>Koartikulation, Steuerung und Lautabgrenzung</u> F.Dummler, Berlin u. Bonn
- Metz, C. (1914) <u>Ein experimentall-phonetischer Beitrag zur</u> <u>Untersuchung der italienischen Konsonantengemination</u> Gluckstadt

Meyer, E.A. (1903) Englische Lautdauer Uppsala

- Meyer, E.A. (1904) Ein paar phonatische fragen. <u>The Modern Language Quarterly</u>, 6: 137-141
- Meyer, E.A. (1909) Zur phonetik der ungarischen sprache. Le Monde Oriental, 1907-8: 122-187
- Mitleb, F. (1981) Segmental and Non-Segmental Structure in Phonetics: Evidence from Foreign Accent. Ph.D. Thesis, Indiana University
- Mitleb, F. (1984a) Voicing effect on vowel duration is not an absolute universal. <u>Journal of Phonetics</u>, 12: 23-27
- Mitleb, F. (1984b) Vowel length contrast in Arabic and English: a spectrographic test. <u>Journal of Phonetics</u>, 12: 229-235
- Moll, K.L. (1960) Cinefluorographic technique in speech research. <u>Journal of Speech and Hearing Research</u> 3: 227-241

Moll, K.L. (1962) Velopharyngeal closure on vowels. Journal of Speech and Hearing Research, 5: 30-37

- Moll, K.L. & Daniloff, R.G. (1971) Investigation of the timing of velar movements during speech. <u>Journal of the Acoustical Society of America</u>, 50: 678-684
- Moll, K.L. & Kent, R.D. (1972) Tongue body articualtion during vowel and diphthong gestures. <u>Folia Phoniatrica</u>, 24: 278-300
- Moll, K.L & Shriner, T.H. (1967) Preliminary investigation of a new concept of velar activity during speech. <u>Cleft Palate Journal</u>, 4: 58-69
- Muaibed, M.J. (1984) The DAD Sound a Historical Phonetic Study. Ph.D. Thesis, University of Edinburgh
- Myers, T. Laver, J. and Anderson, J. (1981) <u>The Cognitive Representation of Speech</u> North-Holland Publishing Company, Amsterdam
- Navarro, T. (1916) Cantidad de las vocales accentuadas. <u>Revista de Filologia Espanola</u>, 3: 387-408
- Nolan, F. (1980) The Phonetic Bases of Speaker Recognition. Ph.D. Thesis, University of Cambridge
- Nooteboom, S.G. & Slis, I.H. (1972) The phonetic feature of vowel length in Dutch. <u>Language and Speech</u>, 15: 301-316
- Obrecht, D.H. (1968) Effects of the Second Formant on the Perception of Velarized Consonants in Arabic

Mouton: The Hague

- Obrecht, D.H. (1970) Factors in the perception of some unvoiced stops in Arabic. <u>Word</u>, 26: 230-243
- Odisho, E. (1973) The Role of the Rear Section of the Vocal Tract in Baghdadi Arabic. M.Phil. Thesis, University of Leeds
- Ohman, S.E.G. (1966) Coarticulation in VCV utterances: Spectrographic measurements. Journal of the Acoustical Society of America, 39: 151-168
- Ohman, S.E.G. (1967) Numerical model of coarticulaion. Journal of the Acoustical Society of America, 41: 310-320
- Ostreicher, H.J. & Sharf, D.J. (1976) Effects of coarticulation on the identification of deleted consonant and vowel sounds. <u>Journal of Phonetics</u>, 4: 285-301
- Painter, C. (1979) <u>An Introduction to Instrumental Phonetics</u> University Park Press: Baltimore
- Panconcelli-Calzia, G. (1924) <u>Die experimentelle phonetik</u> <u>in ihrer Anwendung auf die Sprachwissenschaft</u> Berlin
- Parmenter, C.E. & Trevino, S.N. (1935) The length of sounds of a Middle Westerner. <u>American Speech</u>, 10: 129-133
- Perkell, J.S. (1969) <u>Physiology of Speech Production:</u> <u>Results and Implications of a Quantitative Cineradiographic</u> <u>Study</u>. MIT Press, Cambridge, Massachusetts

- Perkell, J.S. (1983) Individual and possible languagerelated differences in two aspects of coarticulation <u>Abstracts of the Tenth International Congress of</u> <u>Phonetic Sciences</u>, p.474
- Peterson, G. & Lehiste, I. (1960) Duration of syllable nuclei in English. <u>Journal of the Acoustical</u> <u>Society of America</u>, 32: 693-703
- Port, R. (1979a) The influence of tempo on stop closure duration as a cue for voicing and place. <u>Journal of Phonetics</u>, 7: 45-56
- Port, R. (1979b) Combinations of timing factors in speech production. In Wolf, J. & Klatt, D. (eds.) <u>Speech Communication Papers Presented at the 97th Meeting</u> of the Acoustical Society of America, 193-196
- Port, R. (1980) Linguistic timing factors in combination. Journal of the Acoustical Society of America, 69: 262-274
- Port, R. (1981) On the structure of phonetic space with special reference to speech timing. <u>Research in Phonetics</u> 2: 1-71, Bloomington Dept. of Linguistics, Indiana University
- Port, R., Al-Ani, S. and Maeda, S. (1980) Temporal compensation and universal phonetics. <u>Phonetica</u>, 37: 235-252
- Port, R. & Mitleb, F. (1983) Segmental features and implementation in acquisition of English by Arabic speakers. <u>Journal of Phonetics</u>, 11: 219-229

Pulgram, E. (1965) Consonant clusters, consonant sequence and the syllable. <u>Phonetica</u>, 13: 76-81

- Raphael, L. (1972) Preceding vowel duration as a cue to the perception of the voicing characteristic of word-final consonant in American English. <u>Journal of the</u> <u>Acoustical Society of America</u>, 51: 1296-1303
- Raphael, L.H. (1975) The physiological control of durational differences between vowels preceding voiced and voiceless consonants in English. <u>Journal of Phonetics</u>, 3: 25-33
- Recasens, D. (1984a) Timing constraints and coarticulation: Alveo-palatals and sequences of alveolar+[j] in Catalan. <u>Phonetica</u>, 41: 125-139
- Recasens, D. (1984b) V-to-V coarticulation in Catalan VCV sequences: an articulatory and acoustic study. <u>Journal of Phonetics</u>, 12: 61-73
- Reddy, K.N. (1981) Telugu Consonants and Vowels: An Instrumental Study. Ph.D. Thesis, University of Edinburgh
- Repp, B.H. (1982) Perceptual assessment of coarticulation sequences of two stop consonants. <u>Haskins Labs Status</u> <u>Report</u>, SR 71/72: 131-166
- Repp, B.H. (1983) Coarticulation sequences of two non-homorganic stop consonants: Perceptual and acoustic evidence. <u>Journal of the Acoustical</u> <u>Society of America</u>, 74: 420-427
- Repp, B.H. & Mann, V.A. (1981) Perceptual assessment of fricative-stop coarticulation. <u>Journal of the</u> <u>Acoustical Society of America</u>, 69: 1154-1163

- Repp, B.H. & Mann, V.A. (1982) Fricative-stop coarticulation: Acoustic and perceptual evidence. <u>Journal of the</u> <u>Acoustical Society of America</u>, 71: 1562-1567
- Romanes, G.J. (1978) <u>Cunningham's Manual of Practical</u> <u>Anatomy. Volume 3 Head and Neck and Brain</u> Fourteenth Edition. Oxford University Press, Oxford

Sacy, S.De (1810) Grammair arabe

- Sawashima, M. & Cooper, F.S. (eds.) (1977) <u>Dynamic Aspects of Speech Production</u> University of Tokyo Press, Japan
- Sayed, A. (1981) The Phonology of Moroccan Arabic. Ph.D. Thesis, University of Texas at Austin
- Schaade, Ph. A. (1911) <u>Siabwaihi's Lautlehre</u> Leiden
- Schouten, M.E. & Pols, L.C. (1979a) Vowel segments in consonantal context: a spectral study of coarticulation Part I. Journal of Phonetics, 7: 1-23
- Schouten, M.E. & Pols, L.C. (1979b) CV- and VCtransitions: a spectral study of coarticulation-Part II <u>Journal of Phonetics</u>, 7: 205-224
- Schouten, M.E. & Pols, L.C. (1981) Consonant loci: a spectral study of coarticulation-Part III. Journal of Phonetics, 9: 225-231
- Semaan, K.I. (1963) <u>Arabic Phonetics</u> SH. Muhammad Ashraf, Kashmiri Bazar, Lahore

Shaban, K. (1977) The Phonology of Omani Arabic. Ph.D. Thesis, University of Texas at Austin

- Shaheen, K. (1979) The Acoustic Analysis of Arabic Speech. Ph.D. Thesis, University of Wales, Bangor
- Sharf, D.J. (1962) Duration of post-stress intervocalic stops and preceding vowels. Language and Speech, 5: 26-30
- Sharf, D.J. & Ostreicher, H. (1973) Effect of forward and backward coarticulation on the identification of speech sounds. <u>Language and Speech</u>, 16: 196-206
- Shriner, T.H., Holloway, M.S. and Daniloff, R.G. (1969) The relationship between articulatory deficits and syntax in speech defective children. <u>Journal of Speech and</u> <u>Hearing Research</u>, 12: 319-325
- Sibawaih, A.-B. A. <u>Kitab Sibawaih</u>. Cairo, Bulaq, A.H. 1316
- Sievers, E. (1901) <u>Grundzuge der Phonetik</u> Leipzig
- Slis, I.H. (1970) Articulatory measurements on voiced, voiceless and nasal consonants. <u>Phonetica</u>, 21: 193-210
- Slis, I.H. (1971) Articulatory effort and its durational and electromyographic correlates. <u>Phonetica</u>, 23:171-188
- Slis, I.H. (1981, 82, 83)
 On assimilation. Proceedings, Institute of Phonetics,
 Nijmegen. 5, 6, 7

Slis, I.H. & Cohen, A. (1969) On the complex regulating

the voiced-voiceless distinction. Language and Speech, 12: 80-102, 137-155

- Sonoda, Y. & Wanishi, S. (1982) New optical method for lip and jaw movements. <u>Journal of the Acoustical</u> <u>Society of America</u>, 72: 700-704
- Stathopoulos, E.T. & Weismer, G. (1979)
 The duration of stop consonants. In Wolf, J. & Klatt, D.
 (eds.) Speech Communication Papers Presented at the
 97th Meeting of the Acoustical Society of America
- Stevens, K.N. & House, A.S. (1963) Perturbations of vowel
 articulations by consonantal context: an acoustical study.
 Journal of Speech and Hearing Research, 6: 111-128
- Stevens, K.N., House, A.S. and Paul, A.P. (1966)
 Acoustic description of syllable nuclei: an interpretation
 in terms of a dynamic model of articulation. Journal of
 the Acoustical Society of America, 40: 123-132
- Su, L-S, Daniloff, R.G., and Hammarberg, R. (1975) Variation in lingual coarticulation at certain juncture boundaries. <u>Phonetica</u>, 32: 254-263
- Su, L-S., Li, K-P. and Fu, K.S. (1974) Identification of speakers by use of nasal coarticulation. <u>Journal of</u> <u>the Acoustical Society of America</u>, 56: 1876-1882
- Sussman, H., MacNeilage and Hanson (1973)
 Labial and mandibular dynamics during the production of
 bilabial stop consonants: preliminary observations.
 Journal of Speech and Hearing Research, 16: 397-420
- Sussman, H. & Westbury, J. (1981) The effects of antagonistic gestures on temporal and amplitude parameters of

anticipatory labial coarticulation. Journal of Speech and Hearing Research, 46: 16-24

- Tiffany, W.R. (1959) Non-random sources of variation in vowel quality. Journal of Speech and Hearing <u>Research</u>, 2: 305-317
- Umeda, N. (1972) Vowel duration in polysyllabic words in American English. Journal of the Acoustical Society of America, 52: 133(A)
- Umeda, N. (1975) Vowel duration in American English. Journal of the Acoustical Society of America, 58: 434-445
- Umeda, N. (1977) Consonant duration in American English. Journal of the Acoustical Society of America, 61: 846-858
- Umeda, N. & Coker, C.H. (1974) Allophonic variation in American English. Journal of Phonetics, 2: 1-5
- Ushijima, T. & Hirose, H. (1974) Electromyographic study of the velum during speeh. <u>Journal of Phonetics</u>, 2: 315-326
- Vollers, K. (1892) The system of Arabic sounds. <u>Transactions of the Nineth International Congress</u> <u>of Orientalists</u>, II: 130-154. London
- Wallin, G.A. (1855, 1858) Ueber die laute des Arabischen und ihre bezeichnung. <u>Zeitschrift der Deutschen</u> <u>Morgenlandischen Gesellschaft</u>, 9: 1-69, 12: 599-665

Wolf, J. & Klatt, D.H. (eds.) (1979) Speech Communication

<u>Papers Presented at the 97th Meeting of the Acoustical</u> <u>Society of America</u>, MIT

- Younes, M.A. (1982) Problems in the Segmental Phonology of Palestinian Arabic. Ph.D. Thesis, University of Texas at Austin
- Zamakhshari, A.-Q. M. 1879 <u>Al-Muffassal</u>
- Zemlin, W. (1968) <u>Speech and Hearing Science</u> Prentice-Hall, INC., New Jersey
- Zimmerman, S.A. & Sapon, S.M. (1958) Note on vowel duration seen cross-linguistically. <u>Journal of the Acoustical Society of America</u>, 30: 152-153

Zwaardemaker, H. & Eijkman, L. (1928) Leerboek der Phonetiek, Haarlem