# Kent Academic Repository Full text document (pdf)

# **Citation for published version**

Traspas Muina, Alejandra and Burchell, Mark J. (2021) Tardigrade Survival Limits in High-Speed Impacts—Implications for Panspermia and Collection of Samples from Plumes Emitted by Ice Worlds. Astrobiology, 21 (9). ISSN 1531-1074.

### DOI

https://doi.org/10.1089/ast.2020.2405

### Link to record in KAR

https://kar.kent.ac.uk/88087/

### **Document Version**

Publisher pdf

### Copyright & reuse

Content in the Kent Academic Repository is made available for research purposes. Unless otherwise stated all content is protected by copyright and in the absence of an open licence (eg Creative Commons), permissions for further reuse of content should be sought from the publisher, author or other copyright holder.

### Versions of research

The version in the Kent Academic Repository may differ from the final published version. Users are advised to check http://kar.kent.ac.uk for the status of the paper. Users should always cite the published version of record.

### Enquiries

For any further enquiries regarding the licence status of this document, please contact: **researchsupport@kent.ac.uk** 

If you believe this document infringes copyright then please contact the KAR admin team with the take-down information provided at http://kar.kent.ac.uk/contact.html





## Tardigrade Survival Limits in High-Speed Impacts—Implications for Panspermia and Collection of Samples from Plumes Emitted by Ice Worlds

Alejandra Traspas and Mark J. Burchell

#### Abstract

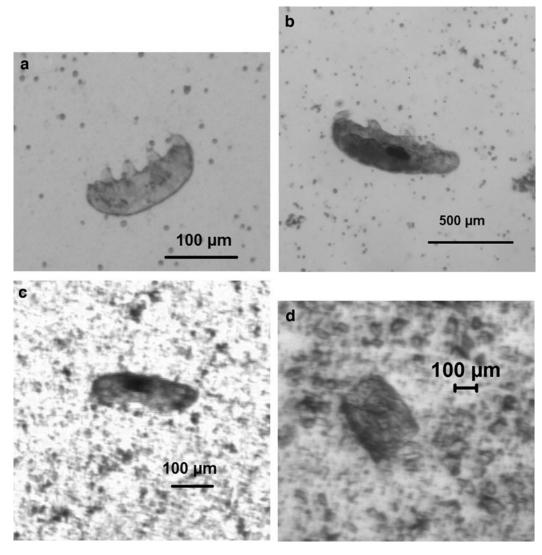
The ability of tardigrades to survive impact shocks in the kilometer per second and gigapascal range was investigated. When rocks impact planetary surfaces, the impact speeds and shock pressures are in the kilometer per second and gigapascal range. This investigation tested whether tardigrades can survive in impacts typical of those that occur naturally in the Solar System. We found that they can survive impacts up to  $0.9 \text{ km s}^{-1}$ , which is equivalent to 1.14 GPa shock pressure, but cannot survive impacts above this. This is significantly less than the static pressure limit and has implications for tardigrade survival in panspermia models. The potential survival of tardigrades in impacts of terrestrial impact ejecta on the Moon is shown to be impossible for the average lunar impact speed of such ejecta. However, a notable fraction (around 40%) of such ejecta impact at vertical speeds low enough to permit survival. Similarly, martian impact ejecta striking Phobos, for example, at a typical impact speed will not permit viable transfer of tardigrade-like organisms, but if a fraction of such material had a lower impact speed, survival may be possible. We also consider the implications of this for the collection of viable samples by spacecraft transiting the plumes of icy water worlds such as Europa and Enceladus. We have found the limit on survival of shocks to be around 1 GPa, which is instrumental in determining appropriate mission scenarios and collection methods for the acquisition of viable materials. Key Words: Panspermia—Europa—Enceladus—Hypervelocity impact processes. Astrobiology 21, xxx–xxx.

#### 1. Introduction

ARDIGRADES ARE REMARKABLE diminutive creatures of **L** anywhere from 100 to 1000 microns in maximum length and live mainly in freshwater environments (Weronika and Lukasz, 2017). Examples are shown in Fig. 1a and 1b. Tardigrades are also able to survive extreme environmental conditions such as low temperatures, vacuum, and radiation (Persson et al., 2011; Schill and Hengherr, 2018; Jönsson, 2019) and have survived exposure in space on the exterior of space vehicles (Jönsson et al., 2008; Rebecchi et al., 2009; Persson et al., 2011). This ability to survive extreme conditions has led to suggestions that they could be a vector for panspermia, that is, natural movement of life between bodies in space (e.g., see Veras et al., 2018, or Burchell, 2004, for a review of panspermia). Particular models of panspermia, such as lithopanspermia (Melosh, 1988), involve movement of rocks that contain life from one planetary surface to another, that is, launch into space from the surface of a planet on impact ejecta and subsequent arrival on a new body at high speed. Both ejection and arrival involve accelerations and shocks.

While rocks from other bodies such as Mars are known to arrive on Earth, their measured transit times in space mean the integrated radiation dose even at their core will have killed any known terrestrial organisms (Clark, 2001). In theory, shorter transit times are possible, so this does not a priori rule out successful panspermia. However, the magnitude of the shock processes involved in lithopanspermia is more of a limiting factor. The final step alone, impact on a new home, typically involves an impact at speeds measured in kilometers per second, and the resulting shock pressures are in the tens of gigapascals range and upward. Past research has shown that microbes and spores can survive impacts at speeds of up to around  $5 \text{ km s}^{-1}$  (Burchell *et al.*, 2000) and peak shock pressures of around 40 GPa or more (Burchell et al., 2001; Horneck et al., 2001). However, survival rates are low, measured in 1 per  $10^4$  or  $10^6$ 

Centre for Astrophysics and Planetary Science, School of Physical Sciences, University of Kent, Canterbury, UK.



**FIG. 1.** (a, b) Example tardigrades before impact testing. Tardigrades ranged in size from 150 to  $850 \,\mu\text{m}$ . (c) Tardigrade recovered after an impact at 0.728 km s<sup>-1</sup>. (d) Tardigrade fragment from shot at 0.901 km s<sup>-1</sup>.

(see, *e.g.*, Burchell *et al.*, 2004; Horneck *et al.*, 2008; Price *et al.*, 2013). It has been suggested that at up to a threshold of a few gigapascals, the survival rate is of order 1-10%, but that this rapidly falls off above that (Burchell, 2007) as increasing damage occurs to the structure of the cell and induces cell wall delamination as the shock wave passes through (Willis *et al.*, 2006).

Impact testing on seeds, millimeter-scale objects, shows that they suffer internal damage and failure, when impact speeds reach around 1 km s<sup>-1</sup>, or typically ~1 GPa (Jerling *et al.*, 2008; Leighs *et al.*, 2012). This suggests that larger, more complex bodies (compared to small, simpler ones) are at higher risk of internal damage caused by the passage of a shock wave. It is interesting to consider what happens to animals as well as seeds under these conditions. Given the current interest in tardigrades as organisms that can survive raw expose to space for at least short periods, their resistance to shock pressures may be the limiting factor in their success or otherwise as vectors for panspermia. The ability of tardigrades to survive extreme conditions is linked to their ability to enter a "tun" state in which they dehydrate, expelling 90%+ of their water, and produce antioxidants, which allows their metabolic rate to fall to 0.01% of normal. It is in this tun state that they were tested in the present study.

While the survival of tardigrades has been tested in static loading up to 600 MPa (Vasanthan *et al.*, 2004) and 7.5 GPa (Ono *et al.*, 2008), there is no knowledge of how they survive impact shocks. For bacteria, there is evidence that static and shock loads of the same magnitude have a significantly different effect on survival rates (Hazael *et al.*, 2017). Accordingly, we have fired tardigrades at high speed in a gun onto sand targets, subjecting them to impact shocks and evaluating their survival.

#### 2. Method

The animals used herein were the tardigrade species *Hypsibius dujardini*, which were handled according to the ethical rules for invertebrates with the consent of the

#### TARDIGRADE SURVIVAL AGAINST IMPACT SHOCK

departmental ethics officer. The tardigrades were fed mineral water and moss (see Fig. 1a, 1b). They were fired from a two-stage light gas gun (Burchell *et al.*, 1999; Hibbert *et al.*, 2017) at sand targets in a vacuum chamber. Prior to shooting, two or three tardigrades were loaded into a waterfilled shaft in a nylon sabot (the number was measured in each case). The sabot was then frozen for 48 h so that the tardigrades were in a tun state during the shot. The sabot was then placed in the gun and fired at normal incidence into the sand. The whole sabot impacted the target in each shot. Impact speeds were measured in each shot to better than  $\pm 1\%$  using two laser light stations mounted transverse to the direction of flight and focused onto photodiodes. The signals from the photodiodes, combined with their known separation (499 mm), provided the speed.

Six shots were executed at speeds from 0.556 to  $1.00 \text{ km s}^{-1}$  (see Table 1 for details of each shot). After each shot, the sand target was poured into a water column to separate the sand from other materials and isolate the tardigrades. The recovered tardigrades were then observed over time to discern whether they returned to a mobile state (*i.e.*, an active state). The time to achieve this was noted. As a control, tests were made to freeze 20 tardigrades and then defrost them without their being fired with the gun. All 20 were revived successfully, and it took them 8–9h to recover to a mobile state, with none requiring more than 9h. In an earlier study (Pasini et al., 2014), tardigrades were frozen in an ice target that was impacted. Survival of the tardigrades in the target after impact was then evaluated. However, in that study, even in un-impacted frozen control samples, about two-thirds of the tardigrades died. The current study thus represents an improvement in the overall handling of the samples (with 20 out of 20 control samples surviving). The experimental method also provides a more uniform shock to the samples during the experiments, as a result of their being mounted in the small interior volume of the sabot, rather than their being distributed throughout the target.

The peak shock pressure in each impact was estimated by using the Planar Impact Approximation (PIA) (Melosh, 2013). This requires a linear wave speed relationship for each material in the impact, which we simulate here as water ice impacting sand using the relevant coefficients from Melosh (2013) (see Table 1 for the calculated shock pressures and Table 2 for values of the relevant coefficients). When, as indicated in the discussion section, impacts on metals were modeled by using the PIA, the necessary coefficients were obtained from those of Ahrens and Johnson (1995) and are again given in Table 2.

TABLE 1. IMPACT SPEEDS PER SHOT AND PEAK PRESSURES FOR WATER ICE IMPACTING SAND CALCULATED USING THE PLANAR IMPACT APPROXIMATION

Peak shock pressure (GPa		
0.61		
0.81		
0.86		
1.01		
1.14		
1.31		

TABLE 2. COEFFICIENTS USED FOR THE MATERIALS IN THE PLANAR IMPACT APPROXIMATION, WHICH USES A LINEAR WAVE SPEED EQUATION U=C+SU, WHERE U IS THE SHOCK VELOCITY AND U IS THE PARTICLE VELOCITY

Material	Density (kg m <sup>-3</sup> )	$\begin{array}{c} C\\ (km \ s^{-l}) \end{array}$	S	Reference
Ice	915	1.317	1.526	Melosh, 2013
Sand	1600	1.70	1.31	Melosh, 2013
Aluminum	2750	5.30	1.37	Melosh, 2013
Indium	7281	2.54	1.49	Ahrens and
Copper	8931	3.982	1.460	Johnson, 1995 Ahrens and Johnson, 1995
Silver	10490	3.23	1.59	Ahrens and
Gold	19263	2.95	1.81	Johnson, 1995 Ahrens and Johnson, 1995

#### 3. Results

The survival rate from each shot is shown in Fig. 2a versus impact speed and in Fig. 2b versus peak shock pressure. It can be seen that survival fell from 100% to 0% between 0.728 and 0.901 km s<sup>-1</sup> (corresponding to 0.86–1.14 GPa). In the shots up to and including 0.825 km s<sup>-1</sup>, intact tardigrades were recovered post shot (*e.g.*, Fig. 1c), but in the higher-speed shots only fragments of tardigrades were recovered (*e.g.*, Fig 1d). Thus, shortly after the onset of lethality, the tardigrades were also physically broken apart as impact speed increased.

For active tardigrades that were found post shot, Fig. 3 shows the recovery time to achieve a fully mobile state; these times were significantly greater than those for tardigrades in the frozen/defrosted control samples (8-9 h), which suggests that the impact shock had a more significant effect than freezing alone.

#### 4. Discussion

Given that the results here suggest that peak shock pressures above 1.14 GPa will kill tardigrades, then it is likely that arrival of a tardigrade on Earth, for example by way of a meteorite impact, is not likely to be a viable means of a successful transfer even for such hardy organisms. There are other places in the Solar System, however, where biological material, during transfer, would encounter low shock pressures, which is discussed below. We also address the possible collection of sample material by spacecraft from the plumes of Europa and Enceladus.

#### 4.1. Terrestrial ejecta impacting the Moon

It has long been proposed that ejecta (and fossilized material within) from giant impacts on Earth could have struck the Moon and become preserved (Armstrong *et al.*, 2002; Armstrong, 2010; Burchell *et al.*, 2014, 2017). Armstrong (2010) determined an average lunar impact speed for terrestrial ejecta of some 2.5 km s<sup>-1</sup>. However, it is the vertical component of impact speed that determines peak shock pressure; Figure 6 from the work of Armstrong (2010) shows that this has a mean value of about  $1.3 \text{ km s}^{-1}$ . At vertical impact speeds of even 1 km s<sup>-1</sup>, the peak shock pressure in

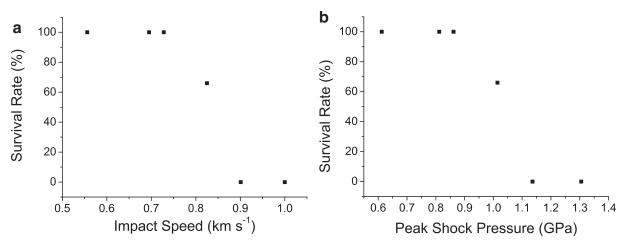
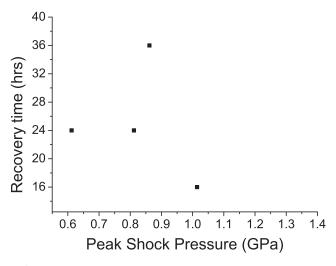


FIG. 2. Results of impact experiments onto sand. (a) Tardigrade survival rate vs. impact speed. (b) Tardigrade survival rate vs. peak shock pressure.

lunar impacts was estimated by Armstrong (2010) to be 2 GPa, *i.e.*, above that for tardigrade survival. Separately, the peak shock pressures for terrestrial material impacting the Moon have been calculated for a range of possible impactor and lunar surface material combinations, and shock pressures were found to be in the range of 2-5 GPa (Burchell et al., 2017), which is consistent with those of Armstrong (2010), who pointed out, nonetheless, that 43% of impacts of terrestrial ejecta onto the lunar surface would be at speeds below  $1 \text{ km s}^{-1}$ . Indeed, 29% of such impacts have a vertical impact speed of less than  $0.5 \,\mathrm{km \ s^{-1}}$ , and 10% at less than  $0.1 \text{ km s}^{-1}$ . These correspond to peak pressures of 0.5 and 0.02 GPa, respectively, which is well within tardigrade survival limits. Two qualifications, however, are required: (1) the degree of shock during ejection from Earth is also important, as is (2) the increase in temperature due to the shock impact. These points are discussed, for example, in the work of Halim et al. (2021); however, their simulations still show biomarkers potentially surviving in terrestrial ejecta that impact the Moon.



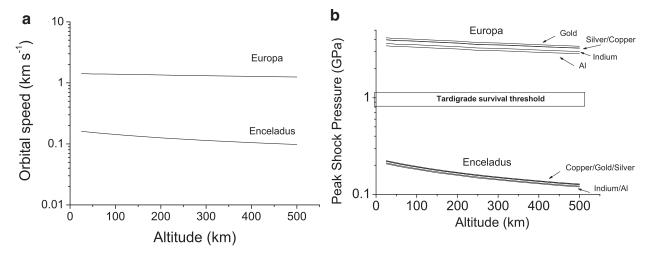
**FIG. 3.** Recovery time post shot for those tardigrades which survived to regain mobility. All recovery times greatly exceed the 8–9 h recovery time from just being frozen.

#### 4.2. Martian ejecta impacting Phobos

As is the case for the Moon, a similar scenario can be applied to Mars, that is, martian impact ejecta striking Phobos. Chappaz et al. (2013) estimated that as much as 50 mg of martian surface material lies within every 100 g of phobosian regolith, of which 0.2 mg will have been deposited in the last 10 million years. Similarly, Ramsley and Head (2013) estimated that, over the past 500 Myr, around 250 ppm of martian surface material has been deposited in the phobosian regolith, and there is of order  $6.5 \times 10^8$  kg of martian ejecta in the phobosian upper surface. The impact speed on Phobos is estimated to range from 1 to  $4.5 \text{ km s}^{-1}$ (Chappaz et al., 2013), which, if typical material parameters are assumed, is likely to produce peak shock pressures just above those that permit tardigrade survival. However, even in the event some of this material was lightly enough shocked to permit tardigrade survival, long-term exposure to solar and cosmic radiation would still have sterilized much of it (Kurosawa et al., 2019).

# 4.3. Collection of material from the plumes of Europa and Enceladus

Active ejections of material into space is known to occur on some of the icy satellites of Jupiter and Saturn. Europa and Enceladus are known to have subsurface oceans (see Shematovich, 2018, or Hendrix et al., 2019, for reviews of the ocean worlds), which vent into space via surface cracks, producing plumes (Spencer et al., 2006; Roth et al., 2014). These plumes have been sampled at Enceladus by the Cassini spacecraft, and both low- and high-mass organics have been observed (Postberg et al., 2018; Khawaja et al., 2019). The encounter speed with a space vehicle during a flyby is high; Cassini data was obtained at encounter speeds above 5 km s<sup>-1</sup>. Lower speeds in the 3.5-4.5 km s<sup>-1</sup> range are possible if the saturnian orbit is optimized (Tsou et al., 2012), but this will still result in shock pressures on solid collectors of significantly greater than 1 GPa. However, if, as suggested by Tsou et al. (2012), a porous material such as aerogel were used as the collector (e.g., see Burchell et al., 2006, for a discussion of the use of aerogel as a capture material in space), peak shock pressures have been



**FIG. 4.** (a) Orbital speed vs. altitude at Europa and Enceladus. (b) Peak shock pressure on various metals as a function of altitude (note that within the resolution of the graphs the curves for several metals overlap). For Europa, all impacts produce pressures above the tardigrade survival limit, whereas for Enceladus impacts on all the metal surfaces are below the limit.

calculated to be less than 1 GPa even at speeds of  $6 \text{ km s}^{-1}$  (Trigo-Rodríguez *et al.*, 2008). At 5 or  $6 \text{ km s}^{-1}$ , for impactors of 100 µm diameter and density 2500 kg m<sup>-3</sup>, approximately 1.5 cm thickness of aerogel would contain an impact for aerogel of density 50 kg m<sup>-3</sup> (Burchell *et al.*, 2009). This, however, rises to 15 cm depth of aerogel for a 1 mm impactor. The required aerogel depth would be decreased if the impact speed were lowered but would increase again for lower aerogel densities. These depths of aerogel, however, are not implausible and would permit capture of material at shock pressures below those that kill tardigrades.

As an alternative to a flyby of an icy satellite, an orbiter could be employed. If the encounter is determined by the spacecraft orbital speed (and any contribution from the motion of the material in the plume is ignored), then the impact speed depends on the altitude of the orbit. These speeds can readily be predicted at both Europa and Enceladus (Fig. 4a). If we assume a range of metal collectors (as suggested by New *et al.*, 2020, for collecting organic particles during a transit of Enceladus's plume), the peak impact shock pressures can be found by using the PIA. We have modeled

aluminum, indium, copper, gold, and silver, as suggested in the work of New et al. (2020), with the necessary linear wave speed coefficients. The resulting shock pressures versus orbital altitude are shown in Fig. 4b (see also Tables 3 and 4). These values are well within survival limits for tardigrades at Enceladus, but they are too great for survival at Europa. Indeed, at the higher altitudes at Enceladus (and lower impact speeds), the main problem may be rebound of the impactor rather than the impactor sticking to the target, in which case a funnel-like arrangement may be needed to direct rebounding grains into a detector. We can thus envisage that, in a plume at Enceladus or Europa, a flyby mission could feasibly collect viable small animals such as tardigrades if an aerogel collector was used, and at Enceladus an orbiter could successfully use a solid metal target as well.

Collection of material from plumes also depends on the content of the plume and surface area of the collector. For example, it is estimated that the amount of material ejected in the Enceladus plume is  $150-300 \text{ kg s}^{-1}$ , which, at a height of 80 km, produces 1 ice particle per m<sup>3</sup> (Tsou *et al.*, 2012).

TABLE 3. PEAK SHOCK PRESSURES CALCULATED IN ENCELADEAN ORBITS FOR WATER ICE IMPACTING VARIOUS MATERIALS

Altitude (km)	Orbital speed (km s <sup>-1</sup> )	Peak shock pressure on aluminum (GPa)	Peak shock pressure on indium (GPa)	Peak shock pressure on copper (GPa)	Peak shock pressure on silver (GPa)	Peak shock pressure on gold (GPa)
25	0.161	0.207	0.212	0.220	0.220	0.224
50	0.154	0.197	0.201	0.209	0.209	0.213
75	0.148	0.188	0.192	0.200	0.199	0.203
100	0.143	0.181	0.185	0.192	0.192	0.195
150	0.133	0.167	0.171	0.177	0.177	0.180
200	0.126	0.157	0.161	0.167	0.166	0.169
250	0.119	0.148	0.151	0.156	0.156	0.159
300	0.114	0.141	0.144	0.149	0.149	0.151
350	0.109	0.134	0.137	0.142	0.142	0.144
400	0.105	0.129	0.131	0.136	0.136	0.138
450	0.101	0.123	0.126	0.131	0.130	0.132
500	0.098	0.120	0.122	0.126	0.126	0.128

Altitude (km)	Orbital speed (km s <sup>-1</sup> )	Peak shock pressure on aluminum (GPa)	Peak shock pressure on indium (GPa)	Peak shock pressure on copper (GPa)	Peak shock pressure on silver (GPa)	Peak shock pressure on gold (GPa)
25	1.421	3.45	3.65	3.99	3.97	4.17
50	1.410	3.37	3.57	3.90	3.89	4.08
75	1.399	3.37	3.57	3.90	3.88	4.07
100	1.389	3.33	3.53	3.85	3.84	4.03
150	1.368	3.26	3.45	3.76	3.75	3.93
200	1.349	3.19	3.38	3.68	3.67	3.85
250	1.320	3.09	3.27	3.65	3.55	3.72
300	1.312	3.07	3.24	3.53	3.52	3.69
350	1.295	3.01	3.18	3.46	3.45	3.61
400	1.278	2.95	3.12	3.39	3.38	3.54
450	1.262	2.90	3.06	3.33	3.31	3.47
500	1.247	2.85	3.00	3.27	3.25	3.41

TABLE 4. PEAK SHOCK PRESSURES CALCULATED IN EUROPAN ORBITS FOR WATER ICE IMPACTING VARIOUS MATERIALS

This suggests that an orbiter, as opposed to a flypast, would yield more samples. Further, the method by which material is entrained into the plume may not be straightforward, and the height to which larger  $(100 \,\mu\text{m} \text{ to millimeter scale})$ objects are ejected could be limited. Nevertheless, it does appear that, if larger objects could get into a plume, then animals such as tardigrades could survive capture by a passing spacecraft. Whether such a spacecraft should perform an analysis in situ or conduct a sample return to Earth is an open question. As noted in the work of Tsou et al. (2012), the lack of sample material and low sensitivity of in situ analysis tools would militate against in situ analysis. However, the cost of implementing planetary protection protocols for a sample return mission to a place potentially harboring life would dwarf the purely spacecraft-related mission costs.

#### 5. Conclusions

We have shown that tardigrades can survive low- to moderate-speed impacts and the involved shock pressures at speeds up to  $0.728 \text{ km s}^{-1}$ , but then survival was not observed at 0.901 km s<sup>-1</sup> (corresponding to peak shock pressures of 0.86 and 1.14 GPa, respectively). The statistics involved are low, and future experiments with larger numbers would be beneficial. Future experiments should also assess what happens to the tardigrades below the survival limit. Tardigrades under these circumstances took significantly longer than the control samples to recover, which suggests that a degree of internal damage has to be overcome. Furthermore, it is not clear whether the reproduction cycle can be undertaken by the survivors. This was not observed after any shot in the present study, but the sample numbers were small and the samples kept isolated; thus further study is needed. Similarly, collecting samples of tardigrade eggs, using them in the projectiles, and then assessing whether they can develop afterward would also be a fruitful area of study.

That complex structures undergo damage in shock events is not a surprise. Willis *et al.* (2006) showed that, even for the simplest of cells, cell wall delamination was a factor in lethality. Further, the results of Jerling *et al.* (2008) and Leighs *et al.* (2012) suggest that larger organisms such as seeds also suffered internal damage due to passage of shock waves. That the tardigrades studied here sustained internal damage that resulted in lethality at a similar shock pressure to seeds is therefore not a great surprise. However, it is clear that shock also causes internal damage at lower shock pressures, as indicated by the longer recovery time required to restore mobility for the shocked specimens in comparison to those that were simply frozen and revived directly from the tun state. The peculiarity here may be that recovery and survival is still possible until just before the impact events begin to break the tardigrades apart.

When considering the implications for successful transfer of tardigrades (or similar organisms) across space, the low shock pressure required rules out most of the common scenarios of interplanetary transfer that involve impact speeds well above  $1 \text{ km s}^{-1}$  and shock pressures of many gigapascals. However, as indicated in the discussion section, there are niche environments where such transfers may be possible. These include transfer from planetary surfaces to nearby moons (e.g., from Earth and Mars). Indeed, even when the average material involved is shocked above the survival limit, it may be possible that some experience a lesser shock, and survival may still occur. Similarly, if appropriate attention is given to the mission design (orbit or flyby) and collection method (solid collectors or underdense collectors such as aerogel), it may be possible to successfully sample the plumes of Europa and Enceladus for such life-forms. Indeed, the idea that these plumes may be responsible for icy satellite panspermia (e.g., see Burchell et al., 2003, for a discussion) in their respective planetary systems could be investigated. Czechowski (2018), for example, considered enceladean ejecta and found that, although material can escape Enceladus under the correct conditions, it is unlikely to escape the saturnian system, leaving it available to impact other saturnian satellites. A successful transfer of viable material, of course, would depend on the impact speed on another satellite of the parent planet (with a limit of around  $1 \text{ km s}^{-1}$ ).

#### Acknowledgments

We thank M.J. Cole for firing the light gas gun and STFC for funding the gun's operation.

#### **Author Contributions**

M.J.B. developed the original project, contributed to planning and analysis, and drafted the manuscript. A.T. contributed to planning the work, did the experiments, contributed to the analysis, and commented on the manuscript.

#### **Conflicts of Interest**

There are no conflicts of interest.

#### References

- Ahrens TJ and Johnson ML (1995) Shock wave data for rocks. In AGU Reference Shelf 3: Rock Physics and Phase Relations, A Handbook of Physical Constants, edited by TJ Ahrens, American Geophysical Union, Washington, DC, pp 35–44.
- Armstrong JC (2010) Distribution of impact locations and velocities of Earth meteorites on the Moon. *Earth Moon Planets* 107:43–54.
- Armstrong JC, Wells LE, and Gonzales G (2002) Rummaging through Earth's attic for remains of ancient life. *Icarus* 160: 183–196.
- Burchell MJ. (2004) Panspermia today. Int J Astrobiol 3:73-80.
- Burchell MJ (2007) Survival of microbial life under shock compression: implications for Panspermia. *Proc SPIE* 6694, doi:10.1117/12.732369.
- Burchell MJ, Cole MJ, McDonnell JAM, et al. (1999) Hypervelocity impact studies using the 2 MV Van de Graaff accelerator and two stage light gas gun of the University of Kent at Canterbury. *Meas Sci Technol* 10:41–50.
- Burchell MJ, Shrine NRG, Bunch A, et al. (2000) Exobiology: laboratory tests of the impact related aspects of panspermia. In *Impacts on the Early Earth*, Lecture Notes in Earth Sciences vol. 91, edited by I Gilmour and C Koeberl, Springer, Berlin, pp 1–26.
- Burchell MJ, Mann J, Bunch AW, *et al.* (2001) Survivability of bacteria in hypervelocity impact. *Icarus* 154:545–547.
- Burchell MJ, Galloway JA, Bunch AW, et al. (2003) Survivability of bacteria ejected from icy surfaces after hypervelocity impact. Orig Life Evol Biosph 33:53–74.
- Burchell MJ, Mann JR, and Bunch AW (2004) Survival of bacteria and spores under extreme pressures. *Mon Not R Astron Soc* 352:1273–1278.
- Burchell MJ, Graham G, and Kearsley A (2006) Cosmic dust collection in aerogel. Annu Rev Earth Planet Sci 34:385–418.
- Burchell MJ, Fairey SAJ, Foster NJ, et al. (2009) Hypervelocity capture of particles in aerogel: dependence on aerogel properties. *Planet Space Sci* 57:58–70.
- Burchell MJ, McDermott KH, and Price MC (2014) Survival of fossils under extreme shocks induced by hypervelocity impacts. *Philos Trans A Math Phys Eng Sci* 372, doi:10.1098/ rsta.2013.0190.
- Burchell MJ, Harriss KH, Price MC, *et al.* (2017) Survival of fossilised diatoms and forams in hypervelocity impacts with peak shock pressures in the 1–19 GPA range. *Icarus* 290:81–88.
- Chappaz L, Melosh HJ, Vaquero M, et al. (2013) Transfer of impact ejecta from the surface of Mars to Phobos and Deimos. Astrobiology 13:963–980.
- Clark BC (2001) Planetary Interchange of bioactive material: probability factors and implications. *Orig Life Evol Biosph* 31:185–197.

- Czechowski L (2018) Enceladus as a place of origin of life in the Solar System. *Geological Quarterly* 62:172–180.
- Halim SH, Crawford IA, Collins GS, *et al.* (2021) Assessing the survivability of biomarkers within terrestrial material impacting the lunar surface. *Icarus* 354, doi:10.1016/j.icarus .2020.114026.
- Hazael R, Fitzmaurice BC, Foglia F, *et al.* (2017) Bacterial survival following shock compression in the gigapascal range. *Icarus* 293, doi:10.1016/j.icarus.2017.03.031.
- Hendrix AR, Hurford TA, Barge LM, *et al.* (2019) The NASA Roadmap to Ocean Worlds. *Astrobiology* 19:1–27.
- Hibbert RH, Cole MJ, Price MC, *et al.* (2017) The hypervelocity impact facility at the University of Kent: recent upgrades and specialised facilities. *Procedia Engineering* 204:208–214.
- Horneck G, Stöffer D, Eschweiler U, et al. (2001) Bacterial spores survive simulated meteorite impact. *Icarus* 149:285– 290.
- Horneck G, Stöffer D, Ott S, *et al.* (2008) Microbial rock inhabitants survive hypervelocity impacts on Mars-like host planets: first phase of lithopanspermia experimentally tested. *Astrobiology* 8:17–44.
- Jerling A, Burchell MJ, and Tepfer D. (2008) Survival of seeds in hypervelocity impacts. *Int J Astrobiol* 7:217–222.
- Jönsson KI (2019) Radiation tolerance in tardigrades: current knowledge and potential applications in medicine. *Cancers* 11, doi:10.3390/cancers11091333.
- Jönsson KI, Rabbow E, Schill RO, *et al.* (2008) Tardigrades survive exposure to space in low Earth orbit. *Curr Biol* 18: R729–R731.
- Khawaja N, Postberg F, Hillier J, et al. (2019) Low-mass nitrogen-, oxygen-bearing, and aromatic compounds in enceladean ice grains. *Mon Not R Astron Soc* 489:5231–5243.
- Kurosawa K, Genda H, Hyodo R, *et al.* (2019) Assessment of the probability of microbial contamination for sample return from martian moons II: the fate of microbes on martian moons. *Life Sci Space Res* 23:85–100.
- Leighs JA, Hazell PJ, and Appleby-Thomas GJ (2012) The effect of shock loading on the survival of plant seeds. *Icarus* 220:23–28.
- Melosh HJ (1988) The rocky road to panspermia. *Nature* 332: 687–688.
- Melosh HJ (2013) The contact and compression stage of impact cratering. In *Impact Cratering: Processes and Products*, edited by GR Osinski and E Pierazzo, Wiley-Blackwell, Hoboken, NJ, pp 32–42.
- New JS, Mathies RA, Price MC, *et al.* (2020) Characterizing organic particle impacts on inert metal surfaces: foundations for capturing organic molecules during hypervelocity transits of Enceladus plumes. *Meteorit Planet Sci* 55:465–479.
- Ono F, Mori Y, Takarabe K, *et al.* (2008) Effect of high hydrostatic pressure on to life of the tiny animal tardigrade. *J Phys Chem Solids* 69:2297–2300.
- Pasini DLS, Price MC, Burchell MJ, *et al.* (2014) Survival of the tardigrade *Hypsibius dujardini* during hypervelocity impact events up to 3.23 km s<sup>-1</sup> [abstract 1780]. In 45th Lunar and Planetary Science Conference, Lunar and Planetary Institute, Houston.
- Persson D, Halberg KA, Jørgenson A, *et al.* (2011) Extreme stress tolerance in tardigrades: surviving space conditions in low earth orbit. *J Zool Syst Evol Res* 49(S1):90–97.
- Postberg F, Khawaja N, Abel B, *et al.* (2018) Macromolecular organic compounds from the depths of Enceladus. *Nature* 558:564–568.

- Price MC, Solscheid C, Burchell MJ, *et al.* (2013) Survival of yeast spores in hypervelocity impact events up to velocities of 7.4 km s<sup>-1</sup>. *Icarus* 222:263–272.
- Ramsley KR and Head JW III (2013) Mars impact ejecta in the regolith of Phobos: bulk concentration and distribution. *Planet Space Sci* 87:115–129.
- Rebecchi L, Altiero T, Guidetti R, *et al.* (2009) Tardigrade resistance to space effects: first results of experiments on the LIFE-TARSE mission on FOTON-M3. *Astrobiology* 9:581–591.
- Roth L, Saur J, Retherford KD, *et al.* (2014) Transient water vapor at Europa's south pole. *Science* 343:171–174.
- Schill RO and Hengherr S. (2018) Environmental adaptations: desiccation tolerance. In *Water Bears: The Biology of Tardigrades*, edited by RO Schill, Springer International Publishing, Cham, Switzerland, pp 273–293.
- Shematovich VI. (2018) Ocean worlds in the outer reaches of the Solar System: a review. *Solar System Research* 52:371–381.
- Spencer JR, Pearl JC, Segura M, *et al.* (2006) Cassini encounters Enceladus: background and the discovery of a south polar hot spot. *Science* 311:1401–1405.
- Trigo-Rodríguez J, Domínguez G, Burchell MJ, *et al.* (2008) Bulbous tracks arising from hypervelocity capture in aerogel. *Meteorit Planet Sci* 43:75–86.
- Tsou P, Brownlee DE, McKay CE, *et al.* (2012) LIFE: Life Investigation For Enceladus, a sample return mission concept in search for evidence of life. *Astrobiology* 12:730–742.
- Vasanthan T, Alejaldra L, Hider J, *et al.* (2004) G-equivalent acceleration tolerance in the eutardigrade species *Hypsibius dujardini*. *Astrobiology* 17:55–60.

- Veras D, Armstrong DJ, Blake JA, *et al.* (2018) Dynamical and biological panspermia constraints within multiplanet exosystems. *Astrobiology* 18:1106–1122.
- Weronika E and Lukasz K (2017) Tardigrades in space research—past and future. Orig Life Evol Biosph 47:545– 553.
- Willis MJ, Ahrens TJ, Bertani LE, *et al.* (2006) Bugbuster survivability of living bacteria upon shock compression. *Earth Planet Sci Lett* 247:185–196.

Address correspondence to: Mark J. Burchell Centre for Astrophysics and Planetary Science School of Physical Sciences University of Kent, Canterbury Kent CT2 7NH UK

*E-mail:* m.j.burchell@kent.ac.uk

Submitted 12 November 2020 Accepted 24 March 2021

#### Abbreviation Used

PIA = Planar Impact Approximation