



Article A Note on Distance-Based Entropy of Dendrimers

Modjtaba Ghorbani ^{1,*} ^(D), Matthias Dehmer ^{2,3,4,*}, Samaneh Zangi ¹, Abbe Mowshowitz ⁵ and Frank Emmert-Streib ^{6,7}

- ¹ Department of Mathematics, Faculty of Science, Shahid Rajaee Teacher Training University, Tehran 6785-136, Iran
- ² Steyr School of Management, University of Applied Sciences Upper Austria, 4400 Steyr Campus, Austria
- ³ Department of Biomedical Computer Science and Mechatronics, UMIT, 6060 Hall in Tyrol, Austria
- ⁴ College of Artificial Intelligence, Nankai University, Tianjin 300350, China
- ⁵ Department of Computer Science, The City College of New York (CUNY), New York, NY 10031, USA
- ⁶ Predictive Society and Data Analytics Lab, Department of Information Technology and Communication Sciences, Tampere University, 33720 Tampere, Finland
- ⁷ Institute of Biosciences and Medical Technology, Tampere University, 33520 Tampere, Finland
- * Correspondence: mghorbani@sru.ac.ir (M.G.); Matthias.Dehmer@umit.at (M.D.)

Received: 3 July 2019; Accepted: 12 August 2019; Published: 15 August 2019



Abstract: This paper introduces a variant of entropy measures based on vertex eccentricity and applies it to all graphs representing the isomers of octane. Taking into account the vertex degree as well (degree-ecc-entropy), we find a good correlation with the acentric factor of octane isomers. In particular, we compute the degree-ecc-entropy for three classes of dendrimer graphs.

Keywords: vertex eccentricity; graph entropy; dendrimer

1. Introduction

This paper introduces a new measure of graph entropy that takes into account the vertex degree and eccentricity. Each vertex is assigned a probability based on its degree and eccentricity. This assignment defines a probability distribution over the vertices of a graph to which Shannon's entropy function is applied. The result is a numerical value called the eccentricity-entropy of the graph. The main goal of this paper is to study the properties of so-called dendrimer graphs [1,2] by means of eccentricity entropy; the principal result reported here is a good correlation between eccentricity-entropy and an important physical property of dendrimers.

In [1,2], we derived some topological information content of fullerenes. Since fullerenes are three regular graphs, the degree-ecc-entropy and the ecc-entropy explore the same topological information content of a graph. However, dendrimers are completely different. They are hyper-branched macromolecules, and thus, the degree of vertices is important in computing the degree-ecc-entropy. Since the degree-ecc-entropies are based on both the degree and eccentricity of vertices, we chose dendrimers. Here, we first obtain concrete expressions for the graph entropy measures on the defined classes of dendrimers. These results can be useful when applying the measures on the dendrimers for practical applications. Second, we generated numerical results to examine the correlations between the ecc-entropy and the acentric factor of octane isomers. We show that degree-ecc-entropy is highly correlated on dendrimers.

2. Definition and Examples

Let G = (V, E) be a graph where V and E denote the sets of vertices and edges, respectively. The distance between two vertices u, v in G, denoted by d(u, v), is defined as the length

of a minimum path connecting them. The eccentricity of a vertex v, denoted by $\sigma(v)$, is given by $max\{d(u,v) : u \in V(G)\}$; see [3,4].

A number of measures using Shannon's entropy function have been introduced and investigated since the 1950s; see [5–15]. The discrete form of this well-known function is defined for a probability vector $p = (p_1, p_2, ..., p_n)$ and has the form $I(p) = -\sum_{i=1}^{n} p_i \log(p_i)$; see [16]. Note that the logarithms used in this paper are all base two.

Measures such as the one introduced here typically define probability distributions over subsets of graph elements. In the present case, the subsets consist of single vertices. A precise definition of eccentricity entropy is as follows. For a given graph G = (V, E), let $v_i \in V$ and $\mu(v_i) = c_i \sigma(v_i)$, where $c_i > 0$ and $1 \le i \le n$. The entropy $If_{\sigma}(G)$ is called the ecc-entropy based on μ where:

$$If_{\sigma}(G) = -\frac{1}{T} \sum_{i=1}^{n} c_i \sigma(v_i) \log(c_i \sigma(v_i)) + \log(T),$$
(1)

and $T = \sum_{j=1}^{n} c_j \sigma(v_j)$. If we put $c_i = \deg v_i$, then we can reformulate Equation (1) as the following equation:

$$If_{d\sigma}(G) = -\frac{1}{T} \sum_{i=1}^{n} \deg v_i \sigma(v_i) \log(\deg v_i \sigma(v_i)) + \log(T).$$
⁽²⁾

Example 1. Consider the dendrimer graph G[1] shown in Figure 1. It is easy to see that:

$$\begin{aligned} \sigma(1) &= \sigma(2) = 7, \sigma(3) = \sigma(4) = 8, \sigma(5) = \sigma(6) = 9, \\ \sigma(7) &= \sigma(8) = \sigma(9) = \sigma(10) = 10, \\ \sigma(11) &= \sigma(12) = \sigma(13) = \sigma(14) = 11, \\ \sigma(15) &= \sigma(16) = \sigma(17) = \sigma(18) = 12, \\ \sigma(19) &= \sigma(20) = \sigma(21) = \sigma(22) = 13. \end{aligned}$$

Furthermore, deg(5) = deg(6) = 3, deg(19) = deg(20) = deg(20) = deg(22) = 1, and the degree of other vertices is two. Hence,

$$\sum_{i=1}^{22} \deg(v_i)\sigma(v_i) = 7 \times 2 \times 2 + 8 \times 2 \times 2 + 9 \times 2 \times 3 + 10 \times 4 \times 2 + 11 \times 4 \times 2$$
$$+12 \times 4 \times 2 + 13 \times 4 = 430$$

and thus:

$$If_{d\sigma}(G[1]) = \log 430 - (28 \log 14 + 32 \log 16 + 54 \log 27 + 80 \log 20 + 88 \log 22 + 96 \log 24 + 52 \log 13)/430 = 4.417650155.$$

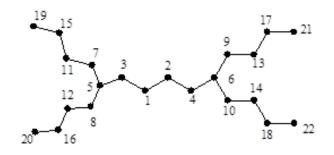


Figure 1. The dendrimer graph G[1].

Consider now two dendrimer graphs G[2] and G[3] depicted in Figures 2 and 3. Similar to the last example, by computing their eccentricities, one can see that:

$$If_{d\sigma}(G[2]) = \log 1814 - (44 \log 22 + 48 \log 24 + 78 \log 39 + 112 \log 28 + 120 \log 30 + 128 \log 32 + 204 \log 51 + 288 \log 36 + 304 \log 38 + 320 \log 40 + 168 \log 21)/1814 = 5.710176689.$$

and:

$$If_{d\sigma}(G[3]) = \log 5694 - (60 \log 30 + 64 \log 32 + 102 \log 51 + 144 \log 36 + 152 \log 38 + 160 \log 40 + 252 \log 63 + 352 \log 44 + 368 \log 46 + 384 \log 48 + 600 \log 75 + 832 \log 52 + 846 \log 54 + 896 \log 56 + 464 \log 29) / 5694 = 6.837410219.$$

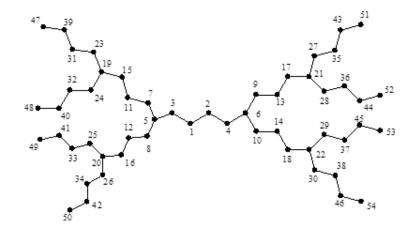


Figure 2. The dendrimer graph G[2].

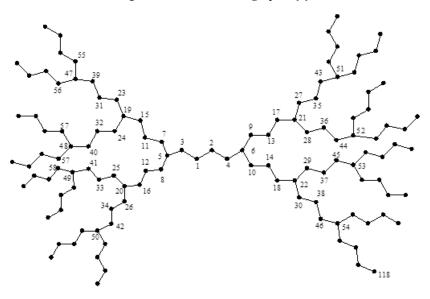


Figure 3. The dendrimer graph *G*[3].

Example 2. Consider all isomers of octane as shown in Figure 4. The acentric factor and the entropy of the octane isomers are given in Table 1. The ecc-entropy of these isomers can be directly derived from the definition of eccentricity and Equation (1). These values are reported in Table 1. By comparing the values of Table 1, one can see easily that there is a correlation $R^2 \approx -0.348$ between ecc-entropy and the acentric factor of octane isomers and a correlation $R^2 \approx -0.36$ between ecc-entropy and S. However, by putting $c_i = degv_i$, we achieve

a new version of entropy, namely degree-ecc-entropy, in which the correlation between degree-ecc-entropy and the acentric factor of octane isomers increases sharply to $R^2 \approx 0.8$. This shows that important physical properties of these molecules can be determined by computing degree-ecc-entropy. Degree-ecc-entropy is a very specialized measure, and of course, other entropy measures might capture other properties of these molecules.




Figure 4. All octane isomers.

Table 1. AcenFac, S, ecc-entropy, and deg-ecc-entropy of the octane isomers.

Molecule	AcentFac	S	ecc-ent	deg-ecc-ent
octane	0.397898	111	2.969845	2.969175
2-methyl 1-heptane	0.377916	109.84	2.9648	2.916803
3-methyl-heptane	0.371002	111.26	2.968892	2.936056
4-methyl-heptane	0.371504	109.32	2.96638	2.947337
3-ethyl-hexane	0.362472	109.43	2.973525	2.961035
2,2-dimethyl-hexane	0.339426	103.42	2.971335	2.852746
2,3-dimethyl-hexane	0.348247	108.02	2.977217	2.905118
2,4-dimethyl-hexane	0.344223	106.98	2.973525	3.433438
2,5-dimethyl-hexane	0.35683	105.72	2.971335	2.887762
3,3-dimethyl-hexane	0.322596	104.74	2.977217	2.897582
3,4-dimethyl-hexane	0.340 345	106.59	2.977217	2.925864
2-methyl-3-ethyl-pentane	0.332433	106.06	2.967307	2.936529
3-methyl-3-ethyl-pentane	0.306 899	101.48	2.968919	2.935986
2,2,3-trimethyl-pentane	0.300816	101.31	2.967307	2.84966
2,2,4-trimethyl-pentane	0.30537	104.09	2.96772	2.7696979
2,3,3-trimethyl-pentane	0.293177	102.06	2.968919	2.88075
2,3,4-trimethyl-pentane	0.317422	102.39	2.967307	2.883862
2,2,3,3-tetramethylbutane	0.255294	93.06	2.980826	2.8366

3. General Results on the Ecc-Entropy of Dendrimers

Two vertices of a graph are said to be similar if one can be mapped into the other by an automorphism. This is important here since it is well known that similar vertices have the same eccentricity. Hence, in a vertex-transitive graph, for all sequences $c_1 \ge c_2 \ge ... \ge c_n$, we have:

$$If_{\sigma}(G) = \log\left(\sum_{i=1}^{n} c_i\right) - \sum_{i=1}^{n} \frac{c_i}{\sum_{j=1}^{n} c_j} \log(c_i).$$
(3)

As a special case, if $c_i = c_j$ for all $i \neq j$, then $If_{\sigma}(G) = \log(n)$.

Proposition 1 ([9]). Suppose G is a graph and V_1, V_2, \dots, V_k are all orbits of Aut(G) on V(G). Then:

$$If_{\sigma}(G) = \log\left(\sum_{i=1}^{k} \sigma(x_i) \sum_{i=1}^{|V_i|} c_j\right) - \sum_{i=1}^{k} \sigma(x_i) \sum_{j=1}^{|V_i|} \frac{c_j}{\sum_{t=1}^{k} \sigma(x_t) \sum_{l=1}^{|V_i|} c_l} \log(c_j \sigma(x_i)).$$
(4)

In addition, if $c_1 = c_2 = ... = c_n$, then:

$$\log\left(\Theta(G)\right) - \frac{1}{\Theta(G)}\sum_{i=1}^{k} |V_i|\sigma(x_i)\log(\sigma(x_i)),\tag{5}$$

where $\Theta(G) = \sum_{u \in V} \sigma(u)$.

Dendrimers constructed by hyper-branched macromolecules can be arranged in either convergent or divergent form. A dendrimer graph is a molecular graph associated with a dendrimer molecule. The aim of this section is to determine the ecc-entropy of three classes of dendrimers. The first class consists of connected, acyclic graphs, namely trees.

Let G[n] be the dendrimer graph shown in Figure 5 with $6 + \sum_{i=1}^{n} 2^{i+3}$ vertices. Note that G[0] is isomorphic to the path P_6 . Clearly,

$$|V(G[n])| = 8\sum_{i=1}^{n} 2^{i} + 6 = 8(2^{n+1} - 1 - 1) + 6 = 2^{n+4} - 10.$$
 (6)

Hence, we have the following theorem.

Theorem 1. For graph G[n], if $c_i = c_j$ for $i \neq j$ then,

$$If_{\sigma}(G[n]) = \log(m) - 2(\sigma \log \sigma + (\sigma + 1) \log(\sigma + 1) + (\sigma + 2) \log(\sigma + 2) + \sum_{i=1}^{n} 2^{i} \sum_{j=3}^{6} (\sigma + 4(i-1) + j) \log(\sigma + 4(i-1) + j)) / m$$

where $\sigma = 4n + 3$ and $m = 6\sigma + 6 + 2\sum_{i=1}^{n} 2^{i}(4\sigma + 16i + 2)$. If in addition $c_i = degv_i$, then:

$$\begin{split} If_{d\sigma}(G[n]) &= \log(m) - (4(\sigma \log 2\sigma + (\sigma+1)\log 2(\sigma+1)) + 6(\sigma+2)\log 3(\sigma+2) \\ &+ 4\sum_{i=1}^{n} 2^{i}\sum_{j=3}^{5} (\sigma+4(i-1)+j)\log 2(\sigma+4(i-1)+j) \\ &+ 6\sum_{k=1}^{n-1} 2^{k}(\sigma+4k+2)\log 3(\sigma+4k+2) \\ &+ 2^{n+1}(\sigma+4n+2)\log(\sigma+4n+2))/m \end{split}$$

where:

$$\sigma = 4n + 3, m = 14\sigma + 16 + 4\sum_{i=1}^{n} 2^{i}(3\sigma + 12i) + 6\sum_{j=1}^{n-1} 2^{j}(\sigma + 4j + 2) + 2^{n+1}(\sigma + 4n + 2).$$

Proof. Applying our method for graph G[1], G[2] and G[3] in Example 1, we obtain the eccentricity values of vertices in Table 2. It is easy to see that every vertex of G[n] has degree 1, 2, or 3. Since G[n] has n orbits, there are n types of vertices in G[n] and $\sigma = 4n + 3$. Computing the eccentricity of each vertex as reported in Table 2, the assertion follows. \Box

Table 2. Eccentricity of every vertex of G[n] in general.

Step	Vertex	No.	d(u)	$\sigma(u)$
1	v_1	2	2	σ
	v_3	2	2	$\sigma + 1$
	v_5	2	3	$\sigma + 2$
	v_7	4	2	$\sigma + 3$
	v_{11}	4	2	$\sigma + 4$
	v_{15}	4	2	$\sigma + 5$
	v_{19}	4	3	$\sigma + 6$
2	v_1	8	2	$\sigma + 7$
	v_9	8	2	$\sigma + 8$
	v_{17}	8	2	$\sigma + 9$
	v_{25}	8	3	$\sigma + 10$
÷				
i	v_1	2^{i+1}	2	$\sigma + 4(i-1) + 3$
	$v_{2^{i+1}+1}$	2^{i+1}	2	$\sigma + 4(i-1) + 4$
	$v_{2 \times 2^{i+1}+1}$	2^{i+1}	2	$\sigma + 4(i-1) + 5$
	$v_{3 \times 2^{i+1}+1}$	2^{i+1}	3	$\sigma + 4(i-1) + 6$
÷				
n	v_1	2^{n+1}	2	$\sigma + 4(n-1) + 3$
	$v_{2^{n+1}+1}$	2^{n+1}	2	$\sigma + 4(n-1) + 4$
	$v_{2 \times 2^{n+1}+1}$	2^{n+1}	2	$\sigma + 4(n-1) + 5$
	$v_{3 \times 2^{n+1}+1}$	2^{n+1}	1	$\sigma + 4(n-1) + 6$

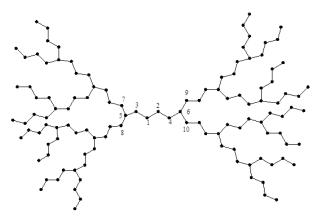


Figure 5. The dendrimer graph G[n].

Example 3. Consider the dendrimer graph H[1] as depicted in Figure 6. It is easy to see that:

$$\begin{array}{rcl} \sigma(1) &=& \sigma(2) = 9, \sigma(3) = \sigma(4) = 10, \sigma(5) = \sigma(6) = \sigma(7) = \sigma(8) = 11, \\ \sigma(9) &=& \sigma(10) = \sigma(11) = \sigma(12) = 12, \sigma(13) = \sigma(14) = \sigma(15) = \sigma(16) = 13, \\ \sigma(17) &=& \sigma(18) = \sigma(19) = \sigma(20) = 14, \sigma(21) = \sigma(22) = \sigma(23) = \sigma(24) = 15, \\ \sigma(25) &=& \sigma(26) = \sigma(27) = \sigma(28) = 16, \sigma(29) = \sigma(30) = \sigma(31) = \sigma(32) = 17. \end{array}$$

Furthermore, deg(3) = deg(4) = 3, deg(29) = deg(30) = deg(31) = deg(32) = 1, and the degree of other vertices is two. Hence,

$$\sum_{i=1}^{32} \deg(v_i)\sigma(v_i) = 2 \times 2 \times 9 + 2 \times 3 \times 10 + 8(11 + 12 + 13 + 14 + 15 + 16) + 4 \times 17 = 812.$$

and thus:

$$If_{d\sigma}(H[1]) = \log 812 - \frac{1}{812} \left(36 \log 18 + 60 \log 30 + 8 \sum_{i=11}^{16} i \log 2i + 4 \times 17 \right)$$

= 4.971787954.

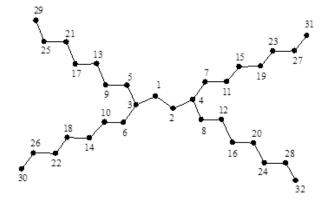


Figure 6. The dendrimer graph H[1].

Furthermore, for n = 2, 3, H[2] *and* H[3] *are depicted in Figures 7 and 8, and we obtain:*

$$If_{d\sigma}(H[2]) = \log 4326 - \frac{1}{4326} (64 \log 32 + 102 \log 34 + 8 \sum_{i=18}^{23} i \log 2i + 4 \times 3 \times 24 \log 72 + 16 \sum_{j=25}^{30} \log 2j + 8 \times 31 \log 31)$$

= 6.426696727.

$$If_{d\sigma}(H[3]) = \log 14840 - \frac{1}{14840} (52 \log 46 + 144 \log 48 + 8 \sum_{i=25}^{30} i \log 2i + 4 \times 3 \times 31 \log 93 + 16 \sum_{j=32}^{37} j \log 2j + 8 \times 3 \times 38 \log 114 + 32 \sum_{k=39}^{44} k \log 2k + 16 \times 45 \log 45) = 7.605173937.$$

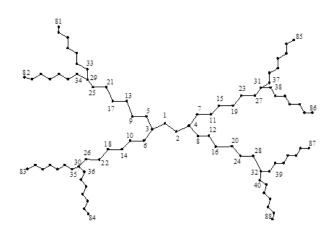


Figure 7. The dendrimer graph H[2].

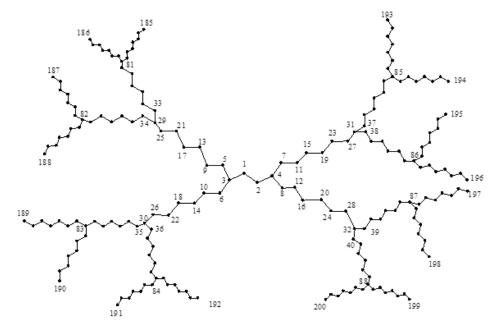


Figure 8. The dendrimer graph H[3].

In general, the number of vertices of H[n] is:

$$|V(H[n])| = 4 + 4 \times 7 + 8 \times 7 + \dots + 2^{n+1} \times 7 = 4 + 7 \sum_{i=1}^{n} 2^{i+1}$$
$$= 4 + 14(2^{n+1} - 1 - 1) = 7 \times 2^{n+2} - 24.$$

Hence, we conclude the following theorem.

Theorem 2. Let H[n] be a dendrimer graph as shown in Figures 7 and 8. If $c_i = c_j$ for $i \neq j$, then:

$$If_{\sigma}(H[n]) = \log(m) - 2\left(\sigma\log\sigma + (\sigma+1)\log(\sigma+1) + \sum_{i=1}^{n} 2^{i} \sum_{j=2}^{8} (\alpha)\log(\alpha)\right) / m$$

where $\sigma = 7n + 2$, $m = 4\sigma + 2 + 14\sum_{i=1}^{n} 2^{i}(\sigma + 7i - 2)$ and $\alpha = \sigma + 7(i - 1) + j$. If $c_i = d_i$, then:

$$\begin{split} If_{d\sigma}(H[n]) &= \log(m) - (4\sigma\log 2\sigma + 6(\sigma+1)\log 3(\sigma+1) \\ &+ 4\sum_{i=1}^{n} 2^{i}\sum_{j=2}^{7} (\sigma+7(i-1)+j)\log(\sigma+7(i-1)+j) \\ &+ 6\sum_{k=1}^{n-1} 2^{k}(\sigma+7k+1)\log 3(\sigma+7k+1) \\ &+ 2^{n+1}(\sigma+7n+1)\log(\sigma+7n+1))/m \end{split}$$

where $\sigma = 7n + 2$ and $m = 10\sigma + 6 + 12\sum_{i=1}^{n} 2^{i}(2\sigma + 14i - 5) + 6\sum_{j=1}^{n-1} 2^{j}(\sigma + 7j + 1) + 2^{n+1}(\sigma + 7n + 1).$

Proof. As in the proof of Theorem 1, since there are *n* orbits for this graph, we can divide the vertices of the graph into *n* distinct types. Using Table 3, the proof is straightforward. \Box

Step	Vertex	No.	d(u)	$\sigma(u)$
1	v_1	2	2	σ
	v_3	2	3	$\sigma + 1$
	v_5	4	2	$\sigma + 2$
	v_9	4	2	$\sigma + 3$
	÷	÷	÷	:
	v_{25}	4	2	$\sigma + 7$
	v_{29}	4	3	$\sigma + 8$
2	v_1	8	2	$\sigma + 9$
	v_9	8	2	$\sigma + 10$
	÷	÷	÷	:
	v_{41}	8	2	$\sigma + 14$
	v_{49}	8	3	$\sigma + 15$
÷				
i	v_1	2^{i+1}	2	$\sigma + 7(i-1) + 2$
	$v_{2^{i+1}+1}$	2^{i+1}	2	$\sigma + 7(i-1) + 3$
	$v_{2 \times 2^{i+1}+1}$	2^{i+1}	2	$\sigma + 7(i-1) + 4$
	:	÷	÷	:
	$v_{6 \times 2^{i+1}+1}$	2^{i+1}	3	$\sigma + 7(i-1) + 8$
:				

Table 3. Eccentricity of every vertex of H[n] where $\sigma = 7n + 2$.

Table 3. Cont.

Step	Vertex	No.	d(u)	$\sigma(u)$
п	v_1	2^{n+1}	2	$\sigma + 7(n-1) + 2$
	$v_{2^{n+1}+1}$	2^{n+1}	2	$\sigma + 7(n-1) + 3$
	$v_{2 \times 2^{n+1}+1}$	2^{n+1}	2	$\sigma + 7(n-1) + 4$
	:	:	:	:
	$v_{6 \times 2^{n+1}+1}$	2^{n+1}	1	$\sigma + 7(n-1) + 3$

Finally, we are ready to compute the entropy of dendrimer graph K[n] shown in Figures 9–11. First, we assume n = 1; see Figure 9. It is not difficult to see that:

$$\begin{array}{rcl} \sigma(1) &=& \sigma(2) = 14, \sigma(3) = \sigma(4) = \sigma(25) = \sigma(28) = 13, \\ \sigma(5) &=& \sigma(6) = \sigma(7) = \sigma(8) = \sigma(26) = \sigma(27) = 12, \\ \sigma(9) &=& \sigma(10) = \sigma(11) = \sigma(12) = \sigma(22) = \sigma(23) = 11, \\ \sigma(13) &=& \sigma(14) = \sigma(15) = \sigma(16) = \sigma(18) = \sigma(19) = 10, \\ \sigma(17) &=& \sigma(18) = \sigma(19) = \sigma(20) = 14, \sigma(21) = \sigma(22) = \sigma(23) = \sigma(24) = 15, \\ \sigma(29) &=& \sigma(30) = 15, \sigma(31) = \sigma(32) = 16, \sigma(33) = \sigma(34) = \sigma(35) = \sigma(36) = 17, \\ \sigma(37) &=& \sigma(38) = 15, \sigma(39) = \sigma(40) = 18, \\ \sigma(41) &=& \sigma(42) = \sigma(43) = \sigma(44) = \sigma(45) = \sigma(46) = 19. \end{array}$$

Furthermore, deg(3) = deg(4) = deg(9) = ... = deg(20) = deg(31) = deg(32) = deg(37) = ... = deg(40) = 3, deg(43) = deg(44) = deg(45) = deg(46) = 1, and the degree of the other vertices is two. Hence,

$$\begin{split} \sum_{i=1}^{46} \deg(v_i) \sigma(v_i) &= 6 \times 3 \times 10 + 2 \times 2 \times 11 + 6 \times 3 \times 11 + 8 \times 2 \times 12 + 2 \times 2 \times 13 \\ &+ 2 \times 3 \times 13 + 2 \times 2 \times 14 + 2 \times 2 \times 15 + 2 \times 3 \times 16 + 4 \times 2 \times 17 \\ &+ 4 \times 3 \times 18 + 2 \times 2 \times 19 + 4 \times 1 \times 19 = 1460 \end{split}$$

and thus:

$$If_{d\sigma}(K[1]) = \log 1460 - (180 \log 30 + 198 \log 33 + 44 \log 22 + 192 \log 24 + 52 \log 24 + 156 \log 39 + 56 \log 28 + 60 \log 30 + 96 \log 48 + 136 \log 34 + 216 \log 54 + 76 \log 38 + 76 \log 19) / 1460 = 5.466783542.$$

Similarly, we can compute these values for the cases n = 2 in graph K[n], which is depicted in Figure 10. A direct computation shows that:

$$If_{d\sigma}(K[2]) = \log 4284 - (270 \log 45 + 288 \log 48 + 64 \log 32 + 272 \log 34 + 72 \log 36 + 216 \log 54 + 76 \log 38 + 80 \log 40 + 126 \log 63 + 176 \log 44 + 276 \log 69 + 288 \log 48 + 200 \log 50 + 312 \log 78 + 432 \log 54 + 672 \log 84 + 232 \log 58 + 232 \log 29)/4284 = 6.094766741.$$

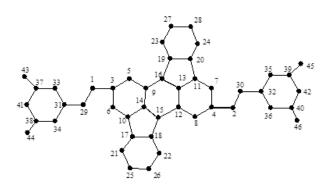


Figure 9. The dendrimer graph *K*[1].

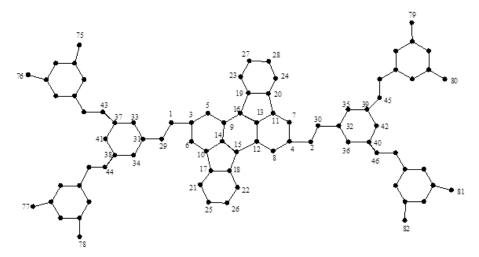


Figure 10. The dendrimer graph *K*[2].

Now, consider Table 4 and Figure 11. As found in the previous theorems, there are *n* types of vertices in graph K[n], and their eccentricities are reported in Table 4. In general, the number of vertices of K[n] is:

$$|V(H[n])| = 28 + 2 \times 9 + 4 \times 9 + \dots + 2^n \times 9 = 28 + 9 \sum_{i=1}^n 2^i$$
$$= 28 + 9(2^{n+1} - 1 - 1) = 9 \times 2^{n+1} + 10.$$

Hence, we have the following theorem:

Theorem 3. Let K[n] be the dendrimer graph shown in Figure 11. If $c_i = c_j$ for $i \neq j$, then:

$$\begin{split} If_{\sigma}(K[n]) &= \log(m) - (2\sigma\log\sigma + 4(\sigma-1)\log(\sigma-1) + 8(\sigma-2)\log(\sigma-2) \\ &+ 8(\sigma-3)\log(\sigma-3) + 6(\sigma-4)\log(\sigma-4) \\ &+ \sum_{i=1}^{n} 2^{i}(\sigma+5i-4)\log(\sigma+5i-4) + \sum_{j=1}^{n} 2^{j}(\sigma+5j-3)\log(\sigma+5j-3) \\ &+ \sum_{k=1}^{n} 2^{k+1}(\sigma+5k-2)\log(\sigma+5k-2) \\ &+ \sum_{l=1}^{n} 2^{l+1}(\sigma+5l-1)\log(\sigma+5l-1) + 3\sum_{t=1}^{n} 2^{t}(\sigma+5t)\log(\sigma+5t)) / m \end{split}$$

where $\sigma = 5n + 9$, $m = 28\sigma - 68 + \sum_{i=1}^{n} 2^{i}(9\sigma + 45i - 13)$. If $c_i = d_i$, then:

$$\begin{split} If_{d\sigma}(K[n]) &= \log(m) - (18(\sigma - 4)\log 3(\sigma - 4) + 4(\sigma - 3)\log 2(\sigma - 3) \\ &+ 18(\sigma - 3)\log 3(\sigma - 3) + 16(\sigma - 2)\log 2(\sigma - 2) + 6(\sigma - 1)\log 3(\sigma - 1) \\ &+ 4(\sigma - 1)\log 2(\sigma - 1) + \sigma \log 2\sigma + 2\sum_{i=1}^{n} 2^{i}(\sigma + 5i - 4)\log 2(\sigma + 5i - 4) \\ &+ 3\sum_{j=1}^{n} 2^{j}(\sigma + 5j - 3)\log 3(\sigma + 5j - 3) \\ &+ 4\sum_{k=1}^{n} 2^{k+1}(\sigma + 5k - 2)\log 2(\sigma + 5k - 2) \\ &+ 6\sum_{l=1}^{n} 2^{l}(\sigma + 5l - 1)\log 3(\sigma + 5l - 1) + 2\sum_{l=1}^{n} 2^{t}(\sigma + 5l)\log 2(\sigma + 5l) \\ &+ 4\sum_{r=1}^{n-1} 2^{r}(\sigma + 5r)\log 2(\sigma + 5r) + 2^{n+1}(\sigma + 5n)\log(\sigma + 5n))/m \end{split}$$

where $\sigma = 5n + 9$ and $m = 350n + 450 + \sum_{i=1}^{n} 2^{i}(85n + 85i + 122) + 4\sum_{j=1}^{n-1} 2^{j}(5n + 5j + 9) + 2^{n}(20n + 18).$

Table 4. Eccentricity of every vertex of K[n] in the total case.

Step	Vertex	No.	d(u)	$\sigma(u)$
1	v_1	2	2	σ
	v_3	2	3	$\sigma - 1$
	v_{25}	2	2	$\sigma - 1$
	v_5	8	2 2 3	$\sigma-2$
	v_{22}	2	2	$\sigma - 3$
	v_9	6		$\sigma - 3$
	v_{13}	6	3	$\sigma-4$
	v_{29}	2	2	$\sigma + 1$
	v_{31}	2	3	$\sigma + 2$
	÷	: 2	: 2 2 2	÷
	v_{41}	2	2	$\sigma + 5$
	v_{43}	4	2	$\sigma + 5$
2	v_1	4	2	$\sigma + 6$
	v ₂₉	4	3	σ + 7
	v ₂₉	8	2	$\sigma + 8$
	v_1	8	3	$\sigma + 9$
	v_9	4	2	$\sigma + 10$
	<i>v</i> 9	8	2	$\sigma + 10$
: i				
i	v_1	2^i	2	$\sigma + 5(i-1) + 1$
	$v_{2^{i}+1}$	2^i	3	$\sigma + 5(i-1) + 2$
	$v_{2^{i+1}+1}$	2^{i+1}	2	$\sigma + 5(i-1) + 3$
	$v_{2^{i+2}+1}$	$2^{i+1}_{2^i}$	3	$\sigma + 5(i-1) + 4$
	$v_{3 \times 2^{i+1}+1}$	2^i	2	$\sigma + 5(i-1) + 5$
	$v_{7 \times 2^i + 1}$	2^{i+1}	2	$\sigma + 5(i-1) + 5$
÷				
п	v_1	2^n	2	$\sigma + 5(n-1) + 1$
	$v_{2^{n}+1}$	2^n	3	$\sigma + 5(n-1) + 2$
	$v_{2^{n+1}+1}$	2^{n+1}	2	$\sigma + 5(n-1) + 3$

Table 4. Cont.

Step	Vertex	No.	d(u)	$\sigma(u)$	
	$v_{2^{n+2}+1}$	2^{n+1}	3	$\sigma + 5(n-1) + 4$	
	$v_{3 \times 2^{n+1}+1}$	2 ^{<i>n</i>}	2	$\sigma + 5(n-1) + 5$	
	$v_{7 \times 2^{n+1}}$	2^{n+1}	1	$\sigma + 5(n-1) + 5$	

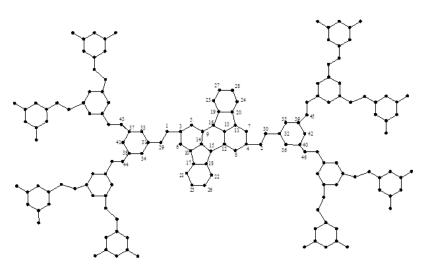


Figure 11. The dendrimer graph K[n].

4. Numerical Results

One method to estimate the complexity of a network is to measure the entropy of network invariants, such as eccentricity or degree sequences; see [17]. On the other hand, the main application of the Shannon entropy is the information content of graphs. In [18], it was shown how the entropy of different graph properties can produce divergent values of entropy for exactly the same graph.

The findings presented in this section show that the correlation between ecc and degree-ecc-entropy measures of three dendrimers is approximately $R^2 \approx 0.999$, see Figures 12–14. This means that the ecc and degree-ecc-entropy measures might be interesting for further investigations in predicting the physico-chemical properties of molecules [12,14,18–24]. The reasons for choosing these molecular descriptors is that the dendrimers are hyper-branched molecules the degree and eccentricity of vertices of which are important.

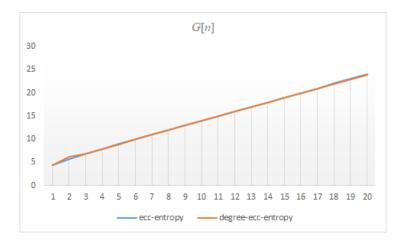


Figure 12. The correlation $R^2 \approx 0.999858$ between the ecc and degree-ecc-entropies of G[n].

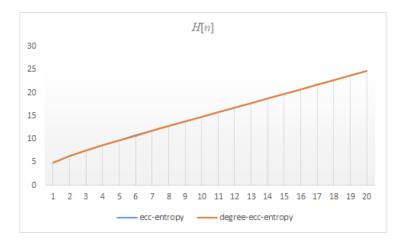


Figure 13. The correlation $R^2 \approx 0.999858$ between the ecc and degree-ecc-entropies of H[n].

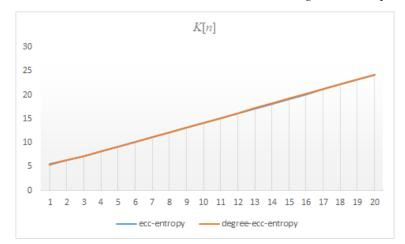


Figure 14. The correlation $R^2 \approx 0.999858$ between the ecc and degree-ecc-entropies of K[n].

5. Conclusions

In this paper, we studied the mathematical description of chemical structures using informationentropy-based structural descriptors. In other words, the present paper established important correlations between ecc and degree-ecc-entropies of three dendrimers G[n], H[n], and K[n]. In [1], the authors focused on fullerenes and computed some results on these structures. Since fullerenes are regular graphs and the degree-ecc-entropies are based on both the degree and eccentricity of vertices, we chose dendrimers, which are highly branched molecules. In future work, we plan to apply our methods to other classes of molecular graphs.

Author Contributions: M.G., M.D., S.Z., A.M., and F.E.S. wrote the paper.

Funding: Matthias Dehmer thanks the Austrian Science Funds for supporting this work (project P30031).

Conflicts of Interest: The authors declare no conflicts of interest.

References

- 1. Ghorbani, M.; Dehmer, M.; Zangi, S. Graph operations based on using distance-based graph entropies. *Appl. Math. Comput.* **2018**, *333*, 547–555. [CrossRef]
- Ghorbani, M.; Dehmer, M.; Zangi, S. On certain aspects of graph entropies of fullerenes. *MATCH Commun. Math. Comput. Chem.* 2019, *81*, 163–174.
- 3. Ashrafi, A.R.; Ghorbani, M. Eccentric Connectivity Index of Fullerenes. In *Novel Molecular Structure Descriptors–Theory and Applications II*; Gutman, I., Furtula, B., Eds.; MCM: Kragujevac, Serbia, 2008; pp. 183–192.

- 4. Bonchev, D; Trinajestić, N. Information theory, distance matrix and molecular branching. *J. Chem. Phys.* **1977**, 67, 4517–4533. [CrossRef]
- 5. Dehmer, M.; Emmert-Streib, F.; Shi, Y. Graph distance measures based on topological indices revisited. *Appl. Math. Comput.* **2015**, *266*, 623–633. [CrossRef]
- 6. Dehmer, M.; Mehler, A. A new method of measuring similarity for a special class of directed graphs. *Tatra Mt. Math. Publ.* **2007**, *36*, 39–59.
- 7. Dehmer, M.; Mowshowitz, A. Generalized graph entropies. *Complexity* 2011, 17, 45–50. [CrossRef]
- 8. Dehmer, M.; Mowshowitz, A.; Emmert-Streib, F. Connections between classical and parametric network entropies. *PLoS ONE* **2011**, *6*, e15733. [CrossRef] [PubMed]
- 9. Dehmer, M.; Sivakumar, L.; Varmuza, K. Uniquely discriminating molecular structures using novel eigenvalue-based descriptors. *MATCH Commun. Math. Comput. Chem.* **2012**, *67*, 147–172.
- 10. Dehmer, M. Strukturelle Analyse web-basierter Dokumente. In *Multimedia und Telekooperation*, *Deutscher Universitäts Verlag*; Springer: Wiesbaden, Germany, 2006.
- Dehmer, M.; Varmuza, K.; Borgert, S.; Emmert-Streib, F. On entropy-based molecular descriptors: Statistical analysis of real and synthetic chemical structures. *J. Chem. Inf. Model.* 2009, 49, 1655–1663. [CrossRef] [PubMed]
- 12. Gutman, I.; Furtula, B.; Katanić, V. Randić index and information. *AKCE Int. J. Graphs Comb.* 2018, 18. [CrossRef]
- 13. Kazemi, R. Entropy of weighted graphs with the degree-based topological indices as weights. *MATCH Commun. Math. Comput. Chem.* **2016**, *76*, 69–80.
- 14. Li, X.; Qin, Z.; Wei, M.; Gutman, I. Novel inequalities for generalized graph entropies graph energies and topological indices. *Appl. Math. Comput.* **2015**, *259*, 470–479. [CrossRef]
- 15. Dehmer, M.; Emmert-Streib, F.; Shi, Y. Interrelations of graph distance measures based on topological indices. *PLoS ONE* **2014**, *9*, e94985. [CrossRef] [PubMed]
- 16. Shannon, C.E.; Weaver, W. *The Mathematical Theory of Communication;* University of Illinois Press: Urbana, IL, USA, 1949.
- 17. Morzy, M.; Kajdanowicz, T.; Kazienko, P. On Measuring the Complexity of Networks: Kolmogorov Complexity versus Entropy. *Complexity* **2017**, 2017, 3250301. [CrossRef]
- Zenil, H.; Kiani , N.A.; Tegnér, J. Low-algorithmic-complexity entropy-deceiving graphs. *Phys. Rev. E* 2017, 96, 012308. [CrossRef] [PubMed]
- 19. Aslam, A.; Nadeem, M.F.; Zahid, Z.; Zafar, S.; Gao, W. Computing certain topological indices of the line graphs of subdivision graphs of some rooted product graphs. *Mathematics* **2019**, *7*, 393. [CrossRef]
- 20. Aslam, A.; Ahmad, S.; Binyamin, M.A.; Gao, W. Calculating topological indices of certain OTIS Interconnection networks. *Open Chem.* **2019**, *17*, 220–228. [CrossRef]
- 21. Bonchev, D; Buck, G.A. Quantitative measures of network complexity. In *Complexity in Chemistry, Biology, and Ecology*; Springer: New York, NY, USA, 2005; pp. 191–235.
- 22. Škrekovski, R.; Dimitrov, D.; Zhong, J.M.; Wu, H.L.; Gao, W. Remarks on multiplicative atom-bond connectivity index. *IEEE Access* **2019**, *7*, 76806–76811. [CrossRef]
- 23. Zenil, H.; Kiani , N.A.; Tegnér, J. A Review of graph and network complexity from an algorithmic information perspective. *Entropy* **2018**, *20*, 551. [CrossRef]
- 24. Zenil, H.; Kiani , N.A.; Shang, M.; Tegnér, J. Algorithmic complexity and reprogrammability of chemical structure networks. *Parallel Process. Lett.* **2018**, *28*, 1850005. [CrossRef]



© 2019 by the authors. Licensee MDPI, Basel, Switzerland. This article is an open access article distributed under the terms and conditions of the Creative Commons Attribution (CC BY) license (http://creativecommons.org/licenses/by/4.0/).