

# Path planning using Harmonic Functions and Probabilistic Cell Decomposition

Jan Rossell and Pedro Iñiguez

*IOC-DT-P-2004-16 Octubre 2004* 

Institut d'Organització i Control de Sistemes Industrials



# Path planning using Harmonic Functions and Probabilistic Cell Decomposition

Jan Rosell

Pedro Iñiguez

\*Inst. d'Organització i Control de Sistemes Industrials (IOC-UPC) Dept. Eng. Electrònica Elèctrica i Automàtica (URV) Barcelona, SPAIN, Email: jan.rosell@upc.es Tarragona, SPAIN, Email: pinyigue@etse.urv.es

#### Abstract

Potential-field approaches based on harmonic functions have good path planning properties, although the explicit knowledge of the robot's Configuration Space is required. To overcome this drawback, a combination with a random sampling scheme is proposed. Harmonic functions are computed over a  $2^d$ -tree decomposition of a *d*-dimensional Configuration Space that is obtained with a probabilistic cell decomposition (sampling and classification). Cell sampling is biased towards the more promising regions by using the harmonic function values. Cell classification is performed by evaluating a set of configurations of the cell obtained with a deterministic sampling sequence that provides a good uniform and incremental coverage of the cell. The proposed planning framework opens the use of harmonic functions to higher dimensional *C*-spaces.

### I. INTRODUCTION

The planning of collision-free paths for a robot through the obstacles in a workspace is a difficult problem that is usually tackled in the robot's Configuration Space (C-space). In C-space the robot is mapped to a point and the obstacles in the workspace are enlarged accordingly (C-obstacles). The C-space explicitly captures the motion freedom of the robot, which facilitates path planning issues. Nevertheless, the dimension of the C-space is generally high, since it is equal to the number of degrees of freedom of the robot, and the characterization of C-obstacles is a barrier that precludes the use of many motion planning approaches.

Sampling-based motion planners, like Probabilistic Roadmap Methods (PRMs [1]) or those based on the Rapidly-exploring Random Trees (RRT [2]), are giving very good results in robot path planning problems with many degrees of freedom. Its success is mainly due to the fact that they are sampled-based, i.e. the explicit characterization of C-obstacles is not required but only sample configurations of C-space are checked for collision.

To improve sampling efficiency and to be able to find a path with as few C-space samples as possible, several variants have been proposed to bias the sampling towards the most promising and difficult regions. For instance, a sample distribution is defined such that it increases the number of samples on the border of the C-obstacles [3], or around the medial axis of the free C-space [4], or around the initial and goal configurations [5]. The use of an artificial potential field is also proposed to bias the sampling towards narrow passages [6] [7]. In comparison to those approaches, sampling efficiency can also be achieved by deterministic sampling sequences [8] [9]. Deterministic sampling sequences have the advantages of classical grid search approaches (i.e. a lattice structure) and a good uniform coverage of the C-space. These features are the reasons why they have given very good results in PRM-like planners [10].

Other path planning approaches, like those based on potential-field methods have also given good results, although not in high dimensional C-spaces, since usually an approximate decomposition of C-space is required [11]. Among them, those based on harmonic functions are interesting because they give rise to practical, resolution-complete planners without local minima [12]. Some attempts have been carried to extend the use of potential-field based methods to higher dimensional C-spaces, by combining them with a random sampling scheme (in a similar way as roadmap methods gave rise to PRM). For instance, in [13] a global navigation function is defined over a collection of spherical balls of different radius that cover the free C-space. Those balls are arranged as a graph that is incrementally build following sampling-based techniques. The approach we propose is called Probabilistic Harmonic-function-based Method (PHM) and was introduced in [14]. PHM combines harmonic functions and random sampling of cells, which allows the use of the harmonic functions approach without the explicit knowledge of the C-space, and ii) harmonic functions are used to bias the random sampling of cells which allows to find a solution channel having explored as few cells as possible.

This paper further extends the PHM approach by introducing a probabilistic classification of the cells that are sampled during the exploration phase. Cells are classified as free, obstacle or partially free depending on the collision test evaluated at a set of configurations of the cell (a similar method is proposed in [15]). A deterministic sampling sequence is proposed to

This work was partially supported by the CICYT projects DPI2004-03104 and DPI2002-03540

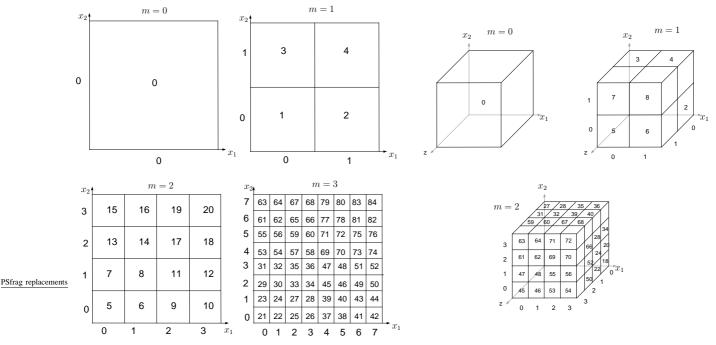


Fig. 1. Cell codes for different levels in the hierarchy in 2D and 3D C-spaces.

generate those test sets. The degree of knowledge of the type of cell, obtained by the probabilistic classification, is then used to introduce another bias to the random cell sampling.

The paper is structured as follows. Section II reviews the basic PHM path planning approach. Sections III and IV introduce, respectively the cell classification and the cell sampling procedures. Section V presents the general planning algorithm that is illustrated with an example. Finally Section VI summarizes the contributions.

# II. BASIC PHM APPROACH

# A. C-space decomposition

The following  $2^d$ -tree decomposition of a *d*-dimensional *C*-space is considered [16]. An initial cell,  $b^0$ , covering the entire *C*-space is the tree root ( $b^0$  is considered to have sides with unitary size). The levels in the tree are called partition levels and are enumerated such that the tree root is the partition level 0 and the maximum resolution corresponds to partion level *M*. Partition levels are denoted by super-indices: a cell of a given partition level *m* is called an *m*-cell, and denoted as  $b^m$ . The *m*-cells have sides of size  $s_m = 1/2^m$ .

A code convention that univocally labels and locates each cell of the  $2^d$ -tree decomposition of C-space is used. With this code convention, any subset of cells, e.g. those belonging to the subset  $C_{free}$  of collision-free configurations, can be managed as a list of codes, in a similar way as the *linear quadtrees* proposed in [17] for d = 2.

The cell codes are non-negative integers that univocally locate the cells in C-space. The codes for a given partition level m range from  $C_{ini}^m$  to  $C_{end}^m$ , with:

$$C_{ini}^m = \frac{2^{dm} - 1}{2^d - 1} \tag{1}$$

$$C_{end}^m = 2^d C_{ini} \tag{2}$$

Since  $C_{ini}^m = C_{end}^{(m-1)} + 1$ , the proposed code convention uses all non-negative integers. Figure 1 shows the codes used for the cells of different partition levels for 2D and 3D C-spaces.

Let  $V_{b_k}^m = (v_1^m, \dots, v_d^m)$  be the coordinates of an *m*-cell,  $b_k^m$ , with each component expressed in base 2 as  $v_j^m = (a_{mj} \dots a_{1j})_2$ . Then, the code k of the cell is computed using the following expression:

$$k = C_{ini}^m + \sum_{i=1}^m r_i 2^{d(i-1)}$$
(3)

where  $r_i = (a_{id} \dots a_{i1})_2 \quad \forall i \in 1 \dots m$  are the coefficients retrieved from the following table [18]:

PSfrag replacements

 $s_0$ 

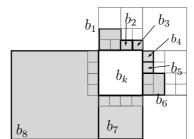


Fig. 2. Neighbor cells of different size used to compute the harmonic function at  $b_k$ . Cells  $b_2$ ,  $b_3$ ,  $b_4$  and  $b_5$  are *M*-cells.

Code	$v_d^m$	 $v_j^m$	 $v_1^m$
$r_m$	$a_{md}$	 $a_{mj}$	 $a_{m1}$
$r_i$	$a_{id}$	 $a_{ij}$	 $a_{i1}$
$r_1$	$a_{1d}$	 $a_{1j}$	 $a_{11}$

The level of a cell with code k can be obtained as follows:

$$m = (\text{int}) \left\{ \frac{1}{d} \log_2[(2^d - 1)k + 1] \right\}$$
(4)

### B. Harmonic Functions

An harmonic function  $\phi$  on a domain  $\Omega \subset \Re^n$  is a function that satisfies Laplace's equation [12]:

$$\nabla^2 \phi = \sum_{i=1}^n \frac{\partial^2 \phi}{\partial x_i^2} = 0 \tag{5}$$

Numerical solutions to Laplace's equation can be found using finite difference methods by sampling  $\phi$  and its derivatives on a regular grid and using relaxation methods. Solutions over a non-regular grid like a 2<sup>d</sup>-tree decomposition are also possible. Let  $b_k$  be a given cell with code k, N be the actual number of neighbors of  $b_k$ , and  $W_j$  be the number of M-cells that can be contained in the border between  $b_k$  and a neighbor cell  $b_j$ . Then, the value  $u_k$  of the harmonic function, called the HF value, at  $b_k$  is computed as the following weighted mean [16]:

$$u_k = \frac{\sum_{j=1}^N W_j u_j}{N_{max}} \tag{6}$$

As an example, in Figure 2 N = 8,  $N_{max} = 16$  and:

$$u_k = \frac{2u_1 + u_2 + u_3 + u_4 + u_5 + 2u_6 + 4u_7 + 4u_8}{16} \tag{7}$$

Relaxation methods are applied all over the cells of the  $2^d$ -tree in a hierarchical top-down manner, i.e. the HF values are consecutively computed from level 0 to level M in an iterative way until the convergence is attained. The obtained solution depends on the boundary conditions. The Dirichlet boundary condition is used, which fixes the cells of the C-obstacles' border at a high value and the goal cell at a low one.

# C. PHM procedure

Let:

G: be the set of partially free cells (gray).

- B: be the set of obstacle cells (black).
- W: be the set of free cells (white).

The basic PHM path planning algorithm [14] consecutively performs the following steps until either a path is found or the non-existence of a path at the maximum resolution allowed is reported:

1) Explore: Randomly samples from G a predefined number of cells and, depending on the cell size and the signed distance<sup>1</sup> from the center of the cell to the obstacles, classifies them into the sets W, B or G (in this latter case the cell is partitioned and the subcells are returned to G). Cell sampling is biased by:

<sup>1</sup>A negative distance corresponds to a penetrating distance.

- a) The cell size: Sampling probability is set proportional to the cell size. In this way the uncertainty of big partially free cells is elucidated earlier.
- b) The HF values: Sampling probability is set inversely proportional to the HF values (HF values are available once step Compute-HF has been executed a first time). In this way, sampling is focused around the goal cell, since cells near the goal have a lower HF value. Moreover, cells with a higher HF value than the initial cell are discarded, i.e. its sampling probability is set to zero, since they will never appear in a solution path that is found following a gradient descent.
- 2) Compute-HF: Computes the harmonic function over the white and gray cells.
- 3) Find-path: Obtains the solution path (a channel of free and/or partially free cells) from the cell containing the initial configuration to the cell containing the goal one by iteratively selecting the neighbor cell with lowest HF value. A solution channel is found if it exists, since harmonic functions do not have local minima. When the solution channel have partially free cells, they are checked to be free cells. When this is the case the procedure exits with the solution channel found, otherwise it returns to step 1.

# III. CELL CLASSIFICATION

In the basic PHM approach cell classification relies on the availability of a distance checker able to provide positive as well as negative (penetrating) distances. This requirement is relaxed in the present paper by performing a probabilistic cell classification based on the collision checking (without distance information) at a set of configurations of the cell obtained with a deterministic sampling sequence.

# A. Deterministic sampling sequence

To uniformly sample a given subspace (a cell) it is more efficient to use a deterministic sampling sequence than doing it randomly, since deterministic sampling sequences provide a better uniform and incremental space coverage [9].

Let  $L_d$  be a low-dispersion ordering of the  $2^d$  descendant cells of a given parent cell. If the position of a cell with respect to its parent cell is defined by a binary word with d bits, one for each axis, then  $L_d$  can be found as the sequence of  $2^d$  binary words such that each element of the sequence maximizes the distance<sup>2</sup> to the previous elements of the sequence [18]. For instance, for two and three dimensional C-spaces the ordering can be  $L_2 = \{11, 00, 10, 11\}$  and  $L_3 = \{111, 000, 011, 100, 110, 001, 101, 010\}$ , respectively. Alternative orderings satisfying the same feature are also possible.

The deterministic sampling sequence, called  $s_d(k)$ , is based on applying recursively  $L_d$ . Given an *m*-cell with code *K*,  $b_K^m$ , the sequence  $s_d(k)$  provides an ordering of codes of cells whose centers are the samples that uniformly and incrementally cover  $b_K^m$ .

Let k be the index of the sequence,  $r_i$  be the digits of  $(k - C_{ini}^m)$  in base  $2^d$  as expressed in equation (3), and m be the hierarchical level associated to k as expressed in equation (4). Then:

$$s_d(k) = K2^{dm} + C_{ini}^m + \sum_{i=1}^m L_d(r_i)2^{d(m-i-1)}$$
(8)

As an example, the first cell samples generated over the cell  $b^0$  that contains the whole 2D C-space and whose label is K = 0 are (Figure 3):

$$s_2(k) = \{0, 4, 1, 3, 2, 20, 8, 16, 12, 17, 5, 13, 9, 19, 7, 15, 11, 18, 6, 14, 10, \cdots \}$$
(9)

And the samples generated over the cell with label K = 4 are:

$$s_2(k) = \{4, 20, 17, 19, 18, 84, 72, 80, 76, 81, 69, 77, 73, 83, 71, 79, 75, 82, 70, 78, 74, \cdots \}$$
(10)

### B. Probabilistic cell classification

A given *m*-cell is classified depending on the result of the collision check performed at the configuration of its center and at the configurations of the centers of its subcells. The configurations of this subset are consecutively obtained by the sampling sequence  $s_d(k)$ . The maximum number of configurations generated by  $s_d(k)$  to classify the cell is:

$$J = \sum_{i=m}^{M} 2^{d(i-m)}$$
(11)

<sup>2</sup>The distance between two binary numbers is measured as the number of bits that differ, and is equivalent to the Manhattan distance between the cells they represent.

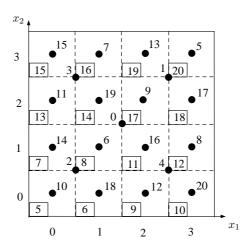


Fig. 3. Sampled configurations of a 2D C-space located at the center of the sampled cells. The configuration labels indicate the index in the generation sequence. Boxed numbers are the codes of the 2-cells.

that corresponds to the cardinality of the set composed of the given *m*-cell and all of its subcells, of levels ranging from m+1 to *M*. Nevertheless, cell classification is first performed having generated and evaluated only j < J configurations, and is then updated each time new samples are provided.

Assume that j configurations have been generated and checked as collision-free configurations. Then, at this point, the cell can be classified as a free cell with a certain degree of certainty, called color certainty, defined as:

$$C_{color} = \frac{j}{J} \tag{12}$$

An analogous classification can be stated if all of the first j configurations are checked as obstacle configurations. As an example Figure 4a shows a cell classified as a free cell (W) with  $C_{color} = 17/21$ , and Figure 4b shows a cell classified as an obstacle cell (B) with  $C_{color} = 8/21$ .

When all of the J configurations are checked to be either collision-free or obstacle configurations, the color of the cell is known with certainty (up to the maximum resolution level), and  $C_{color} = 1$ . Cells not yet explored are grouped in set G and have  $C_{color} = 0$ .

When any two of those test configurations have a different collision-check result, the cell cannot be classified as either free or obstacle, since it contains both free and obstacle configurations. In this case the cell is subdivided as necessary until the obtained subcells contain only free configurations, or obstacle configurations, or do not contain any sample at all. In the first two cases these subcells are classified as free or obstacle cells (with their own degree of certainty), and those void subcells are classified as unknown subcells. As an example Figure 4c shows a cell where the first seven samples are classified as obstacle but the eighth (sample number 7) is classified as free. The cell is partitioned into: a white M-cell with  $C_{color} = 1$ , two black cells with  $C_{color} = 2/5$ , one black cell with  $C_{color} = 1/5$ , and three gray M-cells.

#### IV. CELL SAMPLING

Cell sampling is performed in order to explore the unknown C-space and find a solution channel through free cells from an initial cell  $b_{ini}$  to a goal cell  $b_{goal}$ . Cell sampling must be carefully done in order to be able to find a solution having explored as few cells as possible.

With this aim in mind, the probability to sample a cell  $b_k$  is determined by the weight  $\omega_{b_k}$ :

$$\omega_{b_k} = (\omega_{1_{b_k}})^{a_1} (\omega_{2_{b_k}})^{a_2} (\omega_{3_{b_k}})^{a_3} \tag{13}$$

This weight considers the following three items, which are tuned using coefficients  $a_i$ :

• The probability to sample a cell is set increasing with its size. If  $b_k$  is an *m*-cell then:

$$\omega_{1_{h.}} = 2^{-m} \tag{14}$$

• Cells near  $b_{goal}$  are set at a higher sampling probability, and those cells that do not have any chance to be on the solution channel are discarded for sampling. If  $H_{WG}$  is the harmonic function computed over the white and gray cells, then:

$$\omega_{2_{b_k}} = \begin{cases} 0 & \text{if } H_{WG}(b_k) > H_{WG}(b_{ini}) \\ \frac{H_{WG}(b_{ini}) - H_{WG}(b_k)}{H_{WG}(b_{ini}) - H_{WG}(b_{goal})} & \text{otherwise} \end{cases}$$
(15)

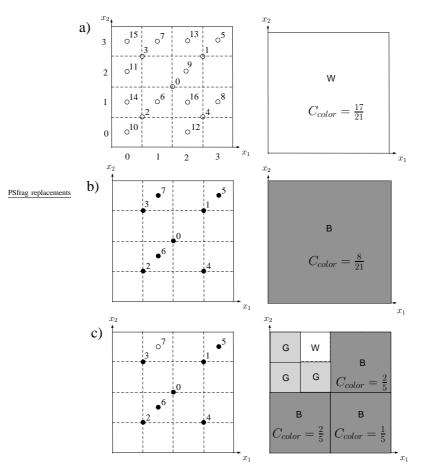


Fig. 4. Cell classification: a) free cell b) obstacle cell c) cell subdivided into free, obstacle and unknown subcells.

• The probability to sample a cell is set increasing with its color uncertainty:

$$\omega_{3_{b_{l_{s}}}} = 1 - C_{color} \tag{16}$$

Gray cells have  $\omega_{3_{b_k}} = 1$  and cells whose color certainty is  $C_{color} = 1$  have  $\omega_{3_{b_k}} = 0$  and therefore are not eligible for sampling.

Finally, the sampling procedure is performed by using a cumulative function,  $F(b_k)$ , defined as follows over the cells (Figure 5):

$$F(b_k) = \sum_{\forall \omega_{b_i} < \omega_{b_k}} \omega_{b_i} \tag{17}$$

# V. PLANNING PROCEDURE

The planning procedure iteratively explores the C-space and tries to find a path using the guidance of harmonic functions. It has the following steps:

- 1) Sample a set of cells of C-space following the procedure detailed in Section IV.
- 2) Classify the sampled cells following the procedure detailed in Section III. For each cell, according to the results, either update its color certainty or partition the cell into subcells as necessary.
- 3) Compute the harmonic function over the white and gray cells, fixing the black cells at a high value and the goal cell at a low one.
- 4) Find a channel of cells from  $b_{ini}$  to  $b_{goal}$  following the gradient descent. If no channel exists go back to step 1.
- 5) The solution channel found is composed of white cells (each one with its color certainty) and/or gray cells (totally unexplored). Then:
  - a) Subdivide the channel cells into M-cells.
  - b) Check for collision at the configuration of their centers and classify them as either white or black.

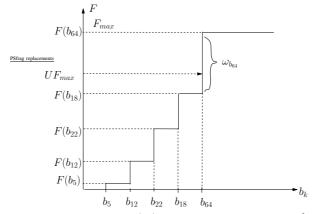


Fig. 5. Random sampling using cumulative function  $F(b_k)$ . A randomly chosen value  $U \in [0, 1]$  determined that cell  $b_{64}$  be chosen.

- c) Compute a new harmonic function over the white ones.
- d) Search a path. If it exists, return the solution path. Otherwise, go back to step 1.

As an example, Figures 6 shows a 2D C-space at different steps of the path planning algorithm. Figure 6a shows the initial non-regular grid composed of gray cells covering the whole C-space except  $b_{ini}$  and  $b_{goal}$ . Figure 6b shows the C-space after the first cell sampling and classification. Figure 6c shows the obtained solution channel from  $b_{ini}$  to  $b_{goal}$  (red cells) and the partially free cells that were discarded for exploration (blue cells). Figure 6d shows the solution path composed of M-cells obtained by refining the solution channel.

# VI. SUMMARY

Sampling-based methods are giving very good results in robot path planning problems with many degrees of freedom. On the other hand, potential-field methods based on harmonic functions have interesting path planning properties. In this paper the combined use of harmonic functions and a sampling-based scheme is proposed. Harmonic functions are computed over a non-regular grid decomposition of a *d*-dimensional C-space that is obtained with the probabilistic sampling of cells. Sampled cells are classified as free, obstacle or partially free cells by evaluating a set of configurations of the cell obtained with a deterministic sampling sequence that provides a good uniform and incremental coverage of the cell. Cell sampling is biased towards the more promising regions by using the harmonic function values, the cell size and the degree of knowledge of the type of cell. The combination of harmonic functions and a probabilistic cell decomposition opens the use of harmonic functions to higher dimensional C-spaces.

#### REFERENCES

- [1] L. E. Kavraki and J.-C. Latombe, "Randomized preprocessing of configuration for fast path planning," in *Proc. of the IEEE Int. Conf. on Robotics and Automation*, vol. 3, 1994, pp. 2138–2145.
- [2] J. J. Kuffner and S. M. LaValle, "RRT-connect: An efficient approach to single-query path planning," in Proc. of the IEEE Int. Conf. on Robotics and Automation, 2000, pp. 995–1001.
- [3] V. Boor, M. H. Overmars, and A. F. van der Stappen, "The gaussian sampling strategy for probabilistic roadmap planners," in *Proc. of the IEEE Int. Conf. on Robotics and Automation*, 1999, pp. 1018–1023.
- [4] S. A. Wilmarth, N. M. Amato, and P. F. Stiller, "MAPRM: A probabilistic roadmap planner with sampling on the medial axis of the free space," in Proc. of the IEEE Int. Conf. on Robotics and Automation, 1999, pp. 1024–1031.
- [5] G. Sánchez and J.-C. Latombe, "On delaying collision checking in PRM planning: application to multi-robot coordination," *The Int. J. Robotics Research*, vol. 21, no. 1, pp. 5–26, Jan. 2002.
- [6] D. Aarno and K. and H. I. Christiansen, "Artificial potential biased probabilistic roadmap method," in *Proc. of the IEEE Int. Conf. on Robotics and Automation*, 2004, pp. 461–466.
- [7] M. Kazemi and M. Mehrandezh, "Robotic navigation using harmonic function-based probabilistic roadmaps," in *Proc. of the IEEE Int. Conf. on Robotics and Automation*, 2004, pp. 4763–4770.
- [8] M. S. Branicky, S. L. Valle, K. Olson, and L. Yang, "Quasi-randomized path planning," in Proc. of the IEEE Int. Conf. on Robotics and Automation, 2001, pp. 1481–1487.
- [9] S. R. Lindemann and S. M. LaValle, "Incremental low-discrepancy lattice methods for motion planning," in Proc. of the IEEE Int. Conf. on Robotics and Automation, 2004, pp. 2920–2927.
- [10] S. M. LaValle, M. S. Branicky, and S. R. Lindemann, "On the relationship between classical grid search and probabilistic roadmaps," Int. J. of Robotics Research, vol. 23, no. 7-8, pp. 673–692.
- [11] J. Barraquand and J. C. Latombe, "Robot motion planning: A distributed representation approach," Int. J. of Robotics Research, vol. 10, no. 6, pp. 628-649, 1991.
- [12] C. I. Connolly, J. B. Burns, and R. Weiss, "Path planning using Laplace's equation," in *Proc. of the IEEE Int. Conf. on Robotics & Automation*, 1990, pp. 2102–2106.
  [13] L. Yang and S. M. LaValle, "The sampling-based neighborhood graph: An approach to computing and executing feedback motion strategies," *IEEE*
- [13] L. Yang and S. M. LaValle, "The sampling-based neighborhood graph: An approach to computing and executing feedback motion strategies," *IEEE Trans. on Robotics and Automation*, vol. 20, no. 3, pp. 419– 432.

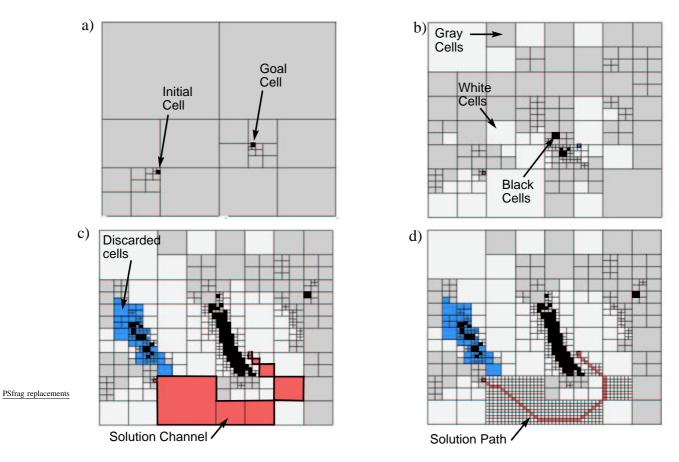


Fig. 6. a) Initial non-regular grid, b) C-space after the first cell sampling and classification c) Solution channel d) Solution path of M-cells.

- [14] P. Iiguez and J. Rosell, "Probabilistic harmonic-function-based method for robot motion planning," in Proc. of the IEEE/RSJ Int. Conf. on Intelligent Robots and Systems, 2003, pp. 382-387.
- [15] F. Lingelbach, "Path planning using probabilistic cell decomposition," in Proc. of the IEEE Int. Conf. on Robotics and Automation, 2004, pp. 467-472. [16] J. Rosell and P. Iñiguez, "A hierarchical and dynamic method to compute harmonic functions for constrained motion planning," in Proc. of the IEEE/RSJ
- [17] I. Gargantini, "An effective way to represent quadrees," *Communications of the ACM*, vol. 25, no. 12, pp. 905–910, 1982.
  [18] J. Rosell and P. Iñiguez, "An adaptive deterministic sequence for sampling-based motion planners," Tech. Report UPC, IOC-DT-P-2004-26, 2004. Submitted to a Journal.