

Official Statistics Release

| Policy area: | Early years and childcare inspections and outcomes |
|---|--|
| Theme: | Education, children's services and skills |
| Published on: | 8 March 2012 |
| Coverage: | England |
| Period covered: | 1 September 2008 to 31 December 2011 |
| Status: | Provisional |
| Issued by: | Office for Standards in Education, Children's Services and Skills (Ofsted) Aviation House 125 Kingsway London WC2B 6SE |
| Responsible director: | Jean Humphrys |
| Statistician: | Steve Ball |
| Public enquiries: | enquiries@ofsted.gov.uk |
| Press enquiries: | pressenquiries@ofsted.gov.uk |
| Link to official statistics release web page: | http://www.ofsted.gov.uk/resources/official-statistics-early- years-and-childcare-registered-providers-inspections-and- outcomes |
| Publication medium: | Ofsted website |
| Publication frequency: | Quarterly |
| Next publication date: | 7 June 2012 |



Introduction

This official statistics release reports on early years and childcare inspections that occurred between 1 September 2008 and 31 December 2011 under Section 59 and 60 of the Childcare Act 2006.

Data for inspections carried out between 1 October 2011 and 31 December 2011 are provisional and subject to change. Ofsted will release final statistics for this period on 7 June 2012.

Contents

| Introduction2 |
|---|
| Key findings |
| Methodology4 |
| Additional information |
| Chart 1: Overall effectiveness of early years registered providers inspected between 1 October 2011 and 31 December 2011, by provider type (provisional) ^{1 2} 7 |
| Chart 2: Overall effectiveness of active early years registered providers at their most recent inspection as at 31 December 2011, by provider type (provisional) ^{1 2} 7 |
| Chart 3: Overall effectiveness of active early years registered providers at their most recent inspection as at 31 December 2011, by region (provisional) ¹² |
| Table 1: Number of early years and childcare provider inspections between 1 October 2011 and 31December 2011, by inspection type (provisional)8 |
| Table 2: Inspection outcomes of early years registered providers inspected between 1 October 2011 and 31 December 2011 (provisional) ¹ |
| Table 3: Inspection outcomes of active early years registered providers at their most recentinspection as at 31 December 2011 (provisional) ¹ |
| Table 4: Actions issued at early years registered inspections between 1 October 2011 and 31 December 2011, by the statutory requirements of the Early Years Register (provisional) |
| Table 5: Recommendations made at early years registered inspections between 1 October 2011 and 31 December 2011, by the statutory requirements of the Early Years Register (provisional) 11 |
| Glossary11 |



Key findings

Latest quarter

- Ofsted carried out 6,016 inspections of childcare provision between 1 October 2011 and 31 December 2011. Most (90%) were inspections of providers on the Early Years Register who deliver the Early Years Foundation Stage.
- Of the 5,388 inspections of early years registered providers carried out, around three quarters (74%) were judged good or outstanding for overall effectiveness and almost all (97%) were at least satisfactory. Three per cent were judged inadequate.
- A higher proportion of childcare providers on non-domestic premises were judged to be good or outstanding for overall effectiveness compared to the childminders inspected, at 78% and 71% respectively. However, the same proportion of both were found to be inadequate (3%).
- The proportion of good or outstanding outcomes was very similar across the four key judgements.
- Ninety-one per cent of the 5,388 early years registered providers inspected were also monitored for their compliance with the requirements of the compulsory part of the Childcare Register. Of these 88% met the requirements and 12% were set actions to meet the requirements. One inspection resulted in enforcement action being required.
- Of the 232 providers inspected on the Childcare Register only, just over three quarters (77%) met the requirements of the register.

All providers inspected (1 September 2008 to 31 December 2011)

- As at 31 December 2011, 60,739 active early years registered providers had received an inspection since the introduction of the Early Years Foundation Stage in September 2008. Just under two-thirds (65%) of these providers were childminders.
- At their most recent inspection, 73% of childcare providers were judged as good or outstanding for overall effectiveness and almost all (99%) were judged to be at least satisfactory. The proportion of providers judged inadequate at their most recent inspection is much lower than the proportion on inspections with inadequate outcomes in this quarter, or those that precede it. This is because inadequate providers are re-inspected within the period and improve or leave the sector.
- A higher proportion of childcare providers on non-domestic premises were judged to be good or outstanding for overall effectiveness compared to the childminders inspected, at 77% and 70% respectively.
- Ninety per cent of the 60,739 early years registered providers inspected were also monitored for their compliance with the requirements of the compulsory part of the Childcare Register. Of these 88% met the requirements of the register.



 Since the introduction of the Early Years Foundation Stage, 8,780 early years providers have been inspected and were no longer active at 31 December 2011. Of these providers, 9% were inadequate at their last inspection.

Actions and recommendations

- Inspectors raise actions to ensure statutory requirements of the Early Years Foundation Stage or the requirements of the Childcare Register are being met. An action that is raised where provision is overall satisfactory or better will be for failure to meet some or all of a welfare requirement that has limited impact on the quality of the provision or outcomes for children. Providers are given a short period of time to put things right.
- One or more actions to meet the statutory requirements of the Early Years Register were set in 25% of Early Years Foundation Stage inspections carried out between 1 October 2011 and 31 December 2011. A higher proportion of inspections had actions set against the Safeguarding and welfare requirement than other requirements, with one or more actions set against this requirement at 12% of inspections.
- Between October 2011 and 31 December 2011, a higher proportion of inspections had recommendations set against the organisation requirement (40%), than against other requirements. This was followed by the three learning and development requirements, where 27% of inspections received one or more recommendations surrounding educational programmes and 24% received one or more recommendations on the early learning goals.



Methodology

- 1. The data in this release are from inspections carried out between 1 September 2008 and 31 December 2011.
- 2. Statistics relating to inspections carried out in the latest quarter are provisional and include inspections in the period where the inspection report was published within one month of the end of the quarter. Where an inspection report is published later than one month after the end of the quarter in which the inspection took place, it will be included in the final release of the statistics.
- 3. Statistics relating to the most recent inspection outcome of providers include inspections up to the end of the period, where the inspection report was also published at that date. This means that where the most recent inspection outcome of a provider took place during the period, but the report was not published at the end of the period, it will be excluded from the analysis. Where there is one, the outcome of the next most recent inspection will be included in the analysis instead.
- 4. Early years and childcare providers are allocated to local authority areas according to their postcode, using the National Statistics Postcode Directory. For a small number of providers, local authority and region information was not available at the time of analysis. These providers are categorised as 'Local authority not recorded' and 'Region not recorded'.
- 5. A small proportion of early years registered providers are inspected as part of a school inspection. The outcomes from these providers are not included in this release, but will be covered within Ofsted's official statistics on maintained schools inspection and outcomes and independent schools inspections and outcomes.
- 6. Final data for inspections completed between 1 July and 30 September is published at the same time as provisional data for the following quarter. Revisions are published in line with Ofsted's revisions policy for official statistics. For more information about the policy please visit the Ofsted website:

www.ofsted.gov.uk/resources/statistical-notice-ofsted-revisions-policy-for-official-statistics

7. The inspection frameworks for providers on the Early Years Register and providers on the Childcare Register were published in September 2008. For more information about these frameworks and how Ofsted regulates and inspects childcare providers please go to the Ofsted website:

www.ofsted.gov.uk/early-years-and-childcare/for-early-years-and-childcareproviders/inspecting-early-years-and-childcares

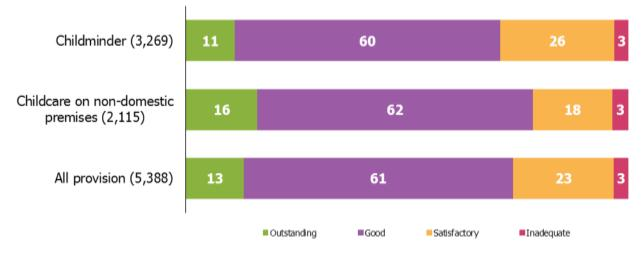


Additional information

All the tables and charts shown in this release, along with additional analysis by month, provider type, at regional and local authority level, and about other aspects of Ofsted's inspection of early years and childcare providers, are available in Excel format on the Ofsted website in the same location as this document.

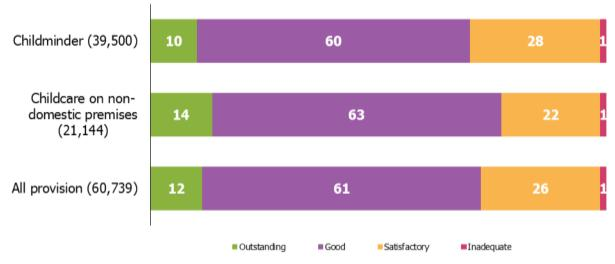


Chart 1: Overall effectiveness of early years registered providers inspected between 1 October 2011 and 31 December 2011, by provider type (provisional)¹



1. Percentages are rounded and do not always add exactly to 100.

Chart 2: Overall effectiveness of active early years registered providers at their most recent inspection as at 31 December 2011, by provider type (provisional)¹²

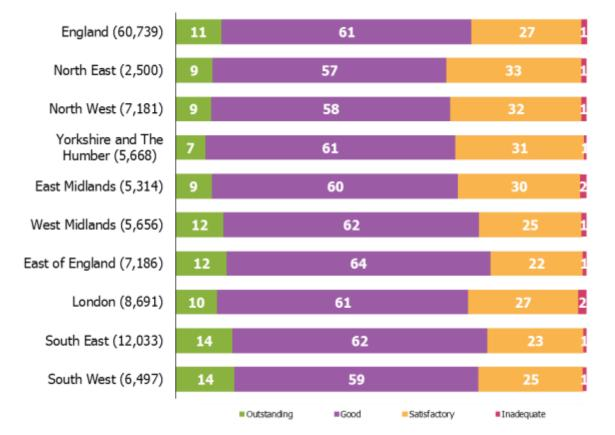


1. Percentages are rounded and do not always add exactly to 100.

2. Data are based on inspections carried out since the introduction of the Early Years Foundation Stage in September 2008.



Chart 3: Overall effectiveness of active early years registered providers at their most recent inspection as at 31 December 2011, by region (provisional)¹²



1. Percentages are rounded and do not always add exactly to 100.

2. Data are based on inspections carried out since the introduction of the Early Years Foundation Stage in September 2008

Table 1: Number of early years and childcare provider inspections between 1 October2011 and 31 December 2011, by inspection type (provisional)

| | All provision | Childminder | Childcare on non-domestic premises | Childcare on domestic premises | Home childcarer |
|--|---------------|-------------|--|--------------------------------------|------------------------|
| Early years register (full inspection) | 5,388 | 3,269 | 2,115 | 4 | _ |
| Early years register (no children on roll) | 396 | 389 | 7 | 0 | - |
| Childcare register | 232 | 43 | 103 | 0 | 86 |
| Total | 6,016 | 3,701 | 2,225 | 4 | 86 |
| | | | | Sour | ce: Ofsted inspections |



Table 2: Inspection outcomes of early years registered providers inspected between 1 October 2011 and 31 December 2011 (provisional)¹

| | Total | outstanding | | Good | | Satisfactory | | Inadequa | ate |
|--|---------------------|-------------|----|--------|----|--------------|----|----------|-----|
| | number inspected | Number | % | Number | % | Number | % | Number | % |
| Overall effectiveness: | | | | | | | | | |
| How well does the setting meet the needs of children in the Early Years Foundation Stage? | 5,388 | 714 | 13 | 3,277 | 61 | 1,226 | 23 | 171 | 3 |
| The capacity of the provision to maintain continuous improvement. | 5,388 | 761 | 14 | 3,182 | 59 | 1,290 | 24 | 155 | 3 |
| The effectiveness of leadership and management of the Early Years Foundation Stage | 5,388 | 729 | 14 | 3,254 | 60 | 1,232 | 23 | 173 | 3 |
| The effectiveness of leadership and management in embedding ambition and driving improvement | 5,388 | 780 | 14 | 3,173 | 59 | 1,284 | 24 | 151 | 3 |
| The effectiveness with which the setting deploys resources | 5,388 | 1,004 | 19 | 3,192 | 59 | 1,115 | 21 | 77 | 1 |
| The effectiveness with which the setting promotes equality and diversity | 5,388 | 885 | 16 | 3,174 | 59 | 1,253 | 23 | 76 | 1 |
| The effectiveness of safeguarding | 5,388 | 889 | 16 | 3,200 | 59 | 1,126 | 21 | 173 | 3 |
| The effectiveness of the setting's self-evaluation, including the steps taken to promote improvement | 5,388 | 752 | 14 | 3,059 | 57 | 1,423 | 26 | 154 | 3 |
| The effectiveness of partnerships | 5,388 | 1,209 | 22 | 3,121 | 58 | 1,011 | 19 | 47 | 1 |
| The effectiveness of the setting's engagement with parents and carers | 5,388 | 898 | 17 | 2,630 | 49 | 1,819 | 34 | 41 | 1 |
| The quality of provision in the Early Years Foundation Stage | 5,388 | 770 | 14 | 3,284 | 61 | 1,185 | 22 | 149 | 3 |
| Outcomes for children in the Early Years Foundation Stage | 5,388 | 778 | 14 | 3,312 | 61 | 1,173 | 22 | 125 | 2 |
| The extent to which children achieve and enjoy their learning | 5,388 | 920 | 17 | 3,256 | 60 | 1,131 | 21 | 81 | 2 |
| The extent to which children feel safe | 5,388 | 930 | 17 | 3,267 | 61 | 1,048 | 19 | 143 | 3 |
| The extent to which children adopt healthy lifestyles | 5,388 | 959 | 18 | 3,363 | 62 | 1,017 | 19 | 49 | 1 |
| The extent to which children make a positive contribution | 5,388 | 1,018 | 19 | 3,209 | 60 | 1,121 | 21 | 40 | 1 |
| The extent to which children develop skills for the future | 5,388 | 871 | 16 | 3,275 | 61 | 1,160 | 22 | 82 | 2 |



Table 3: Inspection outcomes of active early years registered providers at their most recent inspection as at 31 December 2011 (provisional)¹

| | Total number | Outstanding | | Good | | Satisfactory | | Inadequ | Jate |
|--|--------------|-------------|----|--------|----|--------------|----|---------|------|
| | inspected | Number | % | Number | % | Number | % | Number | % |
| Overall effectiveness: | | | | | | | | | |
| How well does the setting meet the needs of children in the Early Years Foundation Stage? | 60,739 | 6,986 | 12 | 37,131 | 61 | 15,865 | 26 | 757 | 1 |
| The capacity of the provision to maintain continuous improvement. | 60,739 | 7,550 | 12 | 35,420 | 58 | 17,104 | 28 | 665 | 1 |
| The effectiveness of leadership and management of the Early Years Foundation Stage | 60,739 | 7,221 | 12 | 36,688 | 60 | 16,065 | 26 | 765 | 1 |
| The effectiveness of leadership and management in embedding ambition and driving improvement | 41,670 | 5,693 | 14 | 24,631 | 59 | 10,760 | 26 | 586 | 1 |
| The effectiveness with which the setting deploys resources | 41,670 | 6,782 | 16 | 25,568 | 61 | 9,038 | 22 | 282 | 1 |
| The effectiveness with which the setting promotes equality and diversity | 60,739 | 8,750 | 14 | 36,617 | 60 | 15,040 | 25 | 332 | 1 |
| The effectiveness of safeguarding | 60,739 | 8,535 | 14 | 36,711 | 60 | 14,588 | 24 | 905 | 1 |
| The effectiveness of the setting's self-evaluation, including the steps taken to promote improvement | 60,739 | 7,196 | 12 | 32,747 | 54 | 20,073 | 33 | 723 | 1 |
| The effectiveness of partnerships | 60,739 | 11,537 | 19 | 36,711 | 60 | 12,267 | 20 | 224 | 0 |
| The effectiveness of the setting's engagement with parents and carers | 41,670 | 6,090 | 15 | 21,864 | 52 | 13,515 | 32 | 201 | 0 |
| The quality of provision in the Early Years Foundation Stage | 41,670 | 5,210 | 13 | 25,767 | 62 | 10,112 | 24 | 581 | 1 |
| How effectively are children in the Early Years Foundation Stage helped to learn and develop? | 19,069 | 2,513 | 13 | 10,972 | 58 | 5,511 | 29 | 73 | 0 |
| How effectively is the welfare of children in the Early Years Foundation Stage promoted? | 19,069 | 2,385 | 13 | 11,802 | 62 | 4,805 | 25 | 77 | 0 |
| Outcomes for children in the Early Years Foundation Stage | 41,670 | 5,417 | 13 | 26,104 | 63 | 9,650 | 23 | 499 | 1 |
| The extent to which children achieve and enjoy their learning | 60,739 | 9,581 | 16 | 36,903 | 61 | 13,872 | 23 | 383 | 1 |
| The extent to which children feel safe | 60,739 | 9,384 | 15 | 37,404 | 62 | 13,274 | 22 | 677 | 1 |
| The extent to which children adopt healthy lifestyles | 60,739 | 9,783 | 16 | 38,786 | 64 | 11,890 | 20 | 280 | 0 |
| The extent to which children make a positive contribution | 60,739 | 9,893 | 16 | 37,457 | 62 | 13,170 | 22 | 219 | 0 |
| The extent to which children develop skills for the future | 60,739 | 8,279 | 14 | 37,032 | 61 | 15,072 | 25 | 356 | 1 |

Source: Ofsted inspections

1. Percentages are rounded and do not always add exactly to 100.

2. Judgement only made at inspections from 1 September 2009 onwards.

Between 1 September 2008 and 31 August 2009 this judgement was called "How well does the setting work in partnership with parents and others?"
Judgement only made at inspections between 1 September 2008 and 31 August 2009.



Table 4: Actions at early years registered inspections between 1 October 2011 and 31 December 2011, by the statutory requirements of the Early Years Register (provisional)

| | Total number of inspections | Number with actions | Percentage with actions | |
|--|-----------------------------------|------------------------|----------------------------|--|
| Any action | 5,388 | 1,345 | 25 | |
| Learning and development requirements | | | | |
| Early learning goals | 5,388 | 25 | 0 | |
| Educational programmes | 5,388 | 10 | 0 | |
| Assessment arrangements | 5,388 | 6 | 0 | |
| Welfare requirements | | | | |
| Safeguarding and welfare | 5,388 | 658 | 12 | |
| Promoting good health | 5,388 | 177 | 3 | |
| Behaviour management | 5,388 | 8 | 0 | |
| Suitability of adults | 5,388 | 87 | 2 | |
| Qualifications, training, knowledge and skills | 5,388 | 45 | 1 | |
| Staffing arrangements | 5,388 | 22 | 0 | |
| Premises, environment & equipment | 5,388 | 358 | 7 | |
| Organisation | 5,388 | 124 | 2 | |
| Documentation | 5,388 | 471 | 9 | |
| | | | | |

Table 5: Recommendations made at early years registered inspections between 1October 2011 and 31 December 2011, by the statutory requirements of the Early YearsRegister (provisional)

| | Total number of inspections | Number with recommendations | Percentage with recommendations | | |
|--|-----------------------------------|-----------------------------|---------------------------------|--|--|
| Any recommendation | 5,388 | 5,050 | 94 | | |
| Learning and development requirements | | | | | |
| Early learning goals | 5,388 | 1,280 | 24 | | |
| Educational programmes | 5,388 | 1,434 | 27 | | |
| Assessment arrangements | 5,388 | 999 | 19 | | |
| Welfare requirements | | | | | |
| Safeguarding and welfare | 5,388 | 783 | 15 | | |
| Promoting good health | 5,388 | 241 | 4 | | |
| Behaviour management | 5,388 | 27 | 1 | | |
| Suitability of adults | 5,388 | 31 | 1 | | |
| Qualifications, training, knowledge and skills | 5,388 | 156 | 3 | | |
| Staffing arrangements | 5,388 | 26 | 0 | | |
| Premises, environment & equipment | 5,388 | 905 | 17 | | |
| Organisation | 5,388 | 2,033 | 38 | | |
| Documentation | 5,388 | 347 | 6 | | |



Glossary

Actions

Inspectors raise actions to bring about compliance with the statutory requirements of the Early Years Foundation Stage where these are not met at inspection. Usually actions result in one or more judgements being inadequate. In some cases where a specific requirement or part of a requirement is not met but the inspector considers that the overarching general legal requirement is met, the provider has a history of compliance and the impact on children is not significant, then the inspector may judge the relevant judgement to be 'satisfactory' or, on very rare occasions, 'good'. Providers are given a short timescale to put things right.

Childminder

This is a person who is registered to look after one or more children, to whom they are not related, for reward. Childminders work with no more than two other childminders or assistants.

They care for:

- children on domestic premises that are not usually the home of one of the children, unless they care for children from more than two families wholly or mainly in the homes of the families
- at least one individual child for a total of more than two hours in any day. This is not necessarily a continuous period of time.

Childcare providers

Childcare providers care for at least one individual child for a total of more than two hours in any day. This is not necessarily a continuous period of time. They must register to care for children under the age of eight, unless they are not required to do so; and can choose to register to care for older children. The early years and childcare sector comprises four main categories of provider: childminders, childcare providers on non-domestic premises, childcare providers on domestic premises and home childcarers. A childcare provider may be inactive because they have resigned or they have had their registration suspended or cancelled by Ofsted.

Childcare providers on domestic premises

These are people providing care on domestic premises with at least three other people. They can provide the care directly or employ people to work with them. The difference between childminding and childcare on domestic premises is the number of people involved; if four or more people look after children at any time they are providing childcare on domestic premises, not childminding.



Childcare providers on non-domestic premises

These are people or organisations providing care for individual children in premises that are not someone's home. These premises can range from converted houses to purpose built nurseries.

Childcare Register

The Childcare Register has providers who care for children from birth to 17 years. It has two parts:

■ the compulsory part

Providers must register if they care for one child or more from the 1 September following their fifth birthday until they reach their eighth birthday for a period of more than two hours in any day.

the voluntary part

Providers who are not eligible for compulsory registration may choose to register here. These are mainly people looking after children aged eight and over, or providing care in the child's home like a nanny.

Ofsted inspects a random 10% sample of providers who are registered only on the Childcare Register, and not on the Early Years Register, each year.

Early Years Foundation Stage

The Early Years Foundation Stage (EYFS) is a comprehensive statutory framework introduced in September 2008 that sets the standards for the learning, development and care of children from birth to five.

Early Years Register

The Early Years Register records providers who look after children from birth to school age (that is 31 August after the child's fifth birthday). It is compulsory for such providers. Providers on this register must meet the requirements of the Early Years Foundation Stage. Ofsted inspects all providers on this register at least once in a 47-month period to judge each provider's overall effectiveness.

Home childcarers

Home childcarers are usually nannies who care for children of any age up to their 18th birthday wholly or mainly in the child's own home, and care for children from no more than two families. They are not required to register with Ofsted but may choose to do so on the voluntary part of the Childcare Register.



No children on roll inspections

If an inspection is scheduled and there are no children on roll at the time of the inspection it should be deferred and the no children on roll letter EYL 409 sent to the provider. This letter explains to the provider that the inspection is being deferred as there are no children on roll. The provider must inform Ofsted when they start to care for children. The only exceptions to this are:

- if it is towards the end of a provider's prescribed period for inspection and an inspection needs to be carried out for Ofsted to fulfil its regulatory role
- it is a reinspection of those judged inadequate for overall effectiveness at their last inspection and it has reached the trigger point for the reinspection
- if the provider is scheduled for inspection as part of the 10% Childcare Register inspections because they are only registered on that register. In these cases the inspection is not carried out unless the provider is selected as part of the random selection in future or because there is a complaint about the provider relating to the requirements for registration.

Recommendations

Inspectors make recommendations to improve the quality of the provision. These recommendations relate to the principles, practice guidance and statutory guidance of the Early Years Foundation Stage.

© Crown copyright

You may re-use this information (not including logos) free of charge in any format or medium, under the terms of the Open Government Licence. To view this licence, visit <u>http://www.nationalarchives.gov.uk/doc/open-government-licence/</u> or write to the Information Policy Team, The National Archives, Kew, London, TW9 4DU or e-mail: <u>psi@nationalarchives.gsi.gov.uk</u>.