The copyright © of this thesis belongs to its rightful author and/or other copyright owner. Copies can be accessed and downloaded for non-commercial or learning purposes without any charge and permission. The thesis cannot be reproduced or quoted as a whole without the permission from its rightful owner. No alteration or changes in format is allowed without permission from its rightful owner.



IMPLEMENTATION EVALUATION MODEL TO MEASURE VIRTUAL LEARNING ENVIRONMENT SUCCESS FACTORS AMONG MALAYSIAN TEACHERS



DOCTOR OF PHILOSOPHY UNIVERSITI UTARA MALAYSIA 2019



PERAKUAN KERJA TESIS / DISERTASI

(Certification of thesis / dissertation)

Kami, yang bertandatangan, memperakukan bahawa (We, the undersigned, certify that)

Tarikh:

(Date) January 07, 2019

	HAPINI AWANG (900998)	
calon untuk ljazah (candidate for the degree of)	PhD	
telah mengemukakan tesis / d (has presented his/her thesis /	isertasi yang bertajuk: / dissertation of the following title):	
	ALUATION MODEL TO MEASURE VIR	
	ti yang tercatat di muka surat tajuk dan pears on the title page and front cover of	
ilmu dengan memuaskan, seb pada : 07 Januari 2019. That the said thesis/dissertatio	ut boleh diterima dari segi bentuk ser pagaimana yang ditunjukkan oleh calor on is acceptable in form and content and strated by the candidate through an oral	dalam ujian lisan yang diadakan displays a satisfactory knowledge
Pengerusi Viva: (Chairman for VIVA)	Assoc. Prof. Dr. Osman Ghazali	Tandatangan Suras
Pemeriksa Luar: (External Examiner)	Prof. Dr. Zainuddin Hassan	Tandatangan (Signature)
Pemeriksa Dalam: (Internal Examiner)	Dr. Alawiyah Abd Wahab	Tandatangan (Signature)
ama Penyelia/Penyelia-penyelia: Name of Supervisor/Supervisors)	Dr. Zahurin Mat Aji @ Alon	Tandatangan (Signature)
ama Penyelia/Penyelia-penyelia:	Prof. Dr. Wan Rozaini Sheik Osman	Tandatangan Rocam

Permission to Use

In presenting this thesis in fulfilment of the requirements for a postgraduate degree from Universiti Utara Malaysia, I agree that the Universiti Library may make it freely available for inspection. I further agree that permission for the copying of this thesis in any manner, in whole or in part, for scholarly purpose may be granted by my supervisor(s) or, in their absence, by the Dean of Awang Had Salleh Graduate School of Arts and Sciences. It is understood that any copying or publication or use of this thesis or parts thereof for financial gain shall not be allowed without my written permission. It is also understood that due recognition shall be given to me and to Universiti Utara Malaysia for any scholarly use which may be made of any material from my thesis.

Requests for permission to copy or to make other use of materials in this thesis, in whole or in part, should be addressed to:

Dean of Awang Had Salleh Graduate School of Arts and Sciences

UUM College of Arts and Sciences

Universiti Utara Malaysia

06010 UUM Sintok

Abstrak

Walaupun pelbagai faedah ditawarkan oleh Persekitaran Pembelajaran Maya (VLE), kadar penggunaannya di kalangan guru-guru Malaysia masih rendah, yang menunjukkan bahawa sistem ini terdedah kepada risiko kegagalan. Oleh itu, kajian ini dijalankan untuk membangunkan model bagi mengukur kejayaan VLE di kalangan guru Malaysia berdasarkan kepada Model Kejayaan Sistem Maklumat DeLone & McLean yang dikemaskini (D&M). Kajian ini menggunakan reka bentuk Explanatory Sequential Mixed Methods. Lapan ratus lima puluh (850) soal selidik telah diedarkan kepada responden di wilayah utara Malaysia menggunakan prosedur persampelan rawak mudah. Kod QR telah digunakan untuk mempercepatkan proses kutipan data tanpa melanggar syarat persampelan berkebarangkalian. Hasilnya, 719 borang soal selidik telah dikembalikan dan 643 boleh diguna pakai untuk analisis utama. Analisis data kuantitatif dilakukan menggunakan Partial Least Squares-Structural Equation Modeling (PLS-SEM). Kebanyakan hipotesis hubungan langsung telah disokong, kecuali Penggunaan kepada Niat Penggunaan, yang didapati diantarakan sepenuhnya oleh Kepuasan Pengguna. Di samping itu, hasil kajian juga mengesahkan peranan Beban Kerja sebagai penyederhana. Walau bagaimanapun, kesan penyederhanaan Ciri Peribadi tidak disokong. Seterusnya, isu hubungan rekursif yang menghasilkan dua nilai R² dan O² dalam pembolehubah endogen tertentu telah disiasat dengan membandingkan lima model yang mungkin. Hasilnya, model akhir yang dihasilkan dapat dianalisis dalam satu model struktur dan oleh itu, memberikan nilai ramalan ketepatan dan ramalan kerelevanan yang sah. Berdasarkan model ini, strategi pelaksanaan VLE telah dihasilkan dan dibentangkan kepada 14 orang pengamal pendidikan. Selanjutnya, pengesahan dilakukan menggunakan analisis kandungan kualitatif. Hasil analisis menunujukkan bahawa strategi pelaksanaan ini sesuai dilaksanakan di sekolah-sekolah Malaysia. Keseluruhannya, kajian ini menyumbang kepada ilmu pengetahuan dengan menyediakan model untuk mengukur kejayaan VLE di kalangan guru.

Kata kunci: Model Kejayaan Sistem Maklumat DeLone & McLean, E-Pembelajaran, Frog VLE, Persekitaran Pembelajaran Maya, Model Kejayaan VLE

Abstract

Despite the various benefits offered by Virtual Learning Environment (VLE), its usage among Malaysian teachers is still low, indicating that the system is not in the right track of success. Therefore, this study aims to develop a model to measure VLE success among Malaysian teachers based on the updated DeLone & McLean IS Success Model (D&M). This study employed an explanatory sequential mixed method design. Eight hundred and fifty (850) questionnaires were distributed to respondents across the northern region of Malaysia using simple random sampling procedure. The QR code was used to speed up the data collection without violating the rules of probability sampling. As a result, 719 questionnaires were returned and 643 are usable for the main analysis. The quantitative data analysis was conducted using Partial Least Squares-Structural Equation Modeling (PLS-SEM). Most of hypothesized direct relationships are supported, except for Use to Intention to Use, which is fully mediated by User Satisfaction. The result also confirmed the positive moderating role of Workload. However, the moderating role of Personal Characteristics is not supported. Furthermore, the issue of recursive relationships, which produced two R² and Q² in certain endogenous variables, was investigated by comparing five possible models. Consequently, the produced model can be analyzed on a single structural model and therefore, provides valid predictive accuracy and relevance. This analysis has become a major methodological contribution of the study that provides a foundation for further investigations on the relevancy of the recursive relationships in D&M. Based on the final model, the VLE implementation strategy was produced and presented to 14 practitioners. Next, the validation was done using qualitative content analysis. The result indicates that the implementation strategy can be applied in Malaysian schools. Finally, this study contributes to the body of knowledge by providing a model to measure VLE success among teachers.

Keywords: DeLone & McLean IS Success Model, E-Learning, Frog VLE, Virtual Learning Environment, VLE Success Model

Acknowledgement

In the name of ALLAH, Most Gracious, Most Merciful. Praise and peace be upon our Prophet Muhammad, to his family members, companions and followers.

The completion of this thesis would not have been possible without the support, encouragement and advice of many individuals who have provided me throughout my doctoral study. Above all, I wish to express my deepest appreciation for my supervisors, Professor Dr. Wan Rozaini Sheik Osman and Dr. Zahurin Mat Aji, who had assisted, supervised and guided me throughout this wonderful journey. I am greatly indebted, thank you.

My special thanks are extended to the Director of Institute for Advanced and Smart Digital Opportunities (IASDO), Associate Prof. Dr. Azizah Ahmad, the Dean of School of Computing (SOC), Professor Dr. Huda Ibrahim, all lecturers and SOC staff for providing the enabling environment for PhD students. I am also thankful to the committee of my VIVA session, especially to the external examiner; Professor Dr. Zainuddin Hassan from Universiti Tenaga Nasional (UNITEN), and internal examiner; Dr. Alawiyah Abd Wahab, for their valuable comments and suggestions in amending my thesis. Next, my appreciation goes to all the mentors and friends mainly those in UUM, SOC, IASDO research laboratory and Northern Success Team (NST). Unfortunately, there are too many of them, which make it impossible to mention the names in this limited space. I am very grateful for the knowledge sharing, assistance and encouragement of these individuals who motivated me to complete this research. Honestly, knowing these beautiful peoples has made my PhD journey among the sweetest moments in my life.

My special gratitude is also dedicated to my parents; Awang Sulaiman & Rahimah Abdullah, my wife; Nor Azila Zakaria, my children; Iman, Aisyah & Haris, and to all my family members for their endless supports, sacrifice and prayers. Finally, I also indebted to the Ministry of Education, Malaysia that has funded my study, and to the individuals that have directly and indirectly assisted me in every phase of this research. May Almighty ALLAH bless and reward you for all the good deeds.

Table of Contents

CHAPTER ONE INTRODUCTION	1
1.1 Background of the Study	1
1.2 Problem Statement	7
1.3 Research Questions	11
1.4 Research Objectives	12
1.5 Scope	12
1.6 Motivation of the Study	13
1.7 Significance of the Study	14
1.8 Definition of Terminologies	15
1.9 Organization of the Chapters	16
1.10 Summary	17
CHAPTER TWO LITERATURE REVIEW	18
2.1 Introduction	18
2.2 ICT in Education	18
2.3 Educational Information Systems	25
2.4 Virtual Learning Environment	
2.5 Evaluation of Information Systems	34
2.5.1 Information Systems Project Management	39
2.5.2 The Success and Failure of Information Systems	41
2.5.3 Previous Works on IS/EIS/VLE Evaluation	45
2.6 Overview of Malaysian Education	50
2.7 Overview of Information System Theories and Models	52
2.7.1 Theory of Reasoned Action (TRA)	53
2.7.2 Theory of Planned Behavior (TPB)	54
2.7.3 Diffusion of Innovation Theory (DOI)	56
2.7.4 Technology Acceptance Model (TAM)	58
2.7.5 Unified Theory of Acceptance and Use of Technology (UTAUT)	59
2.7.6 Information Systems Success Model	61

2.8 Gap Analysis	71
2.9 Summary	72
CHAPTER THREE CONCEPTUAL MODEL	73
3.1 Introduction	73
3.2 Theoretical Background	73
3.2.1 The Updated DeLone and McLean IS Success Model	74
3.3 Conceptual Model	77
3.3.1 Justification for using 'Intention to Use' and 'Use'	78
3.4 Operational Definitions of Constructs	79
3.5 Exogenous Variables	84
3.5.1 Information Quality (IQ)	84
3.5.2 System Quality (SyQ)	86
3.5.3 Service Quality (SeQ)	88
3.6 Endogenous Variables	90
3.6.1 Intention to Use (ITU)	90
3.6.2 Use (U)	91
3.6.3 User Satisfaction (US)	
3.6.4 Net Benefits (NB)	94
3.7 The Role of Workload (WL) as the Moderator	96
3.8 Hypotheses	
3.9 Main Hypotheses	99
3.9.1 The Quality Dimensions and Intention to Use (ITU)	101
3.9.2 User Satisfaction (US) and Intention to Use (ITU)	104
3.9.3 Use (U) and Intention to Use (ITU)	104
3.9.4 Net Benefits (NB) and Intention to Use (ITU)	105
3.9.5 The Quality Dimensions and User Satisfaction (US)	106
3.9.6 Use (U) and User Satisfaction (US)	108
3.9.7 Net Benefits (NB) and User Satisfaction (US)	109
3.9.8 Intention to Use (ITU) and Use (U)	110
3.9.9 Use (U) and Net Benefits (NB)	111
3.9.10 User Satisfaction (US) and Net Benefits (NB)	111

3.10 Hypothesis for Mediating Variable (MeV)	112
3.11 Hypotheses for Moderating Variables (MoV)	113
3.11.1 Personal Characteristics as the Categorical Moderators	115
3.11.2 Workload (WL) as a Continuous Moderator	121
3.12 Summary	124
CHAPTER FOUR RESEARCH METHODOLOGY	125
4.1 Introduction	125
4.2 Research Approach	125
4.2.1 Research Process	128
4.2.2 Factor Selection	131
4.3 Instrument Development	133
4.3.1 Construct Measurement	135
4.3.2 Translation of the Questionnaire	155
4.3.3 Face Validity	155
4.3.4 Content Validity	
4.4 Pilot Study	159
4.4.1 Normality of the Pilot Data	161
4.4.2 Factor Analysis	161
4.4.3 Reliability	165
4.5 Data Collection Procedure	
4.5.1 Sampling Procedure	167
4.5.2 Unit of Analysis	168
4.5.3 Target Population	168
4.5.4 Sampling Frame	171
4.5.5 Sample Size	172
4.5.6 Sampling Method	173
4.6 Data Analysis Procedure	175
4.7 Model Validation	176
4.8 Summary	176
CHAPTER FIVE DATA ANALYSIS	177
5.1 Introduction	177

5.2 Descriptive Statistic of Respondents	177
5.3 Data Screening and Preparation	180
5.3.1 Missing Data	180
5.3.2 Outliers	181
5.3.3 Linearity	182
5.3.4 Normality	183
5.3.5 Homoscedasticity	184
5.3.6 Multicollinearity	187
5.3.7 Common Method Variance (CMV)	188
5.4 Structural Equation Modeling	189
5.4.1 Assessment of Measurement Model	190
5.4.2 Assessment of Structural Model	198
5.5 The Integrated Structural Model	218
5.6 Revisiting the Conceptual Model	222
5.7 Validation of Analysis and Model	
5.8 Summary	234
CHAPTER SIX DISCUSSION	235
6.1 Introduction	235
6.2 Research Overview	235
6.3 Discussion of Hypotheses Testing	
6.3.1 Main Effect Hypotheses	236
6.3.2 Mediating Effect Hypothesis	247
6.3.3 Moderating Effect Hypotheses	247
6.4 The Revised Model	251
CHAPTER SEVEN CONCLUSION	255
7.1 Introduction	255
7.2 Research Achievements	255
7.2.1 Research Question 1 - Why are the teachers not using the VLE?	256
7.2.2 Research Question 2 - Is the modified D&M suitable for the post-	
implementation evaluation of VLE?	260
7.3 Contributions of the Study	261

REFERENCES	268
7.5 Conclusions	266
7.4 Limitations and Directions for Future Research	264
7.3.3 Practical Contributions	263
7.3.2 Methodological Contributions	262
7.3.1 Theoretical Contributions	261



List of Tables

Table 1.1: Scope of the Study	13
Table 2.1: The Impacts of the ICT Introduction in Education	20
Table 2.2: Issues Related to ICT Integration in Education	23
Table 2.3: Viewpoints of Information Systems Evaluation	35
Table 2.4: Evaluation Types	37
Table 2.5: Definitions of IS Success and Failure	42
Table 2.6: Factors of IS Success and Failure	43
Table 2.7: Summary of IS Evaluation Studies	46
Table 2.8: E-Commerce Success Metrics	66
Table 3.1: Operational Definition of Constructs	80
Table 3.2: The Sources of Measurements for Information Quality	84
Table 3.3: The Sources of Measurement for System Quality	87
Table 3.4: The Sources of Measurement for Service Quality	89
Table 3.5: The Sources of Measurement for Use of VLE	92
Table 3.6: The Sources of Measurement for User Satisfaction	94
Table 3.7: The Sources of Measurement for Net Benefits	96
Table 3.8: The Sources of Measurement for Workload	96
Table 3.9: Hypotheses between Exogenous and Endogenous Variables	100
Table 3.10: Hypotheses for Moderating Variables	113
Table 4.1: Factor Selections of the Current Study	132
Table 4.2: Draft Measurement of VLE Success	136
Table 4.3: Issues and Suggestions from the Focus Group Sessions	157
Table 4.4: Analysis of Content Validity Index	159
Table 4.5: The Demographic of Respondent for Pilot Study	160
Table 4.6: Skewness and Kurtosis Values for Pilot Data	161
Table 4.7: Summary of Results for EFA	162
Table 4.8: Result of Reliability Analysis	166
Table 4.9: Sampling Design of the Current Study	168
Table 4.10: States Allocation Based on Region in West Malaysia	169

Table 4.11: Sample Size for a Given Population Size	173
Table 4.12: Summary of Respondents for the Current Study	174
Table 5.1: The Demographic Characteristics of Respondents	178
Table 5.2: Analysis of Multivariate Outlier using Mahalanobis Distance Method	d.181
Table 5.3: Linearity Analysis	182
Table 5.4: Normality Test	184
Table 5.5: Multicollinearity Analysis	187
Table 5.6: Analysis of Common Method Variance	188
Table 5.7: Analysis of Measurement Model	191
Table 5.8: Cross-Loading Analysis	194
Table 5.9: Analysis of Fornell-Larcker Criterion	196
Table 5.10: Analysis of Heterotrait Monotrait Ratio	197
Table 5.11: Assessment of Main Hypotheses in Structural Model A	199
Table 5.12: Analysis of Predictive Accuracy in Model A	202
Table 5.13: Analysis of f ² Effect Sizes in Model A	203
Table 5.14: Analysis of Predictive Relevance for Model A	204
Table 5.15: Assessment of q ² Effect Size in Model A	205
Table 5.16: Multi-Group Analysis of Age	
Table 5.17: Multi-Group Analysis of Gender	209
Table 5.18: Multi-Group Analysis of VLE Experience	210
Table 5.19: Analysis of Continuous Moderator in Model A	211
Table 5.20: Assessment of Main Hypotheses in Model B	212
Table 5.21: Analysis of Predictive Accuracy in Model B	214
Table 5.22: Analysis of f ² Effect Sizes in Model B	215
Table 5.23: Analysis of Predictive Relevance for Model B	215
Table 5.24: Assessment of q ² Effect Size in Model B	216
Table 5.25: Analysis of the Mediating Role of US in Model B	217
Table 5.26: Analysis of Continuous Moderator in Model B	218
Table 5.27: Summary of Hypotheses Testing	219
Table 5.28: Comparison of Possible Models in the Conceptual Model	223
Table 5.29: Comparison of Model 1 and Model 2	225
Table 5.30: Cross-Validation through Mediation Analysis	228

Table 5.31: Practitioners' Validation	229
Table 6.1: Literature Analysis of the Recursive Relationships between US an	ıd NB
	252



List of Figures

Figure 2.1: Frog VLE Architecture.	30
Figure 2.2. The PLC and SDLC.	40
Figure 2.3. Percentage of Teachers in Malaysian Public Schools.	51
Figure 2.4. Theory of Reasoned Action (TRA).	54
Figure 2.5. Theory of Planned Behavior (TPB).	55
Figure 2.6. Independent Variables Related to Organization Effectiveness in DO	I56
Figure 2.7. Refined DOI by Moore and Benbasat (1991)	57
Figure 2.8. Technology Acceptance Model.	58
Figure 2.9. Unified Theory of Acceptance and Use of Technology (UTAUT)	60
Figure 2.10. UTAUT 2	61
Figure 2.11. The Original DeLone & McLean IS Success Model	64
Figure 2.12. The Updated DeLone & McLean IS Success Model.	65
Figure 3.1. The Conceptual Model of the Study	
Figure 3.2. The Overall Hypotheses of the Study	99
Figure 4.1. Explanatory Sequential Design.	126
Figure 4.2. Research Process	129
Figure 4.3. Sampling Procedure for Instrument Pre-Test	156
Figure 4.4. Number of Schools in Peninsular Malaysia	170
Figure 4.5. Internet Penetration Rate in the Northern Region	171
Figure 5.1. The Analysis of Homoscedasticity	186
Figure 5.2. The Structural Model A	201
Figure 5.3. Multi-Group Analysis of Age	207
Figure 5.4. Multi-Group Analysis of Gender	208
Figure 5.5. Multi-Group Analysis of VLE Experience	210
Figure 5.6. The Structural Model B	213
Figure 5.7. The Mediating Role of User Satisfaction	216
Figure 5.8. The Moderating Role of Workload in Model B	218
Figure 5.9. Integrated Structural Model	221

Figure 5.10. The Revised VLE Success Model for Malaysian Teachers	.226
Figure 5.11. Validation of Revised Model using Secondary Data	.227
Figure 7.1. An Overview of Research Achievements	.256



List of Appendices

Appendix A: Questionnaire
Appendix B: List of Selected Schools
Appendix C: Current EIS Implementation in Malaysia
Appendix D ₁ : Studies of ICT in Education (Malaysia)
Appendix D ₂ : Previous Studies of EIS in Malaysia
Appendix E ₁ : Previous Studies of VLE in Malaysia
Appendix E ₂ : Previous Studies that Applied DeLone & McLean IS Success Model
Appendix F ₁ : Summary of Studies Related to the Information Quality (IQ) of IS326
Appendix F ₂ : Summary of Studies Related to the System Quality (SyQ) of IS327
Appendix F ₃ : Summary of Studies Related to the Service Quality (SeQ) of IS328
Appendix F ₄ : Summary of Studies Related to the Intention to Use (ITU) of IS329
Appendix F ₅ : Summary of Studies Related to the Use (U) of IS330
Appendix F ₆ : Summary of Studies Related to the User Satisfaction (US) of IS331
Appendix F ₇ : Summary of Studies Related to the Net Benefits (NB) of IS332
Appendix F ₈ : Workload (WL) Measurement by the Previous Studies333
Appendix F ₉ : Previous IS Studies Related to Teacher's Workload
Appendix G: The Analysis of Instrument's Content Validity using CVI337
Appendix H: Comparison of Possible Models Retrieved from the Conceptual Model
346
Appendix I ₁ : VLE Implementation Strategy for Malaysian Schools349
Appendix I ₂ : Analysis for Practitioners' Validation

List of Abbreviations

ANOVA Analysis of Variance

APDM Aplikasi Pangkalan Data Murid AVE Average Variance Extracted

BPSH Bahagian Pengurusan Sekolah Harian

CB-SEM Covariance Based-Structural Equation Modeling

CFA Confirmatory Factor Analysis
CMV Common Method Variance
CR Composite Reliability
CVI Content Validity Index

D&M DeLone & McLean IS Success Model

DOI Diffusion of Innovation
DV Dependent Variables

EFA Exploratory Factor Analysis
EIS Educational Information Systems

EMIS Education Management Information System
EPRD Educational Planning and Research Division
ETM Educational Technology Evaluation Model

f² Effect Size (R-Squre)

HTMT Heterotrait Monotrait Ratio

ICT Information and Communication Technology

IQ Information Quality
IS Information Systems

ISD Information System Development

IT Information Technology

ITU Intention to Use

IV Independent Variables
JPN Jabatan Pelajaran Negeri
KMO Kaiser-Meyer-Olkin Test

KMS Knowledge Management Systems

KPI Key Performance Indicator

LMS Learning Management System(s)
MOE Ministry of Education, Malaysia

NB Net Benefits

OLS Ordinary Least Square
PLC Project Life Cycle

PLS-MGA PLS-Multi Group Analysis

PLS-SEM Partial Least Squares-Structural Equation Modeling

PPD Pejabat Pendidikan Daerah

PPDCH Pejabat Pendidikan Daerah Cameron Highlands

q² Effect Size (Q-Square) Q² Predictive Relevance

R² Coefficient of Determination

SD Standard Deviation

SDLC System Development Life Cycle SEM Structural Equation Modeling

SeQ Service Quality SK Sekolah Kebangsaan

SLR Systematic Literature Review SMK Sekolah Menengah Kebangsaan

SMM Sistem Maklumat Murid SPS Sistem Pengurusan Sekolah

SPSS IBM SPSS Statistics β Path Coefficient SyQ System Quality

TALIS Teaching and Learning International Survey

TAM Technology Acceptance Model
TPB Theory of Planned Behavior
TRA Theory of Reasoned Actions

U Use

US User Satisfaction

UTAUT Unified Theory of Acceptance and Use of Technology

UUM Universiti Utara Malaysia

VIF Variance Inflation Factor

VLE Virtual Learning Environment

WL Workload X^2 Chi-Square

z-score Standardize Score α Cronbach's Alpha \sqrt{AVE} Square-Root of AVE

CHAPTER ONE INTRODUCTION

1.1 Background of the Study

In the last few decades, Information and Communication Technology (ICT) bombardment has shown significant impacts in every aspect of human daily lives (Livingstone, 2012). The advancement of ICT hardware and software has enabled humans to communicate with each other regardless of time and locations. Accordingly, it also has a significant effect in various fields, including education (Player-Koro, 2012). The past decade has seen the rapid changes in teaching and learning practices, precipitated by the integration of ICT into education (Ghavifekr et al., 2014). Recently, many countries have rapidly progressed in terms of infrastructures, support mechanisms and aligning ICT policy with educational vision (Hinostroza, 2018). This has resulted in a successful implementation of educational ICT initiatives in many modern countries, for example the United States of America, Australia and Japan (A. I. Khan, Al-Shihi, Al-Khanjari, & Sarrab, 2015).

Notwithstanding, most of developing countries are still out of the race, indicated by the low usage of ICT especially among teachers (Cheok, Wong, & Ahmad Fauzi Ayub, 2017; Ibieta, Hinostroza, Labbé, & Claro, 2017; Rolando, Salvador, & Luz, 2013). Issues such as inadequate ICT facilities and support, lack of ICT readiness as well as the heavy workload carried by teachers are among the commonly heard factors that contribute to the low ICT usage in schools (Cheok & Wong, 2016; Copriady, 2015; Kihoza, Zlotnikova, Bada, & Kalegele, 2016; Solar, Sabattin, & Parada, 2013; Surif,

The contents of the thesis is for internal user only

REFERENCES

- 1BestariNet. (2012). 1BestariNet Kementerian Pendidikan Malaysia: Soalan Lazim. Retrieved September 24, 2016, from http://lbestarinet.net/?page_id=21
- Abdelhag, M. E., & Osman, S. E. F. (2014). SOA for Effective Data Integration of Virtual Learning Environment Systems. *International Journal of Advanced Research in Computer Science and Software Engineering*, 4(6), 680–685.
- Abdulwahab, L., & Zulkhairi, M. (2011). Effectiveness of Telecentre using a Model of Unified Theory of Acceptance and Use of Technology (UTAUT): Structural Equation Modeling Approach. *Journal of Emerging Trends in Computing and Information Sciences*, 2(9), 402–412. Retrieved from tp://www.cisjournal.org
- Abdulwahab, L., & Zulkhairi, M. (2012). Modeling the Determinants and Gender, Age and Ethnicity Difference in Telecomunication Centre Acceptance. *Research Journal of Information Technology*, 4(3), 85–105.
- Abia, M., & Brown, I. (2015). A Polymorphic Model of Information Systems Success: An Outcome of a Literature-Based Grounded Theory Analysis. In *SAICSIT '15*. Stellenbosch: ACM.
- Abrego-Almazan, D., Sanchez-Tovar, Y., & Medina-Quintero, J. M. (2017). Influence of Information Systems on Organizational Results. *Contaduria y Administracion*, 62(2), 321–338. https://doi.org/10.1016/j.cya.2017.03.001
- Abuhmaid, A. (2011). ICT Training Courses for Teacher Professional Development in Jordan. *Turkish Online Journal of Educational Technology*, *10*(4), 195–210. Retrieved from http://www.tojet.net/articles/10420.pdf

Universiti Utara Malaysia

- Adams, D. A., Nelson, R. R., & Todd, P. A. (1992). Perceived Usefulness, Ease of Use, and Usage of Information Technology: A Replication. *MIS Quarterly*, *16*(2), 227–247. https://doi.org/10.2307/249577
- Adams, R. H., & Ivanov, I. I. (2015). Using Socio-Technical System Methodology to Analyze Emerging Information Technology Implementation in the Higher Education Settings. *International Journal of e-Education, e-Business, e-Management and e-Learning*, 5(1), 31–40. https://doi.org/10.17706/ijeeee.2015.5.1.31-39
- Adu, E. O., & Olatundun, S. A. (2013). The Use and Management of ICT in Schools: Strategies for School Leaders. *European Journal of Computer Science and Information Technology*, *I*(2), 10–16. Retrieved from

- http://www.eajournals.org/wp-content/uploads/The-Use-and-Management-of-ICT-in-Schools-Strategies-for-School-Leaders.pdf
- Agarwal, R., & Prasad, J. (1997). The Role of Innovation Characteristics and Perceived Voluntariness in the Acceptance of Information Technologies. *Decision Sciences*, 28(3), 557–582. https://doi.org/10.1111/j.1540-5915.1997.tb01322.x
- Aggelidis, V. P., & Chatzoglou, P. D. (2012). Hospital Information Systems: Measuring End User Computing Satisfaction (EUCS). *Journal of Biomedical Informatics*, 45(3), 566–579. https://doi.org/10.1016/j.jbi.2012.02.009
- Agourram, H. (2009). Defining Information System Success in France. *International Journal of Information Management*, 29(2), 129–137. https://doi.org/10.1016/j.ijinfomgt.2008.05.007
- Ahmadi, S., Keshavarzi, A., & Foroutan, M. (2011). The Application of Information and Communication Technologies (ICT) and its Relationship with Improvement in Teaching and Learning. *Procedia Social and Behavioral Sciences*, 28, 475–480. https://doi.org/10.1016/j.sbspro.2011.11.091
- Ainin, S., Bahri, S., & Ahmad, A. (2012). Evaluating Portal Performance: A Study of the National Higher Education Fund Corporation (PTPTN) Portal. *Telematics and Informatics*, 29(3), 314–323. https://doi.org/10.1016/j.tele.2011.11.004
- Ajzen, I. (1985). From Intentions to Actions: A Theory of Planned Behavior. In J. Kuhl et al. (Ed.), *Action control: From Cognition to Behavior* (pp. 11–39). Verlag Berlin Heidelberg: Springer. https://doi.org/10.1007/978-3-642-69746-3 2
- Ajzen, I. (1991). The Theory of Planned Behavior. *Orgnizational Behavior and Human Decision Processes*, 50, 179–211. https://doi.org/10.1016/0749-5978(91)90020-T
- Ajzen, I. (2002). Perceived Behavioral Control, Self-Efficacy, Locus of Control, and the Theory of Planned Behavior. *Journal of Applied Social Psychology*, 80(6), 2918–2940. https://doi.org/10.1111/j.1559-1816.2002.tb00236.x
- Al-Busaidi, K. A., & Al-Shihi, H. (2012). Key Factors to Instructors' Satisfaction of Learning Management Systems in Blended Learning. *Journal of Computing in Higher Education*, 24(1), 18–39. https://doi.org/10.1007/s12528-011-9051-x
- Al-Debei, M. M., Jalal, D., & Al-Lozi, E. (2013). Measuring Web Portals Success: A Respecification and Validation of the DeLone and McLean Information

- Systems Success Model. *International Journal of Business Information Systems*, *14*(1), 96–133. https://doi.org/10.1504/IJBIS.2013.055555
- Al-Najjar, G. M. (2012). Mobile Information Systems: An Empirical Analysis of the Determinants of Mobile Commerce Acceptance in Jordan. (Doctoral Desertation). Universiti Utara Malaysia, Sintok.
- Alali, H., & Salim, J. (2011). Information System Success and Acceptance Theories: Towards Developing a "Virtual Communities of Practice" Success Model. In *International Conference on Semantic Technology and Information Retrieval* (pp. 306–312). https://doi.org/10.1109/STAIR.2011.5995807
- Alawadhi, S., & Morris, A. (2008). The Use of the UTAUT Model in the Adoption of E-Government Services in Kuwait. *Proceedings of the 41st Hawaii International Conference on System Science*, 1–11. https://doi.org/10.1109/HICSS.2008.452
- Alba, J. W., & Hutchinson, J. W. (1987). Dimensions of Consumer Expertise. *Journal of Consumer Research*, 13(March), 411. https://doi.org/10.1086/209080
- Alharbi, S., & Drew, S. (2014). Using the Technology Acceptance Model in Understanding Academics' Behavioural Intention to Use Learning Management Systems. *International Journal of Advanced Computer Science and Applications*, 5(1), 143–155. https://doi.org/10.14569/IJACSA.2014.050120
- Alhendawi, K. M., & Baharudin, A. S. (2014). The Impact of Interaction Quality Factors on the Effectiveness of Web-Based Information System: The Mediating Role of User Satisfaction. *Cognition, Technology and Work, 16*(4), 451–465. https://doi.org/10.1007/s10111-013-0272-9
- Alia, S. (2014). Applying DeLone and McLean IS Success Model on Socio-Techno Knowledge Management System. *IJCSI International Journal of Computer Science Issues*, 11(6), 160–166.
- Alkhalaf, S., Drew, S., AlGhamdi, R., & Alfarraj, O. (2012). E-Learning System on Higher Education Institutions in KSA: Attitudes and Perceptions of Faculty Members. *Procedia Social and Behavioral Sciences*, 47(2012), 1199–1205. https://doi.org/10.1016/j.sbspro.2012.06.800
- Almrashdeh, I. A., Sahari, N., Zin, N. A. M., & Alsmadi, M. (2011). Instructor's Success Measures of Learning Management System. In *Proceedings of the 2011 International Conference on Electrical Engineering and Informatics, ICEEI 2011*. Bandung: IEEE Computer Society.

- Alsabawy, A. Y., Cater-Steel, A., & Soar, J. (2013). IT Infrastructure Services as a Requirement for E-Learning System Success. *Computers and Education*, 69, 431–451. https://doi.org/10.1016/j.compedu.2013.07.035
- Alshibly, H. H. (2014). Evaluating E-HRM Success: A Validation of the Information Systems Success Model. *International Journal of Human Resource Studies*, 4(3), 107–124. https://doi.org/10.5296/ijhrs.v4i3.5929
- Alter, S. (2015). Sociotechnical Systems through a Work System Lens: A Possible Path for Reconciling System Conceptualizations, Business Realities, and Humanist Values in IS Development. In STPIS 2015 (1st International Workshop on Socio-Technical Perspective in IS Development) associated with CAISE 2015 (Conference on Advanced Information System Engineering) (pp. 10–12). Stockholm, Sweeden.
- Anuar, D., & Mohd Nordin, K. (2015). Amalan Kaizen Dalam Sistem Pengurusan Sekolah di Malaysia. *ResearchGate Publication*, (September). https://doi.org/10.13140/RG.2.1.1815.8563
- Aristovnik, A. (2012). The Impact of ICT on Educational Performance and Its Efficiency in Selected EU and OECD Countries: A Non-Parametric Analysis. *Turkish Online Journal of Educational Technology*, 11(3), 144–152.
- Armstrong, B., Fogarty, G. J., Dingsday, D., & Dimbleby, J. (2005). Validation of a Computer User Satisfaction Questionnaire to Measure IS Success in Small Business. *Journal of Research and Practice in Information Technology*, 37(1), 1–20.
- Armstrong, D. J., Brooks, N. G., & Riemenschneider, C. K. (2015). Exhaustion From Information System Career Experience: Implication for Turn-Away Intention. *MIS Quarterly*, 39(3), 713–727.
- Aslam, M., & Hassan, A. A. G. (2003). *Development Planning and Regional Imbalances in Malaysia* (No. 2003–5). Kuala Lumpur & Sintok. Retrieved from http://cmsad.um.edu.my/images/fep/doc/2003 Pdf/FEA-WP-2003-005.pdf
- Association of School and College Leaders. (2014). *Reducing Teacher Workload: A Ten-Point Plan*. Leicester.
- Bagozzi, R. P., Yi, Y., & Phillips, L. W. (1991). Assessing Construct Validity in Organizational Research. *Administrative Science Quarterly*, 36(3), 421–458.

- Bahagian Pendidikan Guru. (2016). *Kajian Antarabangsa Pengajaran dan Pembelajaran 2013*. Putrajaya, Malaysia.
- Bahagian Teknologi Pendidikan. (2013). Modul Pelaksanaan Latihan Sistem Pengurusan Sekolah (SPS) Sekolah-Sekolah Negeri Johor. Retrieved June 24, 2016, from www.pkgbandar.kotatinggi.edu.my/index.php?...
- Bahagian Teknologi Pendidikan. (2016). 1BestariNet. Retrieved June 28, 2016, from http://btpnkedah.moe.gov.my/btpnk/v5/index.php/ubest/136-1-bestarinet
- Bahagian Teknologi Pendidikan. (2017). *Dokumentasi Kajian dan Laporan Pemantauan*. Putrajaya. Retrieved from http://btp.moe.gov.my/media/SP
- Bailey, J. E., & Pearson, S. W. (1983). Development of a Tool for Measuring and Analysing Computer User Satisfaction. *Management Science*, 29(5), 530–545.
- Balasubramaniam, S., Jagannathan, V., & Natarajan, T. (2014). Information Systems Success in the Context of Internet Banking: Scale Development. *Journal of Internet Banking and Commerce*, 15(1), 1–11. https://doi.org/10.1007/978-3-531-92534-9 12
- Ballet, K., & Kelchtermans, G. (2009). Struggling with Workload: Primary Teachers' Experience of Intensification. *Teaching and Teacher Education*, 25(8), 1150–1157. https://doi.org/10.1016/j.tate.2009.02.012
- Baraka, H. A., Baraka, H. A., & EL-Gamily, I. H. (2013). Assessing Call Centers' Success: A Validation of the DeLone and Mclean Model for Information System. *Egyptian Informatics Journal*, *14*(2), 99–108. https://doi.org/10.1016/j.eij.2013.03.001
- Belkhamza, Z., & Wafa, S. A. (2011). The Assessment of Information Systems Success from the Organizational Context Perspective. In 2011 IEEE Symposium on Computers & Informatics (pp. 792–796). IEEE Computer Society. https://doi.org/10.1109/ISCI.2011.5959018
- Benbasat, I., & Zmud, R. W. (2003). The Identity Crisis within the IS Discipline: Defining and Communicating the Discipline's Core Properties. *MIS Quarterly*, 27(2), 183–194.
- Beng, T. S. (2001). Peranan Sistem Maklumat Dalam Pengurusan Maklumat Pendidikan: Kes Pelaksanaan Sistem Simpel Di Maktab Perguruan Batu Lintang. Retrieved March 30, 2015, from www.ipbl.edu.my
- Bento, F., & Costa, C. J. (2013). ERP Measure Success Model; A New Perspective.

- In Proceedings of the 2013 International Conference on Information Systems and Design of Communication ISDOC '13 (p. 16). Lisbon, Portugal. https://doi.org/10.1145/2503859.2503863
- Berliner, D. C. (2004). Expert Teachers: Their Characteristics, Development and Accomplishments. *De La Teoria? A L'aula: Formacio Del Professorat Ensenyament De Las Ciències Socials*, 13–28.
- Bhattacherjee, A. (2001). Understanding Information Systems Continuance: An Expectation-Confirmation Model. *MIS Quarterly*, 25(3), 351–370. https://doi.org/10.2307/3250921
- Bhatti, S. A., & Adnan, A. (2010). Challenges in Education Management Information System in Developing Countries. In 2010 International Conference on Information and Emerging Technologies, ICIET 2010. https://doi.org/10.1109/ICIET.2010.5625692
- Biagi, F., & Loi, M. (2013). Measuring ICT Use and Learning Outcomes: Evidence From Recent Econometric Studies. *European Journal of Education*, 48(1), 28–42. https://doi.org/10.1111/ejed.12016
- Bidarian, S., Bidarian, S., & Davoudi, A. M. (2011). A Model for Application of ICT in the Process of Teaching and Learning. *Procedia Social and Behavioral Sciences*, 29, 1032–1041. https://doi.org/10.1016/j.sbspro.2011.11.336
- Bossen, C., Jensen, L. G., & Udsen, F. W. (2013). Evaluation of a Comprehensive EHR Based on the DeLone and McLean Model for IS Success: Approach, Results, and Success Factors. *International Journal of Medical Informatics*, 82(10), 940–953. https://doi.org/10.1016/j.ijmedinf.2013.05.010
- Bostrom, R. P., & Heinen, J. S. (1977). MIS Problems and Failures: A Socio-Technical Perspective, Part II: The Application of Socio-Technical Theory. *MIS Quarterly*, *I*(4), 11–28.
- Boyle, G. J., Borg, M. G., Falzon, J. M., & Baglioni, A. J. (1995). A Structural Model of the Dimensions of Teacher Stress. *British Journal of Educational Psychology*, 65, 49–67.
- Broadie, R. (2010). *Major Improvements Achieved by Schools Since Launch of Their Frog Platform*. Cambridgeshire. Retrieved from http://www.broadieassociates.co.uk/page65/page34/page3/page7/files/FrogImpact report.pdf
- Bruce Ho, C.-T., Denis Yang, J.-M., & Victor Hung, C.-S. (2015). The Factors of

- Information System Success: An Example of Customer Relationship Management Implementation in Food & Beverage Industry. *International Journal of e-Education, e-Business, e-Management and e-Learning*, 5(3), 114–128. https://doi.org/10.17706/ijeeee.2015.5.3.114-128
- Burgerova, J., & Cimermanova, I. (2014). Creating a Sense of Presence in Online Learning Environment. In *DIVAI 2014-The 10th International Scientific Conference on Distance Learning in Applied Informatics* (pp. 275–284). Academia. https://doi.org/10.1007/s13398-014-0173-7.2
- Butt, G., & Lance, A. (2005). Secondary Teacher Workload and Job Satisfaction: Do Successful Strategies for Change Exist? *Educational Management Administration & Leadership*, 33(4), 401–422. https://doi.org/10.1177/1741143205056304
- Campbell, C., Harthi, A. Al, & Karimi, A. (2015). Evaluation of the Learning Designs of Cloud-Based Content using the TPACK Framework. In *EdMedia*. Quebec: ResearchGate.
- Carmen Barroso, Carrion, G. C., & Roldan, J. L. (2010). Applying Maximum Likelihood and PLS on Different Sample Sizes: Studies on SERVQUAL Model and Employee Behavior Model. In V. Esposito Vinzi et al. (Ed.), *Handbook of Partial Least Squares*. Berlin Heidelberg: Springer-Verlag.
- Cavus, N. (2011). Selecting a Learning Management System (LMS) in Developing Countries: Instructors' Evaluation. *Interactive Learning Environments*, 21(5), 1–19. https://doi.org/10.1080/10494820.2011.584321
- Centers for Disease Control and Prevention. (2014). Building Our Understanding: Key Concepts of Evaluation; What is It and How Do You Do It? CDC's Healthy Communities Program.
- Chang, H. H., Wang, Y.-H., & Yang, W.-Y. (2009). The Impact of E-Service Quality, Customer Satisfaction and Loyalty on E-Marketing: Moderating Effect of Perceived Value. *Total Quality Management & Business Excellence*, 20(4), 423–443. https://doi.org/10.1080/14783360902781923
- Chatterjee, S., Chakraborty, S., Sarker, S., Sarker, S., & Lau, F. Y. (2009). Examining the Success Factors for Mobile Work in Healthcare: A Deductive Study. *Decision Support Systems*, 46(3), 620–633. https://doi.org/10.1016/j.dss.2008.11.003
- Chaveesuk, S., & Hongsuwan, S. (2017). A Structural Equation Model of ERP Implementation Success in Thailand. *Review of Integrative Business and*

- Chen, C.-W. D., & Cheng, C.-Y. J. (2009). Understanding Consumer Intention in Online Shopping: A Respecification and Validation of the DeLone and McLean Model. *Behaviour & Information Technology*, 28(4), 335–345. https://doi.org/10.1080/01449290701850111
- Chen, H. J. (2010). Linking Employees' E-Learning System Use to Their Overall Job Outcomes: An Empirical Study Based on the IS Success Model. *Computers and Education*, *55*(4), 1628–1639. https://doi.org/10.1016/j.compedu.2010.07.005
- Chen, J. V., Jubilado, R. J. M., Capistrano, E. P. S., & Yen, D. C. (2015). Factors Affecting Online Tax Filing An Application of the IS Success Model and Trust Theory. *Computers in Human Behavior*, 43, 251–262. https://doi.org/10.1016/j.chb.2014.11.017
- Chen, T.-L., Liu, H.-K., & Lin, S. A.-M. (2014). Construct of Educational Information System's Using Willingness Model: An Extended Application of Technology Acceptance Model. *International Journal of Organization Innovation*, 6(4), 60–72.
- Cheng, Y.-M. (2014). Why Do Users Intend to Continue using the Digital Library? An Integrated Perspective. *Aslib Journal of Information Management*, 66(6), 640–662. https://doi.org/10.1108/AJIM-05-2913-0042
- Cheok, M. L., & Wong, S. L. (2014). Predictors of E-Learning Satisfaction Among the Malaysian Secondary School Teachers. In B. Chang, W. Chen, X. Gu, C.-C. Liu, H. Ogata, S. C. Kong, & A. Kashihara (Eds.), *Proceedings of the 22nd International Conference on Computers in Education: Asia-Pacific Society for Computers in Education* (pp. 33–36). Nara, Japan.
- Cheok, M. L., & Wong, S. L. (2016). Frog Virtual Learning Environment for Malaysian Schools: Exploring Teachers' Experience. In J. Zhang et al. (Ed.), *ICT in Education in Global Context* (pp. 201–209). Singapore: Springer Science+Business Media. https://doi.org/10.1007/978-3-662-43927-2
- Cheok, M. L., Wong, S. L., & Ahmad Fauzi Ayub. (2017). Teachers' Perceptions of E-Learning in Malaysian Secondary Schools. *Malaysian Online Journal of Educational Technology (MOJET)*, 5(2), 14.
- Chin, W. W., Marcolin, B. L., & Newsted, P. R. (2003). A Partial Least Squares Latent Variable Modeling Approach for Measuring Interaction Effects: Results from a Monte Carlo Simulation Study and an Electronic-Mail

- Emotion/Adoption Study. *Information Systems Research*, 14(2), 189–217.
- Chiu, C. M., Chiu, C. S., & Chang, H. C. (2007). Examining the Integrated Influence of Fairness and Quality on Learners' Satisfaction and Web-Based Learning Continuance Intention. *Information Systems Journal*, 17(3), 271–287. https://doi.org/10.1111/j.1365-2575.2007.00238.x
- Choe, J.-M. (1996). The Relationships among Performance of Accounting Information Systems, Influence Factors, and Evolution Level of Information Systems. *Journal of Management Information Systems*, *12*(4), 215–239. https://doi.org/10.1080/07421222.1996.11518107
- Chong, H., Cates, D., & Rauniar, R. (2010). Validity of Delone and Mclean's E-Commerce Model in B2C Student Loan Industry. *Journal of International Technology and Information Management*, *19*(1), 75–96. https://doi.org/10.1504/IJEB.2009.023611
- Chua, Y. P. (2014). Kaedah Penyelidikan (3rd ed.). Shah Alam: McGraw-Hill.
- Cohen, J. (1988). Statistical Power Analysis for the Behavioral Sciences (2nd ed.). New York: Lawrence Erlbaum Associates Publishers.
- Cohen, L., Manion, L., & Morrison, K. (2007). *Research Methods in Education* (6th ed.). New York: Routledge.
- Condie, B., & Munro, R. C. (2007). *The Impact of ICT in Schools A Landscape Review. Becta Research*. United Kingdom. Retrieved from http://strathprints.strath.ac.uk/8685/
- Conner, M., & Armitage, C. J. (1998). Extending the Theory of Planned Behavior: A Review and Avenues for Further Research. *Journal of Applied Social Psychology*, 28, 1429–1464. https://doi.org/10.1111/j.1559-1816.1998.tb01685.x
- Copriady, J. (2015). Self-Motivation as a Mediator for Teachers' Readiness in Applying ICT in Teaching and Learning. *Procedia Social and Behavioral Sciences*, 176, 699–708. https://doi.org/10.1016/j.sbspro.2015.01.529
- Creswell, J. W. (2012). Educational Research: Planning, Conducting, and Evaluating Quantitative and Qualitative Research (4th ed.). Boston: Pearson Education Limited.
- Creswell, J. W. (2014). Research Design: Qualitative, Quantitative and Mix Methods Approaches (4th ed.). London: SAGE Publications.

- Dai, C. Y., Kao, M. T., Harn, C. T., Yuan, Y. H., & Chen, W. F. (2011). The Research on User Satisfaction of Easy Teaching Web of Taipei Assessed Via Information Quality, System Quality, and Technology Acceptance Model. In ICCSE 2011 - 6th International Conference on Computer Science and Education, Final Program and Proceedings (pp. 758–762). Singapore: IEEE Computer Society. https://doi.org/10.1109/ICCSE.2011.6028748
- Damanpour, F. (1996). Organizational Complexity and Innovation: Developing and Testing Multiple Contingency Models. *Management Science*, 42(5), 693–716. https://doi.org/10.1287/mnsc.42.5.693
- Davarpanah, A., & Mohamed, N. (2013). Human Resource Information Systems (HRIS) Success Factors in a Public Higher Education Institution Context. In 3rd International Conference on Research and Innovation in Information Systems 2013 (ICRIIS'13) (Vol. 3, pp. 79–84). https://doi.org/10.1109/ICRIIS.2013.6716689
- Davis, F. D. (1989). Perceived Usefulness, Perceived Ease of Use, and User Acceptance of Information Technology. *MIS Quarterly*, *13*(3), 319–340. https://doi.org/10.1016/S0305-0483(98)00028-0
- Davis, F. D. (1993). User Acceptance of Information Technology: System Characteristics, User Perceptions and Behavioral Impacts. *International Journal of ManMachine Studies*. https://doi.org/10.1006/imms.1993.1022
- Davis, F. D., Bagozzi, R. P., & Warshaw, P. R. (1989). User Acceptance of Computer Technology: A Comparison of Two Theoretical Models. *Management Science*, 35(8), 982–1003.
- Davis, L. L. (1992). Instrument Review: Getting The Most From a Panel of Experts. *Applied Nursing Research*, *5*(4), 194–197. https://doi.org/10.1016/S0897-1897(05)80008-4
- de Vaus, D. (2001). Research Design in Social Research. London: SAGE Publications.
- DeLone, W. H., & McLean, E. R. (1992). Information Systems Success: The Quest for the Dependent Variable. *Information Systems Research*, *3*(1), 60–95. https://doi.org/10.1287/isre.3.1.60
- DeLone, W. H., & McLean, E. R. (2002). Information Systems Success Revisited. In *Proceeding of the 35th Hawaii International Conference on System Sciences* (pp. 1–11). Hawaii: IEEE Computer Society. https://doi.org/10.1109/HICSS.2002.994345

- DeLone, W. H., & McLean, E. R. (2003). The DeLone and McLean Model of Information Systems Success: A Ten-Year Update. *Journal of Management Information Systems*, 19(4), 9–30. https://doi.org/10.1073/pnas.0914199107
- DeLone, W. H., & McLean, E. R. (2004). Measuring E-Commerce Success: Applying the DeLone & McLean Information Systems Success Model. *International Journal of Electronic Commerce*, *9*(1), 37–41. https://doi.org/10.1080/10864415.2004.11044317
- Dennis, A., Wixom, B. H., & Tegarden, D. (2009). Systems Analysis and Design with UML Version 2.0 (3rd ed.). United State of America: John Wiley & Sons, Inc.
- Denton, M., Zeytinoglu, I. U., Davies, S., & Lian, J. (2002). Job Stress and Job Dissatisfaction of Home Care Workers in the Context of Health Care Restructuring. *International Journal of Health Services*, *32*(2), 327–357. https://doi.org/10.2190/VYN8-6NKY-RKUM-L0XW
- Devi, S., Rizwaan, M., & Chander, S. (2012). ICT for Quality Education in India. *International Journal of Physical and Social Sciences*, 2(6), 542–554.
- Devon, H. A., Block, M. E., Moyle-Wright, P., Ernst, D. M., Hayden, S. J., Lazzara, D. J., ... Kostas-Polston, E. (2007). A Psychometric Toolbox for Testing Validity and Reliability. *Journal of Nursing Scholarship*, *39*(2), 155–164. https://doi.org/10.1111/j.1547-5069.2007.00161.x
- Doll, W. J., & Torkzadeh, G. (1991). The Measurement of End-User Computing Satisfaction: Theoretical and Methodological Issues. *MIS Quarterly*, 15(1), 5–10. https://doi.org/10.2307/249429
- Dörr, S., Walther, S., & Eymann, T. (2013). Information Systems Success A Quantitative Literature Review and Comparison. In *11th International Conference on Wirtschaftsinformatik* (pp. 1813–1827). Leipzig.
- Dwivedi, Y. K., Papazafeiropoulou, A., Brinkman, W. P., & Lal, B. (2010). Examining the Influence of Service Quality and Secondary Influence on the Behavioural Intention to Change Internet Service Provider. *Information Systems Frontiers*, 12(2), 207–217. https://doi.org/10.1007/s10796-008-9074-7
- Dwivedi, Y. K., Wastell, D., Laumer, S., Henriksen, H. Z., Myers, M. D., Bunker, D., ... Srivastava, S. C. (2014). Research on Information Systems Failures and Successes: Status Update and Future Directions. *Information Systems Frontiers*, 17(1), 143–157. https://doi.org/10.1007/s10796-014-9500-y

- El-kiki, T., & Lawrence, E. (2006). Mobile User Satisfaction and Usage Analysis Model of mGovernment Services. *Proceedings of the Second European Mobile Government Conference*, (2004), 91–102.
- Elmorshidy, A. (2012). Mobile Learning A New Success Model. *The Journal of Global Business Management*, 8(2), 18–28.
- Eom, S. B. (2012). Effects of LMS, Self-Efficacy, and Self-Regulated Learning on LMS Effectiveness in Business Education. *Journal of International Education in Business*, 5(2), 129–144.
- Eom, S. B., Ashill, N. J., Arbaugh, J. B., & Stapleton, J. L. (2012). The Role of Information Technology in E-Learning Systems Success. *Human Systems Management*, *31*(3–4), 147–163. https://doi.org/10.3233/HSM-2012-0767
- Ewusi-Mensah, K. (1997). Critical Issues in Abandoned Information Systems Development Projects. *Communication of the ACM*, 40(9), 74–80.
- Fang, Y.-H., Chiu, C.-M., & Wang, E. T. G. (2011). Understanding Customers' Satisfaction and Repurchase Intentions: An Integration of IS Success Model, Trust, and Justice. *Internet Research*, 21(4), 479–503. https://doi.org/10.1108/10662241111158335
- Ferriman, J. (2017). 20 Most Popular Learning Management Systems Available Today. Retrieved March 12, 2017, from https://www.learndash.com/20-most-popular-learning-management-systems-infographic/
- Field, A. (2009). *Discovering Statistics using SPSS* (3rd ed.). London: SAGE Publications.
- Fishbein, M., & Ajzen, I. (1975). Belief, Attitude, Intention and Behaviour: An Introduction to Theory and Research. Reading, Mass.: Addison-Wesley. Reading, MA: Adisson-Wesley. https://doi.org/10.2307/2065853
- Floropoulos, J., Spathis, C., Halvatzis, D., & Tsipouridou, M. (2010). Measuring the Success of the Greek Taxation Information System. *International Journal of Information Management*, 30(1), 47–56. https://doi.org/10.1016/j.ijinfomgt.2009.03.013
- Fraenkel, J. R., & Wallen, N. E. (2009). *How to Design and Evaluate Research in Education* (7th ed.). New York: McGraw-Hill.
- Freeze, R. D., Alshare, K. A., Lane, P. L., & Joseph Wen, H. (2010). IS Success Model in E-Learning Context Based on Students' Perceptions. *Journal of*

- *Information Systems Education*, 21(2), 173.
- Frogasia. (2012). Perjanjian Penggunaan Terkawal. Kuala Lumpur: Frogasia. Retrieved from http://smkdu.edu.my/wp-content/uploads/2012/10/Perjanjian-Pengunaan-Terkawal-1bestarinet-VLE-Frog.pdf
- Frogasia. (2013). Gambaran Keseluruhan Frog VLE (Pengguna: Guru). Kuala Lumpur: Frogasia. Retrieved from http://skseritunjong.edu.my/images/muaturun_dokumen/nota_vle_frog_baru.pd f
- Garson, G. D. (2012). *Testing Statistical Assumption*. Asheboro: Statistical Associate Publishing.
- Gaskin, J. (2017). Data Screening. Retrieved October 31, 2017, from http://statwiki.kolobkreations.com
- Gay, G. H. E. (2016). An Assessment of Online Instructor E-Learning Readiness Before, During, and After Course Delivery. *Journal of Computing in Higher Education*. https://doi.org/10.1007/s12528-016-9115-z
- Gefen, D., Straub, D. W., & Boudreau, M.-C. (2000). Structural Equation Modeling and Regression: Guidelines for Research Practice. *Communications of the Association for Information Systems*, 4(October), 7. https://doi.org/10.1.1.25.781
- Ghavifekr, S., Razak, A. Z. A., Ghani, M. F. A., Ran, N. Y., Meixi, Y., & Tengyue, Z. (2014). ICT Integration In Education: Incorporation for Teaching & Learning Improvement. *Malaysian Online Journal of Educational Technology*, *2*(2), 24–54. https://doi.org/10.1111/j.1365-2729.2011.00453.x
- Göğüş, Ç. G., & Özer, G. (2014). The Roles of Technology Acceptance Model Antecedents and Switching Cost on Accounting Software Use. *Academy of Information & Management Sciences Journal*, 17(1), 1–24.
- Goh, S. K. (2014). An Empirical Study of Factors Affecting Website Success in Singaporean Enterprises. (Doctoral Desertation). Southern Cross University, Lismore, NSW.
- Gorla, N., Somers, T. M., & Wong, B. (2010). Organizational Impact of System Quality, Information Quality, and Service Quality. *Journal of Strategic Information Systems*, 19(3), 207–228. https://doi.org/10.1016/j.jsis.2010.05.001
- Gorsuch, R. L. (1974). Factor Analysis (1st ed.). Philadephia: W. B. Saunders

Company.

- Goulielmos, M. (2003). Outlining Organisational Failure in Information Systems Development. *Disaster Prevention and Management: An International Journal*, 12(4), 319–327. https://doi.org/10.1108/09653560310493132
- Greenhalgh, T., Robert, G., Macfarlane, F., Bate, P., & Kyriakidou, O. (2004). Diffusion of Innovations in Service Organizations: Systematic Review and Recommendations. *The Milbank Quarterly*, 82(4), 581–629. https://doi.org/10.1111/j.0887-378X.2004.00325.x
- Gu, X., Zhu, Y., & Guo, X. (2013). Meeting the "Digital Natives": Understanding the Acceptance of Technology in Classrooms. *Educational Technology and Society*, *16*(1), 392–402.
- Guasch, T., Alvarez, I., & Espasa, A. (2010). Roles and Domains to Teach in Online Learning Environments: Educational ICT Competency Framework for University Teachers. In U.-D. Ehlers & D. Schneckenberg (Eds.), *Changing Cultures in Higher Education: Moving Ahead to Future Learning* (pp. 358–373). Berlin Heidelberg: Springer-Verlag.
- Haag, S., & Cummings, M. (2009). *Information Systems Essentials*. (T. Hanger, Ed.) (3rd ed.). New York: McGraw-Hill. Retrieved from http://dl.acm.org/citation.cfm?id=1502281
- Hadjithoma-Garstka, C. (2011). The Role of the Principal's Leadership Style in the Implementation of ICT Policy. *British Journal of Educational Technology*, 42(2), 311–326. https://doi.org/10.1111/j.1467-8535.2009.01014.x
- Hair, J. F., Black, W. C., Babin, B. J., & Anderson, R. E. (2010). *Multivariate Data Analysis* (7th ed.). Pearson Prentice Hall.
- Hair, J. F., Hult, G. T. M., Ringle, C. M., & Sarstedt, M. (2014). *A Primer on Partial Least Squares Structural Equation Modeling (PLS-SEM)*. Washington, D.C.: SAGE Publications, Inc.
- Hair, J. F., Hult, G. T. M., Ringle, C. M., & Sarstedt, M. (2017). *A Primer on Partial Least Squares Structural Equation Modeling (PLS-SEM)* (2nd ed.). Washington, D.C.: SAGE Publications, Inc.
- Hair, J. F., Ringle, C. M., & Sarstedt, M. (2011). PLS-SEM: Indeed a Silver Bullet. *Journal of Marketing Theory and Practice*, 19(2), 139–152. https://doi.org/10.2753/MTP1069-6679190202

- Hakkarainen, K., Mukkonen, H., Lipponen, L., Ilomäk, L., Rahikainen, M., & Lehtinen, E. (2001). Teachers' Information and Communication Technology (ICT) Skills and Practices of Using ICT. *Journal of Technology and Teacher Education*, 9(2), 181–197.
- Halawi, L. A., McCarthy, R. V., & Aronson, J. E. (2008). An Empirical Investigation of Knowledge Management Systems' Success. *Journal of Computer Information Systems (JCIS) Winter*, 48(2), 121–135. https://doi.org/10.1080/08874417.2008.11646014
- Halonen, R. (2011). Reflecting with the Delone & McClean Model. In *International Workshop on Practice Research* (pp. 1–13). Helsinki: NUI Galway.
- Halonen, R., Thomander, H., & Laukkanen, E. (2010). DeLone & McLean IS Success Model in Evaluating Knowledge Transfer in a Virtual Learning Environment. *International Journal of Information Systems and Social Change*, 1(2), 36–48. https://doi.org/10.4018/jissc.2010040103
- Hamilton, S., & Chervany, N. L. (1981a). Evaluating Information System Effectiveness Part I: Comparing Evaluation Approaches. *MIS Quarterly*, *5*(3), 55–69. https://doi.org/10.2307/249291
- Hamilton, S., & Chervany, N. L. (1981b). Evaluating Information System Effectiveness Part II: Comparing Evaluator Viewpoints. *MIS Quarterly*, *5*(4), 79–86. https://doi.org/10.2307/249329
- Hansen, T., Jensen, J. M., & Solgaard, H. S. (2004). Predicting Online Grocery Buying Intention: A Comparison of the Theory of Reasoned Action and the Theory of Planned Behavior. *International Journal of Information Management*, 24(6), 539–550. https://doi.org/10.1016/j.ijinfomgt.2004.08.004
- Hassanzadeh, A., Kanaani, F., & Elahi, S. (2012). A Model for Measuring E-Learning Systems Success in Universities. *Expert Systems with Applications*, 39(12), 10959–10966. https://doi.org/10.1016/j.eswa.2012.03.028
- Hassel, B. C., & Dean, S. (2015). Technology and Rural Education. Idaho.
- Hazen, B. T., Huscroft, J., Hall, D. J., Weigel, F. K., & Hanna, J. B. (2014). Reverse Logistics Information System Success and the Effect of Motivation. *International Journal of Physical Distribution & Logistics Management*, 44(3), 201–220. https://doi.org/10.1108/IJPDLM-11-2012-0329
- Henning, J. (2013). Is the Ideal Survey Length 20 Minutes? Retrieved February 2, 2018, from http://researchaccess.com/2013/12/survey-length/

- Henseler, J. (2007). A New and Simple Approach to Multi-Group Analysis in Partial Least Squares Path Modeling. *Proceedings of PLS'07: 5th International Symposium on PLS and Related Methods*, 104–107.
- Henseler, J. (2017). Partial Least Squares Path Modeling. In P.S.H. Leeflang et al. (Ed.), *Advanced Methods forModeling Markets* (pp. 361–381). Springer. https://doi.org/10.1007/978-3-319-53469-5
- Henseler, J., Ringle, C. M., & Sinkovics, R. R. (2009). The Use of Partial Least Squares Path Modeling in International Marketing. *Advances in International Marketing*, 20, 277–319. https://doi.org/10.1108/S1474-7979(2009)0000020014
- Higgins, S., Beauchamp, G., & Miller, D. (2007). Reviewing the Literature on Interactive Whiteboards. *Learning, Media and Technology*, 32(3), 213–225. https://doi.org/10.1080/17439880701511040
- Hindman, D. B. (2000). The Rural Urban Digital Divide. *Journalism & Mass Communication Quarterly*, 77(3), 549–560.
- Hinostroza, J. E. (2018). New Challenges for ICT in Education Policies in Developing Countries: The Need to Account for the Widespread Use of ICT for Teaching and Learning Outside the School. ICT-Supported Innovations in Small Countries and Developing Regions, 99–119. https://doi.org/10.1007/978-3-319-67657-9 5
- Hinostroza, J. E., Labbé, C., Brun, M., & Matamala, C. (2011). Teaching and Learning Activities in Chilean Classrooms: Is ICT Making a Difference? *Computers and Education*, *57*(1), 1358–1367. https://doi.org/10.1016/j.compedu.2011.01.019
- Hiong, S. N., & Umbit, A. F. (2015). A Pilot Study on Factors Affecting the Use of Frog Virtual Learning Environment. *Jurnal Pendidikan IPG KBL*, 12, 1–17.
- Hirschheim, R., & Newman, M. (1988). Information Systems and User Resistance: Theory and Practice. *The Computer Journal*, *31*(5), 398–408. https://doi.org/10.1017/CBO9781107415324.004
- Hooper, D. (2012). Exploratory Factor Analysis. In H. Chen (Ed.), *Approaches to Quantitative Research Theory and its Practical Application: A Guide to Dissertation Students*. Cork. Ireland: Oak Tree Press.
- Hornik, R. C., & Yanovitzky, I. (2003). Using Theory to Design Evaluations of Communication Campaigns: The Case of the National Youth Anti-Drug Media

- Campaign. *Communication Theory*, *13*(2), 204–224. https://doi.org/10.1111/j.1468-2885.2003.tb00289.x
- Hosnavi, R., & Ramezan, M. (2010). Measuring the Effectiveness of a Human Resource Information System in National Iranian Oil Company: An Empirical Assessment. *Education*, *Business and Society: Contemporary Middle Eastern Issues*, 3(1), 28–39.
- Hsieh, J. J. P., Rai, A., Petter, S., & Zhang, T. (2012). Impact of User Satisfaction With Mandated CRM Use on Employee Service Quality. *MIS Quarterly*, *36*(4), 1065–1080.
- Hu, P. J.-H., Clark, T. H. K., & Ma, W. W. (2003). Examining Technology Acceptance by School Teachers: A Longitudinal Study. *Information and Management*, 41(2), 227–241. https://doi.org/10.1016/S0378-7206(03)00050-8
- Hunt, S. D., Sparkman, R. D., & Wilcox, J. B. (1982). The Pretest in Survey Research: Issues and Preliminary Findings. *Journal of Marketing Research*, 19(2), 269–273. Retrieved from http://www.jstor.org/stable/3151627
- Ibieta, A., Hinostroza, J. E., Labbé, C., & Claro, M. (2017). The Role of the Internet in Teachers' Professional Practice: Activities and Factors Associated with Teacher Use of ICT Inside and Outside the Classroom. *Technology, Pedagogy and Education*, 26(4), 425–438. https://doi.org/10.1080/1475939X.2017.1296489
- Iivari, J. (2005). An Empirical Test of the Model of Information System Success. The DATA BASE for Advances in Information Systems, 36(2), 8–27. https://doi.org/10.1145/1066149.1066152
- Inan, F. A., & Lowther, D. L. (2009). Factors Affecting Technology Integration in K-12 Classrooms: A Path Model. *Educational Technology Research and Development*, *58*(2), 137–154. https://doi.org/10.1007/s11423-009-9132-y
- Iskender, G., & Ozkan, S. (2015). Analysis of Success Factors in e-Government Transformation in Turkey: Are These Factors Really the Causes of Success? *Information Development*, 31(4), 323–332. https://doi.org/10.1177/0266666913514869
- Jabatan Pendidikan Negeri Perak. (2016). Nota Bantuan Teknikal Kursus i-Think Dalam Talian (KiDT) Portal MYGFL. Perak: Sektor Pengurusan Akademik, Jabatan Pendidikan Negeri Perak. Retrieved from http://jpnperak.moe.gov.my/jpn/attachments/article/3728/Nota Bantuan Teknikal KiDT 2016.pdf

- Jabatan Perangkaan Malaysia. (2010). *Preliminary Count Report 2010: Population and Housing Census of Malaysia*. Putrajaya, Malaysia. Retrieved from http://www.statistics.gov.my/ccount12/click.php?id=2127
- Jackson, S. J., Pompe, A., & Krieshok, G. (2011). Things Fall Apart: Maintenance, Repair, and Technology for Education Initiatives in Rural Namibia. In *iConference '11* (pp. 83–90). https://doi.org/10.1145/1940761.1940773
- Jafari, S. M., Ali, N. A., Sambasivan, M., & Said, M. F. (2011). A Respecification and Extension of DeLone and McLean Model of IS Success in the Citizen-Centric e-Governance. In *Proceedings of the 2011 IEEE International Conference on Information Reuse and Integration, IRI 2011* (Vol. 8, pp. 342–346). Las Vegas: IEEE Computer Society. https://doi.org/10.1109/IRI.2011.6009571
- Jain, P. (2015). Virtual Learning Environment. *International Journal in IT and Engineering*, 03(05), 75–84.
- Jang, C. L. (2010). Measuring Electronic Government Procurement Success and Testing for the Moderating Effect of Computer Self-Efficacy. *International Journal of Digital Content Technology and Its Applications*, 4(3), 224–232. https://doi.org/10.4156/jdcta.vol4.issue3.22
- Jani, J., Muszali, R., Nathan, S., & Abdullah, M. S. (2018). Blended Learning Approach Using Frog VLE Platfrom Towards Students' Acheivement in Teaching Games for Understanding. *Journal of Fundemental and Applied Sciences*, 10(5S), 1130–1141.
- Jennings, J. M., & Jacoby, L. L. (1993). Automatic Versus Intentional Uses of Memory: Aging, Attention, and Control. *Psychology and Aging*, 8(2), 283–293. https://doi.org/10.1037/0882-7974.8.2.283
- Jiang, J. J., Muhanna, W. A., & Klein, G. (2000). User Resistance and Strategies for Promoting Acceptance Across System Types. *Information & Management*, 37(1), 25–36. https://doi.org/10.1016/S0378-7206(99)00032-4
- Jing, F., Wenting, Y., Fan, J., & Yang, W. (2014). A Study of G2C E-Government Citizen's Satisfaction: Perspectives of Online Service Quality and Offline Service Quality. In 2014 11th International Conference on Service Systems and Service Management (ICSSSM) (2014). IEEE Computer Society.
- Johari, H., & Siti Norazlina, K. (2010). Halangan Terhadap Penggunaan Komputer dan ICT di dalam Pengajaran dan Pembelajaran (P&P) di Kalangan Guru di Sekolah Menengah Kebangsaan Luar Bandar di daerah Kulai Jaya, Johor.

- Jurnal Pendidik Dan Pendidikan, 7(3), 56-67.
- Joukes, E., Cornet, R., de Bruijne, M. C., & de Keizer, N. F. (2016). Eliciting End-User Expectations to Guide the Implementation Process of a New Electronic Health Record: A Case Study Using Concept Mapping. *International Journal of Medical Informatics*, 87, 111–117. https://doi.org/10.1016/j.ijmedinf.2015.12.014
- Juneman. (2013). Common Method Variance & Bias Dalam Penelitian Psikologis. Jurnal Pengukuran Psikologi Dan Pendidikan Indonesia, 2(5), 364–381.
- Jurisch, M. C., Kautz, M., Wolf, P., & Krcmar, H. (2015). An International Survey of the Factors Influencing the Intention to Use Open Government. In 48th Hawaii International Conference on System Sciences (pp. 2188–2198). IEEE Computer Society.
- Karahanna, E., Straub, D. W., & Chervany, N. L. (1999). Information Technology Adoption Across Time: A Cross-Sectional Comparison of Pre-Adoption and Post-Adoption Beliefs. *MIS Quarterly*, *23*(2), 183. https://doi.org/10.2307/249751
- Karen. (2017). When Unequal Sample Sizes Are and Are NOT a Problem in ANOVA. Retrieved October 12, 2017, from http://www.theanalysisfactor.com/when-unequal-sample-sizes-are-and-are-not-a-problem-in-anova/
- Kaur, T., & Hussein, N. (2015). Teachers' Readiness to Utilize Frog VLE: A Case Study of a Malaysian Secondary School. *British Journal of Education, Society & Behavioural Science*, 5(1), 20–29. https://doi.org/10.9734/BJESBS/2015/11965
- Kember, D., & Leung, D. Y. P. (2006). Characterising a Teaching and Learning Environment Conducive to Making Demands on Students While Not Making Their Workload Excessive. *Studies in Higher Education*, *31*(2), 185–198. https://doi.org/10.1080/03075070600572074
- Kementerian Kewangan Malaysia. (2014). *Maklum Balas Ke Atas Laporan Ketua Audit Negara 2013 Siri 3*. Putrajaya, Malaysia.
- Kementerian Pendidikan Malaysia. (2006). *Pelan Induk Pembangunan Pendidikan 2006-2010. Perpustakaan Negara Malaysia*. Putrajaya.
- Kementerian Pendidikan Malaysia. (2011). Pelaksanaan Penggunaan Modul Sistem Analisis Peperiksaan Sekolah (SAPS) Dalam Toolkit Pembangunan Sekolah

- (SIT) Bagi Program Pembangunan Sekolah di Bawah Bidang Keberhasilan Utama Negara (NKRA) Pendidikan. Putrajaya: Kementerian Pendidikan Malaysia. Retrieved from http://ebookinga.com/pdf/wwwspajpnnsgovmy-32855877.html
- Kementerian Pendidikan Malaysia. (2012a). *Laporan Awal Pelan Pembangunan Pendidikan Malaysia 2013 2025. Kementerian Pelajaran Malaysia*. Putrajaya. https://doi.org/10.1016/j.tate.2010.08.007
- Kementerian Pendidikan Malaysia. (2012b). Pra Perkhidmatan. Retrieved August 23, 2016, from http://www.moe.gov.my/my/praperkhidmatan
- Kementerian Pendidikan Malaysia. (2013). *Perancangan Pelaksanaan Peluasan Sistem Pengurusan Sekolah sebagai Penyelesaian kepada Menangani Isu Beban Tugas Guru dan Pengintegrasian Satu Data Pendidikan KPM*. Retrieved from http://btpntrg.edu.my/portal3/images/UPICT/SPS.pdf
- Kementerian Pendidikan Malaysia. (2014). *Perkhidmatan 1Bestarinet*. Putrajaya, Malaysia.
- Kementerian Pendidikan Malaysia. (2015a). Pelaksanaan Penggunaan Pelantar Persekitaran Maya (VLE-Frog) 1BestariNet Kementerian Pendidikan Malaysia (KPM). Putrajaya, Malaysia: Kementerian Pendidikan Malaysia.
- Kementerian Pendidikan Malaysia. (2015b). Surat Siaran Kementerian Pendidikan Malaysia Bilangan 1 Tahun 2015: Pelaksanaan Penggunaan Pelantar Persekitaran Pembelajaran Maya 1BestariNet Kementerian Pendidikan Malaysia (KPM). Putrajaya, Malaysia: Kementerian Pendidikan Malaysia. Retrieved from http://btpnkl.weebly.com/uploads/1/4/5/8/14580296/surat_siaran_kpm_bil_1_tahun_2015.pdf
- Kementerian Pendidikan Malaysia. (2016a). Makluman Pelaksanaan Projek Perkhidmatan 1BestariNet Fasa 2 Kementerian Pendidikan Malaysia. Putrajaya, Malaysia: Kementerian Pelajaran Malaysia.
- Kementerian Pendidikan Malaysia. (2016b). Panduan Pengurusan Bandwidth 1BestariNet di Sekolah-Sekolah 4G Kementerian Pendidikan Malaysia: 8 Ogos 2016. Putrajaya, Malaysia: Kementerian Pendidikan Malaysia.
- Kementerian Pendidikan Malaysia. (2016c). Pelaksanaan Profil Baharu Bandwidth 1BestariNet di Sekolah-Sekolah 4G di Seluruh Semenanjung, Sabah dan W.P. Labuan Kementerian Pendidikan Malaysia oleh Syarikat YTL Communications Sdn Bhd. Putrajaya, Malaysia: Kementerian Pendidikan Malaysia.

- Kementerian Pendidikan Malaysia. (2016d). Sistem Pengurusan Pelajaran (SPP) LMS. Retrieved June 27, 2016, from http://spp.moe.edu.my/
- Kementerian Pendidikan Malaysia. (2017). *Perangkaan Pendidikan Malaysia*. Putrajaya. Retrieved from https://www.moe.gov.my/images/Terbitan/Buku-informasi/BPPM-2017/BPPM-2017.pdf
- Kenny, D. A. (2016). Moderation. Retrieved from http://davidakenny.net/cm/moderation.htm
- Kettinger, W. J., & Lee, C. C. (1994). Perceived Service Quality and User Satisfaction with the Information Services Function*. *Decision Sciences*, 25(5–6), 737–766. https://doi.org/10.1111/j.1540-5915.1994.tb00829.x
- Khader, A. A. M. (2015). A Hybrid Proposed Framework Based on Quality Factors (QF) and Technology Acceptance Model (TAM) for Mobile Learning Process: Higher Education Students in Jordanian Universities. *International Journal of Information, Business and Management*, 7(3), 200–213.
- Khan, A. I., Al-Shihi, H., Al-Khanjari, Z. A., & Sarrab, M. (2015). Mobile Learning (M-Learning) Adoption in the Middle East: Lessons Learned from the Educationally Advanced Countries. *Telematics and Informatics*, 32(4), 909–920. https://doi.org/10.1016/j.tele.2015.04.005
- Khan, A. R., Hadi, R. S., & Ashraf, M. (2013). The Impact of ICT on Education: A Study on Rural Schools. *Communications in Information Science and Management Engineering*, 3(8), 367–373.
- Khan, M. S. H., Hasan, M., & Clement, C. K. (2012). Barriers to the Introduction of ICT Into Education in Developing Countries: The Example of Bangladesh. *International Journal of Instruction*, 5(2), 61–80.
- Khayun, V., & Ractham, P. (2011). Measuring e-Excise Tax Success Factors: Applying the DeLone & McLean Information Systems Success Model. *Proceedings of the Annual Hawaii International Conference on System Sciences*, 1–10. https://doi.org/10.1109/HICSS.2011.303
- Khayun, V., Ractham, P., & Firpo, D. (2012). Assessing e-Excise Success with Delone and McLean's Model. *Journal of Computer Information Systems*, *52*(3), 31–40. Retrieved from http://www.iacis.org/jcis/jcis.php
- Kihoza, P., Zlotnikova, I., Bada, J., & Kalegele, K. (2016). Classroom ICT Integration in Tanzania: Opportunities and Challenges from the Perspectives of TPACK and SAMR Models. *International Journal of Education and*

- Development Using Information and Communication Technology (IJEDICT), 12(1), 2016.
- Kim, C., Mirusmonov, M., & Lee, I. (2010). An Empirical Examination of Factors Influencing the Intention to Use Mobile Payment. *Computers in Human Behavior*, 26(3), 310–322. https://doi.org/10.1016/j.chb.2009.10.013
- Kim, K., Trimi, S., & Park, H. (2012). The Impact of CMS Quality on the Outcomes of E-learning Systems in Higher Education: An Empirical Study. *Decision Sciences Journal of Innovative Education*, 10(4), 575–588.
- Kizlik, B. (2012). Measurement, Assessment, and Evaluation in Education. Retrieved April 3, 2016, from http://www.adprima.com/measurement.htm
- Klein, R. (2007). An Empirical Examination of Patient-Physician Portal Acceptance. *European Journal of Information Systems*, 16(6), 751–760. https://doi.org/10.1057/palgrave.ejis.3000719
- Kocherla, S. (2010). Evaluating Managerial Styles for System Development Life-Cycle Stages to Ensure Software Project Success. (Doctoral Desertation). Walden University, U.S.A.
- Konyana, S., & Konyana, E. . G. (2013). Computerization of Rural Schools in Zimbabwe: Challenges and Opportunities for Sustainable Development: The Case of Chipinge District, South-East Zimbabwe. *African Journal of Teacher Education*, *3*(2), 1–12.
- Kothari, C. R. (2004). *Research Methodology: Methods and Techniques* (2nd ed.). New Delhi, India: New Age International (P) Limited.

Universiti Utara Malaysia

- Kramer, B. S., Walker, A. E., Brill, J. M., & Walker, A. E. (2007). The Underutilization of Internet and Communication Technology-Assisted Collaborative Project-Based Learning Among International Educators: A Delphi Study. *Educational Technology Research & Development*, 55(5), 527–543.
- Kreijns, K., Van Acker, F., Vermeulen, M., & Van Buuren, H. (2013). What Stimulates Teachers to Integrate ICT in Their Pedagogical Practices? The Use of Digital Learning Materials in Education. *Computers in Human Behavior*, 29(1), 217–225. https://doi.org/10.1016/j.chb.2012.08.008
- Krejcie, R. V., & Morgan, D. W. (1970). Determining Sample Size for Reseach Activities. *Educational and Psychological Measurement*, *30*, 607–610.

- Kumar, R. (2011). Research Methodology: A Step-by-Step Guide for Beginners (3rd ed.). Chennai: SAGE Publications.
- Langer, A. M. (2012). Guide to Software Development: Designing and Managing the Life Cycle. British Library (1st ed., Vol. 1). New York: Springer. https://doi.org/10.1017/CBO9781107415324.004
- Lawrence, R. J. (2011). A Comparison of the DeLone and McLean Model of IS Success and the Work System Method: Three Field Studies in Healthcare Organizations. (Doctoral Desertation). Texas Tech University, Texas, U.S.A.
- Lee-Post, A. (2009). E-Learning Success Model: An Information Systems Perspective. *Electronic Journal of E-Learning*, 7(1), 61–70. Retrieved from http://www.col.org/SiteCollectionDocuments/PS-QA web.pdf#page=73
- Lee, E. B. (1999). Evaluation of Patient Education. *Peritoneal Dialysis International*, 19(2).
- Lee, Y.-T., & Ryu, S.-K. (2013). A Study on the Effect of Educational Information System on Internal Factors of School Organization. *Applied Mathematics and Information Sciences*, 7(6), 2279–2283. https://doi.org/10.12785/amis/070618
- Letsoalo, M. J., Hove, G., & Karodia, A. M. (2014). An Evaluation of the Effectiveness of the National Integrated Examination Computer System (NIECS) in the Department of Education at Limpopo Province. *Kuwait Chapter of Arabian Journal of Business and Management Review*, 4(2), 107–152.

Universiti Utara Malavsia

- Levy, J. A. (1988). Intersections of Gender and Aging. *Sociological Quarterly*, 29(4), 479–486. https://doi.org/10.1111/j.1533-8525.1988.tb01429.x
- Li, E. Y. (1997). Perceived Importance of Information System Success Factors: A Meta Analysis of Group Differences. *Information & Management*, 32(1), 15–28. https://doi.org/10.1016/S0378-7206(97)00005-0
- Liang, Z., & Wang, Z. (2009). The Application of Maturity Model in the Schools' ICT Project. *Proceedings 2009 International Conference on Computational Intelligence and Software Engineering, CiSE 2009*, 3–6. https://doi.org/10.1109/CISE.2009.5366438
- Limayem, M., & Cheung, C. M. K. (2008). Understanding Information Systems Continuance: The Case of Internet-Based Learning Technologies. *Information and Management*, 45(4), 227–232. https://doi.org/10.1016/j.im.2008.02.005
- Lin, P. C., Lu, H.-K. K., & Liu, S. C. (2013). Towards an Education Behavioural

- Intention Model for E-Learning Systems: An Extension of UTAUT. *Journal of Theoretical and Applied Information Technology*, 47(3), 1120–1127.
- Livingstone, S. (2012). Critical Reflections on the Benefits of ICT in Education. *Oxford Review of Education*, *38*(1), 9–24. https://doi.org/10.1080/03054985.2011.577938
- Loureiro, A., Messias, I., & Barbas, M. (2012). Learning in Knowledge Society: The Different Roles of VLEs & PLEs.
- Lunceford, B. (2009). Reconsidering Technology Adoption and Resistance Observations of a Semi-Luddite. *Explorations in Media Ecology*, 8(1), 29–48.
- Lwoga, E. T. (2013). Measuring the Success of Library 2.0 Technologies in the African Context: The Suitability of the DeLone and McLean's Model. *Campus-Wide Information Systems*, 30(4), 288–307. https://doi.org/10.1108/CWIS-02-2013-0011
- Lynn, M. R. (1986). Determination and Quantification of Content Validity. *Nursing Research*, 35(6), 382–385. https://doi.org/10.1097/00006199-198611000-00017
- Lyytinen, K., & Damsgaard, J. (2001). What's Wrong With the Diffusion of Innovation Theory? The Case of a Complex and Networked Technology. Reports Aalborg University Department of Computer Science R985010 (Vol. 187). https://doi.org/10.1007/978-0-387-35404-0_11
- MacCallum, R. C., Widaman, K. F., Zhang, S., & Hong, S. (1999). Sample Size in Factor Analysis. *Psychological Methods*, *4*(1), 84–99. https://doi.org/10.1037/1082-989X.4.1.84
- Madden, T. J., Ellen, P. S., & Ajzen, I. (1992). A Comparison of the Theory of Planned Behavior and Theory of Reasoned Action. *PSPB*, *18*(1), 3–9.
- Manchanda, A., & Mukherjee, S. (2014). An Empirical Application of Delone and Mclean Model In Evaluating Decision Support System In The Banking Sector of Oman. *International Information Management Association*, 23(2), 47–58. https://doi.org/10.1093/aje/kwp100
- Marchewka, J. T. (2015). *Information Technology Project Management: Providing Measurable Organizational Value* (5th ed.). Danver: John Wiley & Sons, Inc.
- Mardiana, S., Tjakraatmadja, J. H., & Aprianingsih, A. (2015). DeLone–McLean Information System Success Model Revisited: The Separation of Intention to Use Use and the Integration of Technology Acceptance Models. *International*

- *Journal of Economics and Financial Issues*, *5*, 172–182. https://doi.org/10.1016/j.procs.2015.12.150
- Mason, R. O. (1978). Measuring Information Output: A Communication Systems Approach. *Information & Management*, *I*(4), 219–234. https://doi.org/10.1016/0378-7206(78)90028-9
- McLeod, L., & MacDonell, S. G. (2011). Factors That Affect Software Systems Development Project Outcomes. *ACM Computing Surveys*, *43*(4), 1–56. https://doi.org/10.1145/1978802.1978803
- Md Nor, B., & Rashita, A. H. (2011). Pengintegrasian ICT Dalam Pengajaran Dan Pembelajaran Matematik Di Kalangan Guru Matematik Di Daerah Kota Tinggi. *Journal of Science and Mathematics Educational*, 2, 1–17.
- Meyers-Levy, J., & Maheswaran, D. (1991). Exploring Differences in Males' and Females' Processing Strategies. *Journal of Consumer Research*, 18(1), 63. https://doi.org/10.1086/209241
- Meyers-Levy, J., & Tybout, A. M. (1989). Schema Congruity as a Basis for Product Evaluation. *Journal of Consumer Research*, 16(1), 39–54.
- Mohamad Khairul Nizam, A. H. (2013). Sistem Pengurusan Sekolah (SPS) Sekolah-Sekolah Negeri Johor. Retrieved from www.pkgbandar.kotatinggi.edu.my/index.php?...
- Mohammadi, H. (2015). Factors Affecting the E-Learning Outcomes: An Integration of TAM and IS Success Model. *Telematics and Informatics*, 32(4), 701–719. https://doi.org/10.1016/j.tele.2015.03.002
- Mohd. Nihra Haruzuan, M. S., & Intan Marini, S. (2007). Pembangunan Sistem Pengurusan Maklumat Pelajar. Retrieved October 26, 2015, from http://eprints.utm.my/10878/1/Pembangunan_Sistem_Pengurusan_Maklumat_Pelajar.pdf
- Mohd Faizal, K., Muhammad, I., & Sulaiman, S. (2014). The Relations Between The Delone And McLean Model With Aplication Usage of EMIS Success In School. *Australian Journal of Basic and Applied Sciences*, 8(5), 181–183.
- Mohd Rosli, N., Maarop, N., & Narayan Samy, G. (2015). Teachers Acceptance of Frog Virtual Learning Environment (E-Learning): Case Study of Vocational College. *Advanced Science Letters*, 21(10), 3372–3376.
- Molla, A., & Licker, P. S. (2001). E-Commerce Systems Success: An Attempt to

- Extend and Respecify the Delone and MaClean Model of IS Success. *Journal of Electronic Commerce Research*, 2(4), 131–141. https://doi.org/10.1.1.92.6900
- Monika, R., & Gaol, F. L. (2017). Measuring the Success of E-Cargo Implementation at One of Indonesian Airlines using DeLone and McLean Model. *IOP Conference Series: Materials Science and Engineering*, 215(1). https://doi.org/10.1088/1757-899X/215/1/012037
- Moore, G. C., & Benbasat, I. (1991). Development of an Instrument to Measure the Perceptions of Adopting an Information Technology Innovation. *Information Systems Research*, 2(3), 192–222. https://doi.org/10.1287/isre.2.3.192
- Morris, M. G., Venkatesh, V., & Ackerman, P. L. (2005). Gender and Age Differences in Employee Decisions About New Technology: An Extension to the Theory of Planned Behavior. *IEEE Transactions on Engineering Management*, 52(1), 69–84. https://doi.org/10.1109/TEM.2004.839967
- Mueller, D., & Strohmeier, S. (2011). Design Characteristics of Virtual Learning Environments: State of Research. *Computers and Education*, *57*(4), 2505–2516. https://doi.org/10.1016/j.compedu.2011.06.017
- Müller, D. (2012). Design Characteristics of Virtual Learning Environments: A Theoretical Integration and Empirical Test of Technology Acceptance and IS Success Research. Saarbrücken, Germany: Springer Gabler.
- Murray, N., & Beglar, D. (2009). *Inside Track: Writing Desertation and Theses*. Essex, England: Pearson Education Limited.
- Mursu, A., Soriyan, H. A., Olufokunbi, K., & Korpela, M. (2000). Information Systems Development in a Developing Country: Theoretical Analysis of Special Requirements in Nigeria and Africa. In *Proceedings of the 33rd Annual Hawaii International Conference on System Sciences*, 2000. https://doi.org/10.1109/HICSS.2000.926917
- Najmul Islam, A. K. M., & Islam, A. K. M. N. (2014). Sources of Satisfaction and Dissatisfaction with a Learning Management System in Post-Adoption Stage: A Critical Incident Technique Approach. *Computers in Human Behavior*, 30(2014), 249–261. https://doi.org/10.1016/j.chb.2013.09.010
- Narinasamy, I., & Mamat, W. H. W. (2013). Utilization of ICT by Moral Education Teachers. *Malaysian Online Journal of Educational Technology*, *1*(4), 44–53. Retrieved from http://www.mojet.net/
- Nasution, M. F. F. A., & Weistroffer, H. R. (2009). Documentation in Systems

- Development: A Significant Criterion for Project Success. In *Proceedings of the 42nd Annual Hawaii International Conference on System Sciences, HICSS* (pp. 1–9). https://doi.org/10.1109/HICSS.2009.167
- National Science Foundation. (2002). Evaluation and Types of Evaluation. *GPRA Performance Plan*. National Science Foundation. Retrieved from http://www.nsf.gov/pubs/2002/nsf02057/nsf02057 2.pdf
- Nelson, R. R., Todd, P. A., & Wixom, B. H. (2005). Antecedents of Information and System Quality: An Empirical Examination Within the Context of Data Warehousing. *Journal of Management Information Systems*, 21(4), 199–235. https://doi.org/10.1080/07421222.2005.11045823
- Netemeyer, R. G., Bearden, W. O., & Sharma, S. (2003). *Scaling Procedures: Issues and Applications*. Thousand Oaks: SAGE Publications.
- Nooryusrina, A. R. (2014). Measuring Teachers Readiness in Implementing VLE (Virtual Learning Environment) in Primary Classroom. (Master's Thesis). Universiti Malaysia Sarawak, Sarawak.
- Nor Azlah, M. J., & Fariza, K. (2014). Keberkesanan Kemahiran Komunikasi Di Kalangan Guru Dalam Penggunaan Persekitaran Pembelajaran Maya (Frog VLE). Pengajaran Sumber Dan Teknologi Maklumat: Impaknya Ke Atas Penyelidikan Dalam Pendidikan, 11, 63–69.
- Nor Fadzleen, S., & Halina, M. D. (2013). Knowledge Management Enhancement in Virtual Learning Environment (VLE) in Malaysian Schools. *International Conference on Virtual Learning Environment (ICVLE)*, 1–9.
- Nor Fadzleen, S., Halina, M. D., & Haliza, Z. (2013). Derivation for Design of Virtual Learning Environment (VLE) Framework for Malaysian Schools. In *International Conference on Research and Innovation in Information Systems, ICRIIS* (Vol. 3, pp. 570–575). https://doi.org/10.1109/ICRIIS.2013.6716772
- Norashikin, H., Mohd Jasmy, A. R., Norahsikin, H., & Mohd Jasmy, A. R. (2014). Kajian Rintis: Persepsi dan Sikap Terhadap Penerimaan Teknologi Sistem Pengurusan Sekolah (SPS) Dalam Kalangan Guru. In *International Conference on Postgraduate Research 2014 (ICPR 2014)* (Vol. 2014, p. 229). Kuala Lumpur.
- Norazilawati, A., Noraini, M. N., Nik Azmah, N. Y., & Rosnidar, M. (2013). Aplikasi Persekitaran Pengajaran Maya (Frog VLE) Dalam Kalangan Guru Sains. *Jurnal Pendidikan Sains Dan Matematik*, 3(2), 63–76.

- Norhaslinda, H., & Dahlan, T. (2013). Ketidakseimbangan Wilayah Dalam Pembangunan: Satu Perbandingan Pekali Variasi Spatial di Malaysia dan Sumatera Utara. *Jati*, *18*(December), 73–88.
- Norin Farizah, M. N. (2013). Pelaksanaan Sistem Maklumat Murid dan Aplikasi Pangkalan Data Murid Dalam Pengurusan Data Murid. https://doi.org/10.1007/s13398-014-0173-7.2
- Norshita, M. N., Halimah, B. Z., & Tengku Mohammad, T. S. (2010). Defining Information System Failure in Malaysia: Results from Delphi Technique. *Proceedings 2010 International Symposium on Information Technology System Development and Application and Knowledge Society, ITSim'10*, 3, 1616–1621. https://doi.org/10.1109/ITSIM.2010.5561642
- Oxford University Press@Online Resource Centers. (2016). Learn about Virtual Learning Environment/Course Management System Content. Retrieved August 19, 2016, from http://global.oup.com/uk/orc/learnvle/
- Oyovwe-tinuoye, G., & Adogbeji, B. O. (2013). Information Communication Technologies (ICT) as an Enhancing Tool in Quality Education for Transformation of Individual and the Nation. *International Journal of Academic Research in Bussines and Social Sciences*, 3(4), 21–33.
- Pallant, J. (2010). SPSS Survival Manual: A Step by Step Guide to Data Analysis Using SPSS Program (4th ed.). Berkshire, England: McGraw-Hill.
- Pancer, S. M., & Westhues, A. (1989). A Developmental Stage Approach to Program Planning and Evaluation. *Evaluation Review*, *13*(1), 56–77. https://doi.org/10.1177/0193841X8901300105
- Pangaro, L. N. (2005). A Primer of Evaluation: Definition and Important Distinctions in Evaluation. *Guidebook for Clerkship Directors*, 1–12.
- Paré, G., Sicotte, C., Jaana, M., & Girouard, D. (2008). Prioritizing Clinical Information System Project Risk Factors: A Delphi Study. *Proceedings of the 41st Annual Hawaii International Conference on System Sciences HICSS 2008*, 0, 1–10. https://doi.org/10.1109/HICSS.2008.354
- Park, S. Y. (2009). An Analysis of the Technology Acceptance Model in Understanding University Students' Behavioral Intention to Use E-Learning. *Educational Technology & Society*, *12*(3), 150–162. https://doi.org/10.1007/s00340-009-3513-0
- Patil, D. A., Dhere, A. M., & Pawar, C. B. (2009). ICT and Empowerment of Rural

- and Deprived Women in Asia. *Asia-Pasific Journal of Rural Development*, *XIX*(1), 1–22. https://doi.org/10.1007/s13398-014-0173-7.2
- Peeraer, J., & Van Petegem, P. (2011). ICT in Teacher Education in an Emerging Developing Country: Vietnam's Baseline Situation at the Start of "The Year of ICT." *Computers and Education*, *56*(4), 974–982. https://doi.org/10.1016/j.compedu.2010.11.015
- Pekkola, S., Kaarilahti, N., & Pohjola, P. (2006). Towards Formalised End-User Participation in Information Systems Development Process: Bridging the Gap Between Participatory Design and ISD Methodologies. *Information Systems*, 21–30. https://doi.org/10.1145/1147261.1147265
- Petter, S., DeLone, W. H., & McLean, E. R. (2008). Measuring Information Systems Success: Models, Dimensions, Measures, and Interrelationships. *European Journal of Information Systems*, 17(3), 236–263. https://doi.org/10.1057/ejis.2008.15
- Petter, S., DeLone, W. H., & McLean, E. R. (2013). Information Systems Success: The Quest for the Independent Variables. *Journal of Management Information Systems*, 29(4), 7–62. https://doi.org/10.2753/MIS0742-1222290401
- Piccoli, G., Ahmad, R., & Ives, B. (2001). Web-Based Virtual Learning Environments: A Research Framework and a Preliminary Assessment of Effectiveness in Basic IT Skills Training. *MIS Quarterly*, 25(4), 401–426.
- Pimentel, J. R. (1999). Design of Net-Learning Systems Based on Experiential Learning. *Journal of Asynchronous Learning Networks*, 3(2), 64–90.
- Pitt, L. F., Watson, R. T., & Kavan, C. B. (1995). Service Quality: A Measure of Information Systems Effectiveness. *MIS Quarterly*, 19(2), 173–187.
- Player-Koro, C. (2012). Factors Influencing Teachers' Use of ICT in Education. *Education Inquiry*, *3*(1), 93–108.
- Podsakoff, P. M., MacKenzie, S. B., & Podsakoff, N. P. (2012). Sources of Method Bias in Social Science Research and Recommendations on How to Control It. *Annual Review of Psychology*, 63(1), 539–569. https://doi.org/10.1146/annurev-psych-120710-100452
- Polit, D. F., Beck, C. T., & Owen, S. V. (2007). Focus on Research Methods: Is the CVI an Acceptable Indicator of Content Validity? Appraisal and Recommendations. *Research in Nursing & Health*, *30*, 459–467. https://doi.org/10.1002/nur

- Premkumar, G., Ramamurthy, K., & Nilakanta, S. (1994). Implementation of Electronic Data Interchange: An Innovation Diffusion Perspective. *Journal of Management Information Systems*, 11(2), 157–186. https://doi.org/10.1080/07421222.1994.11518044
- Rahman, S., Nordin, A. B., & Alias, N. (2013). Penggunaan ICT Merentas Kurikulum Standard Prasekolah Kebangsaan (KSPK): Tinjauan di Prasekolah Kementerian Pelajaran Malaysia. *Jurnal Kurikulum & Pengajaran Asia Pasifik*, *1*(4), 20–31.
- Rai, A., Lang, S., & Welker, R. (2002). Assessing the Validity of IS Success Models: An Empirical Test and Theoretical Analysis. *Information Systems Research*, 13(1), 50–69.
- Raman, K., & Yamat, H. (2014). Barriers Teachers Face in Integrating ICT During English Lessons: A Case Study. *The Malaysian Online Journal of Educational Technology*, 2(3), 11–19.
- Ramayah, T., Ahmad, N. H., & Hong, T. S. (2012). An Assessment of E-Training Effectiveness in Multinational Companies in Malaysia. *Educational Technology and Society*, *15*(2), 125–137.
- Ramayah, T., Ahmad, N. H., & Lo, M. C. (2010). The Role of Quality Factors in Intention to Continue Using an E-learning System in Malaysia. *Procedia Social and Behavioral Sciences*, 2(2), 5422–5426. https://doi.org/10.1016/j.sbspro.2010.03.885
- Rea, L. M., & Parker, R. A. (2014). *Designing and Conducting Survey Research: A Comprehensive Guide* (4th ed.). San Fracinsco: Jossey-Bass: A Wiley Brand.

Universiti Utara Malavsia

- Reyes, P., & Imber, M. (1992). Teachers' Perceptions of the Fairness of Their Workload and Their Commitment, Job Satisfaction, and Morale: Implications for Teacher Evaluation. *Journal of Personnel Evaluation in Education*, *5*(3), 291–302. https://doi.org/10.1007/BF00125243
- Robinson, B. (2008). Using Distance Education and ICT to Improve Access, Equity and Quality in Rural Teachers' professional Development in Western China. *International Review of Research in Open and Distance Learning*, 9(1), 1–17.
- Rodríguez, P., Nussbaum, M., & Dombrovskaia, L. (2012). ICT for Education: A Conceptual Framework for the Sustainable Adoption of Technology-Enhanced Learning Environments in Schools. *Technology, Pedagogy and Education*, 21(3), 291–315. https://doi.org/10.1080/1475939X.2012.720415

- Rogers, E. M. (1983). *Diffusion of Innovations* (3rd ed.). New York: The Free Press: A Division of MacMillan Publishing Co., Inc.
- Rolando, L. G. R., Salvador, D. F., & Luz, M. R. M. P. (2013). The Use of Internet Tools for Teaching and Learning by In-Service Biology Teachers: A Survey in Brazil. *Teaching and Teacher Education*, *34*(1), 46–55. https://doi.org/10.1016/j.tate.2013.03.007
- Romeo, G., Lloyd, M., & Downes, T. (2012). Teaching Teachers for the Future (TTF): Building the ICT in Education Capacity of the Next Generation of Teachers in Australia. *Australasian Journal of Educational Technology*, 28(6), 949–964.
- Roy, N. K. (2012). ICT–Enabled Rural Education in India. *International Journal of Information and Education Technology*, 2(5), 525–529. https://doi.org/10.7763/IJIET.2012.V2.196
- Rubagiza, J., Were, E., & Sutherland, R. (2011). Introducing ICT into Schools in Rwanda: Educational Challenges and Opportunities. *International Journal of Educational Development*, 31(1), 37–43. https://doi.org/10.1016/j.ijedudev.2010.06.004
- Sahin, I. (2006). Detailed Review of Rogers' Diffusion of Innovations Theory and Educational Technology-Related Studies Based on Rogers' Theory. *The Turkish Online Journal of Educational Technology*, 5(2), 14–23.
- Saiful Afzan, B., Lazim, A., Azwadi, A., & Hafiz, Y. (2014). Pemodelan Penerimaan Pelajar Terhadap Persekitaran Pembelajaran Maya (VLE). *Journal of Business and Social Development*, 2(2), 36–47.
- Salkind, N. J. (2010). *Encyclopedia of Research Design*. London: SAGE Publications.
- Sanchez, J. J. C., & Aleman, E. C. (2011). Teachers' Opinion Survey on the Use of ICT Tools to Support Attendance-Based Teaching. *Computers and Education*, 56(3), 911–915. https://doi.org/10.1016/j.compedu.2010.11.005
- Satyanarayana, J. (2006). *E-Government: The Science of the Possible*. New Delhi: Prentice-Hall of India.
- Scandura, T. A., & Williams, E. A. (2000). Research Methodology in Management: Current Practices, Trends, and Implications for Future Research. *The Academy of Management Journal*, 43(6), 1248–1264.

- Seddon, P. B. (1997). A Respecification and Extension of the DeLone and McLean Model of IS Success. *Information Systems Research*. https://doi.org/10.1287/isre.8.3.240
- Seddon, P. B., & Kiew, M.-Y. (1996). A Partial Test and Development of Delone and Mclean's Model of IS Success. *Australasian Journal of Information Systems*, 4(1), 90–109. https://doi.org/10.3127/ajis.v4i1.379
- Seddon, P. B., Staples, S., Patnayakuni, R., & Bowtell, M. (1999). Dimensions of Information Systems Success. *Communications of AIS*, 2(20). Retrieved from http://portal.acm.org/citation.cfm?id=374477
- Sekaran, U. (2003). *Research Methods for Business: A Skill Building Approach* (4th ed.). New York: Wiley.
- Sekaran, U., & Bougie, R. (2009). Research Methods for Business: A Skill Building Approach (5th ed.). West Sussex, England: Wiley.
- Sekaran, U., & Bougie, R. (2013). Research Methods for Business: A Skill-Building Approach (6th ed.). West Sussex, England: Wiley.
- Sektor Operasi Pendidikan. (2015). Garis Panduan Pelaksanaan Sistem Pengurusan Sekolah (SPS) 2015. Kementerian Pelajaran Malaysia.
- Selwood, I. (2005). Primary School Teachers' Use of ICT for Administration and Management. *Information Technology and Educational Management in the Knowledge Society*, 11–20.
- Selwood, I., & Pilkington, R. (2005). Teacher Workload: Using ICT to Release Time to Teach. *Educational Review*, *57*(2), 163–174. https://doi.org/10.1080/0013191042000308341
- Seth, M., Goyal, D. P., & Kiran, R. (2015). Development of a Model for Successful Implementation of Supply Chain Management Information System in Indian Automotive Industry. *Vision*, 19(3), 248–262. https://doi.org/10.1177/0972262915599465
- Seyal, A. H. (2013). A Preliminary Investigation of School Principals' Use of ICT: Evaluating Demographical Factors. *Jurnal Pendidikan Malaysia*, *37*(1), 25–36.
- Shafique, F. (2013). Architecture of a Nation-Wide Educational Information System Infrastructure: A Systematic Review. In 2013 Fourth International Conference on e-Learning "Best Practices in Management, Design and Development of e-Courses: Standards of Excellence and Creativity" (pp. 15–21). IEEE Computer

- Shafique, F., & Mahmood, K. (2015). Scanning the Information Infrastructure of Pakistan: A Step towards the Development of a National Educational Information System. *Library Review*, 61(7), 511–525.
- Shahaimi, S., & Fariza, K. (2015). Persekitaran Pembelajaran Maya Frog (VLE-FROG) di Sekolah-Sekolah di Malaysia: Pelaksanaan dan Cabaran. In *Prosiding Seminar Kebangsaan Pendidikan Negara Kali Ke-5* (pp. 28–38). AKEPT Negeri Sembilan.
- Shahri@Charil, H. M., Hayati, A. N., & Faizal, A. G. M. (2010). Analisis Pelan Induk Pembangunan Pendidikan (PIPP) 2006-2010 Digubal Berdasarkan Pembangunan Pendidikan Malaysia (2001-2010), Rancangan Malaysia Ke-9 (RMK9) dan Wawasan 2020: Isu dan Pelaksanaannya. *Jurnal Internasional*, 9, 60–73.
- Shannon, C. E., & Weaver, W. (1949). *The Mathematical Theory of Communication*. Illianos: University of Illianos Press.
- Shareef, M. A., Kumar, V., Kumar, U., & Dwivedi, Y. K. (2011). E-Government Adoption Model (GAM): Differing Service Maturity Levels. *Government Information Quarterly*, 28(1), 17–35. https://doi.org/10.1016/j.giq.2010.05.006
- Sharifah Nor, P., & Kamarul Azman, A. S. (2011). Tahap Kesediaan Penggunaan ICT dalam Pengajaran dan Kesannya Terhadap Hasil Kerja dan Tingkah Laku Murid Prasekolah. *Jurnal Pendidikan Malaysia*, *36*(1), 25–34.
- Sharifah, S., Suhaida, A. K., & Soaib, A. (2014). Workload of Technical Secondary School Teachers: Management and Administration's Perception. *Malaysian Online Journal Educational Management (MOJEM)*, 2(4), 38–49.
- Shaughnessy, J. J., Zechmeister, E. B., & Zechmeister, J. S. (2012). *Research Methods in Psychology* (9th ed.). New York: McGraw-Hill.
- Sheng, Y., & Sheng, Z. (2012). Is Coefficient Alpha Robust to Non-Normal Data? *Frontiers in Psychology*, *3*(FEB), 1–13. https://doi.org/10.3389/fpsyg.2012.00034
- Sheppard, B. H., Hartwick, J., & Warshaw, P. R. (1988). The Theory of Reasoned Action: A Meta-Analysis of Past Research with Recommendations for Modifications and Future Research. *Journal of Consumer Research*, *15*(3), 325–343.

- Skeff, K. M. (1988). Enhancing Teaching Effectiveness and Vitality in the Ambulatory Setting. *Journal of General Internal Medicine*, *3*, 26–33. https://doi.org/10.1007/BF02600249
- Slater, S. F. (1995). Issues in Conducting Marketing Strategy Research. *Journal of Strategic Marketing*, *3*(4), 257–270. https://doi.org/10.1080/09652549500000016
- Smith, M., & Bourke, S. (1992). Teacher Stress: Examining a Model Based on Context, Workload, and Satisfaction. *Teaching and Teacher Education*, 8(1), 31–46.
- Solar, M., Sabattin, J., & Parada, V. (2013). A Maturity Model for Assessing the Use of ICT in School Education. *Educational Technology & Society*, 16(1), 206–218.
- Sørum, H., Medaglia, R., Andersen, K. N., Scott, M., & DeLone, W. H. (2012). Perceptions of Information System Success in the Public Sector. *Transforming Government: People, Process and Policy*, 6(3), 239–257. https://doi.org/doi:10.1108/TG-08-2013-0026
- Suchman, E. A. (1990). The Social Experiment and the Future of Evaluative Research. *Evaluation Practice*, 11(3), 251–259. https://doi.org/10.1177/109821409001100314
- Suhr, D. D. (2006). Exploratory or Confirmatory Factor Analysis? *Statistics and Data Analysis*, 1–17. https://doi.org/10.1002/da.20406
- Sumak, B., Polancic, G., & Hericko, M. (2010). An Empirical Study Of Virtual Learning Environment Adoption Using UTAUT. In *Second International Conference on Mobile, Hybrid, and on-Line Learning* (pp. 17–22). IEEE Computer Society. https://doi.org/10.1109/eLmL.2010.11
- Sun, Z. (2013). User Involvement in System Development Process. In 2nd International Conference on Computer Science and Electronics Engineering (ICCSEE 2013) (pp. 410–413).
- Surif, J., Ibrahim, N. H., & Hassan, R. A. (2014). Tahap Amalan dan Pengintegrasian ICT Dalam Proses Pengajaran dan Pembelajaran Sains. *Sains Humanika*, 2(4), 13–18.
- Suruhanjaya Komunikasi & Multimedia. (2014). *Buku Maklumat Statistik*. Cyberjaya: Malaysian Communications and Multimedia Commission. Retrieved from

- http://www.skmm.gov.my/skmmgovmy/media/General/pdf/Q1_2014C-MPocketBM.pdf
- Szajna, B. (1996). Empirical Evaluation of the Revised Technology Acceptance Model. *Management Science*, 42(1), 85–92. https://doi.org/10.1287/mnsc.42.1.85
- Tabachnick, B. G., & Fidell, L. S. (2007). *Using Multivariate Statistics* (5th ed.). Boston: Pearson Education Limited.
- Tam, C., & Oliveira, T. (2017). Understanding Mobile Banking Individual Performance. *Internet Research*, 27(3), 538–562. https://doi.org/10.1108/IntR-05-2016-0117
- Tambunan, H. (2014). Factors Affecting Teachers' Competence in the Field of Information Technology. *International Education Studies*, 7(12), 70–75. https://doi.org/10.5539/ies.v7n12p70
- Tan, P. J. B. (2013). Applying the UTAUT to Understand Factors Affecting the Use of English E-Learning Websites in Taiwan. *SAGE Open*, *3*(4), 1–12. https://doi.org/10.1177/2158244013503837
- Tang, C. M. (2009). The Role of Information Systems on Organisational Effectiveness of Companies in Malaysia. ProQuest LLC. (Doctoral Desertation). Multimedia University Malaysia, Kuala Lumpur.
- Taylor, R. N. (1995). Age and Experience ad Determinants of Managerial Information Processing and Decision Performance. *The Academy of Management Journal*, 18(1), 74–81. https://doi.org/10.2307/255626
- Taylor, S., & Todd, P. (1995a). Assessing IT Usage: The Role of Prior Experience. MIS Quarterly, 19(4), 561. https://doi.org/10.2307/249633
- Taylor, S., & Todd, P. (1995b). Decomposition and Crossover Effects in the Theory of Planned Behavior: A Study of Consumer Adoption Intentions. *International Journal of Research in Marketing*, *12*(2), 137–155. https://doi.org/10.1016/0167-8116(94)00019-K
- Tehseen, S., Ramayah, T., & Sajilan, S. (2017). Testing and Controlling for Common Method Variance: A Review of Available Methods. *Journal of Management Sciences*, 4(2), 142–168. https://doi.org/10.20547/jms.2014.1704202
- Teo, T. S. H., Srivastava, S. C., & Jiang, L. (2009). Trust and Electronic Government

- Success: An Empirical Study. *Journal of Management Information Systems*, 25(3), 99–132. https://doi.org/10.2753/MIS0742-1222250303
- Tezci, E. (2011a). Factors that Influence Pre-Service Teachers' ICT Usage in Education. *European Journal of Teacher Education*, *34*(4), 483–499. https://doi.org/10.1080/02619768.2011.587116
- Tezci, E. (2011b). Turkish Primary School Teachers' Perceptions of School Culture Regarding ICT Integration. *Educational Technology Research and Development*, 59(3), 429–443. https://doi.org/10.1007/s11423-011-9205-6
- Thah, S. S. (2014). Leveraging Virtual Learning Environment to Scale Up Quality Teaching and Learning in Malaysia. *Asia-Pasific Collaborative Education Journal*, 10(1), 1–17.
- Thompson, R. L., Higgins, C. A., & Howell, J. M. (1994). Influence of Experience on Personal Computer Utilization: Testing a Conceptual Model. *Journal of Management Information Systems*, *11*(1), 167–187. https://doi.org/10.1080/07421222.1994.11518035
- Trkman, M., & Trkman, P. (2009). A Wiki as Intranet: A Critical Analysis Using the Delone and McLean Model. *Online Information Review*, *33*(6), 1087–1102. https://doi.org/http://dx.doi.org/10.1108/JEIM-07-2014-0077
- Trochim, W. M. K. (2006). Sampling Terminology. Retrieved October 20, 2016, from http://www.socialresearchmethods.net/kb/sampterm.php
- Tsai, W.-H., Lee, P.-L., Shen, Y.-S., & Lin, H.-L. (2012). A Comprehensive Study of the Relationship Between Enterprise Resource Planning Selection Criteria and Enterprise Resource Planning System Success. *Information & Management*, 49(1), 36–46. https://doi.org/10.1016/j.im.2011.09.007

Universiti Utara Malaysia

- Turban, E., Rainer, R. K., & Potter, R. E. (2003). Information Systems Development. In *Introduction to Information Technology* (2nd ed., pp. 459–488). Indiana: Wiley. Retrieved from http://www.wiley.com/college/turban/0471073806/sc/ch14.pdf
- Ummu Salma, M., & Fariza, K. (2014). Tahap Pengetahuan Guru Sekolah Rendah dalam Penggunaan VLE-Frog untuk Pengajaran & Pembelajaran. In *The 4th International Conference on Learner Diversity (ICELD 2014)* (pp. 780–788). Academia.
- Underwood, J., & Dillon, G. (2011). Chasing Dreams and Recognising Realities: Teachers' Responses to ICT. *Technology, Pedagogy and Education*, 20(3),

- Urbach, N., & Müller, B. (2012). The Updated DeLone and McLean Model of Information System Success. In Dwivedi et al. (Ed.), *Information Systems Theory: Explaining and Predicting Our Digital Society* (Vol. 1, pp. 1–18). Springer. https://doi.org/10.1007/978-1-4419-6108-2
- Uslu, O., & Bümen, N. T. (2012). Effects of the Professional Development Program on Turkish Teachers: Technology Integration Along With Attitude Towards ICT in Education. *Turkish Online Journal of Educational Technology*, 11(3), 115–127.
- Uzunboylu, H., Bicen, H., & Cavus, N. (2011). The Efficient Virtual Learning Environment: A Case Study of Web 2.0 Tools and Windows Live Spaces. *Computers and Education*, *56*(3), 720–726. https://doi.org/10.1016/j.compedu.2010.10.014
- Valaei, N., & Nikhashemi, S. R. R. (2017). Generation Y Consumers' Buying Behaviour in Fashion Apparel Industry: A Moderation Analysis. *Journal of Fashion Marketing and Management*, 21(4), 523–543. https://doi.org/10.1108/JFMM-01-2017-0002
- Vanderlinde, R., Aesaert, K., & Van Braak, J. (2014). Institutionalised ICT Use in Primary Education: A Multilevel Analysis. *Computers and Education*, 72, 1–10. https://doi.org/10.1016/j.compedu.2013.10.007
- Vanderlinde, R., Van Braak, J., & Dexter, S. (2012). ICT Policy Planning in a Context of Curriculum Reform: Disentanglement of ICT Policy Domains and Artifacts. *Computers and Education*, 58(4), 1339–1350. https://doi.org/10.1016/j.compedu.2011.12.007
- Vel, V., Park, I., & Liu, J. (2018). The Effect of Enterprise Crowdsourcing Systems on Employees' Innovative Behavior and Job Performance. In 51st Hawaii International Conference on System Sciences. Hawaii: HITCSS.
- Venkatesh, V. (2000). Determinants of Perceived Ease of Use: Integrating Control, Intrinsic Motivation, and Emotion into the Technology Acceptance Model. *Information Systems Research*, 11(4), 342–365.
- Venkatesh, V., & Morris, M. G. (2000). Why Don't Men Ever Stop to Ask for Directions? Gender, Social Influence, and Their Role in Technology Acceptance and Usage Behavior. *MIS Quarterly*, 24(1), 115–139.
- Venkatesh, V., Morris, M. G., Davis, G. B., & Davis, F. D. (2003). User Acceptance

- of Information Technology: Toward a Unified View. *MIS Quarterly*, 27(3), 425–478. https://doi.org/10.2307/30036540
- Venkatesh, V., Thong, J. Y. L., & Xu, X. (2012). Consumer Acceptance and Use of Information Technology: Extending the Unified Theory of Acceptance and Use of Technology. MIS Quarterly, 36(1), 157–178. https://doi.org/10.1111/j.1365-2729.2006.00163.x
- Vinluan, L. R. (2011). The Use of ICT in School Guidance: Attitudes and Practices of Guidance Counselors in Metro Manila, the Philippines. *International Journal for the Advancement of Counselling*, 33(1), 22–36. https://doi.org/10.1007/s10447-010-9110-4
- Visser, M., Van Biljon, J., & Herselman, M. (2013). Evaluation of Management Information Systems: A Study At a Further Education and Training College. *SA Journal of Information Management*, 15(1), 8. https://doi.org/10.4102/sajim.v15i1.531
- Voogt, J., Knezek, G., Cox, M., Knezek, D., & Ten Brummelhuis, A. (2013). Under Which Conditions does ICT Have a Positive Effect on Teaching and Learning? A Call to Action. *Journal of Computer Assisted Learning*, 29(1), 4–14. https://doi.org/10.1111/j.1365-2729.2011.00453.x
- Wallet, P., & Valdez, B. (2014). Information and Communication Technology (ICT) in Education in Asia: A Comparative Analysis of ICT Integration and E-readiness in Schools Across Asia. Montreal. https://doi.org/http://dx.doi.org/10.15220/978-92-9189-148-1-en
- Wang, Y. S. (2008). Assessing E-Commerce Systems Success: A Respecification and Validation of the DeLone and McLean Model of IS Success. *Information Systems Journal*, 18(5), 529–557. https://doi.org/10.1111/j.1365-2575.2007.00268.x
- Wang, Y. S., & Liao, Y. W. (2008). Assessing E-Government Systems Success: A Validation of the DeLone and McLean Model of Information Systems Success. *Government Information Quarterly*, 25(4), 717–733. https://doi.org/10.1016/j.giq.2007.06.002
- Wang, Y., Wang, H., & Shee, D. (2007). Measuring E-Learning Systems Success in an Organizational Context: Scale Development and Validation. *Computers in Human Behavior*, 23(4), 1792–1808. https://doi.org/10.1016/j.chb.2005.10.006
- Warne, L. (1998). Organizational Politics and Information Systems Development A Model of Conflict. *Proceedings of the Thirty-First Hawaii International*

- *Conference on System Sciences*, *6*, 482–491. https://doi.org/10.1109/HICSS.1998.654808
- Wastiau, P., Blamire, R., Kearney, C., Quittre, V., Gaer, E. Van De, & Monseur, C. (2013). The Use of ICT in Education: A Survey of Schools in Europe. *European Journal of Education*, 11–27.
- Wei, K.-M., Tang, Y.-T., Kao, Y.-C., Tseng, L.-C., & Wu, H.-H. (2017). Using an Updated Delone and McLean Model to Assess the Success of Implementing the Ward Cleaning Logistics System in a Medical Center. *Journal of Statistics and Management Systems*, 20(5), 965–976. https://doi.org/10.1080/09720510.2017.1338609
- Wikan, G., & Molster, T. (2011). Norwegian Secondary School Teachers and ICT. *European Journal of Teacher Education*, 34(2), 209–218. https://doi.org/10.1080/02619768.2010.543671
- Wirawani, K., & Rosnani, H. (2013). Pelan Pembangunan Pendidikan Malaysia 2013-2025: Unity Among Students. *Social Science Research Network*, *27*(1), 1–12. https://doi.org/10.1016/j.tate.2010.08.007
- Wixom, B. H., & Todd, P. A. (2005). A Theoretical Integration of User Satisfaction and Technology Acceptance. *Information Systems Research*, 16(1), 85–102. https://doi.org/10.1287/isre.1050.0042
- Wu, D., Hiltz, S. R., & Bieber, M. (2010). Acceptance of Educational Technology: Field Studies of Asynchronous Participatory Examinations. *Communication of the Association for Information Systems*, 26(21), 451–476.
- Wu, J. H., & Wang, Y. M. (2006). Measuring KMS Success: A Respecification of the DeLone and McLean's Model. *Information and Management*, 43(6), 728–739. https://doi.org/10.1016/j.im.2006.05.002
- Xchanging. (2014). Case Study Ministry of Education: 1Bestarinet. Kuala Lumpur. Retrieved from https://www.xchanging.com/sites/default/files/XCH_CaseStudy_1BestariNet_May2014 0.pdf
- Yang, H. (2012). ICT in English Schools: Transforming Education? *Technology, Pedagogy and Education*, 21(1), 101–118. https://doi.org/10.1080/1475939X.2012.659886
- Yanyan, T., & Cuifeng, H. (2010). Risks and Risk Management in the Development of Information System. In 2nd International Conference on Communication

- *Systems, Network and Applications* (pp. 345–349).
- Yengin, I., Karahoca, A., & Karahoca, D. (2011). E-learning Success Model for Instructors' Satisfactions in Perspective of Interaction and Usability Outcomes. *Procedia Computer Science*, 3, 1396–1403. https://doi.org/10.1016/j.procs.2011.01.021
- Yeo, K. T. (2002). Critical Failure Factors in Information System Projects. International Journal of Project Management, 20(3), 241–246. https://doi.org/10.1016/S0263-7863(01)00075-8
- Yuker, H. E. (1984). Faculty Workload: Research, Theory and Interpretation. Washington, D.C.
- Yusuf, M. O. O. (2005). Information and Communication Technology and Education: Analysing the Nigerian National Policy for Information Technology. *International Education Journal*, *6*(3), 316–321. Retrieved from http://eric.ed.gov/?id=EJ854985
- Zawiyah, M. Y., & Mariah, L. (2008). Pengurusan Sistem Maklumat Pendidikan: Implikasi Pengautomasian ke Atas Pengajaran dan Kebolehgunaan Data. *Akademika*, 74, 89–113. https://doi.org/10.1007/s13398-014-0173-7.2
- Zhao, L., Lu, Y., Zhang, L., & Chau, P. Y. K. (2012). Assessing the Effects of Service Quality and Justice on Customer Satisfaction and the Continuance Intention of Mobile Value-Added Services: An Empirical Test of a Multidimensional Model. *Decision Support Systems*, 52(3), 645–656. https://doi.org/10.1016/j.dss.2011.10.022
- Zhao, X., Lynch, J. G., & Chen, Q. (2010). Reconsidering Baron and Kenny: Myths and Truths about Mediation Analysis. *Journal of Consumer Research*, 37(2), 197–206. https://doi.org/10.1086/651257
- Zheng, Y., Zhao, K., & Stylianou, A. (2013). The Impacts of Information Quality and System Quality on Users' Continuance Intention in Information-Exchange Virtual Communities: An Empirical Investigation. *Decision Support Systems*, 56(1), 513–524. https://doi.org/10.1016/j.dss.2012.11.008
- Zhou, T. (2013). An Empirical Examination of Continuance Intention of Mobile Payment Services. *Decision Support Systems*, *54*(2), 1085–1091. https://doi.org/10.1016/j.dss.2012.10.034
- Zhu, D. S., Lee, R. Z. C., Kuo, M. J., & Lin, T. S. (2013). A Study on the Continuous Using Intention of Travelling Website. In 2013 IEEE/ACIS 12th

International Conference on Computer and Information Science, ICIS 2013 - Proceedings (pp. 255–261). IEEE Computer Society. https://doi.org/10.1109/ICIS.2013.6607851

Zikmund, W. G., Babin, B. J., Carr, J. C., & Griffin, M. (2010). *Business Research Methods*. Ohio, USA: Thomson South-Western Inc.

Zoubib, A. I. S. Al, & Jali, M. Z. (2014). An Integrated Success Adoption Model for Examining E-Learning among Adult Workers in Jordan. *Computer and Information Sciences (ICCOINS)*, 2014 International Conference.



APPENDICES

Appendix A

Ouestionnaire

T .11		
Tarikh :		
	No Soal Selidik	
Nama Sekolah ·		
Nama Sekolah :		



Pusat Pengajian Pengkomputeran UNIVERSITI UTARA MALAYSIA

Tajuk Kajian: Model Penilaian Pasca-Pelaksanaan untuk Mengukur Kejayaan Frog VLE di Kalangan Guru-Guru Malaysia.

Responden yang dihormati,

Saya adalah pelajar ijazah kedoktoran dari Pusat Pengajian Pengkomputeran, UUM. Soal selidik ini dibina untuk mengukur kejayaan Frog VLE di kalangan guru-guru Malaysia. Di Malaysia, Frog VLE boleh dicapai di semua sekolah dalam negara hasil daripada inisiatif 1BestariNet. Frog VLE adalah persekitaran pembelajaran maya yang direka untuk memudahkan dan menambah baik pengajaran dan pembelajaran, serta komunikasi dan pentadbiran. Saya amat berbesar hati sekiranya tuan/puan sudi memperuntukkan sedikit masa dan fikiran untuk menjawab soal selidik ini. Jawapan tuan/puan adalah sulit dan hanya akan digunakan untuk tujuan kajian sahaja. Jawapan yang diberikan tidak akan ada yang betul atau salah. Untuk makluman, dengan mengisi soal selidik ini, tuan/puan akan membantu untuk menambah baik pelaksanaan Frog VLE. Terima kasih atas kesudian tuan/puan untuk turut serta dalam kajian ini.

Yang Benar,

Hapini Bin Awang Universiti Utara Malaysia (UUM), 06010 Sintok, Kedah, Malaysia. 012-5891300, hapini_awang@ahsgs.uum.edu.my, hapiniawang@gmail.com

Soal selidik ini mengandungi empat bahagian (7 muka surat). **Bahagian A** mengandungi soalan berkaitan latar belakang anda. **Bahagian B** disediakan dalam dwi bahasa (Bahasa Melayu dan Inggeris), mengandungi pernyataan berkaitan Kualiti Maklumat, Kualiti Sistem, Kualiti Perkhidmatan, Keinginan untuk Guna, Penggunaan, Kepuasan Pengguna, Faedah Bersih Frog VLE dan Beban Kerja. **Bahagian C** mengandungi empat soalan tambahan berkaitan pelaksanaan Frog VLE. **Bahagian D** mengandungi dua soalan terbuka untuk mereka yang tidak pernah menggunakan Frog VLE.

Sebagai alternatif, anda juga boleh menjawab secara atas talian dengan mengimbas Kod QR di sebelah pada telefon bimbit, atau layari laman https://goo.gl/forms/JeEYTCbXsT7NQooy2



Rahagian	A:	Maklumat	Perihadi
Danagian	/ N.	Manumat	i ci ibaui

Kami ingin mendapatkan sedikit maklumat peribadi anda untuk lebih memahami pandangan anda berkaitan Frog VLE. Sila tandakan (\checkmark) pada bulatan yang berkaitan.

A1. Umur: Tah	un	
A2. Jantina: 1. Perempuan	O 2. Lelaki O	
A3. Kelayakan akademik tert 1. Diploma O 2. Sarja		ana O 4. PhD O
A4. Pengalaman mengajar: 1.≤1 Tahun O 4. 8-10 Tahun O	2. 2-4 Tahun O 5. 11-13 Tahun O	3. 5-7 Tahun O 4. ≥ 14 Tahun O
A5. Bilangan waktu mengaja 1.≤10 Waktu O 4. 21-25 Waktu O	2. 11-15 Waktu O	3. 16-20 Waktu O 6. ≥ 31 Waktu O
persedian mengajar, men 1. 3 Jam O 2. 4-6 J	anda, refleksi, penilaian da	gas akademik dalam seminggu? (contoh: in lain-lain)
(contoh: tugas pentadbira	nn, ko-kurikulum, penguru Jam O 3. 7-9	
A8. Berapa kali anda menggu 1. Langsung tidak mengg 4. 5-7 kali O	unakan Frog VLE dalam se gunakan O 2. Kira-kira 5. 8-10 kali	sekali O 3. 2-4 kali O
A9. ** Pengalaman menggun	akan Frog VLE:	
1. Tiada O	ke Bahagian D, tanpa perli	u menjawab Bahagian B & C.

Nota: Sekiranya jawapan anda adalah <u>'Tiada'</u>, Sila terus ke **Bahagian D. Jika anda memilih jawapan lain, sila ke **Bahagian B** & C.

 $2. \le 1$ Tahun **O** 3. 2 Tahun **O**

6. 5 Tahun **O**

5. 4 Tahun **O**

4. 3 Tahun O
7. ≥ 6 Tahun O

** Sila ke Bahagian B, dan seterusnya ke Bahagian C.

Bahagian	B:	Dimensi	Kejayaan	Frog	VL	Æ
----------	----	----------------	----------	------	----	---

Kami ingin mengetahui pandangan anda tentang faktor-faktor yang mempengaruhi Penggunaan, Kepuasan Pengguna dan Faedah Frog VLE di kalangan guru-guru Malaysia. Soalan di bahagian ini disediakan dalam dwi bahasa.

Sila bulatkan nombor yang sesuai berdasarkan skala di bawah:	- 7
Sangat Tidak Setuju	Sangat Setuju

1.0	1.0 – KUALITI MAKLUMAT (IQ) Tahap Persetujuan				1			
1.	Frog VLE memberikan maklumat sepertimana yang saya kehendaki. The Frog VLE provides information that is exactly what I need.	1	2	3	4	5	6	7
2.	Frog VLE memberikan maklumat yang berguna untuk pengajaran. The Frog VLE provides information that is relevant to teaching.	1	2	3	4	5	6	7
3.	Frog VLE memberikan maklumat yang mencukupi. The Frog VLE provides sufficient information.	1	2	3	4	5	6	7
4.	Frog VLE memberikan maklumat yang mudah difahami. The Frog VLE provides information that is easy to understand.	1	2	3	4	5	6	7
5.	Frog VLE menyediakan maklumat yang terkini. The Frog VLE provides up-to-date information.	1	2	3	4	5	6	7
6.	Melalui Frog VLE, saya memperolehi maklumat pada masa yang diperlukan. Through Frog VLE, I get the information I need in time.	1	2	3	4	5	6	7
7.	Maklumat yang disediakan oleh Frog VLE boleh dipercayai. <i>Information provided by Frog VLE is reliable.</i>	1	2	3	4	5	6	7

2.0	2.0 – KUALITI SISTEM (SyQ)		Ta	hap	Per	setuj	juan	
1.	Frog VLE sentiasa tersedia. The Frog VLE is always available.	1a	2	3	4	5	6	7
2.	Frog VLE adalah mesra pengguna. The Frog VLE is user-friendly.	1	2	3	4	5	6	7
3.	Frog VLE mempunyai ciri-ciri yang menarik bagi saya. The Frog VLE has attractive features that appeal to me.	1	2	3	4	5	6	7
4.	Frog VLE membolehkan saya menyelesaikan tugas dengan lebih cepat. The Frog VLE enables me to accomplish task quicker.	1	2	3	4	5	6	7
5.	Frog VLE mudah dilayari. The Frog VLE is easy to navigate.	1	2	3	4	5	6	7
6.	Frog VLE menyediakan capaian maklumat yang pantas. The Frog VLE provides high-speed information access.	1	2	3	4	5	6	7
7.	Frog VLE berfungsi dengan tepat pada kebanyakan masa. The Frog VLE functions accurately most of the time.	1	2	3	4	5	6	7

Sila bulatkan nombor yang sesuai berdasarkan skala di bawah:	7
Sangat Tidak Setuju	Sangat Setu ju

3.0	- KUALITI PERKHIDMATAN (SeQ)		Ta	hap	Per	setuj	juan	
1.	Meja bantuan Frog VLE memberi respon segera terhadap pertanyaan saya. The Frog VLE helpdesk is prompt in responding to my queries.	1	2	3	4	5	6	7
2.	Meja bantuan Frog VLE sentiasa tersedia sekiranya saya menghadapi masalah teknikal. The Frog VLE helpdesk is available in case I have a technical problem.	1	2	3	4	5	6	7
3.	Meja bantuan Frog VLE sudi membantu sekiranya saya memerlukan sokongan pada bila-bila masa. The Frog VLE helpdesk is willing to help whenever I need support.	1	2	3	4	5	6	7
4.	Meja bantuan Frog VLE memberikan perhatian individu kepada pengguna. The Frog VLE helpdesk gives users individual attention.	1	2	3	4	5	6	7
5.	Meja bantuan Frog VLE adalah sangat berpengetahuan. The Frog VLE helpdesk is highly knowledgeable.	1	2	3	4	5	6	7
6.	Meja bantuan Frog VLE memperuntukkan masa yang mencukupi untuk menyelesaikan permasalahan teknikal saya. The Frog VLE helpdesk dedicates enough time to resolve my specific technical concerns.	1	2	3	4	5	6	7
7.	Meja bantuan menunjukkan minat untuk menyelesaikan masalah teknikal berkaitan Frog VLE. The helpdesk shows a sincere interest in solving technical problems related to Frog VLE.	1	2	3	4	5	6	7
8.	Frog VLE mempunyai peralatan yang terkini. The Frog VLE has up-to-date equipment.	1	2	3	4	5	6	7
9.	Kemudahan fizikal Frog VLE kelihatan menarik. The Frog VLE's physical facilities are visually appealing.	1	2	3	4	5	6	7

^{**} Meja bantuan Frog VLE: Perkhidmatan berkaitan Frog VLE oleh pentadbir Frog sekolah, Guru Besar/Pengetua, PKG, Meja bantuan secara atas talian, Hotline dan sebagainya.

4.0	- KEINGINAN UNTUK GUNA (ITU)	Tahap Persetujuan		l				
1.	Saya berhasrat untuk terus menggunakan Frog VLE.	1	2	3	4	5	6	7
	I intend to continue using the Frog VLE.							
2.	Saya akan menggunakan Frog VLE secara kerap di masa	1	2	3	4	5	6	7
	hadapan.							
	I will regularly use the Frog VLE in the future.							
3.	Sekiranya saya mempunyai capaian kepada Frog VLE, saya	1	2	3	4	5	6	7
	berhasrat untuk menggunakannya.							
	Assuming that I have access to the Frog VLE, I intend to use it.							
4.	Saya berhasrat untuk menjadi pengguna tegar Frog VLE.	1	2	3	4	5	6	7
	I intend to be a heavy user of Frog VLE.							

Sila bulatkan nombor yang sesuai berdasarkan skala di bawah:	7
Sangat Tidak Setuju	Sangat Setu ju

5.0 – PENGGUNAAN (U)		Tal	nap l	Pers	etujı	ıan	
1. Saya kerap menggunakan Frog VLE.	1	2	3	4	5	6	7
I frequently use the Frog VLE.							
2. Saya menggunakan Frog VLE pada bila-bila masa yang sesuai.	1	2	3	4	5	6	7
I use the Frog VLE whenever appropriate.							
3. Saya menggunakan Frog VLE secara sukarela.	1	2	3	4	5	6	7
I use Frog VLE voluntarily.							
4. Saya menggunakan Frog VLE untuk mengajar.	1	2	3	4	5	6	7
I use Frog VLE for teaching.							
5. Saya menggunakan Frog VLE untuk memberikan ujian kepada	1	2	3	4	5	6	7
pelajar.							
I use Frog VLE to give tests to my students.							
6. Saya menggunakan Frog VLE untuk berkomunikasi dengan	1	2	3	4	5	6	7
pelajar.							
I use Frog VLE to communicate with students.							
7. Saya menggunakan Frog VLE untuk bekerjasama dengan guru	1	2	3	4	5	6	7
lain.							
I use Frog VLE to collaborate with other teachers.							
8. Saya menggunakan Frog VLE untuk mendapatkan maklumat	1	2	3	4	5	6	7
pendidikan.							
I use Frog VLE to retrieve educational information.							
9. Saya menggunakan Frog VLE untuk mendapatkan sumber	1	2	3	4	5	6	7
pengajaran.							
I use Frog VLE to retrieve teaching resources.							

6.0	– KEPUASAN PENGGUNA (US)		Tal	nap l	Pers	etuj	uan	
1.	Saya berasa puas hati menggunakan Frog VLE. <i>I feel contented using Frog VLE.</i>	1 a	2 a\	3 /S	4	5	6	7
2.	Saya berasa gembira menggunakan Frog VLE. I feel pleased using Frog VLE.	1	2	3	4	5	6	7
3.	Saya rasa Frog VLE adalah sangat membantu. I think the Frog VLE is very helpful.	1	2	3	4	5	6	7
4.	Saya rasa Frog VLE berjaya. I think the Frog VLE is successful.	1	2	3	4	5	6	7

Sila bulatkan nombor yang sesuai berdasarkan skala di bawah:	7
Sangat Tidak Setuju	Sangat Setu ju

7.0 – FAEDAH BERSIH (NB)		Tal	hap	Pers	etuj	uan	
1. Frog VLE menjimatkan masa.	1	2	3	4	5	6	7
The Frog VLE is time-saving.							
2. Frog VLE meningkatkan kebolehan mengajar saya.	1	2	3	4	5	6	7
The Frog VLE enhances my teaching skills.							
3. Frog VLE membantu meningkatkan prestasi kerja saya.		2	3	4	5	6	7
The Frog VLE helps me improve my job performance.							
4. Frog VLE memperkasakan saya.		2	3	4	5	6	7
The Frog VLE empowers me.							
5. Frog VLE menyumbang kepada kejayaan kerjaya saya.	1	2	3	4	5	6	7
The Frog VLE contributes to my career success.							

8.0	– BEBAN KERJA (WL)		Tal	nap	Pers	etuj	uan	
1.	Kadar kelajuan dalam tugas saya adalah terlalu pantas.	1	2	3	4	5	6	7
	The pace in my job is too fast.							
2.	Tugas saya adalah terlalu mendesak.	1	2	3	4	5	6	7
	My job is too demanding.							
3.	Tugas saya adalah sangat sibuk.	1	2	3	4	5	6	7
	My job is very hectic.							
4.	Saya mempunyai terlalu banyak kerja yang perlu dilakukan.	1	2	3	4	5	6	7
	I have too much work to do on the job.							
5.	Saya harus belajar strategi pengajaran yang baru untuk	1	2	3	4	5	6	7
	menggunakan Frog VLE.							
	I will have to learn new teaching strategies in order to use Frog							
	VLE.							
6.	Penggunaan Frog VLE akan meningkatkan beban kerja saya.	1	2	3	4	5	6	7
	The use of Frog VLE will increase my workload.							

Bahagian C: Soalan Tambahan

Kami ingin bertanya kepada anda tentang senario semasa pelaksanaan Frog VLE di sekolah-sekolah di Malaysia.

1.	Adakah and Ya O	a menerima sebaran Tidak O	ng jenis latihan berl	ntihan berkaitan Frog VLE? Jika YA, sila senaraikan.						
	a			c						
2.		apat jadual penggur Tidak O								
3.	Adakah piha Frog VLE? Ya O	ak pentadbir sekolah Tidak O	n anda menyediaka	n sebarang sokonga	an atau panduan berkaitan					
4.	Adakah piha kalangan gu Ya O	ru-guru?	Pengetua/Guru Bes	ar memantau pengg	gunaan Frog VLE di					
so	ALAN TAMA		A YANG MEMPUN VLE Bahagian D: Soala		AN MENGGUNAKAN FRO	G				
	E I			an Terbuka menggunakan Frog	VLE)	_				
	BU	a tidak menggunaka	•		ılaysia					
2.	Sila guna ru	ang ini untuk menul	lis sebarang komen	atau cadangan ber						
••••	•••••									
• • • •		•••••								

Masa dan kerjasama anda adalah sangat dihargai, Terima Kasih.

SOALAN TAMAT - BAGI MEREKA YANG TIDAK PERNAH MENGGUNAKAN FROG VLE

Appendix B

List of Selected Schools

	$oldsymbol{L}$	ist of Selec	tea Schoo	DIS		
No	School	Level	Location	State	Method	Respondent
1	SK Padang Mat Sirat	Primary	Rural	Kedah	Postage	10
2	SK Taman Ria	Primary	Rural	Kedah	Postage	10
3	SK Hj. Salleh Masri	Primary	Rural	Kedah	Postage	10
4	SK Temonyong	Primary	Rural	Kedah	Postage	10
5	SK Permatang Tiong	Primary	Rural	Kedah	Postage	10
6	SBP Integrasi Kubang Pasu	Secondary	Rural	Kedah	Postage	10
7	SMK Batu 17	Secondary	Rural	Kedah	Postage	10
8	SMK Ayer Puteh Dalam	Secondary	Rural	Kedah	Postage	10
9	SMKA Sik	Secondary	Rural	Kedah	Postage	10
10	SMK Syed Ibrahim	Secondary	Rural	Kedah	Postage	10
11	SK Taman Bersatu	Primary	Urban	Kedah	Postage	10
12	SK Taman Rakyat	Primary	Urban	Kedah	Postage	10
13	SK Gurun (Pusat)	Primary	Urban	Kedah	Postage	10
14	SK Laguna Merbok	Primary	Urban	Kedah	Postage	10
15	SMK Taman Jelutong	Secondary	Urban	Kedah	Postage	10
16	Maktab Mahmud Pokok Sena	Secondary	Urban	Kedah	Postage	10
17	SMA Nurul Islam Ayer Hitam	Secondary	Rural	Kedah	Postage	10
18	SMK Sungai Pasir Kecil	Secondary	Urban	Kedah	Postage	10
19	SMK Simpang Kuala	Secondary	Urban	Kedah	Postage	10
20	SK Alma Jaya	Primary	Rural	Penang	Postage	10
21	SK Rantau Panjang	Primary	Rural	Perak	Postage	10
22	SK Pangkalan TLDM II	Primary	Rural	Perak	Postage	10
23	SK Permatang Tok Mahat	Primary	Rural	Penang	Postage	10
24	SK Batu Maung	Primary	Rural	Penang	Postage	10
25	SJKT Ladang Padang Meiha	Primary	Rural	Kedah	Postage	10
26	SMA Darrusaadah	Secondary	Rural	Kedah	Postage	10
27	SK Seri Impian	Primary	Rural	Penang	Postage	10
28	SK Bandar Baru Perda	Primary	Rural	Penang	Postage	10
29	SK Batu Feringghi	Primary	Rural	Penang	Postage	10
30	SMK Mutiara Impian	Secondary	Rural	Penang	Postage	10
31	SMK Taman Widuri	Secondary	Rural	Penang	Postage	10
32	SMKA Al-Irshad	Secondary	Rural	Penang	Postage	10
33	SMK Bukit Mertajam	Secondary	Urban	Penang	Walk-In	10
34	SMK Pmtg Tok Labu	Secondary	Rural	Penang	Postage	10
35	SK Convent 1	Primary	Urban	Penang	Postage	10
36	SK Tanjong Tokong	Primary	Urban	Penang	Postage	10
37	SMK Abdullah Munshi	Secondary	Urban	Penang	Postage	10
38	SMK Hamid Khan	Secondary	Urban	Penang	Postage	10
39	SMK Bertam Indah	Secondary	Urban	Penang	Postage	10
40	SMK Kuala Perlis	Secondary	Urban	Perlis	Walk-In	10
41	SMK Derma	Secondary	Urban	Perlis	Walk-In	10
42	SMK Syed Alwi	Secondary	Rural	Perlis	Walk-In	10

43	SK Behor Empiang	Primary	Rural	Perlis	Postage	10
44	SK Guar Nangka	Primary	Rural	Perlis	Postage	10
45	SK Padang Keria	Primary	Rural	Perlis	Postage	10
46	SK Santan	Primary	Rural	Perlis	Postage	10
47	SMK Arau	Secondary	Rural	Perlis	Postage	10
48	SMK Syed Sirajuddin	Secondary	Rural	Perlis	Postage	10
49	SMK Padang Besar Utara	Secondary	Rural	Perlis	Postage	10
50	SK Dato Wan Ahmad	Primary	Urban	Perlis	Postage	10
51	SMK Sanglang	Secondary	Rural	Perlis	Postage	10
52	SMK Putra	Secondary	Urban	Perlis	Postage	10
	SM Sains Tuanku Syed	•	Cibali		1 Ostage	10
53	Putra	Secondary	Urban	Perlis	Postage	10
54	SK Padang Gajah	Primary	Rural	Perak	Postage	10
55	SK Batu Hampar	Primary	Rural	Perak	Postage	10
56	SK Jelutong	Primary	Rural	Perak	Postage	10
57	SK Tun Dr Ismail	Primary	Rural	Perak	Postage	10
58	SMK Raja Lope Nor Rashid	Secondary	Rural	Perak	Postage	10
59	SMK Bukit Jana	Secondary	Rural	Perak	Postage	10
60	SMK Tanjong Rambutan	Secondary	Rural	Perak	Postage	10
51	SK Labu Besar	Primary	Rural	Kedah	Walk-In	10
62	SK Bukit Selambau	Primary	Rural	Kedah	Walk-In	10
63	SK Convent Father Barre	Primary	Urban	Kedah	Walk-In	10
64	SMK Simpang Pulai	Secondary	Rural	Perak	Postage	10
65	SK Jelapang	Primary	Urban	Perak	Postage	10
66	SK Datin Khadijah	Primary	Urban	Perak	Postage	10
67	SMK Kg. Dato' Seri Kamaruddin	Secondary	Urban	Perak	Postage	10
60		Casandami	Dural	Darole	Dostago	10
68	SM Sains Tapah	Secondary	Rural	Perak	Postage	
59	SMK Kg. Dato' Ahmad Said	Secondary	Urban	Perak	Postage	10
70	SMK Bukit Merchu	Secondary	Urban	Perak	Postage	10
71	SMK St. Bernadette's Convent	Secondary	Urban	Perak	Postage	10
72	SK Sultan Abdul Aziz	Primary	Urban	Perak	Postage	10
73	SK (P) Treacher Methodist	Primary	Urban	Perak	Postage	_10
	SMK Panglima Bukit	versit	i Utai		laysi	a
74	Gantang	Secondary	Urban	Perak	Postage	10
75	SK Sungai Nibong	Primary	Urban	Penang	Postage	10
76	SMK Datuk Onn	Secondary	Urban	Penang	Postage	10
77	SJKC Chong San	Primary	Rural	Perak	Postage	10
	SMA Shamsul Maarif Al	•				
78	Wataniah	Secondary	Rural	Perak	Postage	10
79	SMK Syed Hassan	Secondary	Urban	Perlis	Postage	10
80	SK Seberang Ramai	Primary	Urban	Perlis	Postage	10
81	SK Seri Perlis	Primary	Urban	Perlis	Postage	10
82	SJKT Palanisamy Kumaran	Primary	Rural	Kedah	Postage	10
83	SMA (Arab) Annajah	Secondary	Rural	Kedah	Postage	10
84	SK Kampung Baharu	Primary	Rural	Perak	Postage	10
85	SK Bendang Kering	Primary	Rural	Perak	Postage	10
ΓΟΊ	ΓAL	Primary: 43 Secondary : 42	Rural: 51 Urban: 34	Perlis: 17 Kedah: 26 Penang : 18	Postage: 78 Walk- In: 7	850

Appendix C

Current EIS Implementation in Malaysia

System	Function(s)	User(s)	Category
Sistem Analisa Peperiksaan	Store, retrieve & analyze examination result.	Teachers, Parents	Education Management
Sekolah (SAPS)			
Sistem Pengurusan Pentaksiran	Manages data related to students assessment.	Teachers	Education Management
Berasaskan Sekolah (SPPBS)			
Sistem Pertukaran Guru	Manages teachers' transfer application.	Teachers	Education Management
(egTUKAR)			
Sistem Pengoperasian Data (e-	Manages teachers' service information (academic b.g., service	Teachers	Education Management
Operasi)	history, personal info, training info etc.)		
Sistem Pengurusan Latihan Guru	Manages information of teachers' training / workshop / courses	Teachers	Education Management
(eSPLG)	etc.		
Sistem Kenaikan Pangkat	Manages data related to teachers' promotion.	Teachers	Education Management
(ePANGKAT)			
Aplikasi Pangkalan Data Murid	Manages students' data	Teachers	Education Management
(APDM)		a. a. y o i a	
Sistem Pengurusan Literasi &	Manage LINUS data (e.g., screening test result and pupils' profile)	Teachers	Education Management
Numerasi (LINUS-NKRA)			
Smart School Qualification	Manages data of ICT implementation in schools (for smart school	Teachers,	Education Management
Standard (SSQS)	standard measurement).	Students	

Sistem Automasi Penarafan Pusat Sumber Bersepadu (IQ-PSS)	Manages Resource Center data for library rating.	Teachers	Education Management
Sistem Automasi Program NILAM Bersepadu (i-NILAM)	Manages data of students' reading program (NILAM)	Teachers	Education Management
Learning Management System (LMS)	Manages material for teaching & learning, including courseware.	Teachers, Students, Parents	Teaching & Learning
Sistem Pengurusan Sekolah (EMIS) / (SPS)	Integrates all the current EIS (single sign-on).	Teachers, Students	Education Management Teaching & Learning
Frog Virtual Learning	A web-based learning system that replicates real-world learning by	Teachers,	Education Management,
Environment (Frog VLE)	integrating virtual equivalents of conventional concepts of education.	Students, Parents	Teaching & Learning
eKEHADIRAN	Sub-module in APDM – for students' attendance management.	Teachers	Education Management
Sistem Pengurusan Aset Alih Kerajaan (SPA)	Manages assets in schools	Teachers	Education Management
Sistem e-Profil Kerjaya Murid (SePKM)	For counseling teachers	Teachers	Education Management
Sistem Salahlaku Disiplin Murid (SSDM)	Manages student's discipline record	Teachers	Education Management
Sistem Maklumat Prasekolah	Pre-school management system	Teachers	Education Management
Kebangsaan (SMPK)	Universiti Utara	Malavsia	_
Sistem Pengurusan Buku Teks (eSPBT)	Text book management system	Teachers	Education Management

Appendix D₁

Studies of ICT in Education (Malaysia)

Authors	Issue	Findings
(Ghavifekr et al.,	Identified the level of ICT integration in teaching and	Most of the teachers are general users who frequently used the ICT
2014)	learning activity in the classroom by primary school teachers.	facilities for doing their work in the staffroom rather than using them in their classroom for teaching and learning purposes.
(Narinasamy & Mamat, 2013)	Discussed the need for incorporating the use of ICT in teaching Moral Education.	Lack of ICT utilization by teachers in teaching Moral Education.
(Rahman et al., 2013)	The use of ICT throughout the implementation of standard based curriculum in the national preschools of Malaysia, focusing on the preschool teachers' attitude and practices, and the problems they faced in using ICT in the teaching and learning process.	Teachers in the national preschools were positive in their attitudes toward employing ICT in teaching and learning; however, they still lacked in terms of their practices.
(Sharifah Nor & Kamarul Azman, 2011)	The readiness of using ICT in teaching and its effects on the work and behavior of preschool children.	No significant difference in the pupils' work and behavior based on the teaching approach used by preschool teachers.
(Surif et al., 2014)	Science teacher's level of awareness and practice towards the importance of ICT integration in the process of teaching and learning.	Most teachers had a high level of awareness towards the importance of ICT integration in the process of teaching and learning Science. However, teacher's practice of ICT application in the process of teaching and learning Science was average.

Appendix D₂

Previous Studies of EIS in Malaysia

Author(s)	Type of EIS	Issue(s)	Finding(s)	Model(s)	Focus
(Norin Farizah, 2013)	Maklumat Murid (SMM) & Aplikasi Pangkalan Data	The implementation of SMM & APDM in student's data management.	Strong relationship APDM & SMM student data management Similar function.	TAM, Scientific Management Theory	Adoption (Acceptance / Usage)
(Mohd Faizal et al., 2014)	Murid (APDM) Education Management Information System (EMIS)	The EMIS is not being fully utilized. To evaluate the EMIS	Model of Successful Use of EMIS	Delone & McLean IS Success Model	Evaluation (Benefits to users)
(Norashikin et al., 2014) (Anuar & Mohd Nordin, 2015)	Sistem Pengurusan Sekolah (SPS) SPS	Pilot Study - to measure the acceptance of SPS The implementation of SPS needs an effective method.	The real study can be conducted. Kaizen routine in SPS implementation.	TAM -	Adoption (Acceptance / Usage) Implementation
(Norazilawati et al., 2013)	Frog VLE	To investigate the strengths and weaknesses of Frog VLE implementation in initial stage among Science teachers.	Teachers are familiar with the system. Frog VLE improves the quality of education. There several challenges and barriers in implementing Frog VLE.	ysia	Strategy Pedagogy
(Nor Azlah & Fariza, 2014)	Frog VLE	To investigate the role of communication skills in the implementation of Frog VLE in schools.	The implementation of Frog VLE is still weak. Communication skills among the teachers need to be improved in order to enhance the utilization of Frog VLE.	Communication Theory	Pedagogy
(Ummu Salma & Fariza, 2014)	Frog VLE	To investigate teachers' competency in Frog VLE for teaching and learning.	There is an improvement of Frog VLE competencies among teachers.	-	Pedagogy

(Kaur & Hussein, 2015)	Frog VLE	To observe the readiness of Frog VLE utilization as a teaching method among teachers in a secondary schools	The readiness level is low. The main constraint in Frog VLE implementation: Workload & Training Issues.	TRA, TAM & Theory of Reflective Model (Wallace, 1991)	Adoption (Acceptance / Usage)
(Campbell et al., 2015)	Frog VLE	Evaluation of the rubric & learning designs of the cloud-based (Frog VLE) content.	The rubric is reliable, with a few modifications needed, especially in navigation flow.	Technological Pedagogical and Content Knowledge (TPACK) framework	Pedagogy
(Mohd Rosli et al., 2015)	Frog VLE	To measure the acceptance of Frog VLE	Significant -Perceived usefulness, perceived ease of use, instructional design, convenience, technological factor and computer self-efficacy.	TAM	Adoption (Acceptance / Usage)
(Cheok & Wong, 2014)	Frog VLE	To identify factors of e- learning satisfaction among teachers (Frog VLE)	The new model of End User IS Satisfaction	TAM, D&M	Evaluation (Usage / User Satisfaction)
(Cheok & Wong, 2016)	Frog VLE	Teachers' experiences in using FROG VLE in their teaching and learning.	The challenges and limitations. The benefits and strength of the e-learning.	4	Pedagogy
(Saiful Afzan et al., 2014)	Frog VLE	To examine the student's acceptance toward Frog VLE	Model of student's acceptance toward VLE	UTAUT	Adoption (User Satisfaction)
(Hiong & Umbit, 2015)	Frog VLE	Factors that influence the use of Frog VLE among lecturers in the Teacher Education Institute.	VLE Attitude is the main factor that influenced the use.	TAM	Adoption (Acceptance / Usage)
(Shahaimi & Fariza, 2015)	Frog VLE	Implementation and the challenges.	Overview of the implementation and challenges.	-	Concept
(Thah, 2014)	Frog VLE	Success criteria for Frog VLE implementation	Functionality and usability of the VLE and the ability to facilitate collaborations are what a VLE should be.	Scriven (1967) evaluation paradigm	Evaluation (Pedagogical Tool, User-Friendly & Collaboration Tool)

$Appendix \ E_1$

Previous Studies of VLE in Malaysia

No	Author	Issue(s)	Finding(s)	Model(s)	Focus	Setting
1.	(Campbell et al., 2015)	Teachers' cloud- based resource development.	A rubric to evaluate the TPACK alignment of cloud-based learning designs.	Technological Pedagogical and Content Knowledge (TPACK)	Pedagogy	-
2.	(Cheok & Wong, 2016)	Teachers' experiences in using FROG VLE in their teaching and learning.	The challenges and limitations. The benefits and strength of the elearning.	- '	Pedagogy	Urban
3.	(Cheok & Wong, 2014)	Teachers' e-learning satisfaction.	Model of teachers' e-learning satisfaction.	TAM, D&M (1992)	Usage, User satisfaction	-
4.	(Hiong & Umbit, 2015)	Factors that influence the use of Frog VLE among lecturers in the Teacher Education Institute.	Attitude is the main factor that influenced the use.	TAM	Usage (adoption)	Urban
5.	(Kaur & Hussein, 2015)	Teachers' readiness to use Frog VLE.	Teacher's ICT literacy and training as the influential factors.	TRA, TAM, Theory of Reflective Model	Adoption	Urban
6.	(Mohd Rosli et al., 2015)	The acceptance of Frog VLE	Significant -Perceived usefulness, perceived ease of use, instructional design, convenience, technological factor and computer self-efficacy.	TAM	Adoption	Urban

7.	(Nor Azlah & Fariza, 2014)	Communication skills among teachers to attract student toward Frog VLE.	Low usage of Frog VLE.	Communication theory	Pedagogy	-
8.	(Norazilawati et al., 2013)	Frog VLE usage among science teachers	The Internet connection speed should be increased, reduce teacher's workload, and teacher's attitude toward VLE training.	-	Pedagogy	Urban
9.	(Saiful Afzan et al., 2014)	Student's acceptance of Frog VLE	Model of Frog VLE Students' Acceptance.	UTAUT	Adoption	Urban
10.	(Shahaimi & Fariza, 2015)	Implementation and the challenges.	Overview of the implementation and challenges.	-	Concept	-
11.	(Thah, 2014)	Success criteria for Frog VLE implementation	Functionality and usability of the VLE and the ability to facilitate collaborations are what a VLE should be.	Scriven (1967) evaluation paradigm	Evaluation	Rural & Urban
12.	(Ummu Salma & Fariza, 2014)	The level of Frog VLE literacy among teachers.	There is an improvement in terms of Frog VLE literacy among teachers.		Pedagogy	Urban
		EMDI BISE	Universiti Utara	Malaysia		

Appendix E₂

Example of Previous Studies that Applied DeLone & McLean IS Success Model

	Educational Information Systems (EIS)				
No	Authors	Scope / IS	Country		
1.	(Mohd Faizal et al., 2014)	Education Management Information System (EMIS)	Malaysia		
2.	(Eom, 2012)	E-learning management systems (LMS) in university	USA		
3.	(Dai et al., 2011)	Easy Teaching (ET) Web	Taiwan		
4.	(Eom et al., 2012)	E-learning management systems (LMS) in university	USA		
5.	(Cheok & Wong, 2014)	Frog VLE	Malaysia		
6.	(Cheng, 2014)	Digital library - university	Taiwan		
7.	(Lwoga, 2013)	Library 2.0 technologies - university	Tanzania		
	157	Other IS			
No	Authors	Scope / IS	Country		
1.	(Aggelidis & Chatzoglou, 2012)	Hospital Information System	East Macedonia and Thrace		
2.	(Hosnavi & Ramezan, 2010)	HRMIS in Iranian Oil Company	Iran		
3.	(Davarpanah & Mohamed, 2013)	Human Resource Information Systems (HRIS) success factors in a higher education context.	Malaysia		
4.	(Göğüş & Özer, 2014)	Accounting Software	Turkey		
5.	(Iskender & Ozkan, 2015)	E-government transformation success.	Turkey		
6.	(Jing et al., 2014)	G2C E-governance systems	China		
7.	(Khayun et al., 2012)	e-Excise (On-line tax payment system)	Thailand		
8.	(Visser, Van Biljon, & Herselman, 2013)	Further Education and Training (FET) IS	South Africa		
9.	(Al-Debei et al., 2013)	The role of web portals in improving job performance	Jordan		
10.	(Ainin et al., 2012)	PTPTN portal	Malaysia		

Appendix F₁

Summary of Studies Related to the Information Quality (IQ) of IS

Author(s)	Information System		Measurement(s)
Author(s)	Information System	Country	
(Bento & Costa, 2013)	ERP	Portugal	Content, Accuracy, Format, Relevance, Usability, Reliability &
			Information Integrity
(J. V. Chen et al., 2015)	Online Tax Filling System	Philippine	Completeness, Reliably, Relevance, Responsiveness & Timeliness
(Floropoulos, Spathis, Halvatzis, &	Taxation IS	Greece	Completeness, Accuracy, Reliability & Timeliness
Tsipouridou, 2010)			
(Iivari, 2005)	Mandatory IS	Finland	Completeness, Precision, Accuracy, Reliability, Currency & Format
(Nelson, Todd, & Wixom, 2005)	Data Warehousing	USA	Accuracy, Completeness and Currency & Format
(Rai et al., 2002)	Integrated Student IS (quasi-voluntary IS)	USA	Content, Accuracy & Format
(Seddon & Kiew, 1996)	Departmental Accounting System	USA	Timeliness, Accuracy, Relevance & Format
(Gorla, Somers, & Wong, 2010)	Accounting Information Systems	Hong Kong	Accuracy, Timeliness (response time), Completeness, Relevance &
			Consistency
(Zhou, 2013)	Mobile Payment Services	China	Relevance, Sufficiency, Accuracy & Timeliness
(Hazen et al., 2014)	Reverse Logistic IS	USA	Accuracy, Timeliness
(Eom et al., 2012)	E-learning	USA	Accuracy, Relevance, Sufficiency, Format & Timeliness
(Wixom & Todd, 2005)	Data Warehousing	USA	Currency, Accuracy, Completeness & Format
(Teo et al., 2009)	G2C E-Government	Singapore	Sufficiency, Timeliness, Accuracy, Relevance, Format & Reliability
(CW. D. Chen & Cheng, 2009)	Online Shopping	Taiwan	Currency, Accuracy & Relevance

Appendix F₂

Summary of Studies Related to the System Quality (SyQ) of IS

Author(s)	Information System	Country	Measurement(s)
(Alshibly, 2014)	E-HRM	Jordan	Performance Characteristics, Functionality & Usability
(Chatterjee, Chakraborty,	Mobile Work in Healthcare	USA	Extent of Data Processing, Extent of Information Access,
Sarker, Sarker, & Lau, 2009)			Communicability & Portability
(Floropoulos et al., 2010)	Taxation IS	Greece	Reliability, Validity, Flexibility and Understandability
(Iivari, 2005)	Mandatory IS	Finland	Flexibility, Integration, Response Time, Error Recovery, Convenience
			of Access & Language
(Nelson et al., 2005)	Data Warehousing	USA	Accessibility, Reliability, Response time, Flexibility & Integration
(Y. S. Wang & Liao, 2008)	G2C E-Government	Taiwan	User-Friendly & Ease of Use
(Wixom & Todd, 2005)	Data Warehousing	USA	Reliability, Flexibility, Integration, Accessibility & Timeliness
(Gorla et al., 2010)	General IS	Hong Kong	Flexibility & Sophistication
(Teo et al., 2009)	G2C E-Government	Singapore	Ease of Use & User-Friendly
(Goh, 2014)	E-Commence Website	Singapore	Availability, Usability, Reliability, Adaptability and Response Time
(Lee-Post, 2009)	e-learning (Online Course)	USA	Ease of Use, User-Friendly, Stability, Security, Timely & Responsive
(Eom, 2012)	LMS	USA	Availability, Usability & Accessibility
(CW. D. Chen & Cheng, 2009)	Online Shopping	Taiwan	Response time, Reliability, Flexibility & Usability
(J. V. Chen et al., 2015)	Online Tax Filling System	Philippine	Ease of Use, Usability & Accessibility
(Zhou, 2013)	Mobile Payment Services	China	Response Time & Ese of Use
(Lwoga, 2013)	Library 2.0	Africa	Usability, Availability & Reliability

Appendix F₃

Summary of Studies Related to the Service Quality (SeQ) of IS

Author(s)	Information System	Country	Measurement(s)
(Chatterjee et al., 2009)	Mobile Work in Healthcare	USA	Reliability & Support
(J. V. Chen et al., 2015)	Online Tax Filling System	Philippine	Reliability, Responsiveness, Assurance & Empathy
(Floropoulos et al., 2010)	Taxation IS	Greece	Improved Quality, Simplified and Standardized Process, Flexible Interaction,
			Improved Control, Improved Cooperation & Reduced Time
(Goh, 2014)	E-Commence Website	Singapore	Assurance, Responsiveness, Empathy & Support
(Lee-Post, 2009)	e-learning (Online Course)	USA	Prompt, Responsiveness, Fair, Assurance & Availability
(Teo et al., 2009)	G2C E-Government	Singapore	Reliability, Prompt, Responsiveness, Empathy, Meet the Users' Need & Timely
(Y. S. Wang & Liao, 2008)	G2C E-Government	Taiwan	Empathy, Security & Personalization
(Zhou, 2013)	Mobile Payment Services	China	Reliability, Responsiveness, Assurance & Personalization
(Yengin et al., 2011)	e-learning		Prompt, Responsive, Fair, Assurance & Available
(L. Zhao, Lu, Zhang, & Chau, 2012)	Mobile Value-Added Services	China	Interaction, Environment & Outcome
(El-kiki & Lawrence, 2006)	M-Government		Awareness, Accessibility, Availability, Reliability, Accuracy, Responsiveness,
		Universi	Courtesy & Helpful

Appendix F₄

Summary of Studies Related to the Intention to Use (ITU) of IS

	Summary of Studies	Kciated to the intention	100030 (110)	01 15
Author(s)	Information System	Model	Country	Measurement(s)
(Agarwal & Prasad, 1997)	World Wide Web	TAM, TRA, DOI	-	Intention for future use
(Al-Debei et al., 2013)	Web Portal	Updated D&M	Jordan	Intention for future use/re-use
(Khader, 2015)	M-Learning	TAM	Jordan	Intention for continuous use
(C. Kim, Mirusmonov, &	M-Payment	TAM	Korea	Intention for future use (for non-user) &
Lee, 2010)				Intention to continuously use.
(Klein, 2007)	Patient-Physician Portal	TAM	U.S.A	Behavioral intention
(Limayem & Cheung, 2008)	Internet-Based Learning	IS Continuous	-	Continuous intention
	Technologies (Blackboard)	Model/Expected		
	/2/	Confirmation Model		
(Bhattacherjee, 2001)	Online Banking	Expectation Confirmation		Continuous intention for usage
		Theory (ECT)		
(Lwoga, 2013)	Library 2.0	Updated D&M	Tanzania	Intention to re-use
(Mohammadi, 2015)	e-learning	Updated D&M, TAM	Iran	Intention for future use
(Ramayah et al., 2010)	e-learning	Updated D&M	Malaysia	Intention to continue use
(Teo et al., 2009)	E-Government	Updated D&M	Singapore	Intention to continue use
(Y. S. Wang, 2008)	E-Commerce	Updated D&M, TAM	Taiwan	Intention to re-use
(L. Zhao et al., 2012)	Mobile Value Added Services	Updated D&M	China	Continuance intention
(Zhou, 2013)	Mobile Payment Service	Updated D&M	China	Continuous intention
(Zhu et al., 2013)	Travelling Web-sites	Updated D&M, TAM	-	Continuous intention

Appendix F₅

Summary of Studies Related to the Use (U) of IS

Author(s)	Information System	Country	Measurement(s)
(Iskender & Ozkan, 2015)	E-Government IS	Turkey	Nature of Use, No of Site Visit & No of Transaction
(Yengin et al., 2011)	e-learning	-	PowerPoint slides, Audio, Script, Discussion board, Case studies, Practice problems, Excel tutorials, Assignments & Practice exam - (Nature of Use)
(Goh, 2014)	E-Commence Website	Singapore	Visit, Place Order, Payment, Feedback and Inquiries, Discussion & Advertising and Marketing
(Al-Debei et al., 2013)	Web Portal	Jordan	Voluntary of Use, Frequency of Use, Duration of Use, & Use to Perform Specific Task
(Baraka et al., 2013)	Call Center IS	Egypt	Nature of Usage (Inquiry, Orders, Technical Support, Financial Transaction and Other Services) & Amount of Use (User Retention Rate, New
(Chang et al. 2010)	Web-based Business-to-Consumer	USA	Customer, Customer Re-occurrence)
(Chong et al., 2010)		USA	Updating account information, Accessing information to solve problems, Information
	(B2C) E-Commerce		retrieval to solve problems & Completion of the transaction
(Eom, 2012)	Learning Management System (LMS)	USA	Frequency of Use, Dependency to the LMS
(Eom et al., 2012)	e-learning	USA	Frequency of Use, Dependency to the LMS
(Halonen et al., 2010)	Knowledge Transfer in VLE	Finland	Density, Timetable, Study Material, Exercise & Guideline to Accomplishing Degree

Appendix F₆

Summary of Studies Related to the User Satisfaction (US) of IS

Author(s)	Information System	Country	Measurement(s)
(Yengin et al., 2011)	e-learning	-	Overall Satisfaction, Enjoyable Experience, Overall Success &
			Recommend to Other Faculties
(Balasubramaniam,	Internet Banking	India	Efficiency, Recommend to Others, Correct Decision & Overall
Jagannathan, &			Satisfaction
Natarajan, 2014)			
(Alhendawi &	Web-Based IS	International	Internal Satisfaction & Overall Satisfaction
Baharudin, 2014)		Organization	
(Iskender & Ozkan,	E-Government Services	Turkey	Repeat Use, Repeat Visit
2015)			
(Manchanda &	DSS in Banking	Oman	Meet the Users' Need, Efficient, Effective & Overall Satisfaction
Mukherjee, 2014)			
(Zhou, 2013)	Mobile Payment Services	China	Overall Satisfaction, Contented (willing to use) & Enjoyment
(Lawrence, 2011)	Healthcare IS	USA	Efficiency, Effectiveness & Overall Satisfaction
(Goh, 2014)	E-Commence Website	Singapore	Repeat Visit, Repeat Order, Reduced Complains (Information, System,
		Universiti	and Services) & Overall Satisfaction

Appendix F7

Summary of Studies Related to the Net Benefits (NB) of IS

Author(s)	Information System	Country	Measurement(s)
(Al-Debei et al.,	Web Portal	Jordan	Job Performance (Productivity, Task Innovation, Customer Satisfaction &
2013)			Management Control)
(Baraka et al., 2013)	Call Center IS	Egypt	Growth in customer base, Increased sale, Market share, Global reach, Profit,
			Productivity & Return on investment
(Chong et al., 2010)	Web-based Business-to-Consumer	USA	Reduction of administrative costs, Reduction in time, Enhancement of service,
	(B2C) E-Commerce		Enhancement
			of customer relationship & Improved communication
(Halonen et al., 2010)	Knowledge Transfer in VLE	Finland	Positive Aspects (Benefits to studies, Benefits to accomplishing degrees) &
			Negative Aspects (Use of time, Self-guidance, Teachers' output)
(Iskender & Ozkan,	E-Government IS	Turkey	Cost savings in public institutions, Expanded ways to reach stakeholders,
2015)			Additional services provided to stakeholders, Reduced search costs for
			information & Time savings for stakeholders
(Yengin et al., 2011)	e-learning	/-	Positive aspects (Enhanced learning / Improved Productivity, Empowered /
			Personal Valuation, Time savings, Academic Success), Negative aspects (Lack
		Unive	of contact, Isolation, Quality concerns, Technology) & Dependence

Appendix F₈

Workload (WL) Measurement by the Previous Studies

	W OI KIUAU	i (WL) Mcasurci	ment by the 11evious Studies
Author(s)	Issue	Country	Measurement(s)
(Reyes & Imber, 1992)	Teachers' Workload	USA	Fairness of Overall Workload
(Kember & Leung, 2006)	Student's Workload	Hong Kong	Task Completion Without Stress & Reasonable Amount of Workload
(Sharifah et al., 2014)	Teachers' Workload -	Malaysia	Total Hours (Score for Test and Exam, School-Based Assessment,
	Technical Secondary		Management of Workshop, Student Information, Equipment and
	Schools		Machine, Teachers and Staff Information & Management of Workshop
			Store)
(Smith & Bourke, 1992)	Teachers' Workload	Australia	Administration, Teaching, Resources & Assessment
(Denton et al., 2002)	Homecare Workers -	Canada	Job Pace, Job Demand, Excessive Jobs, Multiple Task at the Same
	Healthcare		Time, Responding to Crisis, Work-related-problem to Home & Hectic
*(Sanchez & Aleman, 2011)	ICT Tools to Support	Spain	ICT as another workload
	Attendance-Based Teaching		
(Selwood, 2005)	Primary School Teachers'	England	ICT to reduce Workload
	Use of ICT for		
	Administration and	2/ 11-1	waldi Ilhawa Malawala
	Management	Unive	rsiti Utara Malaysia
(Boyle et al., 1995)	Dimensions of Teacher	Mediterranean	Responsibility & Volume of Works
	Stress	Islands of Malta	
		and Gozo	
(Selwood & Pilkington, 2005)	ICT to reduce Teachers'	England & Wales	-
	Workload		

Appendix F9

Previous IS Studies Related to Teacher's Workload

No	Author(s)	Approach	Country	Type of EIS	Empirical Evidence (Related to Workload)	Remarks
1	(Higgins, Beauchamp, & Miller, 2007)*	SLR	UK	Interactive Whiteboard	-N/A	WL is not the focus of the study.Might reduce teacher's workload.
2	(Selwood & Pilkington, 2005)*	Government Report - Survey	UK	ICT (for teaching)	ICT reduce teachers' workload	Did not focus on specific EIS.Descriptive analysis.Did not mention how Workload influence the use of ICT.
3	(Abuhmaid, 2011)**	Qualitative	Jordan	ICT (in general)	Workload hinders teachers from using ICT	- Result cannot be generalized.
4	(Cheok & Wong, 2016)**	Qualitative	Malaysia	Frog VLE	Workload hinders teachers from using ICT	- Result cannot be generalized.
5	(Hu et al., 2003)**	Survey	Hong Kong	MS PowerPoint	- N/A	WL is not the focus of the study.Workload hinders teachers from using ICTSuggestion based on literature review.

6	(Inan & Lowther, 2009)#	Survey	USA	Technology (in general)	-N/A	WL is not the focus of the study.Suggesting the future research should integrate WL into the framework.
7	(Johari & Siti Norazlina, 2010)**	Survey	Malaysia	ICT (in general)	-N/A	WL is not the focus of the study.Workload (time barrier) hinders teachers from using ICT.Discussed in conclusion.
8	(M. S. H. Khan et al., 2012)**	Traditional Review	Bangladesh	ICT (in general)	-N/A	WL is not the focus of the study.Discussion based on the LR.Workload hinders teachers from using ICT.
9	(Letsoalo et al., 2014)**	Survey	South Africa	NIECS - Examination IS	- Workload hinders officers from using the system.	Descriptive analysis.Did not map out WL in framework.
10	(Norazilawati et al., 2013)**	Qualitative	Malaysia	Frog VLE	- Workload hinders teachers from using the system.	- Result cannot be generalized.
11	(Rahman et al., 2013)**	Survey	Malaysia	ICT (in general)	- Workload (time barrier) hinders teachers from using the system.	Descriptive analysis.Only use 30 respondents.Did not map out WL in framework.
12	(Raman & Yamat, 2014)**	Qualitative	Malaysia	ICT (in general)	- Workload hinders teachers from using the system.	- Result cannot be generalized.
13	(Sanchez & Aleman, 2011)***	Survey	Spain	ICT (in general)	- ICT as extra workload for teachers.	Descriptive analysis.Did not map out WL in framework.
14	(Selwood, 2005)*	Survey	UK	ICT (for management)	- ICT reduce teachers' workload	Descriptive analysis.Did not map out WL in framework.Did not mention how Workload influence the use of ICT.

15	(Vinluan, 2011)*	Survey	Philippines	ICT (for management)	- ICT reduce teachers' workload	Descriptive analysis.Did not map out WL in framework.
16	(D. Wu et al., 2010)***	Survey	US & Austria	Asynchronous Participatory Examinations	- N/A	WL is not the focus of the study.Discussion in LR section.The system (could) bring extra workload for teachers.
17	(Zawiyah & Mariah, 2008)***	Survey	Malaysia	SMPP-KP (EMIS)	- The system as extra workload for teachers	Did not map out WL in framework.Old study - 10 years ago.Data collected in one district only.
18	(Condie & Munro, 2007)*	Traditional Review	UK TA	ICT (in general)	- ICT reduce teachers' workload	- Discussion based on the LR.
19	(Sharifah et al., 2014)***	Survey	Malaysia	EIS	- The system as extra workload for teachers	 WL is not the focus of the study. To investigate sources of teachers' workload. Descriptive analysis. Did not mention how Workload influence the use of ICT.

Note: * - ICT could reduce teachers' workload, ** - Workload hinders teachers from using ICT, *** - ICT as extra workload, # -suggestion for future research.

Appendix G

The Analysis of Instrument's Content Validity using Content Validity Index (CVI)

1. Information Quality

Items:

- 1a The Frog VLE provides information that is exactly what I need.
- 1b The Frog VLE provides information that is relevant to teaching.
- 1c The Frog VLE provides sufficient information.
- 1d The Frog VLE provides information that is easy to understand.
- 1e The information provided by Frog VLE is clearly presented on the screen.
- 1f Information provided by Frog VLE is in a useful format.
- 1g The Frog VLE provides up-to-date information.
- 1h Through Frog VLE, I get the information I need in time
- 1i -. Information provided by Frog VLE is reliable.
- 1j Overall, the Frog VLE provides me with high-quality information.

No	Item	Expert 1	Expert 2	Expert 3	Expert 4	Expert 5	Expert 6	Expert 7	Total Agreement	i-CVI	Action
1	1a	4	4	3	3	4	4	3	7	1.00	Retain
2	1b	4	3	3	4	4	4	3	7	1.00	Retain
3	1c	4	4	2	3	3	4	3	6	0.86	Retain
4	1d	4	4	4	4	4	4	3	7	1.00	Retain

5	1e	2	2	4	4	4	3	3	5	0.71	Delete
6	1f	4	2	2	4	4	3	4	5	0.71	Delete
7	1g	4	4	4	4	4	4	4	7	1.00	Retain
8	1h	4	4	1	4	4	4	3	6	0.86	Retain
9	1i	4	4	4	2	4	4	4	6	0.86	Retain
10	1j	4	4	2	4	1	4	1	4	0.57	Delete
									s-CVI/Ave	0.86	PASS

2. System Quality

- 2a The Frog VLE is always available.
- 2b The Frog VLE is user-friendly.
- 2c The Frog VLE has attractive features that appeal to users.
- 2d It is easy for me to share the content on Frog VLE.
- 2e It is easy for me to post comments on Frog VLE.
- 2f It is easy to find the information I need from the Frog VLE.
- 2g The Frog VLE provides interactive features between users and system. Universiti Utara Malaysia
- 2h The Frog VLE enables me to accomplish task quicker.
- 2i The Frog VLE provides a personalized information presentation.
- 2j The Frog VLE is easy to use.
- 2k The Frog VLE is easy to navigate.
- 21 The Frog VLE provides high-speed information access.
- 2m The Frog VLE enables me to get on to it quickly.
- 2n The Frog VLE quickly loads all the text and graphics.
- 20 The Frog VLE is accessed easily from inside the school.
- 2p The Frog VLE is accessed easily from outside the school.
- 2q The Frog VLE is available most of the time.
- 2r The Frog VLE functions accurately most of the time.
- 2s Overall, in terms of system quality, I would rate the Frog VLE highly.

No	Item	Expert 1	Expert 2	Expert 3	Expert 4	Expert 5	Expert 6	Expert 7	Total Agreement	i-CVI	Action
1	2a	4	4	4	4	4	4	3	7	1.00	Retain
2	2b	4	4	3	3	4	4	4	7	1.00	Retain
3	2c	4	4	3	3	4	4	4	7	1.00	Retain
4	2d	4	2	1	4	4	4	4	5	0.71	Delete
5	2e	4	2	1	4	4	4	4	5	0.71	Delete
6	2f	2	1	4	4	3	4	4	5	0.71	Delete
7	2g	4	4	2	4	4	4	2	5	0.71	Delete
8	2h	4	4	4	3	4	4	4	7	1.00	Retain
9	2i	4	2	9/1	3	4	4	3	5	0.71	Delete
10	2j	4	2	4	4	4	2	4	5	0.71	Delete
11	2k	4	4	4	4 5	4	4	4	7	1.00	Retain
12	21	4	4	4	4/=/	4	3	4	7	1.00	Retain
13	2m	4	2	4	2 /	4	4	3	5	0.71	Delete
14	2n	4	4	4	4	2 / 6	Prs4ti	Utara	Malaysia	0.71	Delete
15	2o	4	2	2 BUD	4	3	4	3	5	0.71	Delete
16	2p	4	2	2	4	4	4	1	4	0.57	Delete
17	2q	4	4	1	4	4	3	1	5	0.71	Delete
18	2r	4	4	4	3	4	4	3	7	1.00	Retain
19	2s	4	3	3	3	1	3	1	5	0.71	Delete
									s-CVI/Ave	0.81	PASS

3. Service Quality

Items:

- 3a The Frog VLE offers diversiform contact channels (FAQ, email, toll-free number, etc.)
- 3b The Frog VLE provides a proper level of on-line assistance.
- 3c The Frog VLE helpdesk is prompt in responding to my queries.
- 3d The Frog VLE helpdesk respond in a cooperative manner.
- 3e The Frog VLE helpdesk provide high availability for consultation.
- 3f The Frog VLE helpdesk is available in case I have a technical problem.
- 3g The Frog VLE helpdesk is willing to help whenever I need support.
- 3h The Frog VLE helpdesk gives users individual attention.
- 3i The Frog VLE helpdesk is highly knowledgeable.
- 3j The behavior of Frog VLE helpdesk instills confidence in me.
- 3k The Frog VLE is designed with teachers' best interests at heart.
- 31 The Frog VLE is designed to satisfy the needs of teachers.
- 3m Service provided by Frog VLE understands my needs.
- 3n The Frog VLE helpdesk dedicate enough time to resolve my specific technical concerns.
- 30 The helpdesk shows a sincere interest in solving technical problems related to Frog VLE.
- 3p The Frog VLE has up-to-date equipment.
- 3q The Frog VLE's physical facilities are visually appealing.
- 3r Overall, in terms of service quality, I would rate the Frog VLE highly.

No	Item	Expert 1	Expert 2	Expert 3	Expert 4	Expert 5	Expert 6	Expert 7	Total Agreement	i-CVI	Action
1	3a	4	2	1	3	4	4	3	5	0.71	Delete
2	3b	4	4	1	4	4	4	1	5	0.71	Delete
3	3c	4	4	4	4	4	4	3	7	1.00	Retain
4	3d	4	2	4	3	4	2	3	5	0.71	Delete
5	3e	3	4	2	3	2	4	4	5	0.71	Delete
6	3f	3	3	4	4	4	4	4	7	1.00	Retain
7	3g	4	4	2	3	4	4	3	6	0.86	Retain

8	3h	4	4	2	3	4	4	4	6	0.86	Retain
9	3i	4	4	4	4	4	4	4	7	1.00	Retain
10	3j	2	4	2	4	4	4	3	5	0.71	Delete
11	3k	4	2	3	4	4	4	1	5	0.71	Delete
12	31	2	3	2	3	4	4	3	5	0.71	Delete
13	3m	2	2	4	3	4	4	2	4	0.57	Delete
14	3n	4	4	2	3	4	4	3	6	0.86	Retain
15	3o	4	4	4	4	4	4	3	7	1.00	Retain
16	3p	3	4	4. TA	3	4	4	3	7	1.00	Retain
17	3q	4	4	2	3	3	4	3	6	0.86	Retain
18	3r	4	4	2	4	1	4	1	4	0.57	Delete
									s-CVI/Ave	0.81	PASS

4. Intention to Use

Items:

- 4a I intend to continue using the Frog VLE.
- 4b I will regularly use the Frog VLE in the future.
- 4c I will continue using the Frog VLE in the future.
 4d My intention is to continue using the Frog VLE rather than traditional classroom teaching.
- 4e Assuming that I have access to the Frog VLE, I intend to use it.
- 4f I intend to be a heavy user of Frog VLE.

No	Item	Expert 1	Expert 2	Expert 3	Expert 4	Expert 5	Expert 6	Expert 7	Total Agreement	i-CVI	Action
1	4a	4	4	2	3	4	4	4	6	0.86	Retain
2	4b	4	4	4	4	4	4	4	7	1.00	Retain
3	4c	4	2	1	4	1	4	4	4	0.57	Delete

Universiti Utara Malaysia

4	4d	4	4	1	3	4	2	2	4	0.57	Delete
5	4e	4	4	4	4	4	4	3	7	1.00	Retain
6	4f	4	4	2	4	4	4	4	6	0.86	Retain
									s-CVI/Ave	0.81	PASS

5. Use

Items:

5a - I frequently use the Frog VLE.

5b - I use the Frog VLE a lot.

5c - I use the Frog VLE whenever possible.

5d - I use the Frog VLE whenever appropriate.

5e - I depend upon the Frog VLE.

5f - I use Frog VLE voluntarily.

5g - I use Frog VLE for teaching.

5h - I use Frog VLE to conduct tests to my students.

5i - I use Frog VLE to communicate with students.

5j - I use Frog VLE for collaboration with other teachers.

5k - I use Frog VLE to retrieve educational information.

51 - I use Frog VLE to retrieve teaching resources.



Universiti Utara Malaysia

No	Item	Expert 1	Expert 2	Expert 3	Expert 4	Expert 5	Expert 6	Expert 7	Total Agreement	i-CVI	Action
1	5a	4	4	1	4	4	4	4	6	0.86	Retain
2	5b	4	2	1	4	4	4	3	5	0.71	Delete
3	5c	4	2	1	3	4	4	4	5	0.71	Delete
4	5d	4	4	1	3	4	4	4	6	0.86	Retain
5	5e	1	4	1	4	4	4	4	5	0.71	Delete
6	5f	4	4	4	2	4	4	4	6	0.86	Retain
7	5g	4	4	4	4	4	4	4	7	1.00	Retain

8	5h	4	4	4	4	4	4	4	7	1.00	Retain
9	5i	4	4	4	4	4	4	4	7	1.00	Retain
10	5j	4	4	4	4	4	4	4	7	1.00	Retain
11	5k	4	4	2	4	4	4	4	6	0.86	Retain
12	51	4	4	4	4	4	4	4	7	1.00	Retain
									s-CVI/Ave	0.88	PASS

6. User Satisfaction

- 6a Most of the teachers bring a positive attitude towards the Frog VLE function.
- 6b Most of the teachers bring a positive evaluation towards the Frog VLE function.
- 6c I feel contented with using Frog VLE.
- 6d I feel pleased with using Frog VLE.

- 6e I think the Frog VLE is very helpful.
 6f I think the Frog VLE is successful.
 6g Overall, I am satisfied with the Frog VLE.

No	Item	Expert 1	Expert 2	Expert 3	Expert 4	Expert 5	Expert 6	Expert 7	Total Agreement	i-CVI	Action
1	6a	1	4	BUD	4	4	4	3	5	0.71	Delete
2	6b	1	4	1	2	4	4	3	4	0.57	Delete
3	6c	4	4	4	3	4	4	4	7	1.00	Retain
4	6d	4	4	1	3	4	4	4	6	0.86	Retain
5	6e	4	4	4	4	4	4	4	7	1.00	Retain
6	6f	4	4	4	3	4	4	4	7	1.00	Retain
7	6g	4	4	1	4	1	4	2	4	0.57	Delete
									s-CVI/Ave	0.82	PASS

7. Net Benefits

Items:

8a - The Frog VLE is time-saving.

8b - The Frog VLE enhances my teaching skills.

8c - The Frog VLE helps me improve my job performance.

8d - The Frog VLE empowers me.

8e - The Frog VLE contributes to my career success.

8f - Overall, Frog VLE is more beneficial to use.

No	Item	Expert 1	Expert 2	Expert 3	Expert 4	Expert 5	Expert 6	Expert 7	Total Agreement	i-CVI	Action
1	8a	4	4	4	3	4	4	4	7	1.00	Retain
2	8b	4	4	4	4	4	4	4	7	1.00	Retain
3	8c	4	4	4	4	4	4	4	7	1.00	Retain
4	8d	4	4	4	3	4	4	4	7	1.00	Retain
5	8e	4	4	4	3	4	4	3	7	1.00	Retain
6	8f	4	4	P\1	3	1	3	1	4	0.57	Delete
						I I to I to		Lihava	s-CVI/Ave	0.93	PASS

8. Workload

Items:

7a - The pace in my job is too fast.

7b - My job is too demanding.

7c - My job is very hectic.

7d - I have too much work to do.

7e - I am expected to do too many different tasks at the same time.

7f - I will have to learn new teaching strategies in order to use Frog VLE.

7g - The use of Frog VLE will increase my workload.

7h - The use of Frog VLE requires extra effort from me.

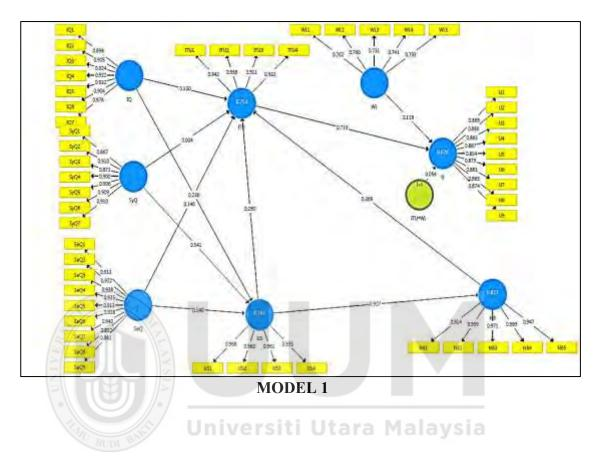
No	Item	Expert 1	Expert 2	Expert 3	Expert 4	Expert 5	Expert 6	Expert 7	Total Agreement	i-CVI	Action
1	7a	4	4	4	3	4	4	4	7	1.00	Retain
2	7b	4	4	4	3	4	4	4	7	1.00	Retain
3	7c	4	4	4	3	4	4	4	7	1.00	Retain
4	7d	4	4	4	1	4	4	4	6	0.86	Retain
5	7e	2	4	1	1	4	3	4	4	0.57	Delete
6	7f	4	3	3	2	4	4	4	6	0.86	Retain
7	7g	4	4	2	3	4	4	4	6	0.86	Retain
8	7h	4	4	4	2	4	4	2	5	0.71	Delete
									s-CVI/Ave	0.86	PASS

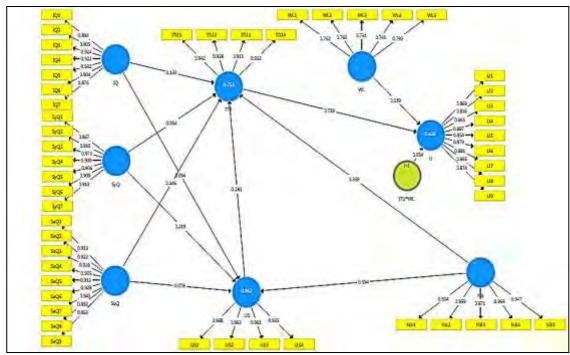
Universiti Utara Malaysia

Note:
* Cut Off Point for i-CVI = 0.78 (Lynn, 1986), Cut Off Point for s-CVI/Ave = 0.80 (Davis, 1992)

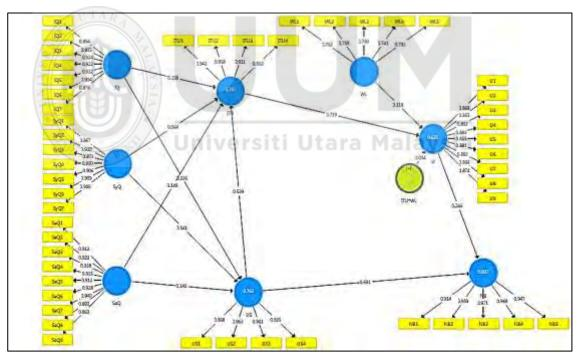
Appendix H

Comparison of Possible Models Retrieved from the Conceptual Model

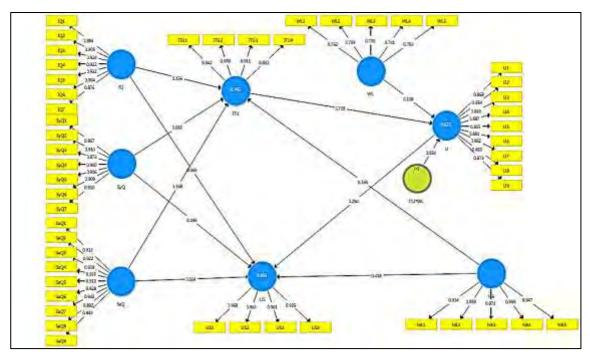




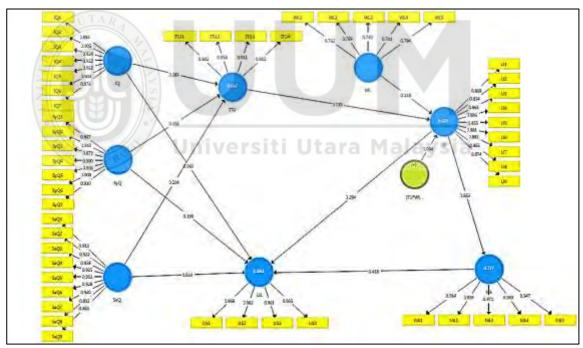
MODEL 2



MODEL 3



MODEL 4



MODEL 5

Appendix I₁

VLE Implementation Strategy for Malaysian Schools



Frog Virtual Learning Environment

Implementation Strategy for Malaysian Schools
(Appertaining to the VLE Success Model)

Universiti Utara Malaysia

By:

Hapini Awang, Zahurin Mat Aji & Wan Rozaini Sheik Osman © 2018 School of Computing, Universiti Utara Malaysia.

TABLE OF CONTENT

1.	CONTEXT	351
1.1	Background Information	351
1.2	VLE Success Model	351
1.3	Rationale	353
1.4	Frog VLE – Benefits to the Schools	353
1.5	Challenges to Change	354
2.	STRATEGIC PLAN	354
3.	IMPLEMENTATION	355
3.1	School Management – Vision and Sharing Awareness	356
3.2	VLE Facilities	356
3.3	Training and Support	356
3.4	School's VLE Policy	356
3.5	Teacher's Voice	357
4.	ROLES AND RESPONSIBILITIES	357
4.1	Overview of VLE Group Structure	357
4.2	Detailed Responsibility of Individuals	358
5.	MONITORING AND EVALUATING	359
5.1	Information Quality	
5.2	System Quality	360
5.3	Service Quality	360
5.4	Measuring Frog VLE Success among the Teachers	361
5.5	Reports and Documentations	363
6.	SUMMARY	365
7.	PRACTITIONER'S VALIDATION	366

1 CONTEXT

1.1 Background Information

Advances in technology together with changes in pedagogic methodologies have seen many educational institutions around the world invest in implementing virtual learning environments (VLE) to support the teaching and learning process. A VLE provides school communities with a unified platform for content delivery, communication, assessment, and course management. It also helps to improve students' skills through engaging them in online learning activities and communication. It is one of the largest digital learning platforms available to schools with over 10 million students and teachers using it around the world. In Malaysia, the Frog VLE is available to all 10,000 schools throughout the country through the 1BestariNet project. It is an award-winning, cloud-based virtual learning environment that has been designed by Frog Education to simplify and enhance teaching and learning, communication and administration. With experience in the market for nearly 15 years, the Frog VLE is not just used in Malaysia but is also being used worldwide in 23 countries, in over 12,000 schools, and more than 20 million users within a community of teachers and learners.

1.2 VLE Success Model

Despite the successful record of Frog VLE in other countries, the statistic of usage in Malaysia is still disappointing, which indicated that it is not on the right path of success. Therefore, we have conducted an empirical research to investigate the factors of VLE success among Malaysian teachers. As a result, we have successfully produced the VLE success Model. This model, which structurally map out the related significant factors, describes how the VLE continuous usage could be established, as shown in Figure 1.

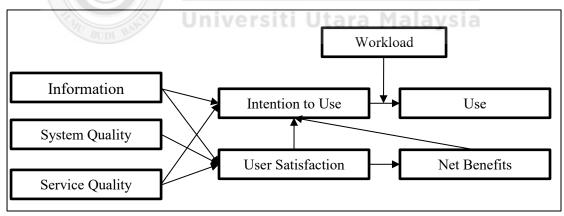


Figure 1. VLE Success Model

The VLE Success Model portrays the inter-relationship between technology and human aspects in securing the VLE success, which indicated by the continuous usage. The constructs of Information Quality, System Quality and Service Quality represent the technology aspects, whereas the Intention to Use, Use, User Satisfaction, Net Benefits and Workload serve as the human aspects. To interpret this model, we have operationalized the entire related constructs, as shown in Table 1.

Table 1
Operational Definition of VLE Success Constructs

Construct	Operational Definition	Desired Criteria
INFORMATION	The extent of output quality	Accurate, Relevant, Sufficient, Easy to
QUALITY	produced by Frog VLE.	understand, Current, Timely and
		Reliable.
SYSTEM	The extent of Frog VLE technical	Always available, Usable, User-Friendly,
QUALITY	performance.	Attractive, Accessible and Reliable.
SERVICE	The extent of services, supports	Responsive, Assurance, Empathy and
QUALITY	and encouraging environments	Tangible.
	provided by Frog VLE and	
	1BestariNet.	
INTENTION TO	The extent of intention for future	High intention.
USE	use.	
USE	The utilization of Frog VLE.	Frequent and Regular.
USER	The feeling of pleasure or	High satisfaction.
SATISFACTION	displeasure toward the Frog VLE.	
NET BENEFITS	The impacts or benefits of using	Saves time, improves productivity and
	Frog VLE.	improves personal value.
WORKLOAD	The amount of works and the	Frog VLE eases the teachers in dealing
	phase of job requirements in	with the workload.
	teachers' career.	

The VLE Success Model explains that the user satisfaction is caused by the good quality of information, system and service by Frog VLE. This feeling of satisfaction will trigger the development of intention to continue using the system, which further leads to the actual usage. In addition, the benefits of using Frog VLE should also cause the teachers to continue using Frog VLE. As for the workload, this model suggests that the heavier workload carries by teachers, the more they will be motivated to use Frog VLE.

Practically, this model suggests that; to ensure the VLE success, the quality of Frog VLE, in terms of produced information, the system itself and support services need to meet the teacher's expectation. Furthermore, the Frog VLE should be beneficial for teachers. Only when these criteria are met, then the Frog VLE could be a good solution in combating teachers' ever-increasing workload.

It has been identified from previous 'whole-school school system changes' e.g. a case study from The High School of Glasgow, UK, that without an efficient implementation strategy, many objectives and advantages of the VLE may remain unachieved. Therefore, it is vital to the success of an effective implementation, that a considered strategy should be put in place. As a guideline to fully utilize this model, we present the implementation strategy for Frog VLE implementation in Malaysian Schools. This document is intended to provide the VLE authorities and school's management with an overview of that strategy. Its intention is to ensure appropriate consideration is given to the deployment of the Frog VLE and should be seen as a working document which will continually evolve as matters are further evaluated.

1.3 Rationale

The addition of a Frog VLE within the school has the potential to bring a plethora of benefits, and these will be outlined below. However, it is also recognized that to implement such a large project, which is woven through the fabric of every aspect of school life, it will inevitably be met with some resistance. Therefore, why teachers resist change, and what steps we can do to minimize this, will also be examined in more detail before any implementation plan is formulated. The benefits of the Frog VLE will only be realized if teachers have been appropriately trained, understand those benefits and are encouraged to embrace its use.

In Malaysia, the teachers' resistance has been identified as the major issue, contributing the Frog VLE's overall statistic of low usage. In responding to this, we have started a study since 2015 to investigate the factors that influence the continuous usage of VLE. After almost three years of research, we have successfully produced the VLE Success Model, which mapped out the relationships between the factors. Therefore, in this paper, we outline the practical contributions of this model through the implementation strategy.

1.4 Frog VLE - Benefits to the Schools

A Frog VLE could make a significant contribution to many education areas by enhancing student learning and improving the student's school experience. Some of the main benefits it is capable of delivering include:

- a) An 'anytime, anywhere' ethos, which better meets the needs of school's community.
- b) Increasing range of options for teachers in terms of teaching, learning and assessment approaches, which in turn better support the diversity of student learning approaches.
- c) Facilitating online learning experiences, which encourage student-centered learning, flexibility and choice.
- d) Allowing teachers to provide instant and personalized feedback, as well as online self-assessment as a means to aid learning.
- e) Encouraging development of the independent, self-motivated learner as well as engaging students in collaborative, creative multimedia group projects.
- f) Creating online communities, which can provide a supportive environment for students through peer-to-peer interaction, peer review and assessment, group activities; which in turn help to build student's confidence in their own learning capabilities.
- g) Supporting learning through an increased provision of, and access to, study materials.
- h) Improving transparency and communication throughout the school community.
- i) Reducing the school's carbon footprint.
- j) Developing an integrated information system, providing enhanced user functionality and resulting in increased efficiency.
- k) Allowing students, parents, and teacher to track progress.
- l) Standardizing protocols resulting in a consistent, high-quality approach to learning materials.
- m) Giving a single access point for timetables / school and student information / calendars / e-mail / grade books, etc.

 Allowing teachers to use e-learning materials to support knowledge-based activities thus ensuring class contact time is more focused on active, student-centered learning exercises.

1.5 Challenges to Change

Before any plan can be devised it would be prudent to be aware of the inevitable resistance to change that will be encountered. This is due to the fact that most organizational changes are unsuccessful because of different forms of resistance. People are the most important asset in any organization, particularly schools, and their commitment and acceptance will be the main factor in determining effective implementation. Therefore, it is important to be aware of the reasons behind resistance so that these issues can be overcome. Teacher's resistance to VLE change includes the fear of:

- a) Perception that VLE is less beneficial to them.
- b) Feeling of unsatisfied with the quality of VLE.
- c) Less control in their change than they had before.
- d) Lowering the quality of their subject.
- e) Limited access to ICT.
- f) Their limited IT skills.
- g) Migrating to new pedagogical approach.
- h) Intellectual property rights and ownership of materials produced.
- i) Change in their teaching practices.
- j) Lack of official recognition for work with new technologies.
- k) Lack of time.
- 1) Doing more than their job remit.
- m) An increase in their workload.

Some of the key recommendations to minimize teacher's resistance include:

a) Prepare to make gradual changes and keep teachers informed along the way, so they feel part of the process and 'in the loop'.

Universiti Utara Malaysia

- b) Involve teachers in the design, development and understanding on the need for change.
- c) Discuss with teachers their new roles, which will ensure their involvement and commitment.
- d) Ensure adequate training at a variety of levels.
- e) Share good practices among colleagues.

In summary, resistance to change is behind the failure of most IT-based projects. Therefore, addressing and realizing the factors behind the resistance and building those into our strategy will increase significantly our chances of a successful Frog VLE implementation.

2 STRATEGIC PLANNING

Strategic planning provides inputs for strategic thinking, which guides the actual strategy formation. By referring to VLE Success Model, we propose the school's VLE strategic plan,

including a diagnosis of the goal, strategy and situational analysis. To facilitate, the following template for Frog VLE Strategic Plan could be helpful (Table 2).

Table 2
Example of Template for School's Strategic Plan

Example of Template for So	chool's Strategic Plan FROG VLE STRATE	GIC PLAN 2018
	SK Telanok, Camer	
	ABOUT	HS
PAST	Where we have been.	03
TODAY	Where we are now.	
VISION	Where we should go and v	why
MISSION		toward our vision, what makes us unique.
CORE VALUE	Guiding principles of our	
CORE VALUE	GOAL	•
OBSTACLES	What could prevent us fro	~
LONG-TERM GOAL	What we will do to realize	
SHORT-TERM GOAL	What will be done in every	
MEASUREMENT OF		used as an indicator of success. In this case, VLE
SUCCESS	Success Model suggested	
BUCCESS	STRATE	
RESOURCE	Infrastructure required to	_
ASSESSMENT	inmastructure required to i	earize vision.
FINANCING	Assess strategy financial r	eeds and avenues of income.
IMPLEMENTATION		e along implementation phases.
DISSEMINATION		unced/assigned, and to whom.
PROGRESS		ress, monitor success, and implement revisions.
ASSESSMENT PLAN	flow we will oversee prog	ress, moment success, and implement revisions.
ASSESSIVILIVI I LAIV	PREVIOUS YEAR'S	REFLECTION
WEAKNESS		is the weaknesses in last year's implementation.
STRENGTH		is the strengths in last year's implementation.
STRENGTH	SITUATIONAL ANA	
	Internal Fa	
Streng	gths (+)	Weaknesses (-)
Streng	5···· (· <i>)</i>	Treamiesses ()
	External Fa	actors
Opportu	ınities (+)	Threats (-)
	SWOT An	alvsis
The overall analysis	SWOI All	ur y uru
1 110 0 7 01 will wilding 515		

3 IMPLEMENTATION

From the VLE Success Model and our reading of literature available for successful change management within educational systems as well as identifying possible strategies to deal with resistance to change, it would appear that there are a number of steps that we have to integrate into the framework to ensure full utilization.

3.1 School Management - Vision and Sharing Awareness

To ensure that Frog VLE implementation run smooth;

- a) School management and VLE strategic group need to have a clear vision of what they hope to achieve and share this fully and regularly with teachers.
- b) The realization that nothing will happen without 'people' on board, i.e. teachers, students and parents.
- c) Gradually raise the awareness of the impending changes.

3.2 VLE Facilities

Without a doubt, the facilities and infrastructure are the principal concern of the teachers in adopting Frog VLE, especially in rural schools. Indeed, our investigation has unveiled that the facilities and infrastructure's limitation, which leads to VLE availability and accessibility have been the main reason that hinders the teachers from employing the Frog VLE in their educational routines. In light of this, the school management and VLE strategic group should take some pro-active actions, especially in terms of monitoring and maintenance, as will be described in the later sections.

3.3 Training and Support

The level of training and support available to academic teachers has been crucial to the success of such a project, a factor often underemphasized in change, and one that has previously undermined the success of many e-learning projects. Therefore;

- a) Ensure there is a program devised for on-going training and development.
- b) Train teachers by showing the examples of VLE teaching methods to help them embed it into their pedagogy.
- c) Ensure there is substantial development time given to teachers.

3.4 School's VLE Policy

The policy should;

- a) Ensure the pace of change is controlled so as not to overwhelm the teacher, e.g. phased implementation.
- b) Establish a robust yet flexible policy, with clearly defined protocols and processes.
- c) Set clearly defined goals and targets that everyone is aware of.
- d) Clear protocols identified for assessing supports, services, and VLE quality dimensions.

3.5 Teacher's Voice

Teachers are the most important group VLE users. Therefore, to establish the harmony and winwin situation of Frog VLE implementation, we should;

- a) Identify the teachers perceived strengths, weaknesses, opportunities and threats (SWOT analysis) of developing a VLE give them a voice.
- b) Give them opportunities to voice and challenge their beliefs about VLE.
- c) Identify teachers' needs and how the Frog VLE can be used to assist them.
- d) Evaluative feedback procedures lead to a realistic and effective approach to change management, as we will provide the guideline of teacher's perception assessment in the later section.

4 ROLES AND REPONSIBILITIES - DECISION-MAKING PROCESS

As part of this strategy, it is important to establish the necessary decision-making bodies that will help deliver the VLE implementation. It is significant also to establish clear remits for these groups and individuals.

4.1 Overview of VLE Group Structure

A. Members of Strategic Group

Role: Monitor individual initiatives, gauge overall development progress and make decisions with respect to maintaining a comprehensive cohesive look at the Frog VLE. Members: Headmaster / Principal, Administrative Assistant Principal, Frog Admin, ICT coordinator.

B. Members of VLE Working Party

Role: Learning and teaching aspects of the Frog VLE, i.e. methodology, pedagogy, resources and assessment.

Universiti Utara Malaysia

Members: Headmaster / Principal, Administrative Assistant Principal, Head of Unit / Head of Subject's Committee, Head of Digital Learning, Frog Administrator, District or School's Frog VLE Coach.

C. Frog VLE Coach

Role: Person responsible of creating resources and showcasing good practice.

Members: To be selected by Frog VLE Coach.

D. VLE Room (Computer Laboratory) Administrator

Role: Person responsible of the room, equipment, and facilities inside.

Members: To be selected.

E. VLE Gadgets Supervisor

Role: Person responsible of gadgets such as smartphones, tablets, dongles, etc., provided by MOE and 1BestariNet.

Members: To be selected.

F. Virtual Class Teachers

Role: Person responsible of creating their own class pages.

Members: All the class teachers

4.2 Detailed Responsibility of Individuals

As can be seen in Table 3, each of the members in Frog VLE group should be clarified of their role and job scope.

Table 3
Detailed Responsibility of Individuals

PERSON / GROUP	RESPONSIBILITY / ROLE
Principal / Headmaster	Overall responsibility for the whole school's VLE usage.
Technical Administrator	Overall responsibility for implementing software and technical
	maintenance.
	a) Controlling portal access.
	b) Linking to website.
	c) Email ownership, all students & teachers.
	d) Hardware requirements, maintenance & reports.
Curricular Resource	a) Manage development of resources within a particular curricular
Manager	area.
	b) Deploy resources into Frog VLE.
Head of Department / Head	Overall responsibility for their department's usage.
of Unit / Head of Subject's	a) Generating/identifying overview of curricular goals (with help
Committee	from VLE working party/curriculum working party).
	b) Quality assurance of teacher's planning (timetables, goals, etc.).
	c) Analyzing students' progress/data – future recommendations.
	d) Overall implementation of Frog VLE within the school.
	e) Development of file structure requirements.
	f) Ensuring new teacher are suitably trained in using Frog VLE.
	g) Collating data for future improvement.
	h) Responsibility for the development of resources in their
	department.
Classroom Teachers	Overall responsibility for their class page:
	a) Homework assignments.
	b) Information.
	c) Images / pictures.
	d) Managing goals / tracking students' progress.
	e) Creating their weekly educational timetable.
	f) Extra-curricular page.
	g) Termly goals / topics.
	h) Termly newsletter / information.
Head of Digital Learning /	Responsible for:
Frog Administrator	a) Creating & implementing the strategy.
	b) Develop protocols and management of administrative tasks.
	c) Generate/delete rooms and members.

- d) Evaluate usage data.
- e) Provide strategic operational direction.
- f) Creating users and room allocation.
- g) Continual teacher training.
- h) General housekeeping
- i) Development of assessment/reporting systems.
- j) Reviewing strategy / next steps.

5 MONITORING AND EVALUATION

Monitoring and evaluation of Frog VLE success should be devised by the 'VLE Strategic Group' and reviewed regularly. Quarterly or monthly meetings of this group will monitor and evaluate the delivery of effective teaching and learning through the Frog VLE. It is anticipated that activities related to 'good practice' will encourage the identification, dissemination and adoption of innovations and techniques beyond those specified in this version of the Frog VLE Strategy.

In this guideline, we suggest that the monitoring of Frog VLE implementation should be done based on the two perspectives in our VLE Success Model, which are technology and human. The following sections will explain in detail of each dimension that we should put into consideration.

5.1 Information Quality

As illustrated in our VLE Success Model, the information quality is one of the important technological aspects that will ensure the teacher's satisfaction and the sustainable usage of Frog VLE. To ensure that the information provided by Frog VLE truly meets the teacher's requirement, consistent monitoring and evaluation need to be done by the Frog Administrator. We suggest the following form for evaluating the information quality of Frog VLE (Table 4). This form should be filled monthly to reflect their VLE experience in the whole month. As we know, the education demand and syllabus rapidly change, and thus, the information quality should also congruently changes. This is just for a guideline, you may adjust the form accordingly. Upon the collective reflections by the teachers, Frog Administrator should produce the overall report to be included in the monthly documentation.

Table 4

Example of Information Quality Assessment Form

		INFORMATION QUA	LITY	ASSE	CSMENT
Name:	Sarip D	oll			Date:12/03/2017
Subject Teac	hes: _P	Pemulihan Khas (Bahasa Melay	u)		Class: _2 Harapan
Criteria	No	Metric	Yes	No	Remark
Accuracy	1	As required			The content of e-syllabus contains the wrong format for the remedial class.
Relevance	2	Relevant to teaching and learning activity			
Sufficiency	3	Sufficient			
Format	4	Easy			
Currency	5	Up to date			
Timeliness	6	In time			
Reliability	7	Reliable			Information in Frog Bulletin mentioned the wrong date for School's Sports Carnival.

Apart from this, Frog Administrator and Virtual Class teachers in school should also periodically update the related information under his/her authority such as on the notice board. This will ensure the currency of the information, and the teachers and students will get the full advantage of it.

5.2 System Quality

For monthly assessment of system quality, we suggest the following form to be filled by school's Frog Administrator (Table 5).

Table 5
Example of System Quality Assessment Form

(10)	BUDI BA	SYSTEM QUA	ALITY AS	SESS	MENT
Month:	January	Year:	_2018		
Criteria	No	Metric	Yes	No	Remark
Availability	1	Always available			VDI server offline on 12, 17 Jan.
Usability	2	Usable			
	3	User-Friendly			
	4	Attractive			
Accessibility	5	High-speed access			Speed below average on 3, 6 Jan.
Reliability	6	Function accurately			

5.3 Service Quality

As suggested by our VLE Success Model, the service quality is one of the most important elements in ensuring the teacher's VLE continuous usage. Therefore, we recommend the monthly assessment based on the following form (Table 6):

Table 6
Example of Service Quality Assessment Form

	S	SERV	ICE QUALITY ASSESS	MENT		
Month:	_January	Y	ear:2018			
Source	Criteria	No	Metric	Yes	No	Remark
Helpdesk	Responsiveness	1	Prompt			
&		2	Always available			
Technical	Assurance	3	Willing to help			
Supports		4	Highly knowledgeable			
	Empathy	5	Sincere			
		6	Friendly			12 Jan - technician come to the school with an arrogant face, to fix the server break down.
Physical Facilities	Tangibility	7	Up-to-date equipment			

5.4 Measuring Frog VLE Success among Teachers

As we all know, teachers are the most important group of Frog VLE users. We cannot simply expect that the students use, while the teachers resist the system. Therefore, we should conceive the teachers as the determinant group of Frog VLE success. To ensure that the Frog VLE implementation truly meets the teachers' expectation, we suggest that the evaluation of their perceptions to be conducted for every semi-yearly. Based on our VLE Success Model, we propose that it can be done using the following instrument (see Table 7). This instrument has gone through strict validity and reliability tests and was proved to be robust for Frog VLE evaluation.

Table 7
Instrument to Measure Teacher's Perception of Frog VLE

The Frog VLE helpdesk is prompt in responding to my queries.

Extremely Disagree	Extremely Agree							
				•				
2.0 – SYSTEM QUALITY	1)egr	ee c	of A	gree	eme	nt	
1. The Frog VLE is always available.	1	2	3	4	5	6	7	
2. The Frog VLE is user-friendly.	1	2	3	4	5	6	7	
3. The Frog VLE has attractive features that appeal to me.	1	2	3	4	5	6	7	
4. The Frog VLE enables me to accomplish task quicker.	1	2	3	4	5	6	7	
5. The Frog VLE is easy to navigate.	1	2	3	4	5	6	7	
6. The Frog VLE provides high-speed information access.	1	2	3	4	5	6	7	
7. The Frog VLE functions accurately most of the time.	1	2	3	4	5	6	7	
	,							
3.0 - SERVICE QUALITY	Degree of Agreement							

2 3

5 6

6.	The Frog VLE helpdesk dedicates enough time to resolve my specific technical concerns.	1	2	3	4	5	6	7
7.	The helpdesk shows a sincere interest in solving technical problems related to Frog VLE.	1	2	3	4	5	6	7
8.	The Frog VLE has up-to-date equipment.	1	2	3	4	5	6	7
9.	The Frog VLE's physical facilities are visually appealing.	1	2	3	4	5	6	7

4.0 – INTENTION TO RE-USE	Ι	Degree of Agreement					nt
1. I intend to continue using the Frog VLE.	1	2	3	4	5	6	7
2. I will regularly use the Frog VLE in the future.	1	2	3	4	5	6	7
3. Assuming that I have access to the Frog VLE, I intend to use it.	1	2	3	4	5	6	7
4. I intend to be a heavy user of Frog VLE.	1	2	3	4	5	6	7

5.0 - TEACHER'S SATISFACTION	Degree of Agreement							
1. I feel contented using Frog VLE.	1	2	3	4	5	6	7	
2. I feel pleased using Frog VLE.	1	2	3	4	5	6	7	
3. I think the Frog VLE is very helpful.	1	2	3	4	5	6	7	
4. I think the Frog VLE is successful.	1	2	3	4	5	6	7	

5.0 – NATURE OF USAGE	Degree of Agreement					ıt	
10. I use Frog VLE voluntarily.	1	2	3	4	5	6	7
11. I use Frog VLE for teaching.	1	2	3	4	5	6	7
12. I use Frog VLE to give tests to my students.	1	2	3	4	5	6	7
13. I use Frog VLE to communicate with students.	1	2	3	4	5	6	7
14. I use Frog VLE to collaborate with other teachers.	 1	2	3	4	5	6	7
15. I use Frog VLE to retrieve educational information.	1	2	3	4	5	6	7
16. I use Frog VLE to retrieve teaching resources.	1	2	3	4	5	6	7

6.0 – VLE BENEFITS	Degree of Agreemen							
1. The Frog VLE is time-saving.	1	2	3	4	5	6	7	
2. The Frog VLE enhances my teaching skills.	1	2	3	4	5	6	7	
3. The Frog VLE helps me improve my job performance.	1	2	3	4	5	6	7	
4. The Frog VLE empowers me.	1	2	3	4	5	6	7	
5. The Frog VLE contributes to my career success.	1	2	3	4	5	6	7	

To determine the level of each VLE success dimension, the average of score needs to be calculated, as we provide the example in the next paragraph. As an indicator, the following range can be used (if you use 7-point scale).

1.0 - 3.0: Low

3.1 − *5.0*: *Moderate*

5.1 − *7.0*: *High*

For example, based on the following rating, the average of this teacher A's intention to continue using Frog VLE is;

$$\frac{1+2+3+2}{4} = 2$$

So, the average score of 2 means that the Teacher A has low intention to continue using the Frog VLE. Same goes to Teacher B, which gave the average score of 3.75

(moderate). Therefore, to calculate the mean score of all the teachers in that particular school, let's say; SK Telanok has two teachers, Teacher A and Teacher B. The average score for teachers' intention to continue using Frog VLE is 2.88, which falls in the category of low intention.

$$\frac{2+3.75}{2} = 2.88$$

Teacher A

4.0 – INTENTION TO RE-USE		Degree of Agreement						nt
I intend to continue using the Frog VLE.	\Box	:	2.	3	4	5	6	7
I will regularly use the Frog VLE in the future.	1	l		3	4	5	6	7
 Assuming that I have access to the Frog VLE, I intend to use it. 	1	l :	2	3	4	5	6	7
4. I intend to be a heavy user of Frog VLE.		l		3	4	5	6	7

Teacher B

4.0 – INTENTION TO RE-USE	Degree of Agreement						
I intend to continue using the Frog VLE.	1	2	3	4	5	6	7
I will regularly use the Frog VLE in the future.	1	2	3	4	5	6	7
 Assuming that I have access to the Frog VLE, I intend to use it. 	1	2	3	4	5	6	7
I intend to be a heavy user of Frog VLE.	1	2	4	4	5	6	7

5.5 Reports and Documentations

To ensure the successful implementation of Frog VLE, the proper documentation and reports need to be prepared. This reports and documentation will be the strong evidence for Frog VLE authorities like 1BestariNet to enhance their services. In this guideline, we suggest the monthly, semi-yearly and annual reports that need to be prepared (Table 8).

Table 8 *VLE Reports and Documentations*

Mon	thly		
No	Report	Elements	Person-In-Charge
1	Speed Test		
		Download time	Technical Administrator
2.	Facilities Monthly Report	Number of equipment	Frog Administrator
	(e.g. Table 9)	Number of working equipment	VLE Room
		Number of damaged/lost equipment	Administrator
		Details of the damaged, including	Technical Administrator
		the cause etc.	
		Maintenance	
3.	Usage (all type of users)	Average session time	Frog Administrator Head of Digital Learning
		Unique users	
		Total log-ins	Head of Department
4.	Teacher's Reflection on	Generated based on Table 4	Frog Administrator
	Information Quality		Head of Digital Learning

5.	System Quality Assessment	Generated based on Table 5	Frog Administrator Head of Digital Learning
6.	Service Quality	Support	Frog Administrator
	Assessment	Maintenance	Head of Digital Learning
Semi	-Yearly		
No	Report	Elements	Person-In-Charge
1.	Teacher's perception	Information Quality (IQ)	Frog Administrator
	(e.g. Table 10)	System Quality (SyQ)	Head of Digital Learning
		Service Quality (SeQ)	
		Intention to Re-use (ITU)	
		Teacher's Satisfaction (US)	
		VLE Benefits (NB)	
		, ,	
Annı	ıal		
No	Report	Elements	Person-In-Charge
1.	Strategic planning for next	Goal	Strategic Group
	year	Strategy	
		Previous year's reflection	
		Situational analysis	

Table 9

Facilities Monthly Report

Date	TTAD				
No	Equipment / Gadget	Quantity (Serial No)	Working	Lost / Damaged	Service
1.	Frog Appliance	i SKT/VLE/001	Yes		Date: 10.02.17 Details: Short circuit burned the switch. The service was done by 18estariNet Technical Support
2.	VDI Clients	5 SKT/VLE/2/001 SKT/VLE/2/002 SKT/VLE/2/003 SKT/VLE/2/004 SKT/VLE/2/005	Yes Yes Yes Yes	Yes	SIO "

Table 10

Analysis of Teacher's Perceptions

School Name: SK Telanok, Cameron Highlands

Term: 1/2018
Total Teachers: 12

No	Teacher	Average Score								
		IQ	SyQ	SeQ	ITU	US	NB			
1.	Said	2.10	3.12	2.50	3.28	4.06	5.31			
		Low	Average	Low	Average	Average	High			
2.	Samad	2.12	3.13	2.58	3.26	4.03	5.32			
		Low	Average	Low	Average	Average	High			
3.	Wok Yoh	2.22	3.14	2.54	3.25	4.04	5.33			
		Low	Average	Low	Average	Average	High			

	•••						•••
Overall Score		2.22	3.23	2.56	3.21	4.07	5.34
		Low	Average	Low	Average	Average	High

6 SUMMARY

"The Internet is changing the way we work, socialize, create and share information, and organize the flow of people, ideas, and things around the globe. Yet the magnitude of this transformation is still underappreciated."

If we can capitalize on the very real potential the VLE has to transform educational pedagogy at our school and ensure that the teachers are motivated to embrace new ideas and methodologies, we will be in a position of having our school identified as the school for excellence in not only ICT but in forward-thinking, innovative and creative education. We will be delivering the very best education to our students in a context that fits 'their world' and equipping them with the essential skills for their future in the 21st century.

The implementation strategy presented in this paper is not necessarily fit all the school's environments, cultures and climates. Here, we only provide the guidelines and examples based on our VLE Success Model, and thus, the further adjustments are required to cope with the respective disparities. Nevertheless, this implementation strategy should be the basis for every school to ensure the successful implementation of Frog VLE in Malaysia.

"For tomorrow belongs to the people who prepare for it today"

Universiti Utara Malaysia

7 PRACTITIONER'S VALIDATION

a) Do you refer to any 'Implementation S	Strategy' or 'Strategic Planning' for your school's
VLE implementation?	
YES NO	
a1. If YES, How do you get it	? Please tick (/).
Developed by scho	pol's management
> Adopt from exter	nal sources (e.g. Internet, other schools etc.) -
Without modificat	ion
> Adapt from exter	nal sources (e.g. Internet, other schools etc.) -
Modified to suit the	ne school's environment
Others (Please me	ntion)
•	Strategy is practical for VLE implementation in
school?	
YES NO	
c) Can VLE Success Model be used as a	guidalina for Erag VI E implementation?
	guidenne for Prog VLE implementation:
YES MAYBE NO	
d) Comments or suggestions.	siti Utara Malaysia
, 35	
School/Department:	
Name:	
Position:	
Signature:	
Official Stamp:	

Appendix I₂

Analysis for Practitioners' Validation

a) Do you refer to any 'Implementation Strategy' or 'Strategic Planning' for your school's VLE implementation?

^{*} This question is answered by practitioners in schools only.

Practitioner	School	Post	Answer
A	SK Brinchang	Frog Administrator	No
В	SK Menson	Frog Administrator	Yes
С	SK Menson	Headmaster	Yes
D	SK Lemoi	Headmaster	Yes
Е	SK Lemoi	Administrative Asst. Principal	Yes
F	SK Lemoi	Frog Administrator	Yes
G	SMK Sultan Ahmad Shah	Frog Administrator	No
H /5//	SMK Sultan Ahmad Shah	Principal	No
I /8//	SK Telanok	Administrative Asst. Principal	No
J S J	SK Telanok	Headmaster	No
K	SK Telanok	Frog Administrator	No

Universiti Utara Malaysia

YES	School		NO	School	
Response	f	%	Response	f	%
5	2	40	6	3	60

^{*}Total schools - 5, Total Response - 11

YES - How do you get it?

Develop by school's management.	-
Adopt from external sources - without modification	1
Adopt from external sources - modified to suit the school's environment	1
Others	-

b) Do you think that this Implementation Strategy is practical for VLE implementation in school?

No	Practi	itioner	De	ept		Pos	st		Answer
1	L		PF	PPDCH		Frog Coach (Champion School)) Yes
2	M		PF	DCH		IC.	Γ Coordinator		Yes
3	N		PF	DCH		Fro	og Coach (1Bes	tariNet)	Yes
4	A		Sk	Brinchang		Fro	g Administrato	r	Yes
5	В		Sk	Menson		Fro	g Administrato	r	Yes
6	С		Sk	Menson		Не	admaster		Yes
7	D		Sk	Lemoi		Не	admaster		Yes
8	Е		Sk	K Lemoi		Administrative Asst. Principal			Yes
9	F		Sk	K Lemoi		Frog Administrator			Yes
10	G		SN	/IK Sultan Ah	mad Shah	Frog Administrator			Yes
11	Н		SN	/IK Sultan Ah	mad Shah	Principal			Yes
12	I		Sk	K Telanok		Ad	ministrative As	st. Principal	Yes
13	J		Sk	K Telanok		Не	admaster		Yes
14	K		Sk	K Telanok		Frog Administrator			Yes
ТОТ	TOTAL: YES = 14 (100%), NO = 0 (0%)								
ТОТ	AL PR	ACTITIONE	ERS	PPD = 3, Sc	hools = 11				
Frog Adn		Headmast	er	Frog Coach	ICT Admin. Principal Coordinator Asst. Princ.		TOTAL		
5		3	K	2	1		2	1	14

c) Can VLE Success Model be used as a guideline for Frog VLE implementation?

No	Practitioner	Dept	Post	Answer
1	L	PPDCH	Frog Coach (Champion School)	Yes
2	M	PPDCH	ICT Coordinator	Yes
3	N	PPDCH	Frog Coach (1BestariNet)	Yes
4	A	SK Brinchang	Frog Administrator	Yes
5	В	SK Menson	Frog Administrator	Yes
6	С	SK Menson	Headmaster	Yes
7	D	SK Lemoi	Headmaster	Yes
8	Е	SK Lemoi	Administrative Asst. Principal	Yes
9	F	SK Lemoi	Frog Administrator	Yes
10	G	SMK Sultan Ahmad Shah	Frog Administrator	Yes
11	Н	SMK Sultan Ahmad Shah	Principal	Yes
12	I	SK Telanok	Administrative Asst. Principal	Yes
13	J	SK Telanok	Headmaster	Yes
14	K	SK Telanok	Frog Administrator	Yes

TOTAL: YES = 14 (100%), NO = 0 (0%)									
TOTAL PRACTITIONERS: PPD = 3, Schools = 11									
Frog	Headmaster	0	ICT	Admin.	Principal	TOTAL			
Admin	ļ	Coach	Coordinator	Asst. Princ.					

d) Comments and suggestions (Open-ended)

Pract.	Response	Code
A	Sesuai dijalankan di sekolah yang mempunyai kemudahan internet.	
	(Suitable to be implemented in the schools with internet facilities).	2
В	Aktiviti seumpama ini amat sesuai dilaksanakan di sekolah yang mempunyai	
	kemudahan internet.	
	(This kind of activity is very suitable to be implemented in the schools with the	
	internet facilities).	2
С	School can't use all the time of VLE because line is limited in rural area.	
	(School cannot use the VLE all the times of VLE because of the limited access in	
	rural area)	2
D	The implementation strategy can help the teacher in teaching Frog VLE. It is	
	good and suitable to use in school.	1,3
Е	Bersesuaian dengan keperluan sekolah dan dapat membantu guru.	
	(Meet the school's requirement and can assist the teachers).	3
F	Baik.	
19	(Good).	3
G	Frog VLE has been successfully conducted in many schools in Malaysia. Further	
2	research and enhanced VLE models can bring significant impact to the	
Z	implementation of Frog VLE in malaysian schools.	3
H 2	Sesuai dijadikan sebagai panduan di sekolah.	
0	(Suitable to be used as guideline in school)	1,3
I	Pelaksanaan boleh dilaksanakan di sekolah.	
	(Implementation can be implemented in schools).	1
J	Suitable for students and teachers (as a reference).	3
K	Disokong. Sesuai dijadikan panduan di sekolah.	
	(Supported. Suitable to be used as a guideline in schools).	1,3
L	Disokong. Amat sesuai dipraktikkan di sekolah kerana dibina berdasarkan kajian	
	empirikal.	
	(Supported. It is very practical in schools because it is developed based on	
3.5	empirical study).	1,3
M	Suitable for school management in Frog VLE implementation in classroom.	1
N	Boleh dijadikan panduan untuk pelaksanaan di sekolah.	
	(Can be a guideline for the implementation in schools).	1,3

Theme	Code	f	%
Suitable to be implemented.	1 7		37%
Suitable to be implemented if the school has the Internet connection.	2	3	16%
Positive impacts on implementation by providing guideline to teachers	3 9		47%
	Total	19	100%