The Effects of Helicopter Applied Adulticides for Riverine Tsetse Control on *Simulium* Populations in a West African Savanna Habitat. II. Effects as Estimated by Non-biting Stages of *Simulium damnosum* s.l. and other Blackfly Species Caught on Aluminium Plaque Traps

C. Bellec*, G. Hebrard and A. d'Almeida Institut de Recherches sur la Trypanosomiase et l'Onchocercose, B.P. 1500, Bouaké, Ivory Coast.

Abstract. The effects of a tsetse control programme on *Simulium* spp. on the Komoe river in the Guinea savanna of Upper Volta have been investigated by sampling *Simulium* populations using sticky aluminium plaque traps. Flies were taken in several physiological states, among which gravid, non-gravid and newly emerged individuals could easily be recognised. Daily sampling began two days before insecticide application and continued for 10–12 days afterwards, and the results were compared with a parallel study using human bait to sample *S. damnosum* s.l. populations only. Applications of deltamethrin at 12.5 g a.i./ha caused immediate reductions in the numbers of *Simulium* trapped. Endosulfan at 100 g a.i./ha gave an immediate reduction of 30–50%, increasing to 70% after three days. Populations had recovered after 12 days. The use of endosulfan at 10 g a.i./ha, deltamethrin at 12.5 g a.i./ha and dieldrin at 400 g a.i./ha to form an insecticidal 'barrier' on the river had relatively little effect. Dieldrin had a limited effect on the day of spraying only, and only on gravid females of species other than *S. damnosum*. It is possible that flies were traversing the barrier without coming into contact with the insecticide.

Introduction

The effect of anti-tsetse spraying on biting females and aquatic stages of *Simulium damnosum* s.l. (probably *S.damnosum* s.str. Theobald) has been described in a previous paper (Davies *et al.*, 1982), in which details of the experimental area in Upper Volta, insecticides used and application techniques are given.

This paper describes a parallel study in which Simulium populations were estimated by means of sticky aluminium plaques (Bellec, 1976), a method which has the advantage over human bait of capturing other species of Simulium as well as S. damnosum. Flies are taken in several physiological states, amongst which gravid, non-gravid and newly emerged individuals can readily be recognised.

Methods

The spraying techniques and the study areas on the River Komoe in the Guinea savanna zone of Upper Volta in West Africa are described in Part I of this series (Davies et al., 1982).

The daily densities of Simulium populations were estimated by trapping on 1 m² aluminium plates coated with an adhesive material (equal parts of Tween 20[®] and 90% ethanol). The traps were placed on rocks close to small cascades which formed the Simulium breeding sites. Fourteen plates were distributed as follows: one pair at the southern limit of the northern barrier, two pairs in Block N and four pairs in Block C (Fig. 1). Entrapped flies were collected three times a day (0700, 1500 and 1830 h) from the barrier traps and one pair of plates in each of

ORSTOM Fonds Documentaire

^{*}Present address: Services Scientifiques Centraux de l'ORSTOM, 70 Route d'Aulnay, 93140 Bondy, France.

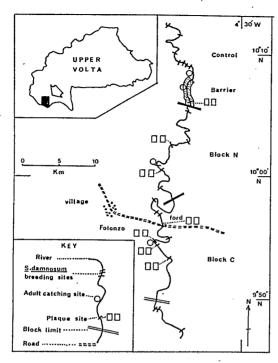


Fig. 1. Map of the River Komoe experimental area, showing the location of the spray application blocks and trapping sites.

Blocks N and C. All other traps were cleared hourly between 0700 and 1830 h. A day's catch comprised all flies caught between 0700 and 1830 h. Evaluation began two days before the insecticidal applications and continued for 10–12 days after,

Adult *S. damnosum* were separated into four categories: males, gravid females, non-gravid females and newly emerged females. Other species, which were predominantly *S. adersi* Pomeroy, were classed as males and gravid or non-gravid females. All adult *S. damnosum* were identified by the method of Quillévéré *et al.* (1977) as belonging to the *S. damnosum* s.str. and *S. sirbanum* Vajime & Dunbar species pair,

Results

The total numbers of Simulium spp. caught on the several traps in each block are shown in Figs 2, 3 and 4.

1. Block C (placement application of endosulfan at 100 g a.i./ha)

Adult S. damnosum s.l. collections were not immediately affected by the endosulfan application, although there was a drop in numbers of gravid flies caught during the day of application (Fig. 2a). Two days after spraying there was a sharp drop in numbers of gravid and non-gravid flies. Thereafter numbers caught remained low at between ten and 16 per day from the fourth to eleventh days after spraying, when they began to increase. Newly emerged S. damnosum s.l. of both sexes were observed nearly every day until the thirteenth day after spraying.

With other species of Simulium the application was made at a time of increasing catches (Fig. 2b), but on the day of application a reduction of about one half in numbers of both gravid and non-gravid flies was observed. This was followed by a steady decline until the eighth day. From the ninth day populations rapidly built up to normal.

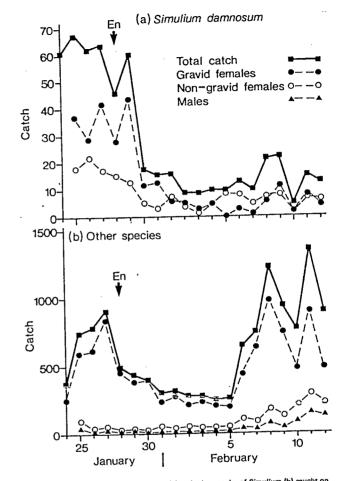


Fig. 2. Numbers of Simulium damnosum (a) and other species of Simulium (b) caught on aluminium plaques sited in Block C before and after a placement application of endosulfan (Fo)

2. Block N (placement applications of deltamethrin at 12.5 g a.i./ha)

Although catches of *S. damnosum* had been declining at the time of spraying (Fig. 3a) it appears that the spray caused a further decrease of all categories, which recovered slightly over the next two days (31 January, one male and one non-gravid female; 1 February, one male and one newly emerged female) and then remained at almost zero until eight days after the application.

A similar decrease was observed in other species of Simulium on the day of application (Fig. 3b), after which a steady recovery took place.

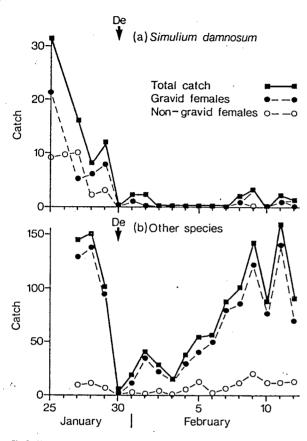


Fig. 3. Numbers of Simulium damnosum (a) and other species of Simulium (b) caught on aluminium plaques sited in Block N before and after a placement application of deltamethrin (De).

3. Barrier

(a) Dieldrin (placement application at 400 g a.i./ha)

No apparent effect was observed on the numbers of *S. damnosum* caught (Fig. 4a). However, there was a sharp decrease in the numbers of gravid *Simulium* of other species which recovered the following day (Fig. 4b).

(b) Endosulfan (space spray at 10 g a.i./ha)

The application was followed by a reduction in numbers of gravid S. damnosum s.l. collected, which was maintained for the first and second days afterwards. There was no really noticeable effect on non-gravid flies. With other species, a decrease in numbers of gravid flies was apparent only on the second day after spraying.

(c) Deltamethrin (placement application at 12.5 g a.i./ha)

Simulium damnosum s.l. populations were probably further decreased by this application, although as the population was already on the decline this cannot be certain. Twenty-eight adults (two males and ten neonates, 12 non-gravid and four gravid females) were taken the following day and a few were collected on all subsequent days.

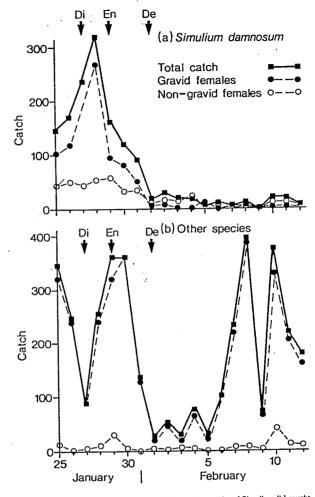


Fig. 4. Numbers of *Simulium damnosum* (a) and other species of *Simulium* (b) caught on aluminium plaques sited in the barrier before and after applications of dieldrin (Di), endosulfan (En) and deltamethrin (De).

There was no sign of a strong recovery during the period of observation, although newly emerged flies were caught on four occasions.

With other species of *Simulium* an 82% reduction was observed on the day of treatment, caused entirely by loss of gravid females. Only small numbers of flies of other categories were caught before treatment so it was not possible to assess the effect on these groups. Over the fifth and sixth days after treatment there was a complete recovery in the numbers of gravid flies.

Conclusions

A comparison with the catches of *S. damnosum* on human bait (Davies *et al.*, 1982) shows that with the deltamethrin application in Block N a similar pattern was observed for biting females, gravid and non-gravid females. The application was followed by zero catches on the day of treatment. Recovery was slow, but because of the low numbers it is not clear whether it was due to any residual effect of the insecticide.

After the application of endosulfan in Block C biting S. damnosum densities fell to nearly one third, stayed at this level for three days and then decreased further until the tenth day when a recovery began. In contrast, catches on the plaque traps did not fall until the second day after spraying. At no time were any of the collections reduced to zero.

The situation on the barrier is confused, probably because of the influx of Simulium from the untreated river upstream. Dieldrin had no immediate effect on S. damnosum but might have killed gravid Simulium of other species on the day of application only. The effect of endosulfan here was also limited, and deltamethrin did not show the dramatic reduction in flies demonstrated in Block N. It is possible that Simulium of all species were traversing the short length of the barrier as far as the traps without coming into contact with the insecticide.

Final conclusions on these experiments are given in the third paper of this series (Davies et al., 1983).

Acknowledgements

We have pleasure in thanking Dr B. Philippon, then Director of the Institut de Recherches sur la Trypanosomiase et l'Onchocercose, Bouaké and our colleagues Dr D. Quillévéré and Mr P. Guillet for their advice on the preparation of this paper.

We also wish to thank our personnel, especially Messrs D. Coulibaly, R. Somé and R. Sanon, as well as the staff of the WHO Onchocerciasis Control Programme with whom we have worked closely: Dr J. B. Davies, Dr C. Gboho and Mr R. Sawadogo and their catching teams.

We are also indebted to Dr D. A. T. Baldry, who was in charge of the anti-tsetse spraying programme, for his welcome and co-operation in the field and for providing details of the spray applications.

References

- BELLEC, C. (1976) Captures d'adultes de Simulium damnosum Theobald, 1903 (Diptera, Simuliidae) a l'aide de plaques d'aluminium, en Afrique de l'Ouest. Cahiers de l'Office de la Recherche Scientifique et Technique Outre-Mer (Série Entomologie Médicale et Parasitologie) 14 (3): 209–217.
- DAVIES, J. B., GBOHO, C., BALDRY, D. A. T., BELLEC, C., SAWADOGO, R. and TIAO, P. C. (1982). The effects of helicopter applied adulticides for riverine tsetse control on *Simulium* populations in a West African savanna habitat. I. Introduction, methods and the effect on biting adults and aquatic stages of *Simulium damnosum* s.l. *Tropical Pest Management* 28 (3): 284–290,
- DAVIES, J. B., WALSH, J. F., BALDRY, D. A. T. and BELLEC, C. (1983). The effects of helicopter applied insecticides for riverine testes control on Simulium populations in a West African savanna habitat. III. Conclusions: the possible role of adulticiding in onchoerciasis control in West Africa. Trojacia Pest Management 29 (1): 13-15.
- QUILLÉVÉRÉ, D., SÉCHAN, Y. and PENDRIEZ, 8. (1977). Étude de complexe Simulium damnosum en Afrique de l'Ouest. V. Identification morphologique des femelles en Côte d'Ivoire. *Tropenmedizin und Parasitologie* 28: 244–253.

The Effects of Helicopter Applied Adulticides for Riverine Tsetse Control on *Simulium* Populations in a West African Savanna Habitat. III. Conclusions: the Possible Role of Adulticiding in Onchocerciasis Control in West Africa

J. B. Davies¹, J. F. Walsh², D. A. T. Baldry and C. Bellec³
Onchocerciasis Control Programme, B.P. 549, Ouagadougou,
Unner Volta.

Abstract. The partial success of applications of dieldrin, delamethrin and endosulfan for testee control in also reducing populations of *Simulium* spp. in a riverine Guinea savanna habitat in Upper Volta has been established. However, there is insufficient information available concerning the resting sites of addlt *Simulium* to determine the best location of spray swaths to achieve the maximum effect. Further trials based on knowledge of the biology of adult *Simulium* could improve the success of the technique for blackfly control. It is suggested that localised adulticiting in onchocerciasis control schemes could be effective, particularly where a high level of reinvasion causes unacceptable levels of disease transmission for short periods of the year.

Introduction

Applications of endosulfan and deltamethrin by helicopter to 30 km lengths of the Komoe river and dieldrin to a 5 km length of the river in Upper Volta during the dry season of 1978, as part of a series of trials to determine their effect on the tsetse fly Glossina tachinoides Westwood, have been described by Baldry et al. (1981). The effect of a single application of these insecticides on biting adults and aquatic stages of Simulium damnosum Theobald has been described by Davies et al. (1982), and the effect on other physiological stages of S. damnosum s.l. and other species of Simulium caught on aluminium plague traps is given by Bellec et al. (1983).

In these studies it was not possible to assess the persistent effect of the insecticide on biting S. damnosum because in some cases the residues which fell into the river killed all the larvae, thereby interrupting the production of newly emerged adult flies. There was evidence to suggest that flies were traversing a 5 km insecticide barrier into the sprayed area. However, of the three insecticides applied, deltamethrin applied at 12.5 g a.i./ha had the greatest effect and considerably reduced the biting population of flies for four days.

Discussion

In considering the effects of the insecticide applications it is important to remember that the spraying was specifically designed to kill testse, using a refined technique against a pest whose life cycle and biology was well known. The target species *G. tachinoides*, produces a single larva in each gonotrophic cycle, which develops in utero and is only briefly exposed to the environment before pupating below ground. The adult rests on vegetation at sites which are relatively restricted.

In contrast, S. damnosum s.l. is highly fecund, producing 400 to 900 eggs per cycle with aquatic larval and pupal stages. Little/is known of the habits of the adult female between the times of blood feeding and oviposition.

¹ Present address: MRC External Staff, Department of Medical Entomology, Liverpool School of Tropical Medicine, Pembroke Place, Liverpool L3 5ØA, UK.

²Present address: Biology Department, University of Salford, Manchester M5 4WT, UK.

³ Present address: Services Scientifiques Centraux de l'ORSTOM, 70 Route d'Aulnay, 93140 Bondy, France.