

International Journal of Indonesian Education and Teaching
http://e-journal.usd.ac.id/index.php/IJIET
Sanata Dharma University, Yogyakarta, Indonesia

TEACHERS AND STUDENTS' PERCEPTIONS ON THE IMPLEMENTATION OF K-12 SPIRAL PROGRESSION APPROACH

Raymund Medrano Igcasama

Visayas State University raymund.igcasama@vsu.edu.ph
*correspondence: raymund.igcasama@vsu.edu.ph
DOI: 10.24071/ijiet.v5i1.2983

received 18 November 2020; accepted 11 January 2021

Abstract

This study was conducted to determine the perceptions of the Teachers and Students on the implementation of the K-12 Spiral Progression approach in teaching Secondary Mathematics at Dr. Geronimo B. Zaldivar Memorial School of Fisheries (DGBZMSF). The study utilized the mixed-method design (quantitative-qualitative research design). Interviews, questionnaires, observation were used to gather data. The data were collected, analyzed, and interpreted using the following statistical tools: frequency, percentage, and medians. The study showed that most teachers and students were in favor of the implementation of the said curriculum. One of the teacher respondents noted that "The K - 12 program will greatly help us develop and upgrade our educational system in the Philippines, so we may be able to compete globally with our students who are fully equipped with the 21st-century skills", another teacher respondent said, "it provides additional training for the students in preparing for college." According to a student respondent, "K-12 Program can enhance and learn more or know more about mathematics and others", another said that "this new curriculum will prepare the students in college and improve the student's skills." However, they admitted that their performances were much better using the old curriculum. In the qualitative part of the study, the responses were categorized. The study found out that the Spiral curriculum had greatly influenced the curriculum, particularly the content and transitions of subjects, the secondary schools, the learners, and especially the teachers. Based on the findings, teachers were still adapting to the new curriculum. They needed more time and training to master all the fields and learn new teaching strategies because it is challenging to teach something that does not have the necessary mastery. They can teach other branches of their significant subjects without an in-depth discussion because it is not their specialization.

Keywords: spiral progression approach, K-12 curriculum, Math education

Introduction

Nature and Importance of the Study

In the curriculum, the Spiral Progression approach is adapted from the Spiral curriculum model of Bruner (Lucas, 2011). Bruner emphasized that teaching could often lead to cognitive growth is increased. If teachers plan to teach it using only the comprehension level of the instructor, the student may not understand the definition. To build continuously on what they have already studied, the curriculum should be built in a spiral manner. In line with the findings of Clark (2010), Bruner saw the function of the teacher as that of translating knowledge into a format appropriate to the current state of understanding of each child. Davis (2007) added that Hilda Taba also affected the design of the spiral curriculum as designed around concepts, abilities, or values in horizontal learning integration. Following the findings of Clark (2010), Bruner saw the position of the teacher as translating knowledge into a format suitable to the current state of understanding of each child. Davis (2007) added that in the horizontal integration of learning, Hilda Taba also affected the design of the spiral curriculum as designed around concepts, abilities, or values.

The principle in the approach to spiral progression is to introduce learners to a wide range of topics and disciplines before they master it by constantly learning it, but with the distinct deepening of difficulty. Elementary Algebra was taught in the old curriculum in the first year. The second-year was Intermediate Algebra, Geometry in the third year, and Trigonometry, Statistics, and Probability in the fourth year. However, the idea of those essential areas is being trained all at the same time in a new secondary mathematics program introduced in 2012. Students are subjected to a spiral progression approach each year in which four areas are taught per grading period. Mathematics includes many topics of life.

Enhancing the quality of primary education in the Philippines is urgent and important. Due to that, one of the discussions of DepEd is to improve the basic education program of the country in a manner that is least upsetting to the existing curriculum, most affordable to government and families, and consistent with international practice through the K-12 policy. The poor standard of primary education is expressed in Filipino students' low achievement ratings. Many students who finish primary education do not have adequate mastery of the skills available. One theory is that students do not get much instructional time or time on assignment. The insufficient readiness of high school graduates for the world of work or entrepreneurship, or higher education, reflects this standard of education. Graduates of high school often do not possess the requisite skills or emotional maturity necessary for the world of work.

This study is significant to the Department of Education, the schools, administrators, teachers, parents, students, and government and non-government organizations.

Education Department

This research shows the level of implementation of K to 12 in the DGBZMSF (Dr. Geronimo B. Zaldivar Memorial School of Fisheries), where this study was carried out. This data, relative to such a new curriculum, can be used as feedback on the compliance of the schools in this study.

Schools

The data they will obtain from this study can be used as a guide to K to 12, along with the problems and concerns of the heads of school and the teachers experienced in such implementation.

Schools Managers

The same difficulties and problems they face and the implementation of K to 12 from which they can gather ideas about how to synchronize the parents' predicaments and their role as the implementers of the new curriculum can also be reflected in this study.

Undergraduates

In this report, their predicaments will be exposed so that concerned authorities may become conscious.

Objectives of the Study

The following are the main objectives of the Assessment of K-12 Spiral Progression Approach in Mathematics:

- 1. To determine the readiness of the teachers, students, and schools on the implementation of the new curriculum
- 2. To compare and explain the academic performance of students of the two curricula (old and new)
- 3. To determine students and teachers' perceptions on K-12 Spiral Progression Approach

Scope and Limitation

The subjects of this study include the degree to which Dr. Geronimo B. Zaldivar Memorial School of Fisheries (DGBZMSF) applies the K-12 Spiral Progression Approach in terms of its impact on teachers, their perceptions of it the academic performance of the student, and the preparation of the teacher.

The variables comprising the readiness of the student are their competence and academic success, while instructor willingness involves teaching skills, teaching strategies, and educational materials.

Ten teachers and 50 Grade-10 students from Dr. Geronimo B. Zaldivar Memorial School of Fisheries (DGBZMSF) Albuera, Leyte were respondents to the report. The timeframe, on the other hand, includes the 2017-2018 academic year.

The data treatment was delimited to interpret the views of the respondents along with the items given in a questionnaire on the subjects provided by the researchers.

Method

The mixed-method (quantitative-qualitative design) design was used for this. At Dr. Geronimo B. Zaldivar Memorial School of Fisheries, this was carried out. The following statistical methods were used to capture, analyze, and interpret the data: frequency, percentage, medians, and more on the descriptive form of statistics. Ten secondary teachers and 50 Grade 10 students from the said school were recruited within randomly selected sections of DGBZMSF using the critical

sampling method. A validated, researcher-made, Likert questionnaire type scale was used. In the qualitative part of the analysis, the respondents chose to respond by writing five open-ended questions from the researchers.

Findings and Discussion

(Sample: 10 Teachers and 50 students; Population: 32 Teachers and 150 students)

Table 1. The readiness of the teachers on the implementation of the new

curriculum												
Indicators	Scale					Median	Description					
	5	4	3	2	1							
The school was	0	2	5	2	0	3	Prepared					
prepared for the K-12												
Curriculum												
Implementation.												
The teachers were	1	4	3	1	0	4	Much					
prepared for the K-12							Prepared					
Curriculum												
Implementation.												
The students were	0	2	7	1	0	3	Prepared					
prepared for the K-12												
Curriculum												
Implementation.												
Uses student-	1	2	3	2	0	3	Prepared					
centered teaching												
style in Mathematics												
Better understanding	1	2	2	2	0	3	Prepared					
of the topics in												
Mathematics												
Expert in solving and	0	0	1	4	1	2	Slightly					
analyzing Math							Prepared					
Problems												

Table 1 shows that some of the educators agreed that the students, teachers, and school were prepared for the introduction and use of student-centered teaching and a deeper understanding of the subject, although they were only marginally prepared for the expertise in solving math problems.

Table 2. The readiness of the students on the implementation of the new
curriculum

curriculum											
Indicators	Scal	e		Median	Description						
	5	4	3	2	1						
The school was	22	11	12	2	4	4	Much				
prepared for the K-12							Prepared				
Curriculum											
Implementation.											
The teachers were	12	17	15	7	0	4	Much				
prepared for the K-12							Prepared				
Curriculum											
Implementation.											
The students were	5	18	19	5	4	3	Prepared				
prepared for the K-12											
Curriculum											
Implementation.											
Uses student-centered	6	18	11	15	0	3	Prepared				
teaching style in											
Mathematics											
Better understanding	8	16	13	10	3	3	Prepared				
of the topics in											
Mathematics											
Expert in solving and	3	12	16	13	6	3	Prepared				
analyzing Math											
Problems											

Table 2 (according to the students), the students, colleges, and teachers were prepared for the execution; they were already prepared through the use of student-centered teaching styles, a better comprehension of the subject, and experience in solving math problems.

Both students and teachers are generally prepared for the implementation of the K-12 curriculum, especially in mathematics teaching. It is possible to feel the real influence of this new program in 10 years.

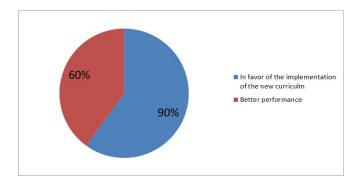


Figure 2. Academic performance of teachers using the old and new curriculum

Figure 2 indicates that most teachers (90 percent) were in favor of adopting the new program. But with the old curriculum (60 percent), they said that their performances were much higher. The lower performance of teachers in the new curriculum could be because they are not yet trained and ready to adopt the new curriculum, and are still adapting to it.

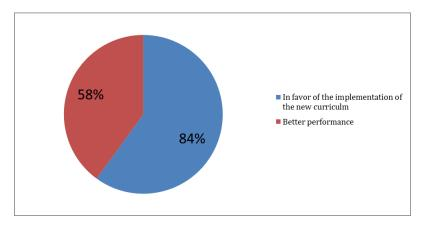


Figure 3. Academic performance of students using the old and new curriculum

Figure 3 suggests that most of the students (84 percent) were not in favor of adopting the new program. They said that with the old curriculum (58 percent), their performances were much higher. Like the teachers, the students were not prepared for the abrupt changes in the curriculum, and their performance was certainly affected.

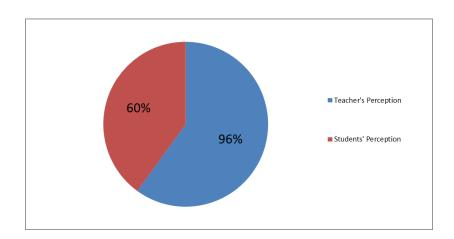


Figure 4. Students and Teachers' perception of K-12 Spiral Progression Approach

Figure 4 indicates that most teachers and students (60 percent and 96 percent) have positive expectations of introducing the new curriculum. While unprepared, teachers and students alike believe that the K-12 Program will help

alleviate the declining standard of education in the Philippines. They hope that the software will soon be able to bring good results.

Conclusion

The following findings were drawn after researching the views of teachers and students on the K-12 Spiral Curriculum at the Dr. Geronimo B. Zaldivar Memorial School of Fisheries (DGBZMSF). First, The teachers, pupils, and schools were not ready to adopt the new curriculum that way. Almost everybody was in the most difficult transition process of the aforementioned curriculum change.mSecond, the change in the curriculum caused students and teachers to have a high adjustment approach to this spiral progression, especially on the contents of each subject. Third, they were all in support of the latest program being introduced because it brings many advances and fresh challenges. Even, they performed better with the old curriculum than with the new one as the students and teachers compare their academic results between the two curriculums.

4) Many students and teachers have optimistic opinions on the introduction of the new curriculum. They may have struggled a lot from the transition, but they still look forward to the best that this new program can bring.

References

- Abulencia, A. S. (2019). Lived experience of principals in the implementation of K to 12 program in the Philippines. *EDUCARE*, 12(1), 1-24.
- Campillo, J. M., Sánchez, R., & Miralles, P. (2019). Primary teachers' perceptions of CLIL implementation in Spain. *English Language Teaching*, 12(4), 149-156
- Casinillo, L. F., Palen, M. A. E., Casinillo, E. L., & Batidor, P. G. (2020). Assessing senior high student's learning experiences in mathematics. *Indonesian Journal of Educational Studies*, 23(1), 44-60.
- Clark, S. (2010). Jerome Bruner: Teaching, learning and spiral curriculum. Community and Thought in Education.
- Cook, C. R., Miller, F. G., Fiat, A., Renshaw, T., Frye, M., Joseph, G., & Decano, P. (2017). Promoting secondary teachers'well-being and intentions to implement evidence-based practices: randomized evaluation of the achiever resilience curriculum. *Psychology in the Schools*, 54(1), 13-28.
- Corpuz, B. B. (2014). The spiral progression approach in the K to 12 curriculum. Retrieved on January, 21, 2017.
- de Ramos-Samala, H. (2018). Spiral progression approach in teaching Science: A case study. *KnE Social Sciences*, 555-567.
- DECANO, R. S., PARİNG, I. R. B., & CERENO, A. C. C. Determining Factors to Students' Science Achievement in the Implementation of K to 12 Spiral Progression Approach: A Mixed Method. *International Journal of Educational Research Review*, 6(1), 46-54.

- Dio, R. V. (2021). Exploring vertical coherence of content topics in Philippine spiral Kto10 mathematics curriculum. *International Journal of Learning, Teaching and Educational Research*, 19(11).
- Dixon, M. E. (1971). An observational approach to the problem of spiral structure. *The Astrophysical Journal*, *164*, 411.
- Dunton, J. B. (2019, November). Spiral progression approach in teaching science and the performance of learners in District I, Capiz. *Journal of Physics: Conference Series*, 1254(1), 12-45.
- Ely, L. L. (2019). Mastery Learning of Chemistry Competencies through the Spiral Progression Approach in Curriculum. *International Journal of Educational Science and Research (IJESR)* 9.5 (2019): 9, 28.
- Gal, M. B. Performance of Senior High school students in spiral progression approach of the K to 12 science curriculums.
- Gamoran, A. D. A. M. (2001). Beyond curriculum wars: Content and understanding in mathematics. The great curriculum debate: How should we teach reading and math, 134-142.
- GONZALES, N. J. (2019). Narrative Experience of Seasoned Teachers in Teaching Science Using Spiral Progression Curriculum. *IOER International Multidisciplinary Research Journal*, 1(2).
- Hall, C. J. (2015). Prisonland: Environment, society, and mass incarceration on New York's northern frontier, 1845-1999 (Doctoral dissertation, The Graduate School, Stony Brook University: Stony Brook, NY.)
- Hazel Mae, L., & Alegre, E. M. The level of impact on spiral progression approach in mathematics to the academic performance of the grade 10 students.
- Igcasama, R. M. (2020). Evaluation of photomath in teaching elementary algebra. Journal of Education Research and Evaluation, 4(4).
- Igcasama, R. M., Borinaga, I. A., Mutia, E. C., Suarez, C. L., & Balogo, J. C. (2019). Explaining the Academic Performance of Grade 7 Students as Influenced by Social Media. In Journal of Physics: Conference Series (Vol. 1254, No. 1, p. 012039). IOP Publishing.
- Jenkins, D. H., & Lippitt, R. (1951). Interpersonal perceptions of teachers, students, and parents: An action-research project for the in-service training of teachers.
- Kondoh, M., Takahashi, A., & Yagi, K. (2012). Spiral progression in the development of absorption enhancers based on the biology of tight junctions. *Advanced drug delivery reviews*, 64(6), 515-522.
- Lo, S. S. H., Hung, S. C. F., & Loo, J. H. C. (2019). Influencing Civil Society Through Mass Media, Education and Migration. In China's New United Front Work in Hong Kong (pp. 289-335). Palgrave Macmillan, Singapore.
- Lohani, V. K., Mallikarjunan, K., Wolfe, M. L., Wildman, T., Connor, J., Muffo, J., ... & Mostaghimi, S. (2005, October). Work in progress-spiral curriculum approach to reformulate engineering curriculum. In Proceedings Frontiers in Education 35th Annual Conference (pp. F1D-1). IEEE.
- Maing, E. M., Mangadang, A. T., Salic-Hairulla, M. A., Canalita, E. E., Sequente, F. R., & Yuenyong, C. (2019). Assessment of Science Teacher Competence

- in Teaching Secondary Science with Spiral Progression Approach. In Journal of Physics: Conference Series (Vol. 1340, No. 1, p. 012059). IOP Publishing.
- Mangali, G. R., Tongco, C., Aguinaldo, K. P., & Calvadores, C. J. (2019). Stories of Students toward Spiral Progression Approach in Science: A Phenomenological Study. International Journal of Multidisciplinary Research and Publications, 2(2), 27-48.
- Migallos, K. M., Cabahug, R. G., & Hipol, A. I. (2020). Preparedness of [K-12] teachers for the implementation of the senior high curriculum in a selected Philippine private school. In Journal of Physics: Conference Series (Vol. 1470, No. 1, p. 012017). IOP Publishing.
- Orale, R. L., & Uy, M. E. A. (2018). When the spiral is broken: Problem analysis in the implementation of spiral progression approach in teaching mathematics. *Journal of Academic Research*, 3(3), 14-24.
- Orbe, J. R., Espinosa, A. A., & Datukan, J. T. (2018). Teaching chemistry in a spiral progression approach: Lessons from science teachers in the Philippines. *Australian Journal of Teacher Education (Online)*, 43(4), 17.
- Resurreccion, J. A., & Adanza, J. (2015, March). Spiral progression approach in teaching science in selected private and public schools in Cavite. In Proceedings of the DLSU Research Congress (Vol. 3, pp. 1-12).
- Smith, M. K. (2002). Jerome S. Bruner and the process of education. *The encyclopedia of informal education*, 7(6).
- Spillane, J. P. (1999). External reform initiatives and teachers' efforts to reconstruct their practice: The mediating role of teachers' zones of enactment. *Journal of curriculum Studies*, *31*(2), 143-175.
- Vermote, B., Aelterman, N., Beyers, W., Aper, L., Buysschaert, F., & Vansteenkiste, M. (2020). The role of teachers' motivation and mindsets in predicting a (de) motivating teaching style in higher education: A circumplex approach. *Motivation and Emotion*, 44(2), 270-294.