

Indian Journal of Geo Marine Sciences Vol. 49 (12), December 2020, pp. 1848-1855



The seasonal variation in diet composition and feeding strategy of *Grammoplites suppositus* (Troschel, 1840) (Family: Platycephalidae) in relation to its sex and size

T Batool* & G Siddiqui

Centre of Excellence in Marine Biology, University of Karachi, Karachi - 75270, Pakistan

*[E-mail: tehmeenabatool@gmail.com]

Received 22 July 2019; revised 21 January 2020

The present study had investigated different aspects of feeding biology of *Grammoplites suppositus*. The *G. suppositus* was found to feed on crabs (26.85 %), zooplanktons (14.02 %), shrimps (18.78 %), fishes (10.83 %), gastropod (5.14 %), cephalopods (3.24 %) and miscellaneous (digested matter) food items (21.2 %). The number and occurrence of food items vary in relation to sex and size of investigated species, although the variation was insignificant (P > 0.05). However the changing environmental conditions during monsoon, pre and post-monsoon season significantly (P < 0.05) influence the feeding intensity of the observed fish. The highest percentages of empty stomach were recorded during SW monsoon and post-monsoon which may be due to increased spawning activity. The GaSI ranged between 2.48 to 7.63 whereas, HSI ranged between 1.06 to 3.98. The cannibalism was only observed during monsoon season. The females feed less actively and showed highest percentage of cannibalism than males.

[Keywords: Cannibalism, Monsoon, Qualitative, Sex, Size, Spawning]

Introduction

The Grammoplites suppositus is commonly known as spot fin flathead fish and is member of well known family of demersal fishes *i.e.* Platycephalidae. Due to demersal mode of life the body of Platycephalids is compressed and dorso-ventrally flattened hence termed as flathead fishes¹. The flatheads are classified worldwide into 17 genera and 27 species² occupying the sandy and muddy substratum of tropical and subtropical waters³. The G. suppositus is characterized by brownish cylindrical body and distinguished with the presence of black blotch on first dorsal fin and small black dots on second dorsal fin. The species of family Platycephalidae are of great commercial importance and constitute the largest fishery resource of East Asia⁴ and Australia⁵. Although flathead fishes do not shows significant contribution to the commercial fishery of the India, but still harvested in considerably high percentage⁶. Along Pakistan coast the total landing of Platycephalids ranged between 2 to 8 metric tons from 1998 to 2008^(ref.7). The Platycephalids are largely consumed as food in different regions of the world because of their high nutritive value and excellent taste and are also known for some medicinal values⁸. The G. suppositus is among one of the important species of family

Platycephalidae and is commercially exploited along the Arabian Gulf, Sri Lanka and Bay of Bengal^{9,10}.

The knowledge on food and feeding habits of fish plays important role in determining the population dynamics and ecological parameters *i.e.* trophic interaction, diet overlap and food spectrum¹¹. Moreover the information of feeding habits of the fish allows the selection of suitable species for commercial culture¹². The literature survey shows that diet composition and feeding habit of the different species of family Platycephalidae has been investigated earlier. These species involve G. scaber from Bay of Bengal¹³, *Platycephalus maculipinna* from Cochin coast of India³, P. fuscus from Persian Gulf¹⁴, *Cociella crocodila* from Asian mangrove waters¹⁵ and from Hoogly estuary India¹⁶. The trophodynamic aspects of feeding biology of G. suppositus have also been investigated from Southeast Arabian Sea¹⁷. The little or no information is available about diet composition as well as seasonal changes in feeding of G. suppositus in relation to sex and size; therefore the aim of present study is of great significance and the results can be further used in stock assessment, conservation and management of fishery resource as well as in aquaculture practices.

Materials and Methods

The present study involves monthly sampling of 395 specimens ($\bigcirc = 270$; $\bigcirc = 125$) of *G. suppositus* from commercial landing of Karachi Fish harbour during the study period of January to December 2018. The Karachi coast encounter the northern boundary of Arabian Sea, lying between latitude of 24°53' N and longitude 67°00'E¹⁸. There are more than 65 commercial fish landing centers along the Pakistan coast, among which Karachi Fish harbour is one of the largest fish landing centre. The most common type of gears used in commercial catch along Pakistan coast are gill nets used for pelagic and coastal fishery and trawlers used for capture of demersal fishery¹⁹. The specimens were brought in ice to the laboratory and stored at -20 °C till further investigation. The collected samples were of different size range and were measured nearest to 0.1 cm and weighed nearest to 0.1 gm accuracy. The stomach were carefully removed after dissecting the specimens, and weighted nearest to 0.1 g with the help of electronic balance (Camry EK3250). Visually stomach were classified as full or gorged, 3/4th filled, 1/2 filled, 1/3rd filled, 1/4th filled and empty on the basis of amount of food²⁰, and fishes are said to be heavily fed (full and 3/4th), moderately fed $(1/2, 1/3^{rd})$ and poorly fed $(1/4^{th} \text{ and empty})$ on the basis of degree fullness of stomach²¹. The stomach contents were sorted, counted and identified to the possible taxon. The dietary importance and abundance of each prey item was determined by calculation of frequency of number (%N) and occurrence $(\%F)^{22}$, frequency of weight (%W)²³, index of relative importance (%IRI)²⁴, and index of absolute importance $(%A1)^{25}$. The seasonal variation in feeding intensity was assessed through gastro-somatic index $(GaSI)^{26}$, hepato-somatic index (HSI)²⁷, cumulative index (CV) and stomach fullness index (SFI)²⁸. The statistical analysis involved univariate analysis (ANOVA) to test the significance of sex, size and size wise variation in feeding intensity of G. suppositus.

Results

The mouth of *G. suppositus* is elongated, with broad oral cavity and sharp series of teeth in both the jaws as an adaption of carnivore mode of feeding. The pharynx and oesophagus were short sized, but stomach was large, thick walled and extensible muscular structure to encapsulate the variety of prey items. The gut contents of *G. suppositus* have been categorized into seven taxonomic groups: fishes, shrimps, crabs, zooplankton, gastropods, cephalopods and miscellaneous (digested matter) food items. The analysis of percent composition of the food contents shows that among crustaceans, crabs constitute 26.85 %, zooplankton 14.02 % and shrimps 18.78 % of total food consumption. The fishes were also important food source constituting 10.83 %, gastropod 5.14 %, cephalopods 3.24 % and miscellaneous (digested matter) constitute 21.2 % of the total food consumption (Fig. 1).

Food in relation to sex of fish

The sex wise variation in diet composition was determined by analyzing gut contents of both males and females of *G. suppositus*. The result showed a dominance of shrimp *Penaeus indicus* (%F = 15.98, %W = 14.61, %IRI = 15.86 and %A1 = 10.83) and isopods (%N = 12.67) in gut contents of male fishes. Whereas, in females there was a dominance of copepods (%N = 17.72), *Cynoglossus* sp. (%W = 13.57 and %A1 = 10.76), and *Acetes* sp. (%F = 18.26 and %IRI = 21.30) (Table 1). Although diet composition of both sexes showed variation in terms of number and occurrence of different prey items, but this variation was insignificant (ANOVA, F = 0.052, P > 0.05) when tested with one way ANOVA.

Food in relation to size of fish

The collected specimens of *G. suppositus* were of different size range and were divided into three groups; 15-25 cm, 26-35 cm and 36-45 cm. In specimens of 15-25 cm most dominant food items were crabs *Portunus pelagicus* (%N = 13.83 and %AI = 14.88), *P. sanguinolentus* (%W = 15.57 and %IRI = 27.20) and *Acetes* sp. (%F = 16.02). In 26-35 cm sized fishes, predominat food items were copepods (%F = 17.86 and %AI = 12.09), shrimp *P. indicus* (%W = 14.06 and %IRI = 29.08) and *Lucifer* (%N = 16.87). Similarly in fishes of 36-45 cm most dominant food items were copepods (%N = 15.32 %IRI =

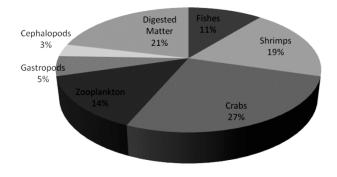


Fig. 1 — Percent composition of food items of G. suppositus

19.13), shrimp *Parapenaeopsis stylifera* (%F = 16.73 and %Al = 14.58) and miscellaneous (digested matter) food items (%W = 15.48) (Table 2). The variation in diet composition of three size groups was tested through one way ANOVA and found to be insignificant ANOVA, F = 0.036, P > 0.05).

Food in relation to season

The seasonal variation in diet composition of *G. suppositus* was also studied. The degree of fullness of stomach showed active feeding during premonsoon, whereas poor feeding was observed during post-monsoon and SW monsoon. In pre-monsoon season there was dominance of crab *P. pelagicus* (%F = 16.75, %W = 14.19, and %A1 = 12.07) and isopods (%N = 19.58 and %IRI = 20.53). In SW monsoon there was dominance of miscellaneous (digested matter) food items (%W = 15.85, %IRI = 14.98 and %A1 = 10.75), *Lucifer* (%F = 17.83) and copepods (%N = 18.24). In post-monsoon there was dominance of shrimp *Penaeus indicus* (%F = 18.64 and %A1 = 17.65), miscellaneous (digested matter) food items (%W = 17.26 and %IRI = 25.24) and

copepods (%N = 13.85). Whereas in NE monsoon predominant food items observed were crab *P. pelagicus* (%W = 10.55 and %lRI = 13.92), isopods (%N = 11.94 and %Al = 10.12) and semi-digested fish parts (%F = 12.65) (Table 3). The significant variation (ANOVA, F = 5.12, P < 0.05) in feeding intensity of *G. suppositus* was observed during monsoon, pre and post-monsoon seasons.

Cumulative index (CV) and stomach fullness index

The stomach fullness and emptiness index provide measure of feeding intensity of fish. The mean value observed for stomach emptiness (CV) was 51.34 % and of fullness index (SFI) was 48.66 %. The females (51.31 %) showed comparatively higher percentage of empty stomachs than males (46.93 %). The medium sized fishes of 26-35 cm showed lower percentage of empty stomachs (39.89 %) in comparison to small sized fishes of 15-25 cm (67.56 %) and large sized fishes of 31-45 cm (46.58 %). Due to peak spawning activity, the highest percentages of empty stomachs were recorded during SW (59.34 %) and postmonsoon (53.21 %) seasons (Fig. 2).

	sumation of	diet comp	osmon an	iu iccuiiig	s intensity v	01 0. <i>supp</i> 0				
			Male					Female		
	%F	%N	%W	%IRI	%Al	%F	%N	%W	%IRI	%Al
Fish										
Cynoglosus sp.	3.96	3.15	4.31	2.61	3.81	2.91	1.87	13.57	1.23	10.76
Nemipterus sp.	4.16	5.28	7.24	7.33	7.83	2.58	5.07	5.95	4.45	4.53
Trichiurus sp.	5.19	4.89	5.86	5.04	5.31	3.32	2.58	4.86	2.16	3.59
Grammoplites suppositus	0.71	3.16	0.67	0.42	1.51	3.39	3.79	3.81	2.42	3.66
Unidentified fishes	10.82	12.55	9.48	8.08	9.18	15.8	12.80	9.69	19.86	10.55
Fish parts	9.72	8.27	11	14.95	9.65	6.04	6.69	7.21	11.53	9.48
Crustaceans										
Shrimp										
Penaeus indicus	15.98	5.31	14.61	15.86	10.83	5.26	3.48	3.21	2.23	3.98
Penaeus stylifera	5.76	4.62	2.95	2.89	4.44	3.21	3.64	4.21	2.52	3.69
Crabs										
Portunus pelagicus	9.65	8.63	4.72	7.51	7.67	4.97	4.23	3.67	2.79	4.29
Portunus sanguinolentus	6.31	4.26	3.28	4.23	5.25	5.83	3.62	11.85	7.47	7.67
Zooplankton										
Acetes sp.	7.38	7.78	5.5	7.47	6.89	18.3	12.55	5.97	21.30	10.20
Isopods	3.38	12.67	4.31	8.64	6.79	4.63	4.28	3.61	3.91	4.98
Decapod larvae	5.81	4.47	3.45	3.16	4.58	2.63	5.67	2.81	2.52	3.70
Copepods	4.18	5.21	3.71	3.50	4.37	5.59	17.72	2.56	2.25	4.14
Molluscs										
Gastropods										
<i>Tibia</i> sp.	2.36	3.47	2.21	1.49	2.68	3.22	1.07	1.79	0.70	2.03
Cerathium sp.	1.75	2.38	2.19	1.04	2.11	2.18	2.52	1.69	0.88	2.13
Cephlopods										
Octopus sp.	1.23	0.89	3.74	0.68	1.95	0.79	0.96	3.75	0.59	1.83
Digested matter	1.65	3.01	10.8	5.09	5.16	9.38	7.46	9.79	11.20	8.88

	Table 1 — Estimation of	of diet composition and	feeding intensity of G	. suppositus in relation to sex
--	-------------------------	-------------------------	------------------------	---------------------------------

Gastro-somatic (GaSI) and Hepato-somatic index (HSI)

The GaSI ranged between 2.48 to 7.63 showing mean value of 5.05. Among three observed size groups, medium size fishes of 26-35 cm showed highest percentage (5.68) of gastro-somatic index. Seasonally highest value of GaSI was observed during pre-monsoon (7.02) followed by NE monsoon (6.44). The GaSI of males (5.18) was higher than females (4.93) due to high feeding intensity. The HSI was 1.06 to 3.98, showing mean value of 2.52. Whereas, the HSI values of females (2.87) was higher than males (2.16). The highest value of hepato-somatic index was found during the period of active feeding *i.e.* during pre-monsoon season (3.24; Fig. 3).

Cannibalism

In the present study various events of cannibalism were noted in *G. suppositus*. The fishes of all size groups were observed to feed on their own kind of individuals. There was lower percentage of cannibalistic fish in small fishes (%W = 2.2 and %IRI = 0.37) as compared to medium size (%W = 4.61 and %IRI = 2.61) and large sized fishes (%W = 4.28 and %IRI = 2.31).

The cannibalism shows higher percentage during SW monsoon (%W = 10.35 and %IRI = 10.79) compared to NE monsoon (%W = 5.04 and %IRI = 1.90). Female fishes showed higher percentage of cannibalism (%IRI = 2.42) than males (%IRI = 0.42).

Discussion

The qualitative and quantitative analysis of gut content can be used to determine the variation in feeding biology of a fish²⁹. The stomach content analysis of G. suppositus shows that it is a carnivore fish feeding on variety of food items like crustaceans, fishes and mollusc, showing strong preference toward crustaceans. Among crustaceans crabs like P. pelagicus and P. sanguinolentus showed higher percentage, followed by zooplankton (isopods, copepods, decapods larvae and Lucifer sp.) and shrimps (P. indicus and P. stylifera). The teleost fishes (10.83 %) also showed considerable percentage among gut contents of G. suppositus among which Nemipterus sp. and Cynoglosus sp. were most dominant. Similar to the present study, another study carried out along the southeast Arabian Sea reported

Table 2	— Estin	nation of	f diet co	omposi	tion and	feeding	intensi	ty of (G. supp	<i>ositus</i> ir	n relatio	on to si	ze		
E - d t			2	6-35 c	m	36-45 cm									
Food category	%F	%N	%W	%IRI	%Al	%F	%N	%W	%IRI	%Al	%F	%N	%W	%IRI	%Al
Fish															
Cynoglosus sp.	3.67	3.48	3.19	1.79	3.45	-	-	-	-	-	1.63	2.05	3.67	1.12	2.45
Nemipterus sp.	2.27	3.42	5.02	2.36	3.57	3.91	4.62	5.59	3.54	4.71	4.93	5.16	4.84	3.66	4.98
Trichiurus sp.	2.33	3.40	4.71	2.23	3.48	2.87	3.20	4.67	2.12	3.58	4.57	3.23	5.28	2.64	4.36
Grammoplites suppositus	0.67	1.09	2.2	0.37	1.32	4.39	3.81	4.61	2.61	4.27	3.67	3.56	4.28	2.31	3.84
Unidentified fishes	6.20	5.27	7.68	5.67	6.38	5.39	6.02	6.96	5.62	6.12	6.12	4.92	14.50	9.47	8.51
Fish parts	10.84	12.83	3.58	6.90	9.08	4.64	6.34	8.24	6.76	6.41	8.24	9.07	5.29	6.87	7.53
Crustaceans															
Shrimps															
Penaeus indicus	3.41	3.57	5.6	2.84	4.19	15.07	13.82	14.6	29.08	11.51	6.83	8.19	8.72	9.57	7.91
Penaeus stylifera	1.67	2.50	4.03	1.43	2.74	4.61	4.44	5.33	3.15	4.79	16.73	11.91	7.09	11.62	14.58
Crabs															
Portunus pelagicus	14.39	13.83	10.41	19.23	14.88	5.56	4.28	7.29	4.09	5.71	6.23	7.05	5.20	5.24	6.16
Portunus sanguinolentus	13.96	13.49	15.57	27.20	12.34	7.25	6.80	8.98	7.61	7.68	5.29	4.13	5.64	3.49	5.02
Zooplanktons															
Acetes sp.	16.02	7.21	5.71	6.95	9.65	3.87	2.60	4.68	1.91	3.72	-	-	-	-	-
Decapod larvae	4.21	3.87	2.18	1.54	3.42	8.42	4.08	4.36	1.79	5.62	6.77	5.82	3.80	3.53	5.46
Lucifer	3.67	4.26	2.68	1.83	3.54	5.49	16.87	7.09	11.56	10.82	3.81	4.62	4.06	2.76	4.16
Copepods	3.68	11.65	5.36	8.03	6.90	17.86	9.81	2.59	4.51	12.09	14.11	15.32	9.40	19.13	13.97
Molluscs															
Gastropods															
<i>Tibia</i> sp.	2.09	3.05	2.07	1.02	2.40	-	-	-	-	-	-	-	-	-	-
Cerathium sp.	1.67	1.14	1.35	0.39	1.39	0.49	1.38	0.86	0.19	0.91	1.31	0.34	1.11	0.21	0.92
Cephalods															
Octopus sp.	0.53	1.26	3.6	0.62	1.80	0.62	1.03	2.52	0.35	1.39	1.59	0.50	1.63	0.29	1.24
Digested matter	8.71	4.67	15.06	9.60	9.48	9.57	10.89	11.6	15.13	10.69	8.17	14.13	15.48	18.07	8.90

			Table	e 3 — Es	stimation	ı of diet	compos	ition an	d feediı	ng intens	ity of G	suppos	<i>itus</i> in r	elation t	o seasor	L						
Food category	Pre monsoon (Mar-Apr)						SW monsoon (May-Sep)					Post monsoon (Oct-Nov)						NE monsoon (Dec- Feb)				
	%F	%N	%W	%IRI	%Al	%F	%N	%W	%IRI	%Al	%F	%N	%W	%IRI	%A1	%F	%N	%W	%IRI	%Al		
Fish																						
Cynoglosus sp.	7.73	7.63	10.8	11.38	8.71	3.89	2.93	3.59	1.86	3.47	4.53	5.68	5.94	4.29	5.38	4.78	5.68	7.51	6.83	5.99		
Nemipterus sp.	3.07	3.92	4.98	2.86	3.99	4.28	3.39	4.21	2.39	3.96	3.75	4.21	5.29	2.92	4.42	6.44	4.78	9.21	7.27	6.81		
Trichiurus sp.	4.86	5.36	6.45	4.99	5.56	4.29	5.87	6.16	5.22	5.44	6.02	5.92	8.28	6.17	6.74	5.67	6.14	8.03	7.91	6.61		
Grammoplites suppositus	-	-	-	-	-	5.74	7.54	10.3	10.79	7.87	-	-	-	-	-	2.19	2.19	5.04	1.90	3.14		
Unidentified fishes	6.5	5.94	6.15	5.45	6.20	4.87	5.78	3.93	3.56	4.86	7.21	9.47	11.64	13.16	9.44	7.46	7.59	6.68	8.37	7.24		
Fish parts	10.5	7.74	5.81	7.03	8.02	12.17	11.97	7.25	12.76	10.46	9.52	10.8	6.87	9.40	9.07	12.65	6.54	7.35	8.45	8.18		
Crustaceans																						
Shrimps																						
Penaeus indicus	2.69	3.61	3.85	2.10	3.38	3.86	4.27	5.56	3.56	4.56	18.64	5.63	10.67	13.66	17.65	7.46	8.63	4.66	6.86	6.92		
Penaeus stylifera	4.53	3.59	5.75	3.19	4.62	5.21	3.48	3.14	2.08	3.94	4.29	4.51	2.98	1.99	3.93	6.81	7.22	4.81	5.98	6.28		
Crabs																						
P. pelagicus	16.75	5.27	14.19	11.59	12.07	6.17	5.86	12.2	9.99	8.07	3.87	3.76	3.47	1.90	3.70	6.51	6.34	10.55	13.92	6.47		
P. sanguinolentus	4.2	4.87	5.73	4.07	4.94	4.29	5.37	6.39	4.98	5.35	4.89	6.89	7.29	6.18	6.36	5.34	5.21	6.84	5.90	5.80		
Zooplanktons																						
Isopods	7.65	19.58	7.89	20.53	11.71	5.67	4.86	3.52	2.94	4.68	6.52	7.52	7.38	6.95	7.14	4.55	11.94	3.29	2.80	10.12		
Decapod larvae	5.56	5.92	4.86	4.35	5.45	4.76	3.87	2.19	1.71	3.61	6.54	5.92	2.37	2.29	4.92	5.58	3.21	3.87	4.26	5.22		
Lucifer	4.19	3.52	4.35	2.47	4.02	17.83	7.86	5.68	8.06	10.46	4.89	5.45	2.08	1.82	4.14	3.89	4.19	4.25	3.12	4.11		
Copepods	4.36	5.85	4.39	3.80	4.87	6.29	18.24	5.81	14.47	10.11	6.93	13.85	1.64	1.86	4.83	4.32	4.52	4.66	6.28	5.81		
Gastropods																						
Tibia sp.	3.44	3.51	0.59	0.70	2.51	0.25	1.03	1.82	0.27	1.03	3.93	3.93	2.62	1.60	3.49	2.46	2.79	2.58	1.39	2.61		
Cerathium sp.	5.25	5.77	1.98	2.11	4.33	0.76	0.96	2.39	0.39	1.37	0.83	1.04	4.21	0.58	2.03	1.67	2.45	2.73	1.20	2.28		
Cephalopods																						
Octopus sp.	-	-	-	-	-	-	-	-	-	-	-	-	-	-	-	2.03	2.18	2.91	1.21	2.37		
Digested matter	8.69	7.92	12.3	13.39	9.62	9.67	6.72	15.85	14.98	10.75	7.64	5.39	17.26	25.24	6.76	10.19	8.40	5.03	6.33	4.04		

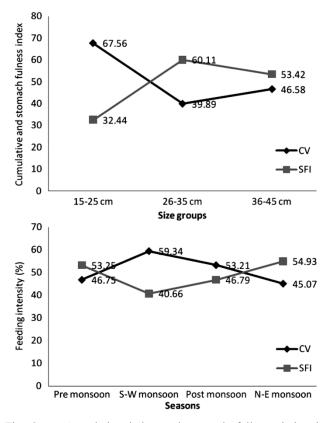


Fig. 2 — Cumulative index and stomach fullness index in different size groups and seasons

G. suppositus to feed dominantly on shrimp and crabs and showed high preference towards crustaceans¹⁷. Similarly study carried out along Persian Gulf

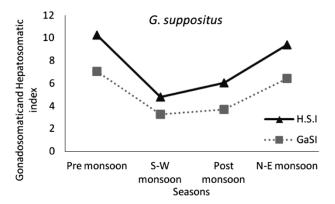


Fig. 3 — Gastro-somatic index (GaSI) and Hepato-somatic index (HSI) of G. suppositus in four different seasons

proposed that *G. suppositus* show less preference towards fish consumption and 60 % of its diet regimen is composed of crustaceans³⁰.

The factors like, nutrient value, availability and abundance of prey item affect the prey selectivity of a fish³¹. The gut contents of males and females showed slight variation in terms of number and occurrence of prey items, though variation was statistically insignificant (ANOVA, F = 0.052; P > 0.05). The varieties of food items were present in gut contents, but preferred food items were determined through index of relative importance (%IRI) and absolute index (%Al). The males showed strong preference towards shrimp *P. indicus* (%IRI = 15.86 and %Al = 10.83) while that of females towards *Acetes* sp.

(%IRI = 21.30) and *Cynoglosus* sp. (%Al = 10.76). It has been observed that the size of prey and predator has strong influence on food preference of fish³². The males fed more actively than females because extended gonads of females causes less intake of food during spawning season³³. The earlier studies have suggested the ontogenic variation in feeding preference of fish^{11,34} *i.e.*, increase in body size result in increased demand of protein and fat contents which cause the fish to feed on large sized prey³⁵. The broad oral cavity and extensible stomach of G. suppositus facilitated to feed on large sized prey like crabs, shrimps and fishes. The small sized fishes of 15-25 cm preferably feeds on small crabs, Portunus pelagicus (%Al = 14.88) and P. sanguinolentus (%IRI = 27.20), fishes of 26-35 cm preferably feeds on copepods (%Al = 12.09) and shrimp P. indicus (%IRI = 29.08), however fishes of 36-45 cm showed strong preference towards copepods (%IRI = 19.13) and large size shrimp *i.e.* Parapenaeopsis stylifera (%A1 = 14.58). The earlier study reports that the juveniles of G. suppositus (14-16 cm) feeds on teleost fishes, whereas other (> 16 cm) feeds on crabs and stomatopods¹⁷. The feeding intensity deduced from degree of fullness of stomach was comparatively high in medium sized fishes (26-35 cm) as compared to small (15-25 cm) and large size fishes (36-45 cm), because small sized fishes feed slowly whereas large sized fishes were reproductively mature and ceased feeding during spawning season. The feeding intensity of three size groups did not showed significant difference when tested through one way (ANOVA, F = 0.036, P > 0.05).

There was significant (ANOVA, F = 5.12, P < 0.05) statistical difference in feeding intensity of observed fish during different seasons. The low feeding intensity was observed during SW monsoon and post-monsoon due to the low food availability³⁶ and cessation of feeding during peak spawning activity, extending from May to June and August to November during present study. High feeding intensity during pre-monsoon and NE monsoon suggests the fishes feed actively during post spawning period due to greater energy demand³⁷. However, along southeast Arabian Sea, highest number of empty stomach in *G. suppositus* was reported during pre-monsoon¹⁷. The earlier studies also suggest the seasonal change in diet composition of fish³⁷⁻³⁹.

The gastro-somatic and hepato-somatic index reflects the degree of feeding, and showed higher

values during post spawning period due to increased food supply and active feeding. The highest percentage of GaSI and HSI was recorded during premonsoon period. Among both sexes GaSI of male was greater than females because they feeds actively and have less percentage of empty stomach, whereas HSI of female was higher than males due to increased deposition of oil globules utilized in development of oocytes⁴⁰. The high cannibalism observed in female specimens may be due to high calorific demand during spawning season, similarly low food availability during monsoon season causes the *G. suppositus* to feed on its own kind. The earlier study from southeast Arabian Sea supports the cannibalistic nature of *G. suppositus*¹⁷.

Conclusion

The present investigation reveals that crustaceans constitute the major portion of diet of *G. suppositus* followed by fishes, molluscs and digested matter. The statistically insignificant (P > 0.05) variation was observed in diet composition of *G. suppositus* in relation to sex and size, whereas the seasonal variation in diet composition of *G. suppositus* was significant (P < 0.05). The higher percentage of empty stomach and lower values of gastro-somatic and hepato-somatic index during SW monsoon and post-monsoon season attributes to the low food availability and peak spawning activity. The high rate of cannibalism during SW monsoon also suggests low food availability due to unfavorable environmental conditions.

Acknowledgements

The present work is the part of Ph.D. thesis of first author. The authors are thankful to the Director of Centre of Excellence in Marine Biology, University of Karachi, for providing the facilities to conduct the research work.

Conflict of Interest

Authors declare no conflict of interest.

Author Contributions

This manuscript is part of Ph.D dissertion of corresponding author (TB) and has been investigated and written by corresponding author and has been supervised by GS.

References

1 Imamura H, Phylogeny of the family Platycephalidae and related taxa (Pisces: Scorpaeniformes), *Species Diversity*, 1 (1996) 123-233.

- 2 Murty V S & Manikyam, Y, *Taxonomic revision of the flatheads (Platycephalidae: Pisces) of India*, (Zoological Survey of India Occasional Papers 259), 2007, pp. 100.
- 3 George K C, Notes on two species of flat-heads (Platycephalidae: Pisces) from the trawl grounds of the south-west Coast of India, *J Mar Bio Assoc India*, 10 (1968) 354-356.
- 4 Knapp L W, Platycephalidae, In: FAO species identification guide for fishery purposes. The living marine resources of the Western Central Pacific, Bony Fishes Part 2 (Mugilidae to Carangidae), edited by K E Carpenter & V H Niem, (FAO, Rome), 1999, pp. 2385-2421.
- 5 Cheng J, Wang Z, Song N, Yanagimoto T & Gao T, Phylogeographic analysis of the genus *Platycephalus* along the coastline of the northwestern Pacific inferred by mitochondrial DNA, *BMC Evo Bio*, 19 (2019) p. 159.
- 6 Rao B M S, Jaiswar A K, Shyam K & Lakra W S, Taxonomic evaluation of *Grammoplites scaber* (Linnaeus, 1758) and *G. suppositus* (Troschel, 1840) from Indian waters, *J Exp Zoo India*, 21 (2018) 141-145.
- 7 FAO, Demersal Survey Report from Pakistani Waters, 2009, pp. 9.
- 8 Yeragi S S & Yeragi S G, food and feeding habit of Bartail *Platycephalus indicus* (linnaeus, 1758) in Mithbav Creek of South Konkan, Maharashtra, India, *J Adv Zoo*, 36 (2015) 79-82.
- 9 Akita Y & Tachihara K, Age, growth, and maturity of the Indian flathead *Platycephalus indicus* in the waters around Okinawa-jima Island, Japan, *Ichthy Research*, 66 (2019) 1-10.
- 10 Gray C A, Gale V J, Stringfellow S L & Raines L P, Variations in sex, length and age compositions of commercial catches of *Platycephalus fuscus* (Pisces: Platycephalidae) in New South Wales, Australia, *Mar Fresh Research*, 53 (2002) 1091-1100.
- 11 Garcia D A Z, Vidotto-Magnoni A P & Orsi M L, Diet and feeding ecology of non-native fishes in lentic and lotic freshwater habitats, *Aquat Invasions*, 13 (2018) 565-573.
- 12 Ekpo I E, Essien-Ibok M A & Nkwoji J N, Food and feeding habits and condition factor of fish species in Qua Iboe River estuary, Akwa Ibom State, southeastern Nigeria, *Int J Fish* Aqua Stud, 2 (2014) 38-46.
- 13 Rao K S, Food and feeding habits of fishes from trawl catches in the Bay of Bengal with observations on diurnal variation in the nature of the feed, *Ind J Fish*, 11 (1964) 277-314.
- 14 Paxton J R, Pisces: Petromyzontidae to Carangidae, Zoological Catalogue of Australia, 7 (1989) pp. 665.
- 15 Khan M & Hoda S M S, Observation on the food and feeding habits of *Euryglossa orientalis* (Bl. and Schn) (family: Soleidae) from Karachi Coast, *J Islam Acad Sci*, 6 (1993) 185-188.
- 16 Roy S, Dietary Composition of Flathead Fish Cociella crocodila (Tilesius, 1812), in Hooghly Estuary, India, Int J Curr Microbiol App Sci, 6 (2017) 45-48.
- 17 Abdurahiman K P, Zacharia P U, Nayak T H & Mohamed K S, Trophodynamics of the Spotfin Flathead *Grammoplites* suppositus (Troschel 1840) from the Southeast Arabian Sea, Asia Fish Sci, 20 (2007) 125-143.
- 18 Safi A, Khan M A, Hashmi M U A & Zaheer M, Length-Weight relationship and condition factor of striped piggy fish, *Pomadasys stridens* (Forsskal, 1775) from Karachi Coast Pakistan, *J Ent Zoo Stud*, 2 (2014) 25-30.

- 19 MFF Pakistan, A Handbook on Pakistan's Coastal and Marine Resources, (MFF Pakistan, Pakistan), 2016, pp. 78.
- 20 Rao K S, Food and feeding habits of fishes from trawl catches in the Bay of Bengal with observations on diurnal variation in the nature of the feed, *Indian J Fish*, 11 (1964) 277-314.
- 21 Manojkumar P P, Food and feeding habits of *Decapterus russelli* (Ruppell, 1830) along the Malabar coast, *Indian J Fish*, 54 (2007) 427-431.
- 22 Bahou L, Koné T, Douba V, Guessan K J, Kouamélan E P & Gouli G B, Food composition and feeding habits of little tunny (*Euthynnus alletteratus*) in continental shelf waters of Cote d'Ivoire (west Africa), *ICES J Mar Sci*, 64 (2007) 1044-1052.
- 23 Hyslop E J, Stomach contents analysis a review of methods and their application, *J Fish Bio*, 17 (1980) 411-429.
- 24 Pinkas L, Food habits study. Food habits of albacore bluefin tuna and bonito in California waters, *Fish Bull*, 152 (1971) 1-105.
- 25 Hacunda J S, Trophic relationships among demersal fishes in a coastal area of the Gulf of Maine, *Fish Bull*, 79 (1981) 775-788.
- 26 Bhatnagar G K & Karamchandani S J, Food and feeding habits of *Labeo fimbriatus* (Bloch) in river Narbada near Hoshangabad (MP), *J Inland Fish Soc India*, 2 (1970) 30-50.
- 27 Rajaguru A, Biology of two co-occurring tongue fishes, *Cynoglossus arel* and *C. lida* (Pleuronectiformes: Cynoglossidae), from Indian waters, *Fish Bull*, 90 (1992) 328-367.
- 28 Euzen O, Food habits and diet composition of some fishes of Kuwait, Kuwait Bull Mar Sci, 9 (1987) 65-85.
- 29 Hynes H B N, The food of fresh-water sticklebacks (Gasterosteus aculeatus and Pygosteus pungitius), with a review of methods used in studies of the food of fishes, J Anim Eco, (1950) 36-58.
- 30 Hashemi S A R, Taghavimotlagh S A & Eskandary G R, To determine the ecological relationship amongst economic fishes within the Persian Gulf waters, *Iran Aquaculture and Fishery Research Center report*, 2011.
- 31 Barry J P & Ehret M J, Diet, food preference, and algal availability for fishes and crabs on intertidal reef communities in southern California, *Env Bio Fish*, 37 (1993) 75-95.
- 32 Scharf F S, Juanes F & Rountree R A, Predator size-prey size relationships of marine fish predators: interspecific variation and effects of ontogeny and body size on trophic-niche breadth, *Mar Eco Prog Ser*, 208 (2000) 229-248.
- 33 Malhotra Y R, Relationship between feeding and ovarian cycle in *schizothorax niger* heckel and *botia birdi* chaudhry, *Ind J Fish*, 14 (1967) 313-317.
- 34 Labropoulou M, Machias A, Tsimenides N & Eleftheriou A, Feeding habits and ontogenetic diet shift of the striped red mullet, *Mullus surmuletus* (Linnaeus, 1758), *Fish Res*, 31 (1997) 257-267.
- 35 Olson M H, Ontogenetic niche shifts in largemouth bass: variability and consequences for first-year growth, *Ecology*, 77 (1996)179-190.
- 36 Hussain I, Spöck G, Pilz J & Yu H L, Spatio-temporal interpolation of precipitation during monsoon periods in Pakistan, *Adv Water Resour*, 33 (2010) 880-886.
- 37 Qamar N, Panhwar S K & Jahangir S, Seasonal variation in diet composition of Torpedo trevally, *Megalaspis cordyla* (L) depending upon its size and sex, *Pak J Zoo*, 47 (2015) 1171-1179.

- 38 Link J S Garrison L P, Trophic ecology of Atlantic cod Gadus morhua on the northeast US continental shelf, Mar Eco Prog Ser, 227 (2002) 109-123.
- 39 Ghanbarzadeh M, Soofiani N M, Keivany Y & Motlagh S A T, Feeding habits of the king soldier bream, Argyrops spinifer (Forsskål, 1775) (Perciformes:

Sparidae), in the northern Persian Gulf, *J App Ichthy*, 30 (2014) 485-489.

40 Kumar T, Chakraborty S K, Jaiswar A K, Sandhya K M, Shah T H, *et al.*, Gonadal maturation profile and fecundity of the *Johnieops sina* (Cuvier, 1830) from Ratnagiri coast of India, *Ind J Geo-Mar Sci*, 43 (2014) 1746-1756.