Phu Tran Tin¹, Van-Duc Phan², Le Anh Vu³

 ¹Faculty of Electronics Technology, Industrial University of Ho Chi Minh City, Ho Chi Minh City, Vietnam
 ²Faculty of Automobile Technology, Van Lang University, Ho Chi Minh City, Vietnam
 ³Optoelectronics Research Group, Faculty of Electrical and Electronics Engineering, Ton Duc Thang University, Ho Chi Minh City, Vietnam

Article Info

Article history:

Received Aug 2, 2020 Revised Apr 10, 2021 Accepted Apr 21, 2021

Keywords:

Direct link Energy harvesting Full-duplex One-way Outage probability

ABSTRACT

In this paper, the one-way decode-and-forward (DF) full-duplex relaying network system with presence of direct link is investigated. In the analysis section, we derived the exact, lower, and upper bound for outage probability (OP) with maximal ratio combining (MRC) at the receiver. Furthermore, the system performance's analytical expressions are verified by using the Monte Carlo simulation. In addition, we investigated the effect of the main parameters on the OP of the proposed system. Finally, we can sate that the simulation curves overlap the analytical curves to convince the analysis section. This research can provide a novel recommendation for the communication network.

This is an open access article under the <u>CC BY-SA</u> license.



Corresponding Author:

Van-Duc Phan Faculty of Automobile Technology Van Lang University Ho Chi Minh City, Vietnam Email: duc.pv@vlu.edu.vn

1. INTRODUCTION

Nowadays, wireless-powered communication networks (WPCN) is the best solution for overcoming energy harvesting limitations in wireless-powered communication with the considerable demand for energy in energy-constrained wireless networks. Because human-made radio frequency (RF) can carry both energy and information, WPCN is considered the leading solution at our time [1]-[6]. In this time, many researched focus on the efficiency of the WPCN and its solution. Nguyen *et al.* studied the outage probability between some points based on the tradeoff fundamental, and [8] proposed and designed the practical receiver for energy and information transmission and its advantages for the communication network. Furthermore, Liu *et al.* [9] presented and demonstrated the practical energy harvesting communication network, and [10] proposed and investigated the continuous energy and power transmission in the cognitive relaying communication network. Moreover, the time switching and the power splitting protocols design for the communication network and the comparison between them are proposed and investigated in [11]-[15].

In this paper, the one-way decode-and-forward (DF) full-duplex relaying network system with presence of direct link is investigated. In the analysis section, we derived the exact, lower, and upper bound

for outage probability (OP) with maximal ratio combining (MRC) at the receiver. Furthermore, the system performance's analytical expressions are verified by using the Monte Carlo simulation. In addition, we investigated the effect of the main parameters on the OP of the proposed system. Finally, we can sate that the simulation curves overlap the analytical curves to convince the analysis section.

2. SYSTEM MODEL

In this section, Figure 1 proposed the system model. The energy harvesting (EH) and information transferring (IT) phases are drawn in Figure 2 [16]-[20]. Assume that all of the channels are Rayleigh fading, hence the channel gains $|h_{\rm SR}|^2$, $|h_{\rm RD}|^2$ and $|h_{\rm SD}|^2$ are exponential random variables (RVs) whose cumulative distribution function (CDF) are given as;

$$F_{|h_{SR}|^2}(x) = 1 - \exp(-\lambda_{SR}x),$$

$$F_{|h_{RD}|^2}(x) = 1 - \exp(-\lambda_{RD}x),$$

$$F_{|h_{RD}|^2}(x) = 1 - \exp(-\lambda_{SD}x)$$
(1)

To take path-loss into account, we can model the parameters as follows:

$$\lambda_{\rm SR} = (d_{\rm SR})^{\chi}, \lambda_{\rm RD} = (d_{\rm RD})^{\chi}, \lambda_{\rm SD} = (d_{\rm SD})^{\chi}$$
(2)

The CDF is expressed as;

$$F_{|f|^2}(x) = 1 - exp(-\lambda_{RR}x).$$
(3)

Then, the PDFs of $|h_{SR}|^2$, $|h_{RD}|^2$, $|h_{SD}|^2$ and $|f|^2$ are expressed, respectively as;

$$\begin{aligned} f_{|h_{SR}|^{2}}\left(x\right) &= \lambda_{SR} \exp\left(-\lambda_{SR} x\right), \\ f_{|h_{RD}|^{2}}\left(x\right) &= \lambda_{RD} \exp\left(-\lambda_{RD} x\right), \\ f_{|h_{SD}|^{2}}\left(x\right) &= \lambda_{SD} \exp\left(-\lambda_{SD} x\right), \\ f_{|h_{SD}|^{2}}\left(x\right) &= \lambda_{RR} \exp\left(-\lambda_{RR} x\right) \end{aligned}$$

$$(4)$$

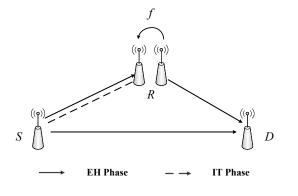


Figure 1. System model

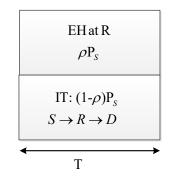


Figure 2. The EH and IT phases

The received signal at the relay can be expressed as;

$$y_R = \sqrt{1 - \rho} h_{SR} x_S + f x_R + n_R \tag{5}$$

The average transmitted power at the relay can be given as;

$$P_R = \frac{E_h}{T} = \eta \rho P_S |h_{SR}|^2 \tag{6}$$

where $0 < \eta \le 1$: energy conversion efficiency (which takes into account the energy loss by harvesting circuits and also by decoding and processing circuits). The received signal at the destination in the first phase can be given by;

$$y_D = h_{RD} x_R + n_D \tag{7}$$

where n_D is the AWGN with variance N₀.

Here, in our model, we adopt the decode-and-forward (DF) protocol. Hence, the signal to interference noise (SINR) at the relay node from (5) can be given by;

$$\gamma_R = \frac{(1-\rho)P_S |h_{SR}|^2}{|f|^2 P_R + N_0} \tag{8}$$

Substituting (6) into (8) and using the fact that $N_0 \le P_s$, we have:

$$\gamma_R = \frac{(1-\rho)P_s |h_{SR}|^2}{\eta \rho P_s |h_{SR}|^2 |f|^2 + N_0} \approx \frac{1-\rho}{\eta \rho |f|^2}$$
(9)

From (7), the SINR at the destination can be obtained by;

$$\gamma_D = \frac{|h_{RD}|^2 P_R}{N_0} = \frac{\eta \rho P_S |h_{SR}|^2 |h_{RD}|^2}{N_0} = \eta \rho \Phi |h_{SR}|^2 |h_{RD}|^2$$
(10)

where $\Phi = \frac{P_s}{N_0}$

Next, the destination will also receive the information directly from the source. Therefore, the SINR in this phase can be expressed by;

$$\gamma_{direct} = \Phi |h_{SD}|^2 \tag{11}$$

Finally, using the MRC technique at the receiver, the overall SINR of the system can be claimed as;

$$\gamma_{MRC}^{DF} = min(\gamma_R, \gamma_D) + \gamma_{direct} = min\left(\frac{1-\rho}{\eta\rho|f|^2}, \eta\rho\Phi|h_{SR}|^2|h_{RD}|^2\right) + \Phi|h_{SD}|^2 = X + Y \quad (12)$$

where $X = min\left(\frac{1-\rho}{\eta\rho|f|^2}, \eta\rho\Phi|h_{SR}|^2|h_{RD}|^2\right)$ and $Y = \Phi|h_{SD}|^2$

3. **OUTAGE PROBABILITY (OP) ANALYSIS**

3.1. Exact analysis

The OP of the system at the source destination can be defined as;

$$OP = Pr(\gamma_{MRC}^{DF} < \gamma_{th}) = Pr(X + Y < \gamma_{th}) = \int_0^{\gamma_{th}} F_X(\gamma_{th} - y) f_Y(y) dy$$
(13)

where γ_{th} is the predetermined threshold of the system. To find the probability in (13), we have to calculate the cumulative distribution function (CDF) of X and the probability density function (PDF) of Y. So, the CDF of X can be found as;

$$F_X(x) = \Pr\left(X < x\right) = \Pr\left(\min\left(\frac{1-\rho}{\eta\rho|f|^2}, \eta\rho\Phi|h_{SR}|^2|h_{RD}|^2\right) < x\right)$$
(14)

By denoting $T = |h_{SR}|^2 |h_{RD}|^2$ and $Z = |f|^2$, in (14) can be reformulated by;

)

$$F_X(x) = Pr\left(\min\left(\frac{1-\rho}{\eta\rho|f|^2}, \eta\rho\Phi|h_{SR}|^2|h_{RD}|^2\right) < x\right)$$

= $1 - \underbrace{Pr\left(\frac{1-\rho}{\eta\rho Z} \ge x\right)}_{I_1} \underbrace{Pr(\eta\rho\Phi|h_{SR}|^2|h_{RD}|^2 \ge x)}_{I_2}$ (15)

From (3), I_1 can be calculated as;

$$I_1 = Pr\left(\frac{1-\rho}{\eta\rho Z} \ge x\right) = Pr\left(Z \le \frac{1-\rho}{\eta\rho x}\right) = 1 - exp\left(-\frac{\lambda_{RR}(1-\rho)}{\eta\rho x}\right)$$
(16)

Next, I_2 can be found by;

$$I_{2} = \Pr\left(\eta\rho\Phi|h_{SR}|^{2}|h_{RD}|^{2} \ge x\right) = 1 - \Pr\left(\eta\rho\Phi|h_{SR}|^{2}|h_{RD}|^{2} < x\right)$$

$$= 1 - \Pr\left(|h_{SR}|^{2} < \frac{x}{\eta\rho\Phi|h_{RD}|^{2}}\right) = 1 - \int_{0}^{\infty} F_{|h_{SR}|^{2}}\left(\frac{x}{\eta\rho\Phi|h_{RD}|^{2}}||h_{RD}|^{2} = y\right) \times f_{|h_{RD}|^{2}}(y)dy$$
(17)
$$= \lambda_{RD} \int_{0}^{\infty} \exp\left(-\frac{\lambda_{SR}x}{\eta\rho\Phi y} - \lambda_{RD}y\right)dy$$

By applying equation (3.324,1) of [21], in (17) can be reformulated by;

$$I_2 = 2 \times \sqrt{\frac{\lambda_{SR}\lambda_{RD}x}{\eta_{\rho}\phi}} \times K_1\left(2\sqrt{\frac{\lambda_{SR}\lambda_{RD}x}{\eta_{\rho}\phi}}\right)$$
(18)

where $K_{\nu}(\bullet)$ is the modified Bessel function of the second kind and vth order. Substituting (17) and (18) into (15), we obtain:

$$F_X(x) = 1 - 2\left\{1 - exp\left(-\frac{\lambda_{RR}(1-\rho)}{\eta\rho x}\right)\right\} \times \sqrt{\frac{\lambda_{SR}\lambda_{RD}x}{\eta\rho\phi}} \times K_1\left(2\sqrt{\frac{\lambda_{SR}\lambda_{RD}x}{\eta\rho\phi}}\right)$$
(19)

Next, the CDF of Y can be found by;

$$F_{Y}(y) = \Pr(Y < y) = \Pr(\Phi |h_{SD}|^{2} < y) = \Pr(|h_{SD}|^{2} < \frac{y}{\Phi})$$

$$= 1 - \exp\left(-\frac{\lambda_{SD}y}{\Phi}\right)$$
(20)

From (20), the PDF of Y can be obtained by;

$$f_{Y}(y) = \frac{\partial F_{Y}(y)}{\partial y} = \frac{\lambda_{SD}}{\Phi} \exp\left(-\frac{\lambda_{SD}y}{\Phi}\right)$$
(21)

Substituting (19) and (21) into (13), finally, the OP in exact form can be claimed as;

$$OP = \int_{0}^{\gamma_{th}} F_{X}(\gamma_{th} - y) f_{Y}(y) dy$$

$$= 1 - \exp\left(-\frac{\lambda_{SD}\gamma_{th}}{\Phi}\right) - \frac{2\lambda_{SD}}{\Phi} \int_{0}^{\gamma_{th}} \left\{1 - \exp\left(-\frac{\lambda_{RR}(1 - \rho)}{\eta\rho(\gamma_{th} - y)}\right)\right\} \times \exp\left(-\frac{\lambda_{SD}y}{\Phi}\right) \Lambda(y) \times K_{1}(2\Lambda(y)) dy$$
(22)
where $\Lambda(y) = \sqrt{\frac{\lambda_{SR}\lambda_{RD}(\gamma_{th} - y)}{\eta\rho\Phi}}$

3.2. Lower and upper bound analysis

It is easy to observe that (22) is very difficult to calculate in a closed-form expression. Hence, in this section, we will perform the OP of the system in lower and upper bound forms. From (12), we can compute as;

$$2\min(X,Y) \le X + Y \le 2\max(X,Y) \tag{23}$$

Therefore, the OP of the system in lower bound form can be given by;

$$OP_{LB} = Pr\left[min(X,Y) < \frac{\gamma_{th}}{2}\right] = 1 - \underbrace{Pr\left(X \ge \frac{\gamma_{th}}{2}\right)}_{P_1} \underbrace{Pr\left(Y \ge \frac{\gamma_{th}}{2}\right)}_{P_2}$$
(24)

From (19), P_1 can be calculated as;

$$P_{1} = 1 - Pr\left(X < \frac{\gamma_{th}}{2}\right) = \left\{1 - exp\left(-\frac{2\lambda_{RR}(1-\rho)}{\eta\rho\gamma_{th}}\right)\right\} \times \sqrt{\frac{2\lambda_{SR}\lambda_{RD}\gamma_{th}}{\eta\rho\phi}} \times K_{1}\left(\sqrt{\frac{2\lambda_{SR}\lambda_{RD}\gamma_{th}}{\eta\rho\phi}}\right)$$
(25)

Next, P₂ can be found by;

$$P_2 = 1 - \Pr\left(Y < \frac{\gamma_{th}}{2}\right) = \exp\left(-\frac{\lambda_{SD}\gamma_{th}}{2\Phi}\right)$$
(26)

Substituting (25) and (26) into (24), we claim:

$$OP_{LB} = 1 - exp\left(-\frac{\lambda_{SD}\gamma_{th}}{2\phi}\right) \left\{1 - exp\left(-\frac{2\lambda_{RR}(1-\rho)}{\eta\rho\gamma_{th}}\right)\right\} \times \sqrt{\frac{2\lambda_{SR}\lambda_{RD}\gamma_{th}}{\eta\rho\phi}} \times K_1\left(\sqrt{\frac{2\lambda_{SR}\lambda_{RD}\gamma_{th}}{\eta\rho\phi}}\right)$$
(27)

Similar to the above, the upper bound OP of the system can be computed as;

$$OP_{UB} = \Pr\left[\max(X,Y) < \frac{\gamma_{th}}{2}\right] = \Pr\left(X < \frac{\gamma_{th}}{2}\right) \Pr\left(Y < \frac{\gamma_{th}}{2}\right)$$
$$= \left\{1 - \left\{1 - \exp\left(-\frac{2\lambda_{RR}(1-\rho)}{\eta\rho\gamma_{th}}\right)\right\} \times \sqrt{\frac{2\lambda_{SR}\lambda_{RD}\gamma_{th}}{\eta\rho\Phi}} \times K_{1}\left(\sqrt{\frac{2\lambda_{SR}\lambda_{RD}\gamma_{th}}{\eta\rho\Phi}}\right)\right\}$$
$$\times \left\{1 - \exp\left(-\frac{\lambda_{SD}\gamma_{th}}{2\Phi}\right)\right\}$$
(28)

4. NUMERICAL RESULTS AND DISCUSSION

The model system's system performance is investigated using Monte Carlo simulation, as shown in [22]-[27]. The OP as a function of the energy coefficient η is drawn in Figure 3 with the main system parameters as $\gamma_{th}=1$, $\psi=3dB$, and $\rho=0.3$. In this figure, we considered the exact, upper, and lower bound analysis of the system OP. The results show that the system OP decrease with the increase of the energy coefficient. In the same way, the system OP versus γ_{th} is illustrated in Figure 4, and we set $\eta=0.8$, $\Phi=7dB$, and $\rho=0.8$. The system OP has a significant rise while γ_{th} varies from 0 to 6 as shown in Figure 4 for all cases with exact, lower, and upper bound. From Figures 3 and 4, the simulation and the analytical values agree well. Moreover, the system OP versus Φ and ρ are presented in Figures 5 and 6, respectively. We set $\gamma_{th}=1$, $\eta=1$, and $\rho-0.5$ for Figure 4, $\Phi=5$ dB for Figure 5, respectively. From Figure 6, it can be stated that the system OP falls while ψ rises from 0 dB to 20 dB. The system OP has a slight fall with ρ varies from 0 to 0.5 and then has a rise with the remaining values of ρ . The maximum value of the system OP can be obtained with $\rho=0.5$, as shown in Figure 6. Once again, the simulation results agree with the mathematical, analytical results, as in Figures 5 and 6.

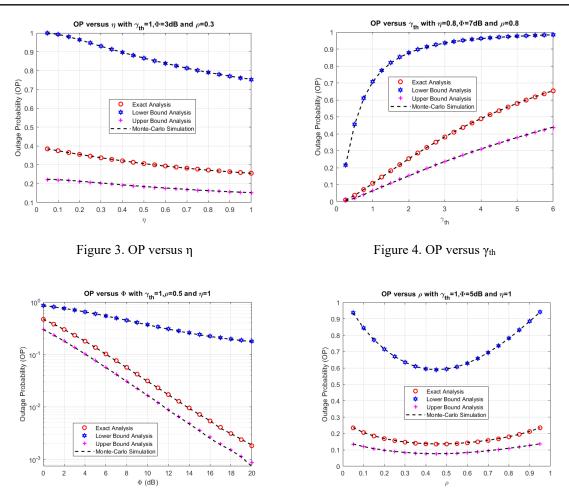


Figure 5. OP versus Φ

Figure 6. OP versus p

5. CONCLUSION

In this paper, the one-way DF full-duplex relaying network system with presence of direct link is investigated. In the analysis section, we derived the exact, lower, and upper bound for outage probability (OP) with maximal ratio combining (MRC) at the receiver. Furthermore, the system performance's analytical expressions are verified by using the Monte Carlo simulation. In addition, we investigated the effect of the main parameters on the OP of the proposed system. Finally, we can sate that the simulation curves overlap the analytical curves to convince the analysis section. This research can provide a novel recommendation for the communication network.

ACKNOWLEDGEMENTS

This research was supported by the Industrial University of Ho Chi Minh City (IUH), Vietnam, under grant No. 72/HD-DHCN.

REFERENCES

- S. Bi, C. K. Ho, and R. Zhang, "Wireless powered communication: Opportunities and challenges," *IEEE Commun. Mag.*, vol. 53, no. 4, pp. 117-125, 2015, doi: 10.1109/MCOM.2015.7081084.
- [2] D. Niyato, D. I. Kim, M. Maso, and Z. Han, "Wireless Powered Communication Networks: Research Directions and Technological Approaches," *IEEE Wireless Communications*, vol. 24, no. 6, pp. 2-11, 2017, doi: 10.1109/COMST.2014.2368999.
- [3] H. Yu, H. Lee, and H. Jeon, "What is 5G? Emerging 5G Mobile Services and Network Requirements," Sustainability, vol. 9, no. 10, pp. 1-22, 2017, doi:10.3390/su9101848.
- [4] X. Zhou, R. Zhang, and C. K. Ho, "Wireless Information and Power Transfer: Architecture Design and Rate-Energy Tradeoff," *IEEE Transactions on Communications*, vol. 61, no. 11, pp. 4754-4767, 2013, doi: 10.1109/TCOMM.2013.13.120855

- [5] T. N. Nguyen, M. Tran, D. H. Ha, T. T. Trang, and M. Vozňák, "Multi-source in DF Cooperative Networks with the PSR Protocol Based Full-duplex Energy Harvesting over a Rayleigh Fading Channel: Performance Analysis," *Proceedings of the Estonian Academy of Sciences*, 2019.
- [6] T. N. Nguyen, M. Tran, T.-L. Nguyen, D.-H. Ha, and M. Vozňák, "Performance Analysis of a User Selection Protocol in Cooperative Networks with Power Splitting Protocol-Based Energy Harvesting Over Nakagamim/Rayleigh Channels," *Electronics*, vol. 8, no. 4, pp. 1-14, 2019, doi: 10.3390/electronics8040448.
- [7] T. N. Nguyen, T. H. Q. Minh, P. T. Tran, and M. Vozňák, "Energy Harvesting over Rician Fading Channel: A Performance Analysis for Half-Duplex Bidirectional Sensor Networks under Hardware Impairments," *Sensors*, vol. 18, no. 6, 2018, doi: 10.3390/s18061781.
- [8] T. N. Nguyen *et al.*, "Performance Enhancement for Energy Harvesting Based Two-way Relay Protocols in Wireless Ad-hoc Networks with Partial and Full Relay Selection Methods," *Ad Hoc Networks*, vol. 84, pp. 178-87, 2019, doi: 10.1016/j.adhoc.2018.10.005.
- [9] Liu, Ruoheng, I. Maric, P. Spasojevic, and R. D. Yates, "Discrete Memoryless Interference and Broadcast Channels with Confidential Messages: Secrecy Rate Regions," *IEEE Transactions on Information Theory*, vol. 54, no. 6, pp. 2493-507, 2008, doi:10.1109/TIT.2008.921879.
- [10] P. K. Gopala, L. Lai and H. El Gamal, "On the Secrecy Capacity of Fading Channels," *IEEE Transactions on Information Theory*, vol. 54, no. 10, pp. 4687-4698, 2008, doi: 10.1109/TIT.2008.928990.
- [11] S. Li and Q. Du, "A Review of Physical Layer Security Techniques for Internet of Things: Challenges and Solutions," *Entropy*, vol. 20, no. 10, pp. 1-21, 2018, doi:10.3390/e20100730.
- [12] K. Ali, A. Mohammadi, and M. Mohammadi, "Joint Relay Selection and Power Allocation in Large-Scale MIMO Systems with Untrusted Relays and Passive Eavesdroppers," *IEEE Transactions on Information Forensics and Security*, vol. 13, no. 2, pp. 341-355, 2017, doi: 10.1109/TIFS.2017.2750102.
- [13] H. Lin et al, "Cooperative Jamming for Physical Layer Security Enhancement in Internet of Things," IEEE Internet of Things Journal, vol. 5, no. 1, pp. 219-28, 2018, doi: 10.1109/JIOT.2017.2778185.
- [14] T. P. Tran, D. T. Hung, T. Nguyen, T. Duy, and M. Vozňák, "Secrecy Performance Enhancement for Underlay Cognitive Radio Networks Employing Cooperative Multi-Hop Transmission with and without Presence of Hardware Impairments," *Entropy*, vol. 21, no. 2, pp. 1-16, 2019, doi: 10.3390/e21020217.
- [15] R. Zhao, Y. Yuan, L. Fan, and Y. C. He, "Secrecy Performance Analysis of Cognitive Decode-and-Forward Relay Networks in Nakagami-m Fading Channels," *IEEE Transactions on Communications*, vol. 65, no. 2, pp. 549-563, 2017, doi: 10.1109/TCOMM.2016.2618793
- [16] T. Phu, P. M. Nam, T. T. Duy, P. Tran, and M. Voznak, "Secrecy Performance of TAS/SC-Based Multi-Hop Harvest-to-Transmit Cognitive WSNs Under Joint Constraint of Interference and Hardware Imperfection," *Sensors*, vol. 19, no. 5, pp. 1-20, 2019, doi: 10.3390/s19051160.
- [17] T. D. Hieu, T. T. Duy, and B. S. Kim, "Performance Enhancement for Multi-hop Harvest-to-Transmit WSNs with Path-Selection Methods in Presence of Eavesdroppers and Hardware Noises," *IEEE Sensors Journal*, vol 18, no. 12, pp. 5173-5186, 2018, doi: 10.1109/JSEN.2018.2829145.
- [18] V. D. Phan, T. N. Nguyen, M. Tran, and T. L. Nguyen, "Outage probability analysis of dual energy harvesting relay network over rayleigh fading channel using SC and MRC technique," *Indonesian Journal of Electrical Engineering* and Computer Science, vol. 16, no. 2, pp. 803-811, Nov. 2019, doi: 10.11591/IJEECS.v16.i2.pp803-811.
- [19] T. N. Nguyen, M. Tran, V. D. Phan, H. N. Nguyen, and T. L. Nguyen, "Outage probability analysis of EH relayassisted non-orthogonal multiple access (NOMA) systems over block Rayleigh fading channel," *International Journal of Electrical and Computer Engineering*, vol. 9, no. 5, pp. 3607-3614, Oct. 2019, doi: 10.11591/ijece.v9i5.pp3607-3614.
- [20] C. Zhong, H. A. Suraweera, G. Zheng, I. Krikidis, and Z. Zhang, "Wireless Information and Power Transfer with Full Duplex Relaying," *IEEE Transactions on Communications*, vol. 2, no. 10, pp. 3447-61, 2014, doi: 10.1109/TCOMM.2014.2357423.
- [21] T. N. Nguyen, P. T. Tran, and M. Vozňák, "Power Splitting-based Energy-harvesting Protocol for Wirelesspowered Communication Networks with a Bidirectional Relay," *International Journal of Communication Systems*, vol. 31, no. 13, 2018, doi: 10.1002/dac.3721.
- [22] M. R. Bhatnagar, "On the Capacity of Decode-and-Forward Relaying over Rician Fading Channels," IEEE Communications Letters, vol. 17, no. 6, pp. 1100-03, 2013, doi: 10.1109/LCOMM.2013.050313.122813.
- [23] D. Zwillinger; "Table of Integrals, Series, and Products," Academic Press, Springer: NY, USA, 2015.
- [24] A. A. Nasir, X. Zhou, S. Durrani, R. A. Kennedy, "Relaying Protocols for Wireless Energy Harvesting and Information Processing," *IEEE Transactions on Wireless Communications*, vol. 12, no. 7, pp. 3622-3636, 2013, doi: 10.1109/TWC.2013.062413.122042.
- [25] P. T. Tin, T. N. Nguyen, M. Tran, T. T. Trang, and L. Sevcik, "Exploiting Direct Link in Two-Way Half-Duplex Sensor Network over Block Rayleigh Fading Channel: Upper Bound Ergodic Capacity and Exact SER Analysis," *Sensors*, 2020, doi: 10.3390/s20041165.
- [26] P. T. Tin, M. Tran, T. N. Nguyen, and T. T. Trang, "Energy Harvesting Half-Duplex AF Power Splitting Protocol Relay Network over Rician Channel in Case of Maximizing Capacity," *TELKOMNIKA Telecommunication*, *Computing, Electronics and Control*, vol. 17, no. 4, pp. 1615-1624, August 2019, doi: 10.12928/TELKOMNIKA.v17i4.11086.
- [27] P. T. Tin, T. N. Nguyen, M. Tran, T. T. Trang, and L. Sevcik, "Exploiting Direct Link in Two Way Half-Duplex Sensor Network over Block Rayleigh Fading Channel: Upper Bound Ergodic Capacity and Exact SER Analysis," *Sensors*, vol. 20, no. 4, 2020, doi: 10.3390/s20041165.