BMJ Open International epidemiology databases to evaluate AIDS (IeDEA) in sub-Saharan Africa, 2012–2019

Frédérique Chammartin,¹ Cam Ha Dao Ostinelli,¹ Kathryn Anastos,² Antoine Jaquet,³ Ellen Brazier,^{4,5} Steven Brown,⁶ Francois Dabis,³ Mary-Ann Davies,⁷ Stephany N Duda,⁸ Karen Malateste,³ Denis Nash,^{4,5} Kara Wools-Kaloustian,⁹ Per M von Groote,¹ Matthias Egger ^{1,7}

ABSTRACT

To cite: Chammartin F, Dao Ostinelli CH, Anastos K, *et al.* International epidemiology databases to evaluate AIDS (IeDEA) in sub-Saharan Africa, 2012–2019. *BMJ Open* 2020;**10**:e035246. doi:10.1136/ bmjopen-2019-035246

Prepublication history for this paper is available online. To view these files, please visit the journal online (http://dx.doi. org/10.1136/bmjopen-2019-035246).

Received 24 October 2019 Revised 21 February 2020 Accepted 14 April 2020

Check for updates

© Author(s) (or their employer(s)) 2020. Re-use permitted under CC BY. Published by BMJ.

For numbered affiliations see end of article.

Correspondence to Matthias Egger;

matthias.egger@ispm.unibe.ch

databases to evaluate AIDS (IeDEA) are to (i) evaluate the delivery of combination antiretroviral therapy (ART) in children, adolescents and adults in sub-Saharan Africa, (ii) to describe ART regimen effectiveness, durability and tolerability, (iii) to examine HIV-related comorbidities and coinfections and (iv) to examine the pregnancy-related and HIV-related outcomes of women on ART and their infants exposed to HIV or ART in utero or via breast milk. Participants IeDEA is organised in four regions (Central, East, Southern and West Africa), with 240 treatment and care sites, six data centres at African, European and US universities, and almost 1.4 million children, adolescents and adult people living with HIV (PLWHIV) enrolled. Findings to date The data include socio-demographic characteristics, clinical outcomes, opportunistic events, treatment regimens, clinic visits and laboratory measurements. They have been used to analyse outcomes in PLWHIV-1 or PLWHIV-2 who initiate ART, including determinants of mortality, of switching to second-line and third-line ART, drug resistance, loss to follow-up and the immunological and virological response to different ART regimens. Programme-level estimates of mortality have been corrected for loss to follow-up. We examined the impact of coinfection with hepatitis B and C, and the epidemiology of different cancers and of (multidrug resistant) tuberculosis, renal disease and of mental illness. The adoption of 'Treat All', making ART available to all PLWHIV regardless of CD4+ cell count or clinical stage was another important research topic.

Purpose The objectives of the International epidemiology

Future plans leDEA has formulated several research priorities for the 'Treat All' era in sub-Saharan Africa. It recently obtained funding to set up sentinel sites where additional data are prospectively collected on cardiometabolic risks factors as well as mental health and liver diseases, and is planning to create a drug resistance database.

INTRODUCTION

The roll-out of combination antiretroviral therapy (ART) in sub-Saharan Africa from 2004 onwards has substantially improved the prognosis of HIV-1 infection, with a decline in AIDS-related deaths¹ and a decline in the

Strengths and limitations of this study

- An important strength of the International epidemiology databases to evaluate AIDS (IeDEA) cohort collaboration in sub-Saharan Africa is its large size, which allows analyses of outcomes of antiretroviral therapy (ART) in children, adolescents and pregnant and postpartum women, across diverse settings.
- The data reflect routine care across a wide range of real-world settings during the scale up of ART in sub-Saharan Africa and thus provide a valuable platform to conduct operational and clinical research and to study temporal trends and the impact of changes in guidelines and other interventions.
- The development of a standardised Data Exchange Standard protocol has contributed to increase data quality, and data have been enriched by linkage to cancer registries, vital registries and administrative databases.
- Collaborations with the WHO, United Nations Programme on AIDS, the mathematical modelling community and other consortia have ensured that the analyses of the African leDEA regions contributed to global health policy and decision-making.
- Weaknesses include the limitations inherent in secondary use of routine clinical care data, with missing data, the lack of standardised follow-up visits and substantial loss to follow-up resulting in unknown outcome.

incidence of new HIV-1 infections.² However, in many settings, HIV/AIDS is still a public health threat. An estimated 1.8 million new infections occurred in 2017 and almost a million adult and child deaths were due to HIV, most of them in sub-Saharan Africa.²

The WHO, the Joint United Nations Programme on HIV/AIDS (UNAIDS) and many of the countries most heavily affected by the HIV epidemic have committed to ending HIV/AIDS as a major public health problem by 2030.¹ Targets to be reached by 2020 include that 90% of people living with HIV (PLWHIV) be aware of their status, 90% of those diagnosed initiate ART and 90% of those on ART achieve undetectable viral loads (the 90-90-90 targets).³ Progress towards these goals has been more substantial in Eastern and Southern Africa than in West and Central Africa. Of the 20.6 million PLWHIV in Eastern and Southern Africa, an estimated 58% were virally suppressed, compared with 39% of 5.0 million in West and Central Africa.⁴

Established more than 10 years ago by the National Institutes of Health (NIH), the International epidemiology databases to evaluate AIDS (IeDEA) are a global cohort collaboration that collects HIV/AIDS data from HIV care and treatment programmes, including in sub-Saharan Africa. The regional IeDEA data centres consolidate, curate and analyse data to evaluate the outcomes of PLWHIV/PLWAIDS and monitor progress. The first years of the cohorts in sub-Saharan Africa were described previously;⁵ here we provide an update on methods, key data and future plans.

COHORT DESCRIPTION

In 2006, the National Institute of Allergy and Infectious Diseases sought applications for a global consortium structured through regional centres to pool clinical and epidemiological data on PLWHIV, in order to address questions that could not be answered by individual cohorts.⁵ IeDEA covers seven geographic regions, namely North America, the Caribbean and Central/South America, the Asia-Pacific and four regions in sub-Saharan Africa: West Africa, Central Africa, East Africa and Southern Africa. The project was initially funded for a 5-year period and has since been extended twice, with the current funding cycle ending in 2021.

Settings and number of PLWHIV enrolled

To date, the African regions of IeDEA received data from 240 HIV care and treatment facilities in 19 sub-Saharan African countries (figure 1A). Close to 1 400 000 PLWHIV who initiated ART in sub-Saharan Africa are included (figure 1B), of whom over 680 000 are currently in care. In East and Southern Africa, both urban and rural facilities are well represented, while in Central and West Africa, urban facilities dominate. Facilities are predominately public (94%) and operated at the primary or secondary care level, with the exception of West Africa where 70% of facilities are at the tertiary level of care (table 1).

Data collection at individual and site level

Since its inception, IeDEA has collected routine clinical data of PLWHIV followed under treatment, which includes sociodemographic characteristics, clinical outcomes, opportunistic events, treatment regimens, clinic visits and laboratory measurements. More recently, the IeDEA network has developed a Data Exchange Standard protocol (see www.iedeades.org) with 25 data tables, which include a total of 228 unique variables (36 compulsory and 192 additional variables) and within-region unique patient research identifiers. Standardised data collection is supported by eight codebooks, including the Anatomical Therapeutic Chemical (ATC) classification for drugs and lists with codes for reasons for stopping treatment, for dropping out of the cohort, for mode of HIV infection, country, type and site of comorbidities, laboratory measurements and units of measurements and type of viral load assay. The collection, management and sharing of data is facilitated by the Harmonist toolkit, a software and standards package that supports research

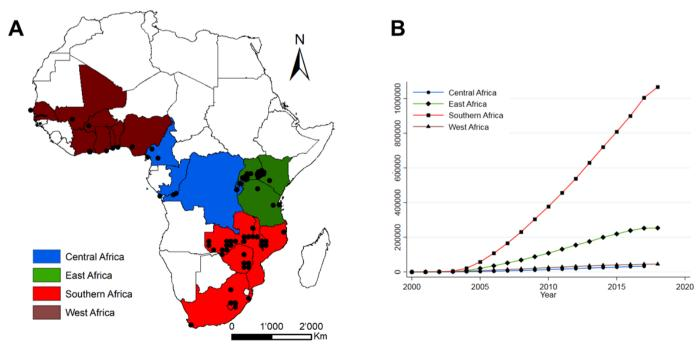


Figure 1 Map of the 240 active facilities participating in the four African regions of the International epidemiology Databases to Evaluate AIDS (A), together with cumulative numbers of patients starting antiretroviral therapy (B).

 Table 1
 Characteristics of 240 facilities providing ART in the African regions of the leDEA (source: site assessment survey 2017 and leDEA database 2019)

	West Africa	Central Africa	East Africa	Southern Africa	All regions (%)
No. of active facilities	17	19	72	132	240
No. of patients on ART	45 015	32 754	252 266	1 066 591	1 396 626
Location					
Urban	17	19	19	65	120 (50)
Rural	0	0	52	67	119 (50)
Missing	0	0	1	0	1 (0)
Level of care					
Primary	4	12	49	107	172 (72)
Secondary	1	0	16	20	37 (15)
Tertiary	12	7	6	5	30 (13)
Missing	0	0	1	0	1 (0)
Type of facility					
Public	12	16	69	128	225 (94)
Private	2	3	3	4	12 (5)
Missing	3	0	0	0	3 (1)
Viral load					
Routine testing	12	16	46	74	148 (62)
Tests performed onsite	8	6	4	3	21 (9)
Tests performed offsite	6	13	53	127	199 (83)
CD4 monitoring					
Routine testing	14	6	9	97	126 (53)
Tests performed onsite	11	8	23	51	93 (39)
Tests performed offsite	3	11	35	71	120 (50)
HIV-1 genotypic drug resistance					
Routine testing	2	2	10	48	62 (26)
Routine tracing of patients lost to follow-up					
Yes	13	19	56	93	181 (75)
No	1	0	1	37	39 (16)
Missing	3	0	15	2	20 (8)
Tracing method*					
Phone	14	18	57	110	199 (83)
Text message/mail/email	2	2	10	14	28 (15)
Home visit	9	17	52	129	207 (86)
Medication disruption/stock outs over last 12 months					
First-line ART	5	2	20	32	59 (25)
Second-line ART	5	6	18	16	45 (19)

*Sites may use more than one method.

ART, antiretroviral therapy; IeDEA, International epidemiology Databases to Evaluate AIDS.

projects through the Research Electronic Data Capture (REDCap) system. 6

In recent years, site assessments and site surveys have been conducted on a regular basis to collect up-to-date information related to available clinical service and care models in the participating facilities. For example, a study compared the characteristics and comprehensiveness of adult HIV care and treatment programmes in sub-Saharan Africa with programmes in the Americas and Asia-Pacific region.⁷ Other studies examined the management of mental health and substance use disorders,⁸ or the diagnostic and screening practices for (drug resistant) tuberculosis in adult and paediatric patients.^{9–11} Furthermore, the routine data collected by participating sites have been enriched in some countries by linking the HIV databases to cancer registries,^{12 13} vital registries¹⁴ or administrative databases.¹⁵

Trends in CD4 cell count and viral load measurements

While WHO continues to recommend a CD4 cell count before starting ART to inform the management of advanced disease and differentiated care in the Treat All era, it also recommends that CD4 testing be replaced by viral load measurement for monitoring of treatment and identification of treatment failure.¹⁶ Figure 2 shows that in Southern and West Africa, the number of CD4 measurements tended to be stable over time, despite an increasing number of PLWHIV in care, while in East and Central Africa, the number of CD4 measurements dropped. At present, 53% of the active facilities reported routine CD4 testing and 62% routine viral load testing (table 1). The US President's Emergency Plan for AIDS Relief, which provides substantial funding for AIDS treatment, care and prevention in countries most affected by the epidemic, has progressively reduced its support for CD4 testing.¹⁷

Trends in ART

Until recently, the recommended first-line ART regimen in sub-Saharan Africa consisted of two nucleoside reverse transcriptase inhibitors and one non-nucleoside reverse transcriptase inhibitor (2NRTIs+1NNRTI). The combination of tenofovir (TDF), lamivudine (3TC) (or emtricitabine (FTC)) and efavirenz (EFV) is the current treatment of choice. The phasing out of stavudine (D4T) and nevirapine (NVP) was almost complete in 2014 (table 2). East Africa and Southern Africa are currently rolling out dolutegravir, an integrase inhibitor with a high barrier to resistance.¹⁸¹⁹ Due to concerns about an increased risk of neural tube defects if taken during pregnancy,²⁰ the roll-out to women has been delayed or limited in some settings. Of note, drug stock-outs in the last 12 months were reported by 59 facilities for first-line drugs, and by 45 for second-line drugs (table 1).

Mortality and retention in care

In cohorts of PLWHIV who initiated ART in consecutive 2-year periods from 2001 to 2016, mortality at 3 years declined substantially in all African IeDEA regions (figure 3A). Loss to follow-up, defined as more than 90 days late to the next scheduled visit, remained substantial in all regions, and particularly high in Southern Africa (figure 3B). Retention in care is key to the success of the public health approach to ART. Loss to follow-up has been an important issue for IeDEA, and activities to trace PLWHIV not returning to the clinic have increased in recent years. At present, tracing of PLWHIV on ART who were lost to follow-up is in place in 89% of the active facilities; 75% have implemented it routinely (table 1). Tracing methods vary widely across facilities and include phone calls and home visits by clinic staff or community health workers.

Patient and public involvement

IeDEA is based on the collection of routine clinical data and no patients were involved in developing the research question, outcome measures and overall design of the collaboration. Due to the anonymous nature of the data, we cannot disseminate the results of analyses of the data directly to study participants.

FINDINGS TO DATE

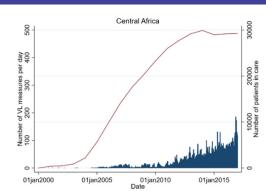
Over 500 publications in MEDLINE acknowledge funding from a core grant from the NIH to one or several African IeDEA regions, and these publications have been cited over 10 000 times. Multiregional projects are developed in IeDEA working groups, which currently address eight clinical areas: (i) cancer, (ii) ART outcomes, (iii) hepatitis, (iv) mental health, (v) mother-infant and paediatrics, (vi) renal disease, (vii) substance use and (viii) tuberculosis. Multiregional research concepts are discussed in the Executive Committee of IeDEA, revised and approved or rejected. In recent years, several analyses were done in collaboration with WHO or UNAIDS.^{21–23} The number of publications reporting multiregional analyses from several African IeDEA regions increased over time, from one such publication in 2007 to 24 multiregional publications in 2018. Some of the key studies are summarised below, with a focus on more recent and on multiregional analyses.

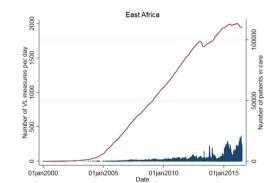
Treatment outcomes in adults, adolescents, children and pregnant women

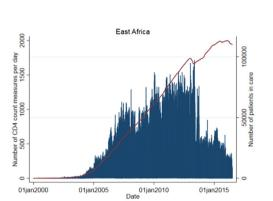
Several studies examined outcomes in PLWHIV-1 or PLWHIV-2 who initiate ART, including determinants of mortality, of switching to second-line and third-line ART, drug resistance, loss to follow-up and the immunological and virological response to different ART regimens.^{24–37} For example, the African IeDEA regions contributed importantly to a large-scale analysis of outcomes in adolescents living with perinatally acquired HIV, which showed that HIV-associated mortality during adolescence was substantially higher in sub-Saharan Africa, South and Southeast Asia, and South America and the Caribbean than in Europe.³⁶ A similar analysis of adolescents living with HIV showed that mortality and loss to follow-up were worse among those entering care at 15 years or older.³⁷ The authors concluded that adolescents must be evaluated separately from younger children and adults to identify population-specific reasons for death and loss to follow-up.³

Programme-level mortality

It became clear early on during the scale-up of ART in sub-Saharan Africa, that loss to follow-up of patients initiating







01jan2010 Date

01jan2005

Central Africa

10000 20000 Number of patients in care

01jan2015

6

500

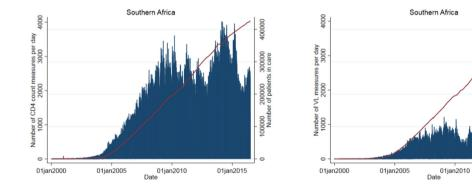
day 400

300 300

Number of CD4 count 100 200

0

01jan2000



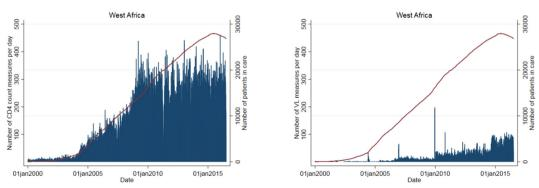


Figure 2 Daily number of CD4 cell counts and viral load (VL) measurements over time (bar chart) and the number of patients in care (red line).

400000

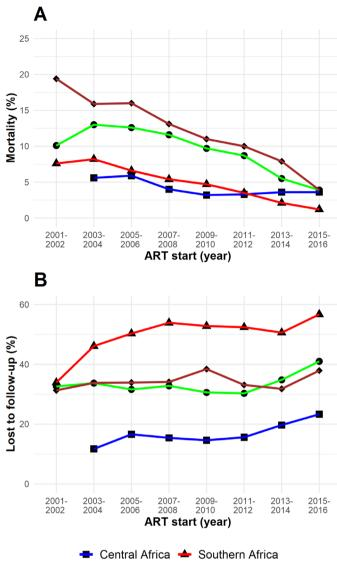
300000

000 200000 300000 Number of patients in care

01jan2015

	Central Africa	al Africa							East Airica	rica						
	2001- 2002	2003- 2004	2005- 2006	2007- 2008	2009- 2010	2011- 2012	2013- 2014	2015- 2016	2001- 2002	2003- 2004	2005- 2006	2007- 2008	2009- 2010	2011- 2012	2013- 2014	2015- 2016
No of patients	I	927	2766	4930	4848	5574	6048	5423	819	6710	27 614	33 290	39 674	46 578	44 834	38 905
NRTI																
FTC+TDF	I	1.2	4.4	0.8	3.5	5.0	6.6	9.2	0.8	5.4	0.3	1.0	0.9	1.1	1.4	0.7
3TC+TDF	I	6.4	4.1	3.9	34.4	49.7	60.1	76.5	2.7	5.0	1.1	2.3	9.3	55.1	77.5	89.7
3TC+D4T	I	60.0	55.6	33.7	8.8	2.7	0.1	0.0	78.9	80.0	83.2	54.1	37.4	3.0	0.5	0.1
3TC+AZT	I	29.6	32.7	54.9	48.6	35.9	27.0	6.6	14.0	9.0	14.8	41.8	46.4	35.3	16.6	6.4
3TC+ABC	I	1.1	1.4	2.1	2.8	4.1	5.1	7.3	0.6	0.3	0.4	0.8	5.9	5.4	4.0	3.2
Other	I	1.8	1.8	4.7	1.9	2.6	1.1	0.4	3.1	0.4	0.2	0.1	0.2	0.1	0.0	0.0
NNRTI																
NVP	I	64.1	65	73.6	66.6	49.2	22.5	6.3	73.1	82.6	80.9	76.4	72.2	50.4	21.3	8.1
EFV	I	35.7	34.3	25.8	32.9	50.1	76.9	93.4	24.8	15.4	17.7	22.6	27.2	49.3	78.4	91.5
Other	I	0.2	0.7	0.7	0.5	0.7	0.6	0.2	2.0	2.0	1.4	1.0	0.6	0.3	0.4	0.4
	Southern Africa	n Africa								West Africa	rica					
	2001- 2002	2003- 2004	2005- 2006	2007- 2008	2009- 2010	2011- 2012	- 2013- 2014		2015- 2016	2001- 2 2002 2	2003- 2 2004 2	2005- 20 2006 20	2007- 2009- 2008 2010	2011- 2012	2013- 2014	2015- 2016
No. of patients	1345	19 434	4 86 775	5 122 953	146 4	161 014		182 330 1	179 424	822 3	3533 6	6348 64	6490 7748	6836	6136	4451
NRTI																
FTC+TDF	2.0	0.5	0.5	17.4	24.9	34.4	62.2		51.9	0.6	0.0	0.1 1	1.5 11.5	17.6	11.5	11.6
3TC+TDF	2.5	1.1	1.1	2.1	17.1	33.5	22.2		40.3	0.0	0.0	0.2 0	0.6 3.5	10.3	32.1	55.3
3TC+D4T	37.2	47.7	55.3	49.5	36.5	15.3	3.4	4	0.2	39.2 4	46.8 5	51.6 42.6	.6 21.6	4.8	0.6	0.0
3TC+AZT	47.0	39.7	27.7	16.2	10.7	8.7	6.8	3	2.5	35.7 3	39.7 4	43.3 51.0	.0 46.2	53.4	49.3	22.5
3TC+ABC	0.7	0.2	0.3	1.2	5.0	6.0	4.9	6	5.0	0.2	0.1	0.4 0	0.9 0.9	4.1	5.8	10.3
Other	10.6	10.9	15.1	13.6	5.8	2.2	0.5	LC	0.1	24.3 1	13.4	4.5 3.	.4 16.3	9.8	0.6	0.3
NNRTI																
NVP	51.1	58.1	64.8	55.4	47.2	36.7	15.6	6	3.7	10.1 1	12.0 4	40.9 46.1	.1 50.2	47.0	36.1	15.0
EFV	43.7	37.8	31.4	41.5	50.0	61.2	82.4		93.9	50.1 6	60.6 4	46.7 44.4	.4 39.7	41.5	53.8	70.7
Other	5.2	4.1	3.7	3.1	2.9	2.1	1.9	6	2.4	39.8 2	27.4 1	12.5 9	9.6 10.2	11.5	10.1	14.3

6



🗢 Eastern Africa 🔶 Western Africa

Figure 3 Trends in mortality (A) and loss to follow (B), 2001 to 2016. ART, antiretroviral therapy.

ART was substantial,³⁸ and that mortality among patients lost was higher than among patients remaining in care.³⁹ Ignoring loss to follow-up might thus bias programmelevel estimates of mortality, and much effort has gone into correcting programme-level mortality for loss to follow-up.^{40–46} For example, an analysis of all four African regions showed that when analysing the uncorrected data observed in the clinics, 52% of adults and children were retained on ART, 42% were lost to follow-up and 6% had died 5 years after ART initiation.⁴⁶ After accounting for undocumented deaths and self-transfers, an estimated 67% of patients were retained on ART, 19% had stopped ART and 15% had died.⁴⁶

Coinfections and comorbidities

IeDEA investigators have examined the prevalence and impact of coinfection with hepatitis B and C, and the epidemiology of different cancers and of (multidrug resistant) tuberculosis, renal disease and of mental illness.^{8 47-58} For example, an analysis of IeDEA data and data from the Collaboration of Observational HIV Epidemiological Research in Europe (COHERE)⁵⁹ showed that children living with HIV from sub-Saharan Africa, but not those from Europe or Asia had a high risk of developing Kaposi sarcoma after starting ART.58 Similarly, a recent analysis of IeDEA and COHERE data showed that compared with European women, rates of cervical cancer were 11 times higher in South Africa.⁵⁰ A recent multiregional study of multidrug resistant tuberculosis included HIV-positive and HIV-negative adults with tuberculosis from seven high-burden countries (Côte d'Ivoire, Democratic Republic of the Congo, Kenya, Nigeria, South Africa, Peru and Thailand). Molecular or phenotypic drug susceptibility testing was done locally and at a reference laboratory. The results showed that inaccurate local drug susceptibility testing led to undertreatment of drugresistant tuberculosis and increased mortality.⁵⁴

Challenge of 'Treat All'

Nearly all countries in sub-Saharan Africa have now adopted national polices to offer ART to all PLWHIV regardless of CD4 cell count or clinical stage ('Treat All'), in order to meet the UNAIDS 90-90-90 targets. In 2011, Malawi was one of the first countries to implement such a strategy for the prevention of mother-to-child transmission, recommending ART for pregnant and breastfeeding women living with HIV, regardless of CD4 cell count or WHO clinical stage ('Option B+'). An IeDEA analysis of the Malawian experience showed that poor retention in care was a problem in many facilities, with early loss to follow-up particularly high in facilities with a high patient volume and in patients who start ART during pregnancy on the day of HIV diagnosis.³⁵ More recently, IeDEA investigators used regression discontinuity analysis to examine changes in rapid HIV treatment initiation after national 'Treat All' policy adoption in six countries (Burundi, Kenya, Malawi, Rwanda, Uganda and Zambia).⁶⁰ They showed a strong and sustained effect of the adoption of 'Treat All' policies on ART initiation within 30 days of enrollment in HIV care in all six countries.⁶⁰

Future plans

At the end of 2018, IeDEA published a consensus statement⁶¹ and a journal supplement⁶² on research priorities to inform the implementation of the 'Treat All' policy in children and adolescents,⁶³ pregnant and postpartum women,⁶⁴ and for mental health, substance use⁶⁵ and drug resistance.⁶⁶ These documents will guide IeDEA's future research agenda in sub-Saharan Africa. Furthermore, the creation of an IeDEA Sentinel Research Network will facilitate the collection of detailed data in selected IeDEA sites on cardiometabolic risk factors (eg, hypertension, diabetes and dyslipidaemia) liver disease (liver fibrosis and steatosis), mental health and substance use. In the East and Southern African regions, pharmacovigilance in pregnancy is being developed to assess the impact of ART on birth outcomes. A project involving all four African regions studies the cascade of screening for cervical cancer, while the establishment of the South African HIV Cancer Match (SAM) study of over 10 million PLWHIV, from linkage of national laboratory with cancer registry data, will allow the study of less common cancers. Finally, the creation of a drug resistance database as a central repository for resistance tests performed in routine clinical care is another planned addition.

COLLABORATIONS

The African regions of IeDEA have collaborated and continue to encourage collaborations with other consortia, cohort collaborations, the HIV modelling community and public health agencies as well as individuals wishing to use IeDEA data. Examples include work with COHERE,^{50 58 67 68} the Collaborative Initiative for Paediatric HIV Education and Research^{36 69} or the Measurement and Surveillance of HIV Epidemics consortium²² as well as UNAIDS^{22 23} and WHO.²¹ Further collaborations are welcome. Investigators wishing to work with the IeDEA data should contact the teams at the regional data centres (see www.iedea.org for contact details) and send a concept sheet for the analyses they are interested in performing and the variables that would be required. Anyone wishing to work with IeDEA must sign a data-use agreement.

Author affiliations

¹Institute of Social and Preventive Medicine, University of Bern, Bern, Switzerland ²Departments of Medicine and Epidemiology & Population Health, Albert Einstein College of Medicine, Bronx, New York, USA

³French National Research Institute for Sustainable Development (IRD), Inserm, UMR 1219, University of Bordeaux, Bordeaux, France

⁴Institute for Implementation Science in Population Health, City University of New York, New York, New York, USA

⁵Graduate School of Public Health and Health Policy, City University of New York, New York, New York, USA

⁶Department of Biostatistics, Indiana University School of Medicine, Indianapolis, Indiana, USA

⁷Centre for Infectious Disease Epidemiology and Research, School of Public Health and Family Medicine, University of Cape Town, Rondebosch, Western Cape, South Africa

⁸Department of Biomedical Informatics, Vanderbilt University School of Medicine, Nashville, Tennessee, USA

⁹Department of Medicine, Indiana University School of Medicine, Indianapolis, Indiana, USA

Twitter Matthias Egger @eggersnsf

Acknowledgements The authors wish to thank the clinical and administrative staff at the participating clinics. We are grateful to all PLWHIV who contributed to the IeDEA database.

Contributors FC, PMvG and ME conceptualised the study. FC and CHDO performed statistical analyses. FC and ME wrote the first draft of the paper. CHDO, KA, AJ, EB, SB, FD, MAD, SND, KM, BSM, DN, KWK, PMvG and ME contributed to interpreting the data and to the writing and revising of the manuscript.

Funding The International Epidemiology Databases to Evaluate AIDS (IeDEA) is supported by the US National Institutes of Health's National Institute of Allergy and Infectious Diseases, the Eunice Kennedy Shriver National Institute of Child Health and Human Development, the National Cancer Institute, the National Institute of Mental Health, the National Institute on Drug Abuse and Alcoholism, the National Institute of Diabetes and Digestive and Kidney Diseases, the Fogarty International Center, the National Library of Medicine and the Office of the Director: Central

Africa, U01Al096299; East Africa, U01Al069911; Southern Africa, U01Al069924; West Africa, U01Al069919. Informatics resources are supported by the Harmonist project, R24Al124872. ME was supported by special project funding (Grant No. 174281) from the Swiss National Science Foundation.

Map disclaimer The depiction of boundaries on this map does not imply the expression of any opinion whatsoever on the part of BMJ (or any member of its group) concerning the legal status of any country, territory, jurisdiction or area or of its authorities. This map is provided without any warranty of any kind, either express or implied.

Competing interests None declared.

Patient and public involvement Patients and/or the public were not involved in the design, or conduct, or reporting, or dissemination plans of this research.

Patient consent for publication Not required.

Ethics approval The Ethics Committee of the Canton of Bern, the Ethics Committee of the University of Cape Town and the local ethics committees or institutional review boards all approved the use of routine clinical data for research within the IeDEA collaboration. For studies requiring additional data collection, separate ethics approval and study-specific informed consent is sought.

Provenance and peer review Not commissioned; externally peer reviewed.

Data availability statement Data are available upon reasonable request. Investigators wishing to work with IeDEA data should contact the regional data centres (see www.iedea.org) and send a concept sheet for the analyses they are interested in performing and the variables that would be required. See www. iedeades.org for list of variables. Those wishing to work with the data must sign a data-use agreement.

Open access This is an open access article distributed in accordance with the Creative Commons Attribution 4.0 Unported (CC BY 4.0) license, which permits others to copy, redistribute, remix, transform and build upon this work for any purpose, provided the original work is properly cited, a link to the licence is given, and indication of whether changes were made. See: https://creativecommons.org/ licenses/by/4.0/.

ORCID iD

Matthias Egger http://orcid.org/0000-0001-7462-5132

REFERENCES

- UNAIDS. *Global AIDS update 2016*. Geneva, Switzerland, 2016.
 UNAIDS. Unaids data, 2018. Available: https://www.aidsdatahub.org/ unaids-data-2018-unaids-2018
- 3 UNAIDS. 90-90-90: an ambitious treatment target to help end the AIDS epidemic. Geneva, Switzerland, 2014.
- 4 UNAIDS. Unaids data, 2019. Available: https://www.unaids.org/en/ resources/documents/2019/2019-UNAIDS-data [Accessed 16 Jan 2020].
- 5 Egger M, Ekouevi DK, Williams C, et al. Cohort profile: the International epidemiological databases to evaluate AIDS (IeDEA) in sub-Saharan Africa. Int J Epidemiol 2012;41:1256–64.
- 6 Harris PA, Taylor R, Minor BL, et al. The REDCap Consortium: building an international community of software platform partners. J Biomed Inform 2019;95:103208.
- 7 Duda SN, Farr AM, Lindegren ML, et al. Characteristics and comprehensiveness of adult HIV care and treatment programmes in Asia-Pacific, sub-Saharan Africa and the Americas: results of a site assessment conducted by the International epidemiologic databases to evaluate AIDS (IeDEA) collaboration. *J Int AIDS Soc* 2014;17:19045.
- 8 Parcesepe AM, Mugglin C, Nalugoda F, *et al.* Screening and management of mental health and substance use disorders in HIV treatment settings in low- and middle-income countries within the global IeDEA Consortium. *J Int AIDS Soc* 2018;21:e25101.
- 9 Ballif M, Nhandu V, Wood R, et al. Detection and management of drug-resistant tuberculosis in HIV-infected patients in lower-income countries. Int J Tuberc Lung Dis 2014;18:1327–36.
- 10 Fenner L, Forster M, Boulle A, et al. Tuberculosis in HIV programmes in lower-income countries: practices and risk factors. Int J Tuberc Lung Dis 2011;15:620–7.
- 11 Ballif M, Renner L, Claude Dusingize J, et al. Tuberculosis in pediatric antiretroviral therapy programs in low- and middle-income countries: diagnosis and screening practices. J Pediatric Infect Dis Soc 2015;4:30–8.

- 12 Horner M-J, Chasimpha S, Spoerri A, *et al.* High cancer burden among antiretroviral therapy users in Malawi: a record linkage study of observational human immunodeficiency virus cohorts and cancer registry data. *Clin Infect Dis.*
- 13 Dhokotera T, Bohlius J, Spoerri A, et al. The burden of cancers associated with HIV in the South African public health sector, 2004-2014: a record linkage study. *Infect Agent Cancer* 2019;14:12.
- 14 Boulle A, Schomaker M, May MT, et al. Mortality in patients with HIV-1 infection starting antiretroviral therapy in South Africa, Europe, or North America: a collaborative analysis of prospective studies. PLoS Med 2014;11:e1001718.
- 15 Davies M-A, Tsondai P, Tiffin N, et al. Where do HIV-infected adolescents go after transfer? - Tracking transition/transfer of HIV-infected adolescents using linkage of cohort data to a health information system platform. J Int AIDS Soc 2017;20:21668.
- 16 WHO. Consolidated guidelines on the use of antiretroviral drugs for treating and preventing HIV infection: recommendations for a public health approach. Geneva, Switzerland, 2013.
- 17 PEPFAR. PEPFAR 2018 country operational plan guidance for standard process countries table of contents 2018.
- 18 Cottrell ML, Hadzic T, Kashuba ADM, *et al.* And Drug-Interaction profile of the integrase inhibitor dolutegravir. *Clin Pharmacokinet* 2013;52:981–94.
- 19 Mesplède T, Quashie PK, Osman N, et al. Viral fitness cost prevents HIV-1 from evading dolutegravir drug pressure. *Retrovirology* 2013;10:22.
- 20 Zash R, Holmes L, Diseko M, et al. Neural-Tube defects and antiretroviral treatment regimens in Botswana. N Engl J Med 2019;381:NEJMoa1905230:827–40.
- 21 Zaniewski E, Tymejczyk O, Kariminia A, et al. leDEA-WHO Research-Policy collaboration: contributing real-world evidence to HIV progress reporting and Guideline development. J Virus Erad 2018;4:9–15.
- 22 Anderegg N, Johnson LF, Zaniewski E, et al. All-Cause mortality in HIV-positive adults starting combination antiretroviral therapy: correcting for loss to follow-up. AIDS 2017;31 Suppl 1:S31–40.
- 23 Mahy M, Penazzato M, Ciaranello A, et al. Improving estimates of children living with HIV from the spectrum AIDS impact model. AIDS 2017;31 Suppl 1:S13–22.
- 24 Davies M-A, May M, Bolton-Moore C, *et al.* Prognosis of children with HIV-1 infection starting antiretroviral therapy in southern Africa. *Pediatr Infect Dis J* 2014;33:608–16.
- 25 Petersen ML, Tran L, Geng EH, et al. Delayed switch of antiretroviral therapy after virologic failure associated with elevated mortality among HIV-infected adults in Africa. AIDS 2014;28:2097–107.
- 26 Tchounga BK, Hønge BL, Eholie SP, et al. Effect of sex and age on outcomes among HIV-2-infected patients starting antiretroviral therapy in West Africa. AIDS 2016;30:2707–14.
- 27 Giles ML, Achhra AC, Abraham AG, *et al.* Sex-based differences in antiretroviral therapy initiation, switching and treatment interruptions: global overview from the International epidemiologic databases to evaluate AIDS (IeDEA). *J Int AIDS Soc* 2018;21:e25149.
- 28 Haas AD, Keiser O, Balestre E, et al. Monitoring and switching of first-line antiretroviral therapy in adult treatment cohorts in sub-Saharan Africa: collaborative analysis. Lancet HIV 2015;2:e271–8.
- 29 Chimbetete C, Katzenstein D, Shamu T, et al. Hiv-1 drug resistance and third-line therapy outcomes in patients failing second-line therapy in Zimbabwe. Open Forum Infect Dis 2018;5:1–8.
- 30 Wools-Kaloustian K, Marete I, Ayaya S, *et al*. Time to first-line art failure and time to second-line art switch in the IeDEA pediatric cohort. *J Acquir Immune Defic Syndr* 2018;78:221–30.
- 31 Charpentier C, Eholié S, Anglaret X, et al. Genotypic resistance profiles of HIV-2-treated patients in West Africa. AIDS 2014;28:1161–9.
- 32 Kiragga AN, Lok JJ, Musick BS, *et al.* Cd4 trajectory adjusting for dropout among HIV-positive patients receiving combination antiretroviral therapy in an East African HIV care centre. *J Int AIDS Soc* 2014;17:18957.
- 33 Geng EH, Neilands TB, Thièbaut R, et al. CD41 T cell recovery during suppression of HIV replication: an international comparison of the immunological efficacy of antiretroviral therapy in North America, Asia and Africa. Int J Epidemiol 2015;44:251–63.
- 34 Technau K-G, Schomaker M, Kuhn L, et al. Virologic response in children treated with abacavir-compared with stavudine-based antiretroviral treatment: a South African multi-cohort analysis. *Pediatr Infect Dis J* 2014;33:617–22.
- 35 Tenthani L, Haas AD, Tweya H, et al. Retention in care under universal antiretroviral therapy for HIV-infected pregnant and breastfeeding women ('Option B+') in Malawi. AIDS 2014;28:589–98.
- 36 Collaborative Initiative for Paediatric HIV Education and Research (CIPHER) Global Cohort Collaboration, Slogrove AL, Schomaker M, et al. The epidemiology of adolescents living with perinatally

acquired HIV: a cross-region global cohort analysis. *PLoS Med* 2018;15:e1002514.

- 37 Kariminia A, Law M, Davies M-A, et al. Mortality and losses to followup among adolescents living with HIV in the IeDEA global cohort collaboration. J Int AIDS Soc 2018;21:e25215.
- 38 Rosen S, Fox MP, Gill CJ. Patient retention in antiretroviral therapy programs in sub-Saharan Africa: a systematic review. *PLoS Med* 2007;4:e298.
- 39 Brinkhof MWG, Pujades-Rodriguez M, Egger M. Mortality of patients lost to follow-up in antiretroviral treatment programmes in resourcelimited settings: systematic review and meta-analysis. *PLoS One* 2009;4:e5790.
- 40 Geng EH, Odeny TA, Lyamuya RE, *et al.* Estimation of mortality among HIV-infected people on antiretroviral treatment in East Africa: a sampling based approach in an observational, multisite, cohort study. *Lancet HIV* 2015;2:e107–16.
- 41 An M-W, Frangakis CE, Yiannoutsos CT. Choosing profile doublesampling designs for survival estimation with application to president's emergency plan for AIDS relief evaluation. *Stat Med* 2014;33:2017–29.
- 42 Schomaker M, Gsponer T, Estill J, et al. Non-ignorable loss to followup: correcting mortality estimates based on additional outcome ascertainment. Stat Med 2014;33:129–42.
- 43 Brinkhof MWG, Spycher BD, Yiannoutsos C, *et al.* Adjusting mortality for loss to follow-up: analysis of five art programmes in sub-Saharan Africa. *PLoS One* 2010;5:e14149–8.
- 44 Egger M, Spycher BD, Sidle J, et al. Correcting mortality for loss to follow-up: a nomogram applied to antiretroviral treatment programmes in sub-Saharan Africa. PLoS Med 2011;8:e1000390.
- 45 Yiannoutsos CT, Johnson LF, Boulle A, et al. Estimated mortality of adult HIV-infected patients starting treatment with combination antiretroviral therapy. Sex Transm Infect 2012;88 Suppl 2:i33–43.
- 46 Haas AD, Zaniewski E, Anderegg N, *et al.* Retention and mortality on antiretroviral therapy in sub-Saharan Africa: collaborative analyses of HIV treatment programmes. *J Int AIDS Soc* 2018;21:e25084.
- 47 Hector J, Vinikoor M, Chilengi R, *et al.* No impact of hepatitis B virus infection on early mortality among human immunodeficiency virus-infected patients in southern Africa. *Clin Infect Dis* 2018;67:1310–1.
- 48 Wandeler G, Mulenga L, Hobbins M, et al. Absence of active hepatitis C virus infection in human immunodeficiency virus clinics in Zambia and Mozambique. Open Forum Infect Dis 2016;3:ofw049.
- Jaquet A, Wandeler G, Nouaman M, *et al.* Alcohol use, viral hepatitis and liver fibrosis among HIV-positive persons in West Africa: a crosssectional study. *J Int AIDS Soc* 2017;19:21424.
 Rohner E, Bütikofer L, Schmidlin K, *et al.* Cervical cancer risk in
- 50 Rohner E, Bütikofer L, Schmidlin K, et al. Cervical cancer risk in women living with HIV across four continents: a multicohort study. Int J Cancer 2020;146:601–9.
- 51 Brown SA, Abbas S, Davies M-A, *et al.* Brief report: pediatric cancer burden and treatment resources within the pediatric IeDEA Consortium. *J Acquir Immune Defic Syndr* 2017;76:60–4.
- 52 Semeere A, Wenger M, Busakhala N, et al. A prospective ascertainment of cancer incidence in sub-Saharan Africa: the case of Kaposi sarcoma. Cancer Med 2016;5:914–28.
- 53 Carlucci JG, Blevins Peratikos M, Kipp AM, *et al.* Tuberculosis treatment outcomes among HIV/TB-Coinfected children in the International epidemiology databases to evaluate AIDS (IeDEA) network. *J Acquir Immune Defic Syndr* 2017;75:156–63.
- 54 Zürcher K, Ballif M, Fenner L, et al. Drug susceptibility testing and mortality in patients treated for tuberculosis in high-burden countries: a multicentre cohort study. *Lancet Infect Dis* 2019;19:298–307.
- 55 Gygli SM, Keller PM, Ballif M, et al. Whole-Genome Sequencing for Drug Resistance Profile Prediction in Mycobacterium tuberculosis. Antimicrob Agents Chemother 2019;63:e02175–18.
- 56 Zürcher K, Ballif M, Kiertiburanakul S, et al. Diagnosis and clinical outcomes of extrapulmonary tuberculosis in antiretroviral therapy programmes in low- and middle-income countries: a multicohort study. J Int AIDS Soc 2019;22:e25392.
- 57 Mulenga L, Musonda P, Mwango A, et al. Effect of baseline renal function on tenofovir-containing antiretroviral therapy outcomes in Zambia. *Clin Infect Dis* 2014;58:1473–80.
- 58 et alPediatric AIDS-Defining Cancer Project Working Group for leDEA Southern Africa, TApHOD, and COHERE in EuroCoord. Kaposi sarcoma risk in HIV-infected children and adolescents on combination antiretroviral therapy from sub-Saharan Africa, Europe, and Asia. *Clin Infect Dis* 2016;63:ciw519:1245–53.
- 59 Chêne G, Phillips A, Costagliola D, *et al.* Cohort profile: collaboration of observational HIV epidemiological research Europe (COHERE) in EuroCoord. *Int J Epidemiol* 2017;46:797.
- 60 Tymejczyk O, Brazier E, Yiannoutsos CT, et al. Changes in rapid HIV treatment initiation after national "treat all" policy adoption in 6 sub-

Open access

Saharan African countries: Regression discontinuity analysis. *PLoS Med* 2019;16:e1002822.

- 61 Yotebieng M, Brazier E, Addison D, *et al.* Research priorities to inform "Treat All" policy implementation for people living with HIV in sub-Saharan Africa: a consensus statement from the International epidemiology Databases to Evaluate AIDS (IeDEA). *J Int AIDS Soc* 2019;22:e25218.
- 62 Nash D, Yotebieng M, Sohn AH. Treating all people living with HIV in sub-Saharan Africa: a new era calling for new approaches. *J Virus Erad* 2018;4:1–4.
- 63 Enane LA, Davies M-A, Leroy V, et al. Traversing the cascade: urgent research priorities for implementing the 'treat all' strategy for children and adolescents living with HIV in sub-Saharan Africa. J Virus Erad 2018;4:40–6.
- 64 Abuogi LL, Humphrey JM, Mpody C, *et al.* Achieving UNAIDS 90-90-90 targets for pregnant and postpartum women in sub-Saharan Africa: progress, gaps and research needs. *J Virus Erad* 2018;4:33–9.

- 65 Lancaster KE, Hetrick A, Jaquet A, *et al.* Substance use and universal access to HIV testing and treatment in sub-Saharan Africa: implications and research priorities. *J Virus Erad* 2018;4:26–32.
- 66 de Waal R, Lessells R, Hauser A, et al. Hiv drug resistance in sub-Saharan Africa: public health questions and the potential role of realworld data and mathematical modelling. J Virus Erad 2018;4:55–8.
- 67 Panayidou K, Davies M-A, Anderegg N, *et al.* Global temporal changes in the proportion of children with advanced disease at the start of combination antiretroviral therapy in an era of changing criteria for treatment initiation. *J Int AIDS Soc* 2018;21:e25200.
- 68 Anderegg N, Panayidou K, Abo Yet al. Global trends in CD4 cell count at the start of antiretroviral therapy: collaborative study of treatment programs. *Clin Infect Dis* 2018;66:893–903.
- 69 Collaborative Initiative for Paediatric HIV Education and Research (CIPHER) Global Cohort Collaboration. Incidence of switching to second-line antiretroviral therapy and associated factors in children with HIV: an international cohort collaboration. *Lancet HIV* 2019;6:e105–15.