New Jersey Institute of Technology Digital Commons @ NJIT

Civil and Environmental Engineering Syllabi

NJIT Syllabi

Fall 2020

# CE 341A-101: Soil Mechanics Lab

Catarina Baptista Pereira

Follow this and additional works at: https://digitalcommons.njit.edu/ce-syllabi

### **Recommended Citation**

Pereira, Catarina Baptista, "CE 341A-101: Soil Mechanics Lab" (2020). *Civil and Environmental Engineering Syllabi*. 443.

https://digitalcommons.njit.edu/ce-syllabi/443

This Syllabus is brought to you for free and open access by the NJIT Syllabi at Digital Commons @ NJIT. It has been accepted for inclusion in Civil and Environmental Engineering Syllabi by an authorized administrator of Digital Commons @ NJIT. For more information, please contact digitalcommons@njit.edu.

# NEW JERSEY INSTITUTE OF TECHNOLOGY

#### CIVIL AND ENVIRONMENTAL ENGINEERING DEPARTMENT

# CE 341A - Soil Mechanics Laboratory (Online course)

 Text:
 Das, Braja, Soil Mechanics Laboratory Manual, 9th Edition, Oxford University Press, ISBN: 9780190209667

 Catarina Pereira, e-mail – cb373@njit.edu

**Instructors:** Catalina Petera, e-mail – c0375@njit.edu Ehsan Mehryaar, e-mail – em355@njit.edu

Corequisite: <u>CE 341</u>. Students perform basic experiments in soil mechanics

#### **Course Objectives**

1. Learn index properties of soils and laboratory methods of soil classification,

- 2. Learn Compaction and hydraulic conductivity tests
- 3. Learn principles of Consolidation and shear strength and
- 4. Learn to design and analyze a custom experiment

#### **Course Outline**

Class (week of)	Lab Experiment*	Chapter #
1 (August 31)	Orientation	Notes
2 (September 7)	Sieve Analysis	4
2 (September 14)	Hydrometer Analysis (combined report with sieve analysis)	5
2 (September 21)	Atterberg Limits (combined report with sieve analysis and hydrometer)	6,8
3 (September 28)	Field Compaction (Sand Cone Method)	11
3 (October 5)	Standard Proctor Compaction	10
4 (October 12)	Constant Head Permeability Test	13
5 (October 19)	Custom Design Experiment	Handout
6 (October 26)	Consolidation Test	17
6 (November 2)	Consolidation Calculations	17
6 (November 9)	Consolidation Write Up	17
7 (November 16)	Unconfined Compression Test	16
7 (November 16)	Direct Shear Test – No introduction and no report	15
To be scheduled	Make up <u>missed</u> experiment	

\* Some modifications to schedule may be required to ensure that the laboratory sessions follow the lectures. # Indicates the experiment number in the laboratory manual (<u>9th Edition</u>).

Fall 2020

#### **Policies and Instructions**

- 1. The course is designed to be delivered online in synchronous mode and the class meetings will be held by using WebEx software.
- 2. Attendance is mandatory and students must be in the "room" on time (The TA or Professor will call by each name of the students during the online session).
- 3. Official documents regarding missing classes must be submitted to the Dean of Students and Campus Life Office to be subjected of approval.
- 4. If the instructor sees any wrong behavior, all involved students will be asked to leave the online class and the report will be graded as zero.
- 5. Please read the laboratory manual and the handouts, if provided (NJIT online system), before coming to class.
- 6. Individual Reports. Each member will hand in an individual laboratory report that reflects their individual analysis and commentaries. Group reports are not allowed.
- 7. The reports are always uploaded on the system used by NJIT by the students. If online system is not working, an email must be sent to the TA regarding this issue; however, the report must be sent by email on time. If not delivered on time, a late penalty will be applied.
- 8. Emails must include in the subject: [CE 341A] "main purpose of the email".
- 9. The online classes can be recorded by the TA or Professor and can be shared with the students at the NJIT online system.
- 10. If any modifications or deviations from the syllabus throughout the semester are made, the students will be notified through online system.

#### Format and Basis of Grading of Laboratory Reports

Introduction <sup>1</sup>	10%
Attendance <sup>2</sup>	15%
Cover Page <sup>3</sup>	5%
Sample Calculations <sup>4</sup>	10%
Results including graphs and tables <sup>5</sup>	20%
Discussion <sup>6</sup>	20%
Summary and Conclusions <sup>7</sup>	10%
References <sup>8</sup>	2%
Quality of Presentation, graphs, tables etc.	8%
Total	100%

The Assignments must be typed. No double space, font Arial or similar and size 10, justified. Please follow the order of the chapters given in the previous table

Each "Lab Experiment" will have a maximum grade of 100 points (Orientation class and Direct Shear test do not count for final grade). The course grading is based on: Introduction assignment (10% of the grade), Attendance (15% of the grade) and Written document (75% of the grade). Assignments named as report include 15% of attendance and 75% of written document. The grades are formatted with 2 decimals.

overall	min	max
F	0.00	49.99
D	50.00	59.99
С	60.00	64.99
C+	65.00	69.99
В	70.00	79.99
B+	80.00	84.99
А	85.00	100.00

#### Footnotes:

- 1. The Introduction Assignment (1/2 to 1 page) must be written **in your own words (even the procedure)**. References are mandatory, if students use information that was not developed by them (please include the lab manual). The Introduction assignment must be delivered before each class. No partial grade is given if Introduction Assignment is delivered late. In this document, students need to include the information that can answer the following questions:
  - a. Standard number: what is the standard number that is used for this experiment (2 points)
  - b. Introduction: Why we need to perform the experiment (purpose of experiment)? (2 points)
  - c. Procedure: How do we run the experiment, in terms of steps performed? What equipment needs to be used (2 points)
  - d. Conclusions: What kind of results you expect to obtain and how to get them? (3 points)
  - e. References: all references you used to write the document must be in the document (0.5 points)
  - f. Presentation: The document must be presented in an organized and in a neat way (0.5 points)
- 2. Attendance will be taken any time after 10 minutes of starting of class. If students are not on time and if the name of students is called but they do not reply, 15% will be deducted on the final grade of report. Attendance can be taken multiple times during the class, to make sure the student is attending the online class.
- 3. The Cover page should contain title, the name of student, course number and section, date of the class and date of report.
- 4. Show one sample calculation (formulas and values used), similar to that shown in the manual, for each experiment. If you need to use any values of tables/graphs/etc., an explanation must be included. If you use symbols, they must have a label (e.g. "e" is the void ratio).
- 5. Results should include the completed data sheets, tabulated results and/or graphs, and computer output sheets (when applicable). Tables and graphs must have captions and must be well labeled (titles, units, points of interest, tangents, etc.).

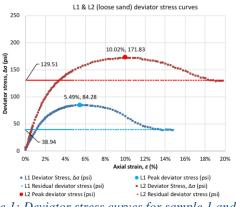
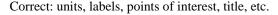
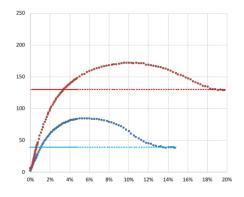


Figure 1: Deviator stress curves for sample 1 and 2





Wrong: missing all important information

Correct table

Table 1: Results obtained per type of sample

ID	Void ratio (-)	Relative density Dr (%)	Confining pressure σ3 (psi)	Deviator stress Δσ (psi)	Peak stresses ratio $\sigma 1/\sigma 3$ (-)	Vol. strain $\Delta V/V$ (%)	Axial strain $\varepsilon$ (%)

Wrong table

ID	e	Dr	σ3	$\Delta \sigma$	σ1/σ3	$\Delta V/V$	Е

-	 	· .	1						1
									ĺ
									1

- 6. In the "Discussion chapter" comment on the accuracy of your results and compare your results with those of others, in identifying your sample of soil and its properties (do <u>not</u> compare your results with other students you <u>must</u> compare your results with scientific articles, journals, books, websites, class notes, etc.). Comment on deviations from the prescribed procedure (do not write the procedure), limitations of equipment, and explanation of sources of error, and how all of these affect (or not) the results. (1 to 2 pages). Specific questions might be asked during the classes that need to be answered accordingly in this chapter. When commenting and/or discussing, the final results must be explained why and how they were achieved.
- 7. In "Conclusion chapter", the students must write a brief summary the laboratory exercise (1 paragraph). The students need to include all final conclusions (values and points of interest that were analyzed in the discussion chapter, type of soil, etc.) (1 paragraph).
- 8. References if any shall be provided in standard ASCE format (see ASCE citation style guide<sup>1</sup>). In the "References chapter", the detailed information of each reference used must be included: if information is used from any website/book/lecture notes/etc., but the credits are not given to the author (in the Report and Introduction assignments), points will be deducted from the report's final grade. There are two types of copying:
  - Direct copying when information is directly copied without changing author's words. Quoting symbols ("XXX") and references must be used
  - Indirect copying when information is rewritten in students' own words. References must be used: e.g. According to Bareither et al. (2008), it is believed...
- 9. Students are not allowed to copy and paste information that it was not developed by them. Students cannot, as well, share their reports to other students, allowing other students to copy from them. Students can change ideas between them in order to write their reports and to improve their social skills and knowledge. However, the students are not allowed to share information that was developed by them, namely reports, excel documents, graphs, tables, equations, formulas, etc.

# "Academic Integrity is the cornerstone of higher education and is central to the ideals of this course and the university. Cheating is strictly prohibited and devalues the degree that you are working on. As a member of the NJIT community, it is your responsibility to protect your educational investment by knowing and following the academic code of integrity policy that is found at: <u>http://www5.njit.edu/policies/sites/policies/files/academic-integrity-code.pdf</u>.

Please note that it is my professional obligation and responsibility to report any academic misconduct to the Dean of Students Office. Any student found in violation of the code by cheating, plagiarizing or using any online software inappropriately will result in disciplinary action. This may include a failing grade of F, and/or suspension or dismissal from the university. If you have any questions about the code of Academic Integrity, please contact the Dean of Students Office at <u>dos@njit.edu</u>"

# In Short:

- Online submission of reports to obtain a grade.
- Individual reports.
- Reports must be written in proper English and with the scientific names learned in classes. If not, points can be deducted.
- Assignments will be due at the date mentioned by Professor (please see the online submission tab at the online system to know the exact hour and date).
- The reports must be uploaded on the online system of NJIT. The TA will note the date and the time of submission. Reports by email are not acceptable, except if the online system is not working properly (keep in mind that the reports sent by email still need to be send on time for students to not lose any points).
- Late Assignments will be subjected to a late penalty. If students do not deliver on time the assignment named "Introduction", no partial credits are given. If students do not deliver on time the assignments named "Report", a penalty of 25% is applied per each late day to the written document only: 1 day late 25% penalty, 2 days late 50% penalty, 3 days late 75% penalty, 4 days late 100% penalty (the report will be scored zero).

<sup>&</sup>lt;sup>1</sup> https://www.canterbury.ac.nz/library/support/citations-and-referencing/asce-citation-style/

• (In)direct copied reports will be score as zero. First occurrence: the students will get a warning, second and next occurrences: the reports will be scored zero and an email will be sent to the Dean of Students.

Strategies, Actions and Assignments	ABET Student Outcomes (1-7)	Program Educational Objectives	Assessment Measures						
Student Learning Outcome 1: Test and analyze the properties of soil.									
Show different test equipment used to measure engineering properties of soils.	1	1	Attendance, class participation.						
Measure engineering properties of soils using different test equipment.	1	1	Attendance, class participation.						
Interpret the test data to obtain engineering properties of soils.	1	1	Attendance, class participation.						
Present the test results in the form of a laboratory report.	3	1, 2	Final report						
Student Learning O	utcome 2: Determine	anges of numerical va	lues expected from soil tests.						
Interpret the test data to obtain engineering properties of soil.	б	1	Attendance, class participation.						
Compare the calculated results with typical soil data.	6 1		Final report						
Present the test results in the form of a lab report	3	1, 2	Final report						
•	utcome 3: Recognize l	now to use those prope	rties in geotechnical designs.						
Compare the calculated results with typical soil data.	1	1	Final report.						
Present the test results in the form of a laboratory report.	3	1, 2	Final report.						
Student Learning Outcome 4: Design and complete a custom experiment, analyze data and draw conclusions.									
Based on the experience gained, plan a set of tests that will yield answers to the problem at hand.		1	Verbally presenting their approach and solution to the instructor and final report.						

# Outcomes Course Matrix - CE 341A Soil Mechanics Laboratory

#### **CEE Mission, Program Educational Objectives and Student Outcomes**

The mission of the Department of Civil and Environmental Engineering is:

- 1. to educate a diverse student body to be employed in the engineering profession
- 2. to encourage research and scholarship among our faculty and students
- 3. to promote service to the engineering profession and society

Our program educational objectives are reflected in the achievements of our recent alumni:

1 -Engineering Practice: Alumni will successfully engage in the practice of civil engineering within industry, government, and private practice, working toward sustainable solutions in a wide array of technical specialties including construction, environmental, geotechnical, structural, transportation, and water resources.

2 - Professional Growth: Alumni will advance their skills through professional growth and development activities such as graduate study in engineering, research and development, professional registration and continuing education; some graduates will transition into other professional fields such as business and law through further education.

3 -Service: Alumni will perform service to society and the engineering profession through membership and participation in professional societies, government, educational institutions, civic organizations, charitable giving and other humanitarian endeavors.

Our Student Outcomes are what students are expected to know and be able to do by the time of their graduation:

- 1. an ability to identify, formulate and solve complex engineering problems by applying principles of engineering, science and mathematics
- 2. an ability to apply engineering design to produce solutions that meet specified needs with consideration of public health, safety and welfare, as well as global, cultural, social, environmental and economic factors
- 3. an ability to communicate effectively with a range of audiences
- 4. an ability to recognize ethical and professional responsibilities in engineering situations and make informed judgments, which must consider the impact of engineering solutions in global, economic, environmental and societal contexts
- 5. an ability to function effectively on a team whose members together provide leadership, create a collaborative and inclusive environment, establish goals, plan tasks and meet objectives
- 6. an ability to develop and conduct appropriate experimentation, analyze and interpret data and use engineering judgment to draw conclusions
- 7. an ability to acquire and apply new knowledge as needed, using appropriate learning strategies

Revised: 2/13/18