Georgia Southern University

Digital Commons@Georgia Southern

Armstrong Women's Volleyball Team Archives

Armstrong Women's Volleyball Archives

2013

2013 AASU Volleyball Guide

Armstrong State University

Follow this and additional works at: https://digitalcommons.georgiasouthern.edu/armstrong-volley-wmn-team

This media guide is brought to you for free and open access by the Armstrong Women's Volleyball Archives at Digital Commons@Georgia Southern. It has been accepted for inclusion in Armstrong Women's Volleyball Team Archives by an authorized administrator of Digital Commons@Georgia Southern. For more information, please contact digitalcommons@georgiasouthern.edu.



2013 Armstrong Roster





2013 Armstrong Volleyball Squad: Standing (l-r): Carina Marinho, Taylor Permenter, Kristen Holmes, Rachel Thompson, Emily Wylie, Paige Gocke, Kim Brody, Stephanie Sfara, Anna Jones. Kneeling (l-r): Jessica Santaniello, Katie Broderick, Megan Pando, Kayla Berns, Christina Chow, Caitlynn King, Brittany Hereth, Morgan Hill.

2012 Armstrong Atlantic State University Pirate Volleyball Roster

#	NAME	YR	CL	POS.	HOMETOWN / SCHOOL
1	Rachel Thompson	6-3	Fr.	MH	St. Mary's, Ga. / Camden County HS
2	Kim Brody	6-0	Fr.	OH	Dacula, Ga. / Mill Creek HS
3	Megan Pando	5-8	Sr.	S	Oviedo, Fla. / Oviedo HS
4	Katie Broderick	5-6	Jr.	Lib	Savannah, Ga. / St. Vincent's Academy
5	Jessica Santaniello	5-9	Sr.	OH	Boca Raton, Fla. / West Boca HS
6	Anna Jones	5-10	Soph.	OH	Marietta, Ga. / Kell HS
7	Taylor Permenter	6-0	Jr.	MH	Jacksonville, Fla. / Pennsylvania
8	Stephanie Sfara	5-9	Jr.	OH	Boardman, Ohio / Boardman HS
11	Morgan Hill	5-7	Jr.	Lib	West Palm Beach, Fla. / Pasco Hernando CC
12	Emily Wylie	6-4	Fr.	OH	Gillsville, Ga. / Mill Creek HS
13	Caitlynn King	5-9	Fr.	S	Fairfax, Va. / W.T. Woodson HS
14	Kayla Berns	5-4	Fr.	S	Augusta, Ga. / Greenbrier HS
16	Christina Chow	5-4	Sr.	Lib	Brunswick, Ga. / Glynn Academy
17	Paige Gocke	6-2	Fr.	OH	Fayetteville, Ark. / Fayetteville HS
18	Brittany Hereth	5-11	Fr.	OH/Lib	Alpharetta, Ga. / King's Academy
19	Kristen Holmes	6-2	Sr.	MH	Flowery Branch, Ga. / Oglethorpe
21	Carina Marinho	6-0	Jr.	OH/RS	Belo Horizonte, Brazil / Universidade FUMEC

HEAD COACH: Will Condon (Clemson, '96)

Assistant Coach: Alli Arbogast (South Florida, '10)

T ABLE OF C ONTENTS

CONTENTS

Armstrong Atlantic State University	2
Armstrong Administration	
Armstrong Athletic Staff	
Armstrong Athletic Training	
Head Coach Will Condon	
Assistant Coach Alli Arbogast	7
2013 Season Preview	
2013 Player Profiles	
Pirate Volleyball Tradition	
2012 Season Review	
2012 Season Results / Statistics	
2012 Peach Belt Conference In Review	
2013 Opponents	25-26
Armstrong Records	27-30
Armstrong Honors	31-32
All-Time Results	33-36
This Is Savannah	
2013 Schedule	

QUICK FACTS

Location	Savannah, Ga. 31419
Founded	
Enrollment	
Nickname	Pirates
Colors	Maroon and Gold
Athletics Webpage	www.armstrongpirates.com
Affiliation	
Conference	Peach Belt
Home Gym	
Capacity	
President	Dr. Linda M. Bleicken
Athletic Director	Lisa Sweany
Volleyball Head Coach	Will Condon
Record at Armstrong (Years)	
Overall Coaching Record (Years)	
2012 Overall Volleyball Record	
2012 PBC Record (Finish)	
Assistant Coach	Alli Arbogast

ON THE COVER

Armstrong defeated Flagler, 3-2, for the 2012 Peach Belt Conference tournament championship, marking the second time that the Pirates have won both the league's regular season and tournament titles in the same year. Armstrong also hosted the NCAA Southeast Regional for the first time in program history.

CREDITS

The 2013 Armstrong Atlantic State University volleyball media guide was published by the Armstrong Office of Sports Communications, Chad Jackson, director. Armstrong head coach Will Condon also contributed to this publication. For more information regarding the Armstrong volleyball program, please contact:

Chad Jackson Director of Sports Communications Phone: 912-344-3114 Fax: 912-344-3422 E-mail: Chad.Jackson@armstrong.edu E-mail:William.Condon@armstrong.edu

Will Condon **Head Volleyball Coach** Phone: 912-344-3239 Fax: 912-344-3422



Mair Athl Athl

Adm Lisa Chad Micha Adar Dr. D Ken Caro Dere

Coa Calv

Evan Brand

Zach Fala

C.J. I

Shan

Mich Mich

n Numbers	
etic Department	912-344-2813
etics FAX	912-344-3422
inistration	
Sweany Athletic Director	912-344-2730
fer Rushton, Assoc. AD/Compliance	912-344-3368
I Jackson, Sports Communications	912-344-3114
ael Smoose, Assistant AD / Marketing	912-344-3236
n Tom, Assistant AD / Facilities	912-713-7397
Donald Anderson, Student Services	912-344-2726
Tessier, Head Athletic Trainer	912-344-2866
line Brif, Asst. Athletic Trainer	912-344-2866
k Smith, Graduate Assistant	912-344-2813
ching Staff	
ain Culberson, Baseball	912-344-3147
s Davis, Interim Men's Basketball	912-344-2690
lon Chappell, Asst. Men's Basketball	912-344-2992
Corliss, Asst. Men's Basketball	912-344-2598
Bullock, Women's Basketball	912-344-3110
Pace, Asst. Wm. Basketball	912-344-2674
ae Vaifanua, Asst. Wm. Basketball	912-344-3117
ael Sergi, Men's Cross Country	912-344-2371
ael Butler, Men's & Women's Golf	912-344-2752
on Earnshaw. Tennis	912-344-3195

Simo Iuliia Sherrod, Asst. Tennis 912-344-3195 Eric Faulconer, Women's Soccer 912-344-3095 912-344-2727 Ted Evans, Softball Will Condon, Volleyball 912-344-3239 Alli Arbogast, Asst. Volleyball 912-344-3206

Other Numbers	
Press Table (Basketball)	912-344-3200
	912-344-2729
Armstrong Training Room	912-344-2866

Armstrong Training Room



The Pirates captured their first regular season PBC title in 2005



ARMSTRONG ATLANTIC STATE UNIVERSITY

Since its founding in 1935 - more than 75 years ago - Armstrong Atlantic State University has continued to develop to meet the Savannah community's educational needs. From its first location in Armstrong House in downtown Savannah to its current home on a scenic 268-acre lot off of Abercorn, the university has become one of the finest educational institutions in the Southeastern United States. Last year, Armstrong celebrated its 75th anniversary as a premier institution of higher education in the Coastal Empire.

Armstrong Junior College was established by the Mayor of Savannah and other public officials in 1935. Housed in the beautiful and historic Armstrong House, a gift to the city from the family of George F. Armstrong, Armstrong Junior College grew over the years to occupy eight additional buildings in the Forsyth Park and Monterey Square areas.

In 1959, as Armstrong College of Savannah, it became a twoyear unit of the University System. The Board of Regents conferred four-year status on Armstrong in 1964 and the college moved to a 250-acre location, a gift from Donald Livingston and the Mills B. Lane Foundation, in December of 1965. Additional buildings joined the eight original structures as Armstrong added professional and graduate programs and tripled in size.

In July of 1996, the Board of Regents voted to rename the college to Armstrong Atlantic State University to reflect its mission and identity. The university's reputation of excellence is still evident in its dedication to students, with a supportive environment.

Armstrong Atlantic State University was fully accredited as a senior institution by the Southern Association of Colleges and Schools in December, 1968, with accreditation retroactive to January 1, 1968, and was last reaccredited in December, 2002.

The university offers more than seventy-five academic programs and majors in the College of Arts and Sciences, College of Health Professions, College of Education and School of Comput-





ing. The academic community includes approximately 7,650 students and more than 400 faculty members. Enrollment has more than doubled in the last 20 years, from 3,700 students in 1990 to its current number.

Across campus, evidence of the university's growth can be found in its facilities. Recently completed projects include the \$31 million Windward Commons, a 567-bed, freshmandedicated residence hall completed over the summer, which brings the number of students living on campus to more than 1,400, and the new \$16 million, 60,180 square-foot Armstrong Student Union that was built entirely through student fees and opened in fall of 2010. A new Learning Commons was completed in spring 2013 bringing advanced learning technology to the campus.

The athletic department of Armstrong Atlantic State University is housed in the Armstrong Sports Center, completed in 1995. The Sports Center includes offices for the physical education department, training room and weight room areas, basketball courts, indoor track and offices for coaches and athletic department personnel. The building played host to the Peach Belt Conference's basketball tournament in 1998 and 1999 and hosts several in-season tournaments each year. A women's fieldhouse for soccer and softball was completed in the spring of 2007 and renovation of the Sports Center weight room was completed in 2013.

Armstrong sponsors 11 intercollegiate sports and is a charter member of the Peach Belt Conference, formed in 1991. Women's soccer and women's golf debuted in 2005 and men's cross country was reinstated in 2009, joining men's and women's basketball, volleyball, baseball, men's and women's tennis, men's golf and softball as sports that Armstrong sponsors. In 2012-13, Armstrong women's tennis teams captured its eighth NCAA Division II National Championship, the most among Division II institutions.

Continuing a mission begun in 1935, Armstrong Atlantic State University today serves a rich gamut of traditional and non-traditional students. Forty-three percent of Armstrong's student body are from the Savannah-Chatham area, while others come from around the state, nation and world. All have come to Savannah to experience and thrive on the campus of one of the fastest developing higher learning institutions in the nation - to be a part of Armstrong Atlantic State University.



DR. LINDA M. BLEICKEN UNIVERSITY <u>PRESIDENT</u>

Dr. Linda M. Bleicken joined Armstrong in 2009 after serving at Georgia Southern for 19 years. She is the seventh Armstrong president and the first woman to lead the institution since the establishment of Armstrong Junior College in 1935.

A woman with deep roots in Iowa farm country, Bleicken began her career at Georgia Southern as an assistant professor of management in 1990. Over the following years she would serve as acting chair of the department of management, associate dean of the College of Business Administration, vice president for student affairs, acting provost and vice president for academic affairs and lastly provost, a position she held since 2005.

A marketing major from Georgia State University who graduated magna cum laude, Bleicken's experiences in the business arena include a foray into real estate in Atlanta as owner and manager of residential properties and serving as a sales representative for Innerface International. She also spent two years in marketing research for BellSouth and Brittain Associates, both in Atlanta.



It was her experiences in marketing research that led her back to higher education. In 1987, she chose to continue her education in a university campus, this time as a teaching instructor at her alma mater, Georgia State University. Three years later she earned her academic credentials, a master's and Ph.D. in management, once again from Georgia State.

A long-time resident of Savannah—she commuted to Georgia Southern all those years—Bleicken knows and cares deeply about Savannah and the Coastal Georgia region. She has served on the Ossabaw Island Foundation Board since 2007 and been involved with the Savannah Downtown Neighborhood Association.

LISA SWEANY Athletic Director

Lisa M. Sweany begins her third season as Director of Athletics at Armstrong Atlantic State University for the 2013-14 academic year.

The Pirates had another outstanding athletic year in 2012-13, capturing a second consecutive PBC Commissioner's Cup while also claiming the school's third PBC Presidential Academic Award. Armstrong sent 8 of 11 teams to the NCAA postseason, capturing the school's 11th NCAA National Championship with women's tennis and also achieving its best-ever finish in the Learfield Sports Director's Cup standings.

Sweany joined Armstrong in July of 2011, coming from fellow NCAA Division II school Grand Valley State, where she served as assistant AD and then senior associate AD for ten years. With the Lakers, Sweany was responsible for budget, personnel and facilities management. Her other duties included direct supervision of seven coaches, overseeing game and event operations, as well as management of all athletics personnel. In addition, Sweany coordinated all aspects of compliance and eligibility for more than 500 student athletes.



Prior to joining GVSU, she served at Tri-State University in Angola, Indiana, starting in 1995 as athletics facilities director. During her five-year stint at Tri-State, she served in various capacities of increasing responsibility, including assistant basketball coach, head coach of softball and associate athletics director, a positioned she was named to in March 1995.

Sweany is a member of the National Association of Collegiate Women Athletics Administrators and the National Association of Collegiate Directors of Athletics, as well as the immediate past president of the CEFMA (Collegiate Event and Facility Management Association). She is also a member of the NCAA Division II Championships Committee.

She holds a master's degree in physical education with a concentration in sports management from Ball State University in Muncie, Indiana and a bachelor's degree with honors in business administration with a concentration in accounting from Tri-State University in Angola, Indiana.



ARMSTRONG ATHLETIC STAFF



JENNIFER RUSHTON Associate AD for Compliance & Student Services



C HAD J ACKSON Director of Sports Communications



MICHAEL Smoose Assistant AD for Business & Marketing



Adam T om Assistant AD for Facilities and Game Operations



DR. DONALD ANDERSON COMPLIANCE & STUDENT SERVICES CONSULTANT



DR. WILL Lynch Faculty Athletic Representative



C AIVAIN C ULBERSON Interim Head Baseball C oach



Michael Sergi Head Men's Cross Country Coach



EVANS Davis Interim Head Men's Basketball Coach



F ALA BULIOCK HEAD WOMEN'S BASKETBAIL COACH



MICHAEL Butler Head Men's and Women's Golf Coach



T ED Evans Head Softball Coach



ERIC FAULCONER HEAD WOMEN'S SOCCER COACH



SIMON E ARNSHAW HEAD MEN'S & WOMEN'S TENNIS COACH



W ILL Condon Head Volleyball Coach



Alli Arboçast Assistant Volleyball Coach



ARMSTRONG SENT EIGHT TEAMS TO THE NCAA CHAMPIONSHIPS IN 2012-13



ATHLETIC TRAINING



Armstrong athletic teams benefit from the fine athletic training staff, headed by medical director Dr. John George and head athletic trainer Ken Tessier.

Armstrong's training room, part of the Armstrong Sports Center, sits adjacent to the fitness center and across the hall from the Pirate locker rooms. The room offers the most modern and advanced equipment to help players deal with injuries and rehabilitation.

ARMSTRONG ATHLETIC TRAINING CENTER ADMINISTRATION



DR. JOHN GEORGE TEAM PHYSICIAN

Dr. John George begins his second year in the role of team physician for the Pirates. A 1983 graduate of the Medical College of Georgia, Dr. George is board certified by the America Board of Orthopedic Surgery and is a member of the AMA, the National Board of Medical Examiners, the Georgia Medical Society, the Medical Association of Georgia, the American Academy of Orthopedic Surgeons and the Georgia Orthopedic Society.



K EN T ESSIER Head Athletic Trainer

Ken Tessier begins his third year as the head athletic trainer at Armstrong for the 2013-14 athletic year. Tessier joined the Pirates from Savannah State University, where he was the head athletic trainer for four years. Prior to that he was the athletic trainer at St. Andrew's school in Savannah. He was also employed by the University of South Carolina Aiken, where he was the assistant athletic trainer. Tessier has also held various internship positions which included the Providence Bruins of the American Hockey League and with the Curry College football and hockey teams.

A native of North Smithfield, R.I., Tessier and earned his bachelor's of science degree in physical education with a concentration in sports medicine from Endicott College in 2002. He has been nationally board certified since June 2003 by the NATABOC and is licensed to practice athletic training in the state of Georgia. He is also CPR/AED certified and a member of the NATA, SEATA and GATA organizations.



CAROLINE BRIF Assistant Athletic Trainer



Doug Harger Graduate Assistant Athletic Trainer



KELSEY CURLEN Graduate Assistant Athletic Trainer



ALLYSON RILEY Graduate Assistant Athletic Trainer



HEAD COACH WILL CONDON



WILL CONDON HEAD VOLLEYBALL COACH

Head volleyball coach Will Condon begins his sixth season at the helm of the Armstrong Atlantic State University program in 2013 after leading the Pirates to five consecutive NCAA Championships berths.

Armstrong volleyball broke new ground in 2012, earning the No. 1 seed in the NCAA Southeast Region and hosting the regional for the first time in program history. The Pirates went 33-6 overall and 13-1 in the Peach Belt, capturing not only the PBC regular season title but the league tournament title as well. Led by third-team AVCA All-American and PBC Player and Setter of the Year, Ashley Seal, the Pirates featured three other honorable mention AVCA All-Americans in Brittany Wolf, Amanda Jones and Jessica Santaniello.

The 2011 season was a historic one for the Pirates as they began the year with a school- and Peach Belt Conference-record 31 match win streak. Armstrong went 36-3 overall, tying a school record for wins in a season, while capturing the Peach Belt Conference regular season title and making an appearance in the NCAA Southeast Region. PBC Player of the Year Brittany Wolf became Armstrong's first volleyball player named



to an AVCA All-American team while four other players - Brendyce Budd, Jessica Santaniello, Leia Pittman and Ashley Seal - earned All-PBC and All-Region honors.

In his debut season with the Pirates in 2008, Armstrong went 28-7, capturing the Peach Belt regular season and tournament titles to earn a berth in the NCAA Championships for the first time since 2004. The Pirates defeated Lander, Lincoln Memorial and Catawba to capture the Southeast Region title and advance to the NCAA DII Elite Eight.

Condon joined the Pirates from fellow Peach Belt Conference school USC Aiken, where he served as the Pacers' head volleyball coach for the past eight seasons, compiling a 161-100 record as the winningest coach in that school's history.

The Peach Belt Conference's Coach of the Year in 2006, the Pacers under Condon collected back-to-back Peach Belt regular season and tournament titles in 2006 and 2007. The titles were the first for the Pacer program since 1995. USC Aiken also made its first-ever appearances in the NCAA Championships in both seasons, advancing to the NCAA South Regional.

Condon became USC Aiken's ninth head coach in 2000 and immediately enjoyed success as he took a squad that had finished 11-18 in the previous season and directed them to a 24-10 overall record and a 9-5 conference mark, finishing third in the PBC.

While at USC Aiken, Condon coached one Capital One/CoSIDA All-American and PBC Player of the Year (Mandy Gerolstein), one PBC Freshman of the Year (Amy Long), 13 All-PBC performers and 20 PBC Player of the Week honorees.

Prior to taking over the USC Aiken program, Condon served as an assistant coach at Emporia State (Kan.) for four seasons. While at Emporia State, his teams finished among the top 12 in the nation in hitting percentage in three of the four years he was there.

Condon is a 1996 graduate of Clemson, earning his bachelor's of science degree in management. He also competed on the Clemson men's club volleyball squad. He received his master's degree in business administration from Emporia State in 1999.

An active member of the American Volleyball Coaches Association (AVCA), Condon is married to Lesley Michelle and the

couple have one child, Ella.

THE WILL CONDON LEDGER

YEAR	Теам	Overall	CONFERENCE	Нідниднтя
2000	USC Aiken	24-10	9-5 / t3rd PBC	Tied school mark for most PBC wins in a single season
2001	USC Aiken	19-12	7-7 / 4th PBC	
2002	USC Aiken	14-18	6-8 / 4th PBC	
2003	USC Aiken	13-21	5-9 / t5th PBC	
2004	USC Aiken	21-13	8-6 / 4th PBC	
2005	USC Aiken	16-14	7-5 / 4th PBC	Becomes all-time winningest coach at USC Aiken
2006	USC Aiken	28-7	10-2 / t1st PBC	PBC Regular Season & Tmt Champions / NCAA Region
2007	USC Aiken	26-5	10-0 / 1st PBC	PBC Regular Season & Tmt Champions / NCAA Region
2008	Armstrong	27-8	8-2 / 1st PBC	PBC Champions / NCAA Southeast Region Champions
2009	Armstrong	27-10	11-3 / 2nd PBC	NCAA Southeast Region Participants
2010	Armstrong	22-14	8-6 / 3rd PBC	NCAA Southeast Region Participants
2011	Armstrong	36-3	13-1 / t1st PBC	31-match win streak / PBC Champions / NCAA Region
2012	Armstrong	33-6	13-1 / 1st PBC	PBC Regular Season & Tmt Champions / NCAA Region Hosts
TOTAL	12 Years	306-141	115-55	



WILL CONDON WAS THE AVCA SOUTHEAST REGION COACH OF THE YEAR IN 2012

Assistant Coach Alli Arbogast

ALLI ARBOGAST Assistant Volleyball Coach

Alli Arbogast begins her third season with Pirate volleyball coaching staff as an assistant for the 2013 season.

Arbogast joined the Pirates in 2011 from the University of South Florida, where she was a four-year standout for the Bulls from 2006-2009. A first-team All-Big East Conference middle hitter and AVCA All-Northeast Region performer as a senior, Arbogast finished her four-year career at USF as the school's fourth all-time leading blocker with 430 total blocks and second all-time leader in block assists with 380. She hit .326 as a senior and led the Big East in blocking, averaging 1.49 blocks per set and ranking among the Top 10 nationally.

After her time with the Bulls, Arbogast played professionally in Italy for one season before returning to the states.

A native of St. Louis, Mo., Arbogast graduated from USF with her bachelor's of arts degree in communication in 2010. She is currently pursuing her master's degree in sports medicine from Armstrong.



ARMSTRONG VOLLEYBALL LIVE ON THE WEB !



The Armstrong Atlantic State athletic department will continue to bring home all of the exciting volleyball action in 2013 right to your computer as the Pirates stream live audio and video of 12 home matches over the internet.

Fans will be able to catch all of the action from the official Website of Armstrong Athletics, armstrongpirates.com, or at ustream.tv/ArmstrongPirates, with the league's new webcasting partner, UStream.

Armstrong debuted its Internet broadcasting system in 2001 with incredible success as every home men's and women's basketball game, volleyball match, the majority of the Pirates' baseball, softball and women's soccer games were available last season.

For more information about the Armstrong Web broadcast, visit the Armstrong Athletics Web Site or contact Director of Sports Communications Chad Jackson at Chad.Jackson@armstrong.edu



ARMSTRONG VOLLEYBALL LOOKS TO CONTINUE ITS OUTSTANDING RECENT RUN OF SUCCESS IN 2013

The Armstrong Atlantic State University volleyball squad went 33-6 in 2012, capturing not only the Peach Belt Conference's regular season and tournament titles but also hosting the NCAA Southeast Regional for the first time in program history.

Despite the bevy of recent accomplishments, head coach Will Condon and the Pirates still have more to prove as they head into the 2013 season.

The Pirates will have to replace a talented group of seniors that graduated last year - including 2011 PBC Player of the Year Brittany Wolf and 2012 PBC Player and Setter of the Year Ashley Seal - but with 13 returners and a group of four talented newcomers, coach Condon believes that he has the right mix to have Armstrong in postseason contention yet again in 2013.

Preseason all-conference outside hitter Jessica Santaniello will be a key component to the Pirates this season as the three-time All-PBC player heads into 2013 with her eye on not only the Armstrong all-time kill record (needs 280) but the all-time dig record as well (needs 421). She'll be joined on the outside by junior Stephanie Sfara, another preseason all-conference honoree this year albeit at libero, as well as freshmen Paige Gocke and Emily Wylie. Redshirts Anna Jones and Kim Brody could see time outside as well, along with freshman Brittany Hereth and returning junior Carina Marinho.

Marinho played in all 39 matches for the Pirates in 2012, racking up 301 kills, and will begin the season as the starter on the right side. Gocke, a lefty from Fayetteville, Ark., and Wylie could also see time on the right side.

Senior Kristen Holmes, who hit .269 with 110 blocks last season - ranking fifth in the Peach Belt Conference in blocks per set - returns at one middle hitter spot, while the other middle hitter spot will likely be manned by Penn transfer Taylor Permenter, who saw action in a handful of matches last year. Redshirt freshman Rachel Thompson should see action as well in 2013.

Setter Megan Pando has seen her career come full circle as the senior heads into the year as the Pirates' projected starter after starting her entire freshman season in 2010, then working alongside departed setter Ashley Seal the last two years. The Oveido, Fla., native has 1,791 career assists and last year ranked fourth in the Peach Belt in service aces per set. Freshman Caitlynn King and redshirt freshman Kayla Berns give the Pirates good depth at the position.

Defensively, the Pirates have plenty of options, starting with Sfara as the league's preseason All-Conference libero. If Sfara moves to the outside, the Pirates have senior Christina Chow, redshirt junior Morgan Hill and junior Katie Broderick ready to step in, as well as Hereth.

Armstrong has been picked to finish first in 2013 in a preseason poll of the league's coaches. The Pirates received seven first-place votes and 79 votes total, just ahead of Flagler. The Peach Belt adds two teams this season to bring the total number of volleyball schools to 10 - Columbus State and Georgia College each will be sponsoring intercollegiate squads.

The Pirates will open up the season by hosting the 2013 Pirate Volleyball Classic, presented by Optim Orthopedics. The field includes NCAA region participants Flagler and Lincoln Memorial, along with 20-match winner Shorter, Gulf South Conference foe North Alabama, Conference Carolinas foe Erskine and fellow PBC school GRU Augusta (former-ly Augusta State). Armstrong will then travel to Mount Olive for the Mount Olive Volleyball Classic before opening up Peach Belt play on September 18th against GRU Augusta. the rest of the non-conference slate contains stiff tests at Newberry, against nationally-ranked Palm Beach Atlantic and perennial Sunshine State Conference foe Florida Southern, who is receiving votes in the preseason AVCA Top 25 poll.

2013 AVCA Division II Preseason Coaches Poll

School	POINTS
1. Concordia - St. Paul (43)	1188
2. Tampa (1)	1133
3. Nebraska - Kearney	1101
4. Minnesota Duluth (2)	1057
5. BYU-Hawai'i (2)	986
6. Southwest Minnesota State	935
7. Washburn	867
8. Central Missouri	830
9. Indianapolis	746
10. West Texas A&M	709
11. Colorado School of Mines	678
12. Fresno Pacific	637
13. Regis COACHES ASSOCIATIO	580
14. Cal State San Bernardino	526
15. Angelo State	502
16. Truman	454
17. Western Washington	403
18. Wheeling Jesuit	376
19. West Florida	319
20. Wayne State (Neb.)	287
21. Wingate	243
22. UC San Diego	197
23. Adams State	138
24. Central Washington	113
25. Palm Beach Atlantic	85
Also receiving votes: Northwo	
(Mich.) 58, Eckerd 47, Metro	State
39, Ferris State 37, Minnesota	State
Mankato 24, Sonoma State 24	, Lewis
23, Cal Baptist 22, Grand Vall	ey State
22, Hillsdale 22, Flagler 20, A	rkansas-
Ft. Smith 19, Harding 17, Fla. ern 16, Winona State 12, Rock	Soun-
Cedarville 10, New Haven 8, 0	Cal(Pa)
7, Wisconsin-Parkside 6	cui (i u.)
	_

2013 PEACH BEIT Preseason Poll

ote for own team)
Total
79 (7)
75 (2)
53
51
49
41
39
27
21
15



SENIOR JESSICA SANTANIELLO

JESSICA SANTANIELLO SENIOR OUTSIDE HITTER 5-9 • BOCA RATON, FLA.

2011

Played in 39 matches and 145 sets for the Pirates as a junior ... Earned honorable mention AVCA All-America honors as well as AVCA All-Southeast Region honors ... Earned first-team All-Peach Belt, Daktronics/CoSIDA All-Southeast Region as well as All-PBC Tournament Team honors ... PBC Player of the Week (Sept. 10) ... Hit .257 with a team-lead-ing 420 kills and 434 digs ... Ranked sixth in the PBC in kills per set (2.90) ... Notched 10+ kills in 23 matches and 10+ digs in 26 matches ... Notched a career-high 19 kills in the Pirates' 3-1 win over Lynn on Sept. 29 ... Collected 18 kills in a 3-1 win over Eckerd on Sept. 15 ... Hit .560 with 16 kills and two errors in 25 attacks against Lees-McRae on Sept. 8 ... Tallied a season-high 23 digs against Florida Southern on Sept. 15 ... Member of the PBC Presidential Honor Roll.

2011

Played in 39 matches and a team-high 137 sets as a sophomore for the Pirates ... Hit .210 with 366 kills (2.67/set) and a team-high 451 digs (3.29/set) ... Earned second-team All-PBC honors as well as AVCA All-Southeast Region and Daktronics/CoSIDA Second Team All-Southeast Region honors ... Ranked 10th in the PBC in kills per set and digs per set ... Notched 20 matches with 10 or more kills ... Recorded 25 matches with 10 or more digs ... Collected a season-high 17 kills vs. Catawba on Sept. 3 ... Tallied a season-high 21 digs against Anderson (SC) on Sept. 10..



SANTANIELLO'S MATCH HIGHS

K IIIS 19 vs. Lynn, 9/29/11 **D 165** 24 at Augusta State, 9/25/2010 vs. Montevallo, 10/15/2010



2010

Played in 36 matches and 129 sets for the Pirates as a sophomore ... Earned second-team All-Peach Belt Conference honors ... Led the Pirates in kills with 343 (2.56/set) and digs with 376 (2.81/set) ... Ranked 10th in the PBC in kills per set and 13th in digs per set ... Notched 16 matches with double digit kills and 17 matches with double digit digs ... Member of the PBC Presidential Honor Roll.

HIGH SCHOOL

Played for four years for West Boca High School ... Named team MVP and Player of the Year by the Sun-Sentinel as a senior for the Bulls ... Earned All-Area honors as a senior from the Palm Beach Post ... Played club ball for Ocean Breeze.

PERSONAL

Born Jessica Ann Santaniello on July 31, 1992, in Boca Raton, Fla., her hometown ... Daughter of Joyce and Stanley Santaniello ... Majoring in rehabilitation sciences ... Enjoys fishing, jet skiing and going to the beach ... Lists Carrie Underwood-Fisher as a favorite personality.

	JESSICA SANTANIELLO'S CAREER STATISTICS													
Year	MP/GP	Kills	Errors	Attacks	Pct.	Assists	SA	SE	Digs	BS	BA	BE	BHE	
2010	36/134	343	140	1116	.182	18	13	24	376	0	35	5	4	
2011	39/137	366	119	1177	.210	25	28	8	451	2	38	1	2	
2012	39/145	420	129	1131	.257	11	26	19	434	0	24	5	0	
3 Years	114/416	1129	388	3424	.216	54	67	51	1261	2	97	11	6	

SANTANIELLO IS A THREE-TIME ALL-PBC HONOREE

SENIOR MEGAN PANDO



MEGAN PANDO Senior Setter

5-8 • OVIEDO, FIA.

2012

Played in 32 matches and 108 sets for the Pirates as a junior ... Tallied 550 assists and 48 service aces ... Had six service aces against USC Aiken on Oct. 13 ... Notched a seasonhigh 27 assists in the Pirates' 3-2 win over Belmont Abbey in the NCAA Southeast Regional on Nov. 29 ... Notched 20 or more assists in 12 matches ... Notched a season-high 13 digs at Lander on Nov. 9.

2011

Played in eight matches and 12 sets as a sophomore for the Pirates ... Notched 81 assists (6.75/set) and five service aces.

2010

Played in 36 matches and 127 sets for the Pirates as a freshman ... Tallied a team-high 1,160 assists (9.13/set) and 60 service aces (0.47/set) ... Ranked third in the PBC in assists per set and second in the league in service aces per set ... PBC Specialist of the Week (Sept. 7) ... Notched a season-high 61 assists in the Pirates' 3-2 win at Francis Marion on Nov. 5 ... Notched 12 matches with 40+ assists ... Served a season-high five aces against



PANDO'S MATCH HIGHS

Assists 61 at Francis Marion, 11/5/2010 SERVICE ACES 6 vs. USC Aiken, 10/13/12

Francis Marion on Oct. 1 ... Notched 242 digs on the season, with a season-high 18 at Lander on Oct. 29 ... Member of the PBC Presidential Honor Roll.



HIGH SCHOOL

Played for four years at Oviedo HS ... Earned honorable mention All-Conference honors as a senior ... Was the top sophomore for the Lions in 2007 ... Played club for The Volleyball Academy in Winter Springs, Fla.

PERSONAL

Born Megan Pando on September 20, 1991, in Hialeah, Fla. ... Hometown is Oviedo, Fla. ... Daughter of Mary and Frank Pando ... Majoring in economics ... Sister, Ryan, played soccer at Flagler from 2007-09 ... Enjoys playing tennis, volleyball and cooking ... Lists Rafael Nadal, Pete Sampras and Kerri Walsh as favorite sports personalities.

	Megan Pando's Career Statistics													
Year	MP/GP	Kills	Errors	Attacks	Pct.	Assists	SA	SE	Digs	BS	BA	BE	BHE	
2010	36/127	41	16	136	.184	1160	60	76	242	1	18	3	31	
2011	8/12	2	2	5	.000	81	5	5	14	0	2	0	1	
2012	32/108	1	8	16	438	550	48	52	143	0	3	1	9	
3 Years	76/247	44	26	157	.115	1791	113	133	399	1	23	4	41	



P and o ranked fourth in the PBC in service aces per set in 2012

SENIOR KRISTEN HOLMES

KRISTEN HOLMES Senior Middle Hitter

6-2 • FLOWERY BRANCH, GA.

2012

Played in 38 matches and 141 sets as a junior for the Pirates ... Hit .269 with 190 kills and 110 blocks ... Notched a career-high 12 kills against Puerto Rico Rio Piedras on Sept. 16 ... Also had 10 kills and hit .429 vs. Rollins on Sept. 14 ... Notched a career-high seven blocks against Lincoln Memorial on Sept. 7 ... Hit .500 with seven kills and no errors in 14 attacks against UNC Pembroke on Oct. 5 ... Named Capital One/CoSIDA Academic All-District III ... Member of the PBC Presidential Honor Roll.

2011

Saw action in three matches and seven sets for the Pirates as a sophomore ... Registered 13 kills with five errors in 21 attacks for a .381 hitting percentage ... Also notched three blocks and one dig ... Member of the PBC Presidential Honor Roll.

PREVIOUS SCHOOL

Played for one season at Oglethorpe University ... Played in 33 matches and 112 sets as a freshman for the Stormy Petrels ... Hit .153 with 196 kills and a team-high 85 blocks.

HIGH SCHOOL

Played for two seasons at West Hall HS ... Earned first-team All-Region honors for the Spartans ... Graduated with honors ... Played club volleyball for A5.



PERSONAL

Born Kristen Nicole Holmes on March 25, 1992, in Atlanta, Ga. ... Hometown is Flowery Branch, Ga. ... Daughter of Paul and April Holmes ... Majoring in nursing ... Enjoys rock climbing, shooting, art, music and playing sand volleyball ... Lists Sasha DiGiulian, Tim Lincecum, Brian Wilson and Holly McPeak as favorite sports personalities.

KRISTEN HOLMES' CAREER ARMSTRONG STATISTICS

Year	MP/GP	Kills	Errors	Attacks	Pct.	Assists	SA	SE	Digs	BS	BA	BE	BHE	
2011	3/7	13	5	21	.381	0	0	0	1	0	3	1	0	
2012	38/141	190	72	439	.269	6	1	0	21	25	85	10	0	
2 Years	41/148	203	77	460	.274	6	1	0	22	25	88	11	0	

HOLMES WAS A CAPITAL ONE/COSIDA ACADEMIC ALL-DISTRICT III HONOREE



HOLMES' MATCH HIGHS

К шля 12 vs. P.R.-Rio Piedras, 9/16/12 **Вюскя:** 7 vs. Lincoln Memorial, 9/7/12



SENIOR CHRISTINA CHOW



CHRISTINA CHOW SENIOR LIBERO

5-4 • BRUNSWICK, G_{A} .

2012

Played in 10 matches and 36 sets for the Pirates as a junior ... Notched 19 digs and five service aces ... Had five digs and an ace against King (Tenn.) on Sept. 7.

2011


Did not see action during the 2011 season.

2010

Played in nine matches and 14 sets for the Pirates as a freshman ... Recorded 24 digs (1.71/set) ... Notched a season-high 10 digs vs. Fayetteville State on Oct. 22 ... Member of the PBC Presidential Honor Roll.

HIGH SCHOOL

Played for two years at Glynn Academy in Brunswick, Ga. ... Also played for Brunswick Christian Academy and Heritage Christian Academy ... Wendy's High School Heisman finalist ... Played club for Golden Isles Blue Angels.



C HOW'S MATCH HIGHS

DIGS 10 vs. Fayetteville State, 10/22/10



PERSONAL

Born Christina Mae Chow on February 20, 1992, in Brunswick, Ga., her hometown ... Daughter of Gene and Rosalynn Chow ... Majoring in radiologic sciences ... Enjoys cooking and traveling ... Lists Misty May-Treanor and Kerri Walsh as her favorite sports personalities. Walsh as a favorite sports personality.

CHRISTINA CHOW'S CAREER STATISTICS

Year	MP/GP	Kills	Errors	Attacks	Pct.	Assists	SA	SE	Digs	BS	BA	BE	BHE	
2010	9/14	0	0	0	.000	0	1	3	24	0	0	0	0	
2011 Did Not Play														
2012	10/36	1	1	4	.000	3	5	11	19	0	0	0	0	
3 Years	19/50	1	1	4	.000	3	6	14	43	0	0	0	0	



CHOW IS PRESIDENT OF ARMSTRONG'S STUDENT-ATHLETE ADVISORY COUNCIL FOR 2013-14

Junior Carina Marinho

CARINA MARINHO JUNIOR RIGHTSIDE/OUTSIDE HITTER 6-0 • BELO HORIZONTE, BRAZIL

2012

Played in all 39 matches and 146 sets for the Pirates as a sophomore ... Hit .202 with 301 kills and 71 blocks ... PBC Player of the Week (Sept. 24) ... Had 10 or more kills in seven matches ... Notched a career-high 16 kills three times in 2012, at Carson-Newman (Sept. 8), vs. Fayetteville State (Sept. 21) and at Catawba (Sept. 22) ... Hit .571 with nine kills and one error in 14 attacks at Johnson C. Smith on Sept. 21 ... Notched a season-high six blocks against Belmont Abbey in the NCAA Southeast Regional on Nov. 29..

2011

Played in 13 matches and 20 sets for the Pirates as a freshman ... Hit .323 with 41 kills and nine errors in 99 attacks ... Also recorded 12 blocks and 18 digs ... Hit .688 with 11 kills and no errors in 16 attacks in the Pirates' 3-2 win over Newberry on Sept. 9.

IN BRAZIL

Attended Universidade FUMEC in Belo Horizonte before coming to Armstrong ... Graduated from Colegio Batista Minieiro.

PERSONAL

Born Carina Izabela Dos Santos Marinho on June 22, 1992, in Belo Horizonte, Brazil, her hometown ... Daughter of Solange Dos Santos ... Majoring in biology and would like to become a doctor.



CARINA MARINHO'S CAREER ARMSTRONG STATISTICS														
Year	MP/GP	Kills	Errors	Attacks	Pct.	Assists	SA	SE	Digs	BS	BA	BE	BHE	
2011	13/20	41	9	99	.323	0	1	7	18	1	11	0	0	
2012	39/146	301	140	797	.202	12	44	53	117	5	66	12	3	
2 Years	52/166	342	149	896	.215	12	45	60	135	6	77	12	3	
		_			_		_	_	_	_	_	_	_	\sim

MARINHO WAS THE PBC'S PLAYER OF THE WEEK ON SEPT. 24, 2012

Marinho's Match Highs

Киля 16, 3 times. Last at Catawba, 9/22/12 Нития %:

.688 (11-0/16) vs. Newberry, 9/9/11





JUNIOR STEPHANIE SFARA



STEPHANIE SFARA JUNIOR OUTSIDE HITTER 5-9 • BOARDMAN, OHIO

2012

Played in 39 matches and 145 sets for the Pirates as a sophomore ... Hit ..084 with 22 kills ... Notched 343 digs ... Earned PBC All-Academic Team honors ... Reached a season-high 15 digs four times during the season and had 15 matches with 10+ digs ... Member of the PBC Presidential Honor Roll.

2011

Played in nine matches and 16 sets as a freshman for the Pirates ... Hit .026 with 10 kills and nine errors in 38 attacks ... Also collected 12 digs ... Member of the PBC Presidential Honor Roll.

HIGH SCHOOL

Played for four years at Boardman HS ... Earned Division 1 Player of the Year honors ... Also earned first-team Fed. League honors for the Spartans ... Selected to play in the Ohio All-Star Tournament as well as the inaugural Terrific 21 All-Star Match between Pennsylvania and Ohio ... Played club volleyball for Infinity.



SFARA'S MATCH HIGHS

D 1658 15, 4 times. Last vs. Lynn, 9/29/12 **SERVICE ACES** 4, vs. Lynn, 9/29/13 & at ASU, 11/3/12

PERSONAL

Born Stephanie Ann Sfara on February 27, 1993, in Boardman, Ohio, her hometown ... Daughter of Karen and Mark Sfara ... Mother, Karen, ran track at Michigan State University ... Sister, Ali, played volleyball at USC Aiken ... Enjoys swimming and all outside activities ... Lists Misty May and Kerri Walsh as favorite sports personalities.



STEPHANIE SFARA'S CAREER STATISTICS

Year	MP/GP	Kills	Errors	Attacks	Pct.	Assists	SA	SE	Digs	BS	BA	BE	BHE
2011	9/16	10	9	38	.026	0	1	4	12	1	2	0	1
2012	39/145	22	13	107	.084	8	39	35	343	0	0	0	0
2 Years	48/161	32	22	145	.069	8	40	39	355	1	2	0	1



SFARA WAS A PBC ALL-ACADEMIC T EAM HONOREE IN 2012

UNIORS KATIE BRODERICK AND MORGAN HILL

KATIE BRODERICK Junior Libero

5-6 • SAVANNAH, GA.

2011 & 2012

Did not see action for the Pirates as a freshman or sophomore.

HIGH SCHOOL

Played for three years at St. Vincent's Academy ... Named SVA Best Defensive Player as a senior ... Also competed in basketball and tennis for the Saints ... Played club volleyball for Club Savannah.

PERSONAL

Born Frances Katie Broderick on June 21, 1993, in Savannah, Ga., her hometown ... Daughter of Kevin and Virginia Broderick ... Majoring in education ... Enjoys fishing, swimming, boating and playing all sports ... Lists Roger Federer and Abby Wambach as favorite sports personalities.

MORGAN HILL JUNIOR LIBERO 5-7 • ROYAL P ALM BEACH, FLA.

2012

Redshirted the 2012 season for the Pirates.

JUNIOR COLLEGE

Played for two seasons at Pasco Hernando CC ... Two-time FJCAA Defensive Player of the Week ... Pasco Hernando CC captured the 2010 NJCAA Division II National Championship.

HIGH SCHOOL

Played for three seasons at Royal Palm Beach HS ... Earned All-County and All-Conference honors for the Wildcats ... Royal Palm Beach HS was the FHSAA 6A Runner-Up ... Was the Valedictorian in her high school class.

PERSONAL

Born Morgan Victoria Hill on July 16, 1991, in Royal Palm Beach, Fla., her hometown ... Daughter of Robert and Donna Hill ... Brother, Robby, plays baseball at Daytona State College ... Majoring in psychology ... Enjoys doodling, painting, writing, reading, swimming and cooking ... Lists Pudge Rodriguez as a favorite sports personality.

HILL PLAYED FOR THE DII NJCAA N ATIONAL C HAMPIONS AT PASCO HERNANDO JC









JUNIOR TAYLOR PERMENTER AND SOPHOMORE ANNA JONES

TAYLOR PERMENTER JUNIOR MIDDLE HITTER 6-0 • JACKSONVILLE, FLA.

2012

Played in seven matches and 13 sets for the Pirates as a sophomore ... Hit .571 with five kills and five blocks in the Pirates' 3-0 win over St. Augustine's on Sept. 21 ... Member of the PBC Presidential Honor Roll..

PREVIOUS SCHOOL

Played in two sets as a freshman in 2010 at the University of Pennsylvania and did not see action in 2011.

HIGH SCHOOL

Played for three seasons at Nease HS ... Member of the FHSAA State Champion squad in 2008 ... Named most improved in 2007 and earned the coach's award in 2008 for the Panthers.

PERSONAL

Born Taylor Permenter on December 21, 1991, in West Palm Beach, Fla. ... Hometown is Jacksonville, Fla. ... Daughter of Jay and Lisa Permenter ... Majoring in rehabilitation sciences ... Enjoys traveling, animals and watching "The Big Bang Theory" ... Lists Tim Tebow and Misty May-Treanor as her favorite sports personalities.

ANNA JONES Sophomore Outside Hitter 5-10 • Marietta, Ga.

2012

Redshirted the 2012 season for the Pirates.

2011

Played in three matches and three sets as a freshman for the Pirates ... Hit .263 with nine kills and four errors in 13 attacks.

HIGH SCHOOL

Played for three years at Kell HS ... HS Offensive Player of the Year in 2010, leading the school in both kills and blocks during her senior season ... Kell advanced to the Georgia

5A Elite Eight and Final Four in 2010 ... Also lettered in track and field for the Longhorns ... Played club volleyball for Cobb Atlanta Juniors.

PERSONAL

Born Anna Jones on January 12, 1993, in Statesboro, Ga. ... Hometown is Marietta, Ga. ... Daughter of Michelle and George Jones ... Father, George, played football at Georgia Southern University ... Older sister, Amanda, played on the Armstrong volleyball squad from 2009-12 ... Majoring in rehabilitation sciences ... Lists Peyton Manning and Chipper Jones as favorite sports personalities.







Permenter hit .571 with five blocks in a 3-0 win over St. Augustine's on 9/21

FRESHMEN KAYLA BERNS AND KIM BRODY

KAYLA BERNS Freshman Setter 5-4 • Augusta, Ga.

2012

Redshirted the 2012 season for the Pirates.

HIGH SCHOOL

Played for two years at Greenbrier HS in Evans, Ga. ... Named All-Region as a senior ... Greenbrier HS captured the Region title during her senior season.

PERSONAL

Born Kayla Cheyenne Burns on June 6, 1994, in Honolulu, Hawaii ... Hometown is Augusta, Ga. ... Daughter of Thomas and Nikol Berns ... Father, Thomas, played football

at St. Ambrose College ... Undecided in major ... Enjoys listening to music and playing all sports ... LeBron James is a favorite sports personality.

KIM BRODY Freshman Outside Hitter 6-0 • Dacula, Ga.

2012

Redshirted the 2012 season for the Pirates.

HIGH SCHOOL

Played for three seasons at Mill Creek HS ... Gwinnett County "Super Six" selection as well as first-team All-Area and All-County as a senior ... Collected 784 kills combined as a junior and senior for the Hawks.

PERSONAL

Born Kimberly Nicole Brody on July 6, 1994, in Dacula, Ga., her hometown ... Daughter of Joel and Kathy Brody ... Brother, Greg, plays baseball at Belmont ... Majoring in education ... Enjoys hanging out with friends ... Lists Misty-May Treanor, Tim Tebow and Maya Moore as favorite sports personalities.









FRESHMEN PAIGE GOCKE AND BRITTANY HERETH

PAIGE GOCKE FRESHMAN OUTSIDE HITTER 6-2 • FAYETTEVILLE, ARK.

HIGH SCHOOL

Played for three seasons at Fayetteville HS ... Earned All-Conference, All-State and All-Tournament honors for the Bulldogs.

PERSONAL

Born Samantha Paige Gocke on June 27, 1995, in Cincinnati, Ohio ... Hometown is Fayetteville, Ark. ... Daughter of Matt and Polly Gocke ... Majoring in biology ... Enjoys painting, reading, swimming and baking ... Lists Kerri Walsh as a favorite sports personality.



BRITTANY HERETH FRESHMAN OUTSIDE HITTER/LIBERO 5-11 • Alpharetta, Ga.

HIGH SCHOOL

Played for four years for the King's Academy in Woodstock, Ga. ... Three-time team MVP and team captain for the Knights ... Two-time All-Tournament honoree as well.

PERSONAL

Born Brittany Elizabeth Hereth on March 18, 1995, in Alpharetta, Ga. ... Hometown is Woodstock, Ga. ... Daughter of Jack and Dawn Hereth ... Brother, Brett, played basketball at Bryan College ... Majoring in biology ... Enjoys cooking, baking, playing tennis and hiking ... Lists Rafael Nadal and Andre Agassi as favorite sports personalities.





Freshmen Caitlynn King and Rachel Thompson

CAITLYNN KING Freshman Setter 5-9 • Fairfax, Va.

HIGH SCHOOL

Played for four years at W.T. Woodson HS ... Team captain and MVP as a senior for the Cavaliers, who finished first in the Patriot district ... District tournament MVP as a junior and team MVP as a sophomore.

PERSONAL

Born Caitlynn Ashley King on April 3, 1995, at Andrews Air Force Base in Maryland ... Hometown is Fairfax, Va. ... Daughter of Robynn and Trevor King ... Enjoys reading, swimming and watching old movies ... Lists Misty May-Treanor and Karolyn Kirby among her favorite sports personalities.



RACHEL THOMPSON FRESHMAN MIDDLE HITTER 6-3 • St. Mary's, GA.

2012

Redshirted the 2012 season for the Pirates.

HIGH SCHOOL

Played for two years at Camden County HS ... Led the state of Georgia in blocks in 2010 and 2011 ... Two-time All-Area honoree for the Wildcats and 5A Area MVP in 2011.

PERSONAL

Born Rachel Lynn Thompson on February 14, 1994, in Birmingham, Ala. ... Hometown is St. Mary's, Ga. ... Daughter of Keith and Mary Thompson ... Majoring in pre-medicine ... Enjoys drawing, painting and pottery ... Lists Misty May-Treanor and Kerri Walsh as favorite sports personalities.





T hompson led the state of Georgia in blocks as a HS junior and senior

FRESHMAN EMILY WYLIE



EMILY WYLIE FRESHMAN OUTSIDE HITTER 6-4 • GILLSVILLE, GA.

HIGH SCHOOL

Played for four seasons at Mill Creek HS ... Named first-team All-State, All-County and All-Area as a senior for the Hawks ... Also named to the state senior All-Star team.

PERSONAL

Born Emily Rebecca Wylie on November 15, 1994, in Lawrenceville, Ga. ... Hometown is Gillsville, Ga. ... Daughter of Clyde Wylie ... Majoring in rehabilitation sciences ... Enjoys baking and four-wheeling ... Lists Misty May, Kerri Walsh and Larry Bird as favorite sports personalities.





PIRATE VOLLEYBALL TRADITION



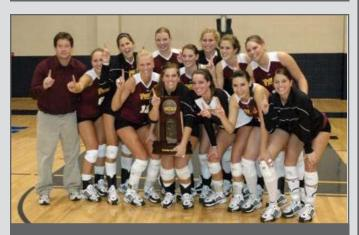
T HE 1999 TEAM UNDER FIRST-YEAR HEAD COACH ALAN SEGAL WON 29 CONSECUTIVE MATCHES TO OPEN UP THE SEASON, THEN A PEACH BELT CONFER-ENCE RECORD. ARMSTRONG FINISHED 36-5, SET-TING A NEW SCHOOL RECORD FOR WINS IN A SEASON.



T HE 2005 SQUAD WAS THE FIRST TO WIN THE PEACH BEIT REGULAR SEASON TITLE, GOING 11-1 IN LEAGUE PLAY AND 22-12 OVERALL AS THE PIRATES WON BY ONE GAME OVER FRANCIS MARION.



T HE 2002 SQUAD BECAME THE FIRST TO CAPTURE A PEACH BEIT CONFERENCE CHAMPIONSHIP, BEAT-ING NORTH FLORIDA, 3-0, FOR THE 2002 PBC T OURNAMENT C HAMPIONSHIP.



T HE 2008 TEAM, UNDER FIRST-YEAR HEAD COACH WILL CONDON, CAPTURED THE PEACH BEIT REGU-LAR SEASON AND TOURNAMENT TITLES WHILE ALSO ADVANCING TO THE NCAA DILE LITE EIGHT FOR THE FIRST TIME, WINNING THE SOUTHEAST REGION



T HE 2011 TEAM BEGAN THE YEAR BY WINNING ITS FIRST 31 MATCHES IN A ROW, BETTERING ITS OWN PEACH BEIT RECORD, AND ACHIEVED THE HIGHEST NATIONAL RANKING FOR ARM-STRONG VOLLEYBALL AT NO. 15. ARMSTRONG CAPTURED THE PEACH BEIT REGULAR SEASON TITLE WITH A 13-1 RECORD AND WENT 36-3 OVERALL.





PIRATES WIN PBC REGULAR SEASON & TOURNAMENT TITLES HOST NCAA SOUTHEAST REGIONAL AS NO. 1 SEED

The Armstrong Atlantic State University volleyball squad captured the Peach Belt Conference's regular season and tournament titles in 2012, while hosting its first NCAA Southeast Regional in another highly successful season for the Pirates.

Armstrong finished the year 33-6 overall while going 13-1 in PBC play, earning the program's fifth PBC regular season title. The Pirates outlasted host Flagler, 3-2, in the PBC Tournament match to claim the automatic berth into the NCAAs while also claiming the program's third PBC Tournament title.

Other key wins during the year included a 3-1 win over region participant Eckerd during the South/Southeast Region Challenge as well as key early season region wins over Lincoln Memorial and Tusculum, each of whom advanced to the Southeast Regional.

Regionally ranked most of the season, Armstrong was named the host of the 2012 NCAA Southeast Region for the first time in program history, earning the top seed as well for the first time.

Senior setter Ashley Seal became the first volleyball player in Peach Belt history to claim Setter and Player of the Year honors in the same season. The senior led the Peach Belt in service aces per set, ranking third nationally, and she was just the second player in Armstrong volleyball history to earn a spot on an AVCA All-American squad as she was named to the third team.

Senior middle hitter Brittany Wolf led the Peach Belt in hitting for a second straight season, earning All-PBC, All-Southeast Region and honorable mention AVCA All-America honors. She hit .399, ranking seventh in NCAA Division II, and finished her career third all-time in Armstrong history in hitting percentage and fourth in total blocks. Senior outside hitter Amanda Jones notched her 1,000th career kill during a campaign in which she earned All-PBC, All-Southeast Region and honorable mention AVCA All-America honors, all for the first time in her career. Senior Kelsey Piepergerdes wrapped up her career by earning PBC All-Academic honors. As a team, the Pirates led the PBC in hitting percentage, setting a school record in the process by hitting .273. Armstrong also led

the league in assists per set (12.48), service aces per set (1.92) and blocks per set (1.87).

The Pirates return 13 players for the 2013 season, including honorable mention AVCA All-American outside hitter Jessica Santaniello.



SENIOR ASHLEY SEAL (ABOVE) BECAME THE FIRST PLAYER IN PEACH BELT CONFERENCE VOLLEYBALL HIS-TORY TO BE NAMED BOTH THE PBC'S SETTER AND PLAYER OF THE YEAR IN 2012. SHE ALSO EARNED AVCA T HIRD T EAM ALL-AMERICA HON-ORS FOR THE PIRATES AND RANKED THIRD IN THE NATION IN SERVICE ACES, SETTING A SCHOOL RECORD IN THE PROCESS WITH 97.

ARMSTRONG CAPTURED THE 2012 PEACH BELT CONFERENCE REGULAR SEASON AND TOURNA-MENT TITLES WHILE ALSO EARNING THE RIGHT TO HOST THE NCAA SOUTHEAST REGIONAL FOR THE FIRST TIME IN PROGRAM HISTORY. THE PIRATES OUTLASTED FLAGLER, 3-2, IN THE PBC CHAMPIONSHIP MATCH. BRITTANY WOLF WAS NAMED THE PBC T OURNAMENT MVP.





2012 ARMSTRONG ATLANTIC STATE VOLLEYBALL RESULTS Overall: 33-6 • Home: 13-4 • Away: 11-2 • Neutral: 9-0

-	_	_			-	_
	OPPONENT	Result	Kills	Assists	Digs	BLOCKS
8/31		W 3-2 (25-15, 22-25, 23-25, 25-18, 15-10)		Seal (43)		Holmes (6)
9/1	Tusculum @	W 3-1 (25-13, 20-25, 25-15, 25-12)	Am. Jones (18)	Seal (51)	· · ·	Holmes (4)
o /=	Catwaba @		Am. Jones (13)	Seal (38)		Holmes (4)
9/7		W 3-1 (25-15, 18-25, 25-19, 25-17)	Am. Jones (15)	Seal (50)	Two with 15	Four with 3
		W 3-0 (25-19, 25-20, 25-16)	Two with 9	Pando (21)	Sfara (15)	Two with 3
9/8		W 3-2 (25-16, 24-26, 25-10, 12-25, 15-7)		Seal (44)	Winsor (20)	Holmes (4)
	vs. Lees-McRae %	W 3-0 (25-17, 25-13, 25-14)	Santaniello (16)	Seal (36)	Winsor (9)	Holmes (5)
9/14		L 3-2 (20-25, 25-19, 18-25, 25-22, 10-15)		Seal (34)	Winsor (23)	Wolf (5)
9/15	Eckerd ^	W 3-1 (25-18, 25-21, 21-25, 25-14)	Santaniello (18)	Seal (46)	Santaniello (14)	Holmes (6)
		L 3-2 (25-11, 20-25, 22-25, 25-21, 11-15)		Seal (37)	Santaniello (23)	Two with 5
9/16		L 3-2 (25-18, 25-27, 23-25, 25-22, 8-15)	Two with 15	Seal (49)	Santaniello (13)	Holmes (5)
9/21		W 3-0 (25-9, 25-12, 25-15)	Marinho (9)	Seal (22)	Two with 4	Two with 2
		W 3-1 (25-13, 20-25, 25-11, 25-16)	Marinho (16)	Seal (33)	Santaniello (11)	Holmes (2)
		W 3-0 (25-8, 25-15, 25-10)	Seal (7)	Pando (16)	Seal (5)	Permenter (5)
9/22	at Catawba	W 3-2 (21-25, 25-15, 20-25, 25-20, 15-12)	Santaniello (18)	Seal (31)	Santaniello (19)	Two with 3
9/28	Montevallo *	W 3-0 (25-12, 25-22, 25-19)	Wolf (10)	Seal (23)	Winsor (14)	Two with 3
9/29	Augusta State *	W 3-1 (20-25, 25-9, 25-18, 25-18)	Seal (13)	Two with 26	Santaniello (14)	Wolf (4)
	Lynn	W 3-1 (25-17, 21-25, 25-15, 25-13)	Santaniello (19)	Seal (26)	Winsor (19)	Seal (4)
10/5	at UNC Pembroke *	W 3-0 (25-12, 25-20, 25-7)	Two with 8	Seal (25)	Santaniello (17)	Piepergerdes (2)
10/6	at Francis Marion *	W 3-0 (25-23, 25-14, 25-11)	Am. Jones (11)	Seal (22)	Winsor (13)	Holmes (3)
10/10	at Flagler *	L 3-2 (18-25, 16-25, 25-23, 25-18, 11-15)		Seal (21)	Winsor (13)	Wolf (5)
10/12	Lander *	W 3-0 (25-21, 25-11, 25-9)	Wolf (11)	Seal (21)	Winsor (11)	Wolf (4)
10/13	USC Aiken *	W 3-0 (25-21, 25-11, 25-18)	Santaniello (13)	Pando (22)	Two with 10	Am. Jones (2)
10/19	vs. Pfeiffer !	W 3-0 (25-12, 25-17, 25-8)	Two with 10	Seal (30)	Two with 9	Two with 4
10/20	at Mount Olive !	W 3-0 (25-17, 25-14, 25-23)	Wolf (13)	Seal (22)	Pando (10)	Three with 3
	vs. Fayetteville State !	W 3-0 (25-13, 25-19, 25-13)	Santaniello (12)	Seal (21)	Winsor (14)	Wolf (4)
10/23	at Rollins	L 3-0 (15-25, 24-26, 19-25)	Two with 9	Seal (21)	Winsor (17)	Three with 2
10/26	UNC Pembroke *	W 3-0 (25-14, 25-14, 25-19)	Am. Jones (10)	Seal (21)	Two with 10	Holmes (5)
10/27	Francis Marion *	W 3-0 (25-18, 25-15, 25-18)	Am. Jones (14)	Seal (28)	Santaniello (11)	Wolf (3)
11/2	at Montevallo *	W 3-2 (21-25, 25-18, 25-16, 13-25, 15-10)	Santaniello (14)	Seal (34)	Santaniello (10)	Wolf (6)
11/3	at Augusta State *	W 3-2 (22-25, 25-22, 25-18, 20-25, 15-13)	Santaniello (18)	Seal (40)	Winsor (18)	Wolf (4)
11/7	Flagler *	W 3-0 (25-21, 25-21, 25-22)	Seal (14)	Pando (17)	Winsor (15)	Four with 2
11/9	at Lander *	W 3-1 (24-26, 25-16, 25-8, 25-19)	Am. Jones (16)	Seal (32)	Santaniello (16)	Wolf (6)
11/10	at USC Aiken *	W 3-0 (25-17, 25-13, 25-12)	Am. Jones (11)	Seal (21)	Santaniello (13)	Holmes (3)
11/16	vs. UNC Pembroke &	W 3-0 (25-13, 25-20, 25-16)	Santaniello (13)	Seal (29)	Winsor (14)	Am. Jones (3)
11/17	vs. Augusta State &	W 3-0 (25-18, 28-26, 25-14)	Wolf (11)	Seal (26)	Winsor (13)	Wolf (5)
11/18	at Flagler &	W 3-2 (15-25, 25-18, 25-19, 21-25, 15-12)		Seal (36)	Winsor (15)	Wolf (6)
11/29	Belmont Abbey \$	W 3-2 (18-25, 25-18, 22-25, 25-8, 15-11)		Seal (34)	Santaniello (16)	Wolf (8)
11/19		L 3-1 (26-24, 23-25, 27-29, 20-25)	Santaniello (13)	Seal (33)	Santaniello (17)	Two with 4
@ 201/			CI 11	10010 M		1 11 (21)
@ 2012	2 Armstrong Volleyball (Challenge	2012 Mount C	Olive College Volley	Dall Classic

% 2012 Carson-Newman Invitational # 2012 Johnson C. Smith Invitational & 2012 Peach Belt Conference Championships (St. Augustine, Fla.) \$ 2012 NCAA DII Southeast Regional

2012 PIRATE SEASON STATISTICS

PLAYER	MP/SP	Kills	Errors	ATTACKS	Pct.	Assists	SA	SE	Digs	BS	BA	BE	BHE	
Taylor Permenter	7/13	17	3	32	.438	0	0	0	3	4	9	0	0	
Brittany Wolf	37/131	297	69	571	.399	3	0	1	28	35	82	15	1	
Kelsey Piepergerdes	22/64	22	5	47	.362	9	8	8	104	0	9	1	0	
Amanda Jones	39/147	404	117	967	.297	5	0	1	88	15	42	11	2	
Ashley Seal	39/145	282	99	636	.288	1166	97	100	241	5	52	7	18	
Kristen Holmes	38/141	190	72	439	.269	6	1	0	21	25	85	10	0	
Jessica Santaniello	39/145	420	129	1131	.257	11	26	19	434	0	24	5	0	
Carina Marinho	39/146	301	140	797	.202	12	44	53	117	5	66	12	3	
Stephanie Sfara	39/145	22	13	107	.084	8	39	35	0	0	0	0	0	
Megan Turpin	3/12	0	0	0	.000	2	0	5	5	0	0	0	0	
Christina Chow	10/36	1	1	4	.000	3	5	11	19	0	0	0	0	
Abby Winsor	39/147	0	4	11	364	60	14	23	459	0	0	0	0	
Megan Pando	32/108	1	8	16	438	550	48	52	143	0	3	1	9	
TOTALS	39/147	1957	660 701	4758	.273	1835	282	308	2005	89	372	63	33	
Opponents	39/147	1443	791	4570	.143	1321	132	224	1767	67	350	69	43	

Since 1999, the Pirates have compiled a 142-43 home record







2012 PEACH BEIT CONFERENCE STANDINGS

C	DPC C	A see C a surre	II arrest	A -	N T	
School	PBC GAMES	All GAMES	Home	Away	Neu	
Armstrong	13-1 .929	33-6 .846	13-4	11-2	9-0	
Flagler	12-2 .857	22-11 .667	9-3	7-3	6-5	
USC Aiken	7-7 .500	18-13 .500	8-4	3-5	7-4	
Augusta State	6-8 .429	19-15 .559	8-4	5-6	6-5	
Francis Marion	6-8 .429	18-12 .600	10-4	4-6	4-2	
Lander	6-8 .429	15-17 .469	5-6	7-8	3-3	
Montevallo	6-8 .429	15-17 .469	5-5	4-9	6-3	
UNC Pembroke	0-14 .000	5-26 .161	2-8	0-12	3-6	

2012 PBC STATISTICAL LEADERS

HITTING PERCENTAGE

Brittany Wolf, Armstrong Manyi Ati, Montevallo Megan Mooney, FMU Rachel Stacy, Flagler	SP 131 113 112 122 147	K-E-ATT. 297-69/571 284-82/634 235-69-540 220-57-533 404-117-967	Рст. .399 (7th NCAA) .319 .307 .306 .297			
к	(IIIS)	Per Set				
P LAYER / SCHOOL	SP	к	K/SET			
Dianna Craine, Flagler	124	425	3.43			
Emilee Taylor, Flagler	125	413	3.30			
Tarryn Angermeier, Lander	122	396	3.25			
Liz Drewry, Francis Marion	112		3.17			
Michelle Walker, Montevallo	111	350	3.15			
A	SSISTS	PER SET				
P LAYER / SCHOOL	SP	Ast	Ast/Set			
Amelia Morgan, Flagler	124	1341	10.81 (23rd NCAA)			
Jessica Register, Lander	122	1136	9.31			
Ashley Seal, Armstrong	145		8.04			
Krystin Wahlig, Augusta State			8.03			
Briana Marquez, Montevallo	75	578	7.71			
Bi	locks	PER SET				
PLAYER/SCHOOL	SP	BS-BA-TB	B_{IK}/S_{ET}			
Tarryn Angermeier, Lander	122	17-100-117	0.96			
J H H	131	35-82-117	0.89			
0,000	112	10-88-98	0.88			
, , ,	93	18-59-77	0.83			
Kristen Holmes, Armstrong	141	25-85-110	0.78			
r)igs l	Per Set				
P LAYER / SCHOOL	SP	Dıç	DIG/SET			
Casey Gnann, Flagler	126	730	5.79 (12th NCAA)			
Samantha Lukralle, USC Aiken	91	517	5.68 (14th NCAA)			
Kaleigh Harvey, Montevallo	117	605	5.17 (26th NCAA)			
Madison Kubal, Lander	116	540	4.66			
Amanda Tagarelli, Augusta St	t. 111	434	3.91			
Service Aces Per Set						
P LAYER / SCHOOL	SP	Aces	Aces/Set			
Ashley Seal, Armstrong	145	97	0.67 (3rd NCAA)			
Ashtin Truesdale, UNC Pembrok	e 100	47	0.47 (45th NCAA)			
Ashley Diedrich, USC Aiken	113	53	0.47 (46th NCAA)			
Megan Pando, Armstrong	108	48	0.44			
Sawyer Gray, UNC Pembroke	100	42	0.42			

2012 ALL-PEACH BEIT TEAM

FIRST TEAM	SECOND TEAM			
Manyi Ati, Montevallo	Tarryn Angermeier, Lander			
Dianna Craine, Flagler	Shannon Byers, USC Aiken			
Casey Gnann, Flagler	Amanda Jones, Armstrong			
Jessica Santaniello, Armstrong	Jenna Keeler, Augusta State			
Ashley Seal, Armstrong	Samantha Lukralle, USC Aiken			
Emilee Taylor, Flagler	Rachel Stacy, Flagler			
Brittany Wolf, Armstrong	Michelle Walker, Montevallo			
CO-FRESHMAN OF THE YEAR: Tarryn	Angermeier, Lander			
& Ash	ley Diedrich, Augusta State			
PLAYER & SETTER OF THE YEAR: AS	hley Seal, Armstrong			
COACH OF THE YEAR: Ashley Stathas.	, Lander			
LIBERO / DS OF THE YEAR: Casey Gnann, Flagler				

2012 PBC TOURNAMENT TEAM

Tarryn Angermeier, Lander Jenna Keeler, Augusta State Dianna Craine, Flagler Sophie Meyer, Flagler Jessica Santaniello, Armstrong

MOST VALUABLE PLAYER: Brittany Wolf, Armstrong

2012 PBC WEEKIY HONORS

DATE	P layer of the W eek	SPECIALIST OF THE WEEK
9/4	Dianna Craine, Flagler	Casey Gnann, Flagler
9/10	Jessica Santaniello, Armstrong	Casey Gnann, Flagler
9/17	Ashley Diedrich, USC Aiken	Amelia Morgan, Flagler
9/24	Carina Marinho, Armstrong	Kailey Smith, Francis Marion
10/1	Shannon Byers, USC Aiken	Amelia Morgan, Flagler
10/8	Shannon Byers, USC Aiken	Ashley Seal, Armstrong
10/15	Dianna Craine, Flagler	Samantha Lukralle, USC Aiken
10/22	Tarryn Angermeier, Lander	Madison Kubal, Lander
10/29	Michelle Walker, Montevallo	Amelia Morgan, Flagler
11/5	Emilee Taylor, Flagler	Ashley Seal, Armstrong
11/12	Manyi Ati, Montevallo	Ashley Seal, Armstrong

ARMSTRONG IN PBC/NCAA STATISTICS

Hitting Percentage:.273, 1st (6th NCAA)Digs per Set:13.64, 8thAssists per Set:12.48, 1st (33rd NCAA)Winning %:.846 (16th NCAA)Blocks per Set:1.87, 1stAces per set:1.92, 1stKills per Set:13.31, 2nd (39th NCAA)(31st NCAA)



2012 PBC OPPONENTS



COLUMBUS STATE	Flagler	FRANCIS MARION	GEORGIA COLLEGE
	·		
@Fri., Sept. 27 7:00 p.m. Sat., Nov. 2 2:00 p.m.	Wed., Oct. 2 7:00 p.m. @Wed., Nov. 8 7:00 p.m.	Sat., Oct. 19 2:00 p.m. @Tues., Nov. 12 7:00 p.m.	Sat., Sept. 21 2:00 p.m @Fri., Oct. 25 7:00 p.m
Location: Columbus, GA Enrollment: 8,300 Nickname: Cougars Colors: Red, White and Blue First Season Of Volleyball Head Coach: Casey Cornett Phone: (706) 565-4343 SID: Cara Lynn Teague Phone: (706) 569-3434 Fax: (706) 569-3435 Web: www.csucougars.com	Location: St. Augustine, FL Enrollment: 2,678 Nickname: Saints Colors: Maroon and Gold 2012 Record: 22-11 Peach Belt: 12-2 / 2nd Series: Armstrong leads 15-13 Head Coach: Brian Heffernan Phone: (904) 819-6376 SID: John Jordan Phone: (904) 819-6465	Location: Florence, SC Enrollment: 4,187 Nickname: Patriots Colors: Red, White and Blue 2012 Record: 18-12 Peach Belt: 6-8 / t4th Series: Armstrong leads 31-22 Head Coach: Paul MacDonald Phone: (843) 661-1246 SID: Michael Hawkins Phone: (843) 661-1222	Location: Milledgeville, GA Enrollment: 9,557 Nickname: Bobcats Colors: Hunter Green and Navy Bh First Season Of Volleyball Head Coach: Gretchen Krumdie Phone: (478) 445-6142 SID: Al Weston Phone: (478) 445-179 Fax: (478) 445-1790 Web: www.gcbobcats.com
	Fax: (904) 810-2369 Web: www.flaglerathletics.com	Fax: (843) 661-4645 Web: www.fmupatriots.com	
GRU Augusta	Lander	Montevalio	UNC PEMBROKE
Wed., Sept. 18 7:00 p.m. @Sat., Oct. 26 2:00 p.m.	@Sat., Oct. 12 2:00 p.m. Fri., Nov. 15 7:00 p.m.	@Fri., Sept. 28 2:00 p.m. Fri., Nov. 1 7:00 p.m.	@Tues., Oct. 8 6:00 p.n Fri., Oct. 18 7:00 p.m
Location: Augusta, GA Enrollment: 9,557 Nickname: Jaguars Colors: Blue and White 2012 Record: 19-15 Peach Belt: 6-8 / 4th Series: Armstrong leads 46-16	Location: Greenwood, SC Enrollment: 3,000 Nickname: Bearcats Colors: Royal Blue & Gold 2011 Record: 13-19 Peach Belt: 3-1 / 8th Series: Armstrong leads 34-1	Location: Montevallo, AL Enrollment: 3,200 Nickname: Falcons Colors: Purple and Gold 2012 Record: 15-17 Peach Belt: 6-8 / t4th Series: Armstrong leads 10-1	Location: Pembroke, NC Enrollment: 6,269 Nickname: Braves Colors: Black and Gold 2012 Record: 5-26 Peach Belt: 0-14 / 8th Series: Armstrong leads 38-9
Head Coach: Sharon Bonaventure Phone: (706) 667-4766 SID: Joey Warren Phone: (706) 731-7925 Fax: (706) 737-1782 Web: www.jaguarsroar.com	Head Coach: Ashley Stathas Phone: (864) 388-8963 SID: Bob Stoner Phone: (864) 388-8962 Fax: (864) 388-8889 Web: www.landerbearcats.com	Head Coach: Katie O'Brien Phone: (205) 665-6598 SID: Wesley Hallman Phone: (205) 665-6606 Fax: (205) 665-6587 Web: www.montevallofalcons.com	Head Coach: Angie Byrd Phone: (910) 775-4117 VB SID: Caryn Savitz Phone: (910) 775-4118 Fax: (910) 521-6540 Web: www.uncpbraves.com
USC AIKEN	Florida Southern	N EWBERRY	PALM BEACH ATLANTI
<pre>@Fri., Oct. 11 7:00 p.m. Sat., Nov. 16 2:00 p.m.</pre>	Sat., Nov. 9 11:00 a.m. @St. Augustine, Fla.	@Sat., Oct. 5 1:00 p.m.	Sat., Nov. 9 5:00 p.m. @St. Augustine, Fla.
Location: Aiken, SC Enrollment: 3,303 Nickname: Pacers Colors: Cardinal, Navy & White 2012 Record: 18-13 Peach Belt: 7-7 / 3rd Series: Armstrong leads 30-23	Location: Lakeland, FL Enrollment: 2,185 Nickname: Moccasins Colors: Red and Blue 2012 Record: 22-12 Sunshine State: 11-5 / 3rd Series: FSC leads 16-5	Location: Newberry, SC Enrollment: 1,025 Nickname: Wolves Colors: Scarlet and Gray 2012 Record: 19-15 South Atlantic: 10-8 / 5th Series: Armstrong leads 6-0	Location: West Palm Bch, Fl Enrollment: 3.171 Nickname: Sailfish Colors: Navy Blue and Whi 2012 Record: 35-4 Series: Armstrong leads 2-1
Head Coach: Glenn Cox Phone: (803) 641-3373 SID: Brent Hager Phone: (803) 641-3252 Fax: (803) 641-3759 Web: www.pacersports.com	Head Coach: Jill Stephens Phone: (863) 680-4474 SID: Ben Greenberg Phone: (863) 680-4256 Fax: (863) 680-3953 Web: www.fscmocs.com	Head Coach: Todd Hay Phone: (803) 321-5237 SID: Josh Manck Phone: (803) 321-5667 Fax: (803) 680-5169 Web: www.newberrywolves.com	Head Coach: Bob White Phone: (561) 803-2528 SID: Michael Brown Phone: (561) 803-2529 Fax: (561) 835-4329 Web: www.pbasailfish.com

I





2013 Opponents / PBC Ledger

2013 PIRATE VOLLEYBALL CLASSIC PRESENTED BY OPTIM ORTHOPEDICS

Friday, September 16 - Saturday, September 7 Savannah. Ga.

FRIDAY, SEPTEMBER 6

- 1:00 p.m. Armstrong vs. Erskine (Court 1) Lincoln Memorial vs. Shorter (Court 2) 4:00 p.m. Flagler vs. North Alabama (Court 1)
- GRU Augusta vs. Erskine (Court 2)
- 7:00 p.m. Armstrong vs. Lincoln Memorial (Court 1) GRU Augusta vs. North Alabama (Court 2) Flagler vs. Shorter (Court 3)

SATURDAY, SEPTEMBER 7

10:00 a.m.	Armstrong vs. North Alabama (Court 1)
	Flagler vs. Lincoln Memorial (Court 2)
	GRU Augusta vs. Shorter (Court 3)
1:00 p.m.	North Alabama vs. Erskine (Court 1)
	Lincoln Memorial vs. GRU Augusta (Court 2
4:00 p.m.	Armstrong vs. Shorter (Court 1)
-	Flagler vs Erskine (Court 2)

ERSKINE Location: Due West, SC

Nickname: Flying Fleet

Affiliation: NCAA II

2012 Record: 16-13

LINCOLN MEMORIAL Location: Harrogate, TN Nickname: Railsplitters

Affiliation: NCAA II 2012 Record: 21-14 Conference Carolinas: 13-3 / 3rd South Atlantic: 12-6 / 3rd

NORTH ALABAMA

Location: Florence, AL Nickname: Lions Affiliation: NCAA II **2012 Record:** 12-18 Gulf South: 7-9 / 5th

SHORTER Location: Rome, Ga.

Nickname: Hawks Affiliation: NCAA II (Transition) 2012 Record: 27-7 **First Year In Gulf South**

2012 MOUNT OLIVE INVITATIONAL

Friday, September 13 - Saturday, September 14 Mount Olive, N.C.

MARY

Location: Bismarck, ND Nickname: Marauders Affiliation: NCAA II 2012 Record: 3-24 Northern Sun: 3-17 / 14th

MOUNT OLIVE

Location: Mount Olive, NC Nickname: Trojans Affiliation: NCAA II 2012 Record: 9-19 **Conference Carolinas:** 5-11 / t5th South

PFEIFFER

Location: Misenheimer, NC Nickname: Falcons Affiliation: NCAA II 2012 Record: 8-19 **Conference Carolinas:** 5-11 / t5th South

PEACH BEIT YEAR-BY-YEAR **C**HAMPIONS

1991.....USC Aiken 1992.....USC Aiken 1993.....USC Spartanburg 1994.....USC Spartanburg 1995.....USC Aiken 1996..... Francis Marion 1997.....North Florida 1998..... FMU & UNF 1999.....North Florida 2000.....North Florida 2001.....North Florida 2002.....North Florida 2003.....North Florida 2004.....North Florida 2005..... Armstrong Atlantic 2006.....Armstrong, USC Aiken and Francis Marion 2007.....USC Aiken 2008..... Armstrong Atlantic 2009..... Flagler 2010..... Flagler 2011 Armstrong, Flagler 2012..... Armstrong

COMPOSITE **PEACH BEIT** W-L RECORDS

Flagler	51-5	.911
Armstrong	172-82	.677
USC Aiken	146-106	.579
Montevallo	29-27	.518
Francis Marion	128-124	.508
Augusta State	70-184	.276
Lander	52-147	.261
UNC Pembroke	62-188	.248
Columbus State	First Seas	son
Georgia College	First Seas	son



Armstrong Individual Records - Career



SETS PLAYED

1.	Sarah Haynes, 1999-2002	. 496
2.	Casey Howett, 2008-11	. 494
3.	Traci Knuth, 2003-06	. 493
4.	Erin Melius, 1999-2002	. 485
5.	Sofie Hakansson, 1999-2002	. 483
6.	Christina Flores, 2003-06	. 452
7.	Tracy Fowler, 1994-97	. 429
	Amanda Jones, 2009-12	. 419
9.	Candice Modlinski, 2001-04	. 421
10.	Rindy Vidovich, 2004-08	. 418

Kuis

1. Traci Knuth, 2003-06 1	409
2. Sarah Haynes, 1999-2002 1	383
3. Sofie Hakansson, 1999-2002 1	265
4. Jessica Santaniello, 2010 1	129
5. Amanda Jones, 2009-12 1	123
6. Tracy Fowler, 1994-97 1	087
7. Candice Modlinski, 2001-04 1	063
8. Rindy Vidovich, 2004-08 1	024
9. Sherrene Benedict, 1992-93	39
Gwen Clarke, 2006-10 9	39

KILLS PER SET (MIN. 150 SP)

1.	Nicole Smith, 1993-94	4.47
2.	Sherrene Benedict, 1992-93	3.68
3.	Koreena Kaminski, 1991-92	3.51
4.	Lindsay Ehlers, 1999-2000	3.32
5.	Traci Knuth, 2003-2006	2.86
6.	Sarah Haynes, 1999-2002	2.78
7.	Micah Roman, 1999-2000	2.72
8.	Jessica Santaniello, 2010	2.71
9.	Amanda Jones, 2009-12	2.68
10.	Sofie Hakansson, 1999-2002	2.62

HITTING % (MIN. 500 KILLS)


1. Michele Remlinger, 2008-09	
2. Nicole Smith, 1993-94	347
3. Brittany Wolf, 2009-12	
4. Kris Bringewatt, 1999-2000	
5. Sarah Haynes, 1999-2002	300
6. Sherrene Benedict, 1992-93	
7. Traci Knuth, 2003-06	278
8. Sofie Hakansson, 1999-2002	274
9. Lindsay Ehlers, 1999-2000	271

Coach	Years	W-L	Pet.
Roger Hansen	1986-88	10-41	.196
William Buckley	1989-90	6-27	.182
Carol Wilson	1991-92	42-25	.627
Alvin Jones	1993	17-19	.472
Carol Meegan	1994-98	69-69	.500
B.J. Ford	1998	7-22	.241
Alan Segal	1999-2007	233-104	.691
Will Condon	2008-	146-40	.785
OVERALL	28 Years	530-347	.604
MOST WINS, SINGLE SEASON: 36, Alan Segal (1999) & Will Condon (2011)			
BEST WINNING PERCENTAGE, SINGLE SEASON: 36-3, .923, Will Condon (2011)			
Most Losses, Single Season: 27, Carol Meegan (1995)			
LOWEST WINNING PERCENTAGE, SINGLE SEASON: 2-22, .083, Roger Hansen (1986)			

A CCI	

1.	Erin Melius, 1999-2002	5582
2.	Ashley Seal, 2011-2012	2600
3.	Amanda Shelton, 1995-97	2582
4.	Margaret Thornton, 2004-06	2400
5.	Hannah Segebart, 2007-08	2088
6.	Megan Pando, 2010	1791
7.	Christine Ladewski, 1997-98	1715
8.	Hui Gibbs, 1992, 1994	1653

9. Kristin Standhardinger, 2009 1363



DIGS

- 1. Casey Howett, 2008-2011...... 1682 2. Christina Flores, 2003-06...... 1541 3. Tracy Fowler, 1994-97...... 1360
- 4. Sofie Hakansson, 1999-2002 1301
- 5. Jessica Santaniello, 2010- 1261 6. Traci Knuth, 2003-06 1169
- 7. Torrie Bevolo, 2008-10...... 1122
- 8. Nicole Yates, 2006-09 1059
- 9. Erin Melius, 1999-2002 1054

DIGS PER SET (MIN. 150 SP)

1.	Casey Howett, 2008-11	. 3.41
	Christina Flores, 2003-06	. 3.41
3.	Adriana Miller, 2005-06	. 3.37
4.	Tracy Fowler, 1994-97	. 3.17
5.	Sherrene Benedict, 1992-93	. 3.10
	Micah Roman, 1999-2000	. 3.10
7.	Jessica Santaniello, 2010	. 3.03
	Jessica Santaniello, 2010 Torrie Bevolo, 2008-10	
8.	- ,	. 2.91
8. 9.	Torrie Bevolo, 2008-10	. 2.91 . 2.84
8. 9.	Torrie Bevolo, 2008-10 Koreena Kaminski, 1991-92	. 2.91 . 2.84 . 2.78

ALL-TIME ARMSTRONG COACHING RECORDS

	IN ICOLE	SMIT

1. Sofie Hakansson, 1999-2002 244 2. Erin Melius, 1999-2002 201 3. Tracy Fowler, 1994-97...... 177 4. Candice Modlinski, 2001-04...... 175 5. Ashley Seal, 2011-12 162 6. Margaret Thornton, 2004-06......143 7. Koreena Kaminski, 1991-92 136 8. Sarah Haynes, 1999-2002 131

SERVICE ACES

Christina Flores, 2003-06...... 131 10. Traci Knuth, 2003-06 130


TOTAL BLOCKS

1.	Traci Knuth, 2003-06	536
2.	Candice Modlinski, 2001-04	425
3.	Sarah Haynes, 1999-2002	420
4.	Brittany Wolf, 2009-12	412
	Christy Johansen, 1991-92	
6.	Darcey Krug, 2001-04	371
7.	Rindy Vidovich, 2004-08	288
8.	Leah Schmiedge, 2005-06	284
	Christy Spires, 1997-98	
0.	Lauren Good, 2003-06	252
_		

BLOCKS PER SET MIN. 150 SP

ι.	Christy Johansen, 1991-92	1.77
	Leah Schmiedge, 2005-06	
3.	Christy Spires, 1997-98	1.15
1.	Nicole Smith, 1993-94	1.09
	Traci Knuth, 2003-06	1.09
5.	Leia Pittman, 2009-11	1.04
7	Candice Modlinski 2001 04	1.01

- 8. Brittany Wolf, 2009-12 1.00
- 9. Darcey Krug, 2001-04 0.95
- 10. Kris Bringewatt, 1999-2000...... 0.90







SETS PLAYED

1.	Amanda Jones, 2012	
2	Abby Winsor, 2012	
	Carina Marinho, 2012	
4.	Ashley Seal, 2012	145
	Jessica Santaniello, 2012	145
	Stephanie Sfara, 2012	145
7.	Kristen Holmes, 2012	141
8.	Allyson Ray, 2007	139
	Nicole Yates, 2007	139
10.	Jessica Santaniello, 2011	137

Kills

	Nicole Smith, 1994 Sherrene Benedict, 1992	
	Andrea Jany, 1996	
4.	Koreena Kaminski, 1992	452
5.	Sherrene Benedict, 1993	445
6.	Sofie Hakansson, 2002	. 440
7.	Meike Behrensen, 1997	430
8.	Jessica Santaniello, 2012	420
9.	Sofie Hakansson, 2001	415
10.	Sarah Haynes, 2001	406

Kills Per Set

1. Nicole Smith, 1994	5.49
2. Andrea Jany, 1996	4.51
3. Sherrene Benedict, 1992	3.86
4. Meike Behrensen, 1997	3.77
5. Lindsay Ehlers, 1999	3.58
6. Koreena Kaminski, 1991	3.52
7. Koreena Kaminski, 1992	3.50
Sherrene Benedict, 1993	3.50
9. Betsy Richardson, 1996	3.46
10. Sofie Hakansson, 2002	3.44

HITTING PERCENTAGE

1.	Andrea Jany, 1996
2.	Brittany Wolf, 2011
3.	Brittany Wolf, 2012
4.	Kathrin Standhardinger, 2009
5.	Nicole Smith, 1994
6.	Michele Remlinger, 2009
	Michele Remlinger, 2008
8.	Kris Bringewatt, 1999
9.	Candice Modlinski, 2004
10.	Sarah Haynes, 2000

Assists 1. Erin Melius, 2002...... 1708

2. Ashley Seal, 2011 1434 3. Erin Melius, 2000...... 1417 4. Erin Melius, 2001...... 1397 5. Kristin Standhardinger, 2009 1363 6. Hannah Segebart, 2008 1227 7. Ashley Seal, 2012 1166 8. Megan Pando, 2010...... 1160 9. Amanda Shelton, 1996..... 1107 10. Erin Melius, 1999...... 1060

DIGS 1. Nicole Yates, 2007 572 2. Casey Howett, 2009 526 3. Casey Howett, 2008 492 4. Abby Winsor, 2012 459 5. Jessica Santaniello, 2011 451 6. Christina Flores, 2004...... 440 7. Jessica Santaniello, 2012...... 434

Sofie Hakansson, 2001...... 428 9. Koreena Kaminski, 1992 422

10. Torrie Bevolo, 2008 419

DIGS PER SET 1. Nicole Yates, 2007 4.12 2. Casey Howett, 2009 3.95 3. Casey Howett, 2008 3.87 5. Adriana Miller, 2006...... 3.70 6. Andrea Jany, 1996...... 3.63 Casey Howett, 2010 3.61

SERVICE ACES

3. Koreena Kaminski, 1992 83 Amanda Shelton, 1995......67 Ashley Seal, 2011 65 8. Megan Pando, 2010...... 60 9. Tracy Fowler, 1996 59 10. Micah Roman, 2000...... 58

8.

2.

ARMSTRONG TEAM SINGLE-SEASON RECORDS

T OTAL BLOCKS


1.	Christy Johansen, 1992	226
2.	Christy Johansen, 1991	177
3.	Monika Beldzinska, 1998	154
4.	Candice Modlinski, 2003	152
	Leia Pittman, 2011	152
5.	Brittany Wolf, 2010	151
7.	Andrea Jany, 1996	148
8.	Traci Knuth, 2005	145
9.	Traci Knuth, 2003	144
	Leah Schmiedge, 2006	144
	-	





TOTAL BLOCKS PER SET

1. Christy Johansen, 1991	1.86
2. Christy Johansen, 1992	1.70
3. Kate Schuchardt, 1991	1.42
4. Andrea Jany, 1996	1.38
5. Monika Beldzinska, 1998	1.36
6. Nicole Smith, 1993	1.34
7. Candice Modlinski, 2004	1.27
8. Candice Modlinski, 2003	1.26
9. Leah Schmiedge, 2005	1.19
10. Christy Spires, 1997	1.16
Traci Knuth, 2003	1.16
Traci Knuth, 2005	1.16



SHERRENE	Benedict

KIIIS 2,101,2002

TOTAL ATTACKS 5.192,2004

ATTACK PERCENTAGE .273.2012

> **S**ERVICE ACES 355, 1992

T OTAL BLOCKS 542, 1992

> Assists 2,051,2008

> Digs 2,549,2007

VICTORIES 36.1999 & 2011



<u>Ashley Seal broke</u> the Armstrong single-season service ace record in 2012

ARMSTRONG INDIVIDUAL MATCH RECORDS



Most Kills - 3 Set Match MOST KILLS - 4 SET MATCH MOST KILLS - 5 SET MATCH 41, Andrea Jany at SCAD, 9/17/96 35, Nicole Smith vs. Francis Marion, 9/30/94 33, Sherrene Benedict at FMU, 11/14/92 27, Nicole Smith at West Georgia, 10/9/94 33, Nicole Smith vs. UNC Pembroke, 10/1/94 29, Sherrene Benedict vs. USC Aiken, 11/6/93 22, Koreena Kaminski at Augusta State, 10/5/91 31, Betsy Richardson vs. Elon, 9/28/96 28, Tracy Fowler vs. Francis Marion, 9/29/95 22, Nicole Smith vs. Mars Hill, 10/8/94 30, Nicole Smith vs. High Point, 9/24/94 28, Nicole Smith vs. UNC Pembroke, 9/24/94 29, Sherrene Benedict vs. Augusta State, 11/14/92 21, Nicole Smith vs. Augusta State, 10/1/94 27, Lindsay Ehlers vs. Western State, 8/25/00 21, Lindsay Ehlers vs. Mars Hill, 9/10/99 28, Nicole Smith at USC Aiken, 10/11/94 26, Koreena Kaminski vs. Paine, 9/23/91 26, Sherrene Benedict vs. Tusculum, 10/29/93 21, Nicole Smith vs. Columbia, 10/30/94 28, Koreena Kaminski vs. Bentley, 9/26/92 20, Koreena Kaminski at Augusta State, 11/8/91 28, Tracy Fowler vs. Elon, 9/28/96 26, Betsy Richardson at Augusta St., 9/26/96 20, Micah Roman vs. Saginaw Valley St., 9/1/00 27, Nicole Smith vs. USC Aiken, 9/30/94 26, Gwen Clarke vs. Augusta St., 11/10/07 26, Nicole Smith vs. Francis Marion, 11/12/94 20, Andrea Jany vs. USC Aiken, 10/15/96 25, Andrea Jany at Augusta St., 9/26/96 25, Rindy Vidovich at USC Aiken, 9/27/08 25, Brendyce Budd vs. Saint Leo, 9/12/008 BEST HITTING % - MIN. 10 ATT. Best Hitting % - Min. 20 Att. BEST HITTING % - MIN. 30 ATT. .909 (10-0/11) Brittany Wolf vs. Pfeiffer, 10/19/12 .727 (16-0/22) Sarah Haynes vs. W. Georgia, 9/9/00 .645 (20-0/31) Sofie Hakansson vs. FT, 10/15/01 .818 (9-0/11) Cindy Pound at Voorhees, 9/14/92 .708 (17-0/24) Sarah Haynes vs. ASU, 10/21/00 .545 (28-4/44) K. Kaminski vs. Bentley, 9/26/92 .545 (19-1/33) Michele Remlinger vs. LU, 11/21/08 .786 (11-0/14) Brittany Wolf vs. Lander, 10/12/12 .700 (16-2/20) Sherrene Benedict vs. ASU, 9/25/93 778 (14-0/18) Michele Remlinger at CAU, 9/16/08 .679 (21-2/28) Nicole Smith vs. Columbia, 10/30/94 .543 (21-2/35) Lindsay Ehlers vs. MHC, 9/10/99 .769 (10-0/13) Sarah Haynes vs. Rollins, 10/14/00 .679 (19-0/28) Nicole Smith vs. West Ga., 9/25/94 .512 (25-4/41) Brendyce Budd vs. Lynn, 9/10/11 .500 (23-2/42) Nicole Smith vs. SAPC, 9/10/94 .769 (10-0/13) Sarah Haynes vs. USCA, 11/10/00 .636 (14-0/22) Gwen Clarke at Catawba, 9/4/10 .765 (14-1/17) Michele Remlinger vs. SAPC, 10/24/09 .636 (16-2/22) Brittany Wolf at FMU, 10/18/11 .500 (18-2/32) Lindsay Ehlers at ASU, 10/13/99 750 (9-0/12) Sherrene Benedict at Voorhees, 9/14/92 .621 (18-0/29) Michele Remlinger at Flagler, 10/15/08 .500 (19-3/32) Rindy Vidovich vs. WGA, 10/18/08 .737 (16-2/19) Nicole Smith vs. FVSU, 10/21/94 .607 (18-1/28) Sofie Hakansson vs. Lander, 9/28/02 .489 (27-5/45) Nicole Smith vs. USCA, 9/30/94 .733 (12-1/15) Darcey Krug at Coker, 9/18/04 .600 (14-2/20) Traci Knuth vs. Christian Bros., 9/5/03 .474 (19-1/38) Shelley Weekes vs. FSC, 9/13/02 .722 (14-1/18) Kris Bringewatt vs. FMU, 11/12/99 .577 (18-3/26) Koreena Kaminski vs. Lee, 10/3/92 .474 (19-1/38) Gwen Clarke vs. Lander, 9/21/07 SERVICE ACES - 3 SET MATCH SERVICE ACES - 4 SET MATCH SERVICE ACES - 5 SET MATCH 9, Margaret Thornton vs. Converse, 9/18/04 9, Koreena Kaminski vs. Troy State, 9/26/92 6, Koreena Kaminski vs. PBAC, 10/16/92 8, Erin Melius vs. Pfeiffer, 8/30/02 8, Koreena Kaminski vs. SCAD, 9/23/92 6, Koreena Kaminski vs. FMU, 11/14/92 8, Erin Melius vs. Georgia Southwestern, 9/4/02 8, Erin Melius vs. North Florida, 11/13/99 6, Nicole Smith vs. PBAC, 9/16/93 8, Allyson Ray vs. North Greenville, 9/22/07 7, Michelle Cope vs. Francis Marion, 11/12/94 6, Kara Jerden at Alabama-Huntsville, 9/15/07 7, Candice Modlinski vs. Augusta State, 10/30/04 7, Amanda Shelton vs. Flagler, 10/3/95 5, Nicole Smith vs. Alabama State, 10/1/93 5, Keila Nelson vs. North Alabama, 9/22/95 7, Angie Michel vs. Augusta State, 9/25/93 6, Koreena Kaminski vs. LaGrange, 10/25/91 7, Stacy Yates vs. Western State, 8/26/05 6, Sara Stroud at Albany State, 9/28/93 5, Sarah Haynes vs. Western State, 8/25/00 7, Ashley Seal at Johnson C. Smith, 9/21/12 6, Tracy Fowler vs. Wofford, 9/24/94 5, Micah Roman vs. North Florida, 10/25/00 6, Kelly Wertz at Fort Valley State, 9/25/95 5, Micah Roman at USC Upstate, 10/28/00 6, Sarah Haynes at West Georgia, 8/25/01 5, Kara Jerden at Christian Brothers, 8/24/07 6, Candice Modlinski at Catawba, 10/19/01 4, several times 6. Sofie Hakansson at Catawba, 10/19/01 Assists - 3 Set Match Assists - 4 Set Match Assists - 5 Set Match 76, Amanda Shelton vs. SCUP, 9/14/96 60, Kelly Asbury vs. Colorado Christian, 9/6/03 73, Amanda Shelton vs. UNCP, 9/30/95 59, Erin Melius vs. Mars Hill, 9/10/99 70, Erin Melius at Catawba, 10/19/01 71, Hannah Segebart vs. LMU, 11/22/09 58, Erin Melius vs. Harding, 9/20/02 70, Hannah Segebart vs. Lander, 11/21/09 69, Christine Ladewski at SCUP, 9/13/97 56, Erin Melius vs. Saginaw Valley St., 9/1/00 67, Christine Ladewski vs. Augusta St., 10/28/97 67, Erin Melius vs. Western State, 8/25/00 67, Erin Melius vs. USC Upstate, 11/16/00 65, Shannon Tracey at USC Upstate, 11/14/03 48, Colleen Fitzsimons vs. SCAD, 9/28/99 64, Hannah Segebart vs. Flagler, 10/10/07 48, Erin Melius at North Florida, 11/10/99 63, Amanda Shelton vs. FMU, 9/29/95 48, Erin Melius vs. USC Upstate, 9/28/01 64, Hui Gibbs vs. Francis Marion, 9/30/94 63, Kelly Asbury vs. Fla. Southern, 9/12/03 61, Erin Melius vs. Florida Tech, 9/18/99 47, Kelly Asbury vs. Catawba, 9/13/03 64, Erin Melius vs. Augusta State, 11/15/02 46, Erin Melius vs. Presbyterian, 9/5/99 63, Erin Melius at USC Upstate, 10/26/02 61, Megan Pando at Francis Marion, 11/5/10 46, Colleen Fitzsimons at Augusta St., 10/13/99 60, Hannah Segebart at USC Aiken, 9/27/08 62, Erin Melius vs. Florida Tech, 10/15/01 59, Erin Melius vs. West Georgia, 9/18/99 59, Amanda Shelton at Augusta State, 9/26/96 59, Erin Melius vs. Catawba, 9/14/02 59, Kristin Standhardinger vs. Catawba, 9/5/09 DIGS - 3 SET MATCH DIGS - 4 SET MATCH DIGS - 5 SET MATCH 29, Micah Roman vs. Mars Hill, 9/10/99 31, Micah Roman vs. Barry, 9/1/00 39, Koreena Kaminski at FMU, 9/25/91 26, Nicole Yates vs. UNC Pembroke, 10/19/07 25, Andrea Jany at North Florida, 9/11/96 30, Tracy Fowler vs. USC Upstate, 9/14/96 34, Nicole Yates at Anderson, 9/23/07 30, Christina Flores at Lander, 10/6/06 33, Sara Stroud vs. Tusculum, 10/29/93 25, Nicole Yates vs. St. Andrews, 10/27/07 23, Hui Gibbs vs. Francis Marion, 11/14/92 29, Andrea Jany vs. USC Upstate, 9/14/96 33, Sara Stroud vs. Tusculum, 10/29/93 23, Nicole Yates at Lander, 11/2/07 22, Kara Jerden vs. Catawba, 9/7/07 28, Kinsey Ross vs. Florida Tech, 10/15/01 32, Melanie Methe vs. Tusculum, 10/29/93 27, Tracy Fowler vs. Elon, 9/29/96 30, Christina Flores at Francis Marion, 11/2/04 21, Angie Michel at Charleston Sthrn., 10/5/93 21, Tracy Fowler vs. Saint Leo. 9/15/95 27, Casey Howett at Lander, 10/7/08 29, Melanie Methe vs. USC Aiken, 10/30/93 Tracy Fowler vs. Saint Leo, 9/15/95 26, Sherrene Benedict vs. North Florida, 10/9/92 29, Sara Stroud vs. USC Aiken, 10/30/93 21, Mica Roman vs. Saint Leo, 9/10/99 21, Sofie Hakansson vs. Harding, 9/20/02 21, Rindy Vidovich vs. Francis Marion, 5/12/05 29, Casey Howett at USC Aiken, 9/27/08 26, Colleen Fitzsimons vs. North Fla., 11/13/99 26, Adriana Miller vs. Francis Marion, 10/27/06 28, Melanie Methe vs. USC Aiken, 11/6/93 21, Casey Howett vs. Lincoln Memorial, 11/20/09 28, Christina Flores vs. Winona State, 4/1/05 21, Jessica Santaniello vs. Anderson (SC), 9/10/11

Andrea Jany's 41 kills are an NCAA DII three-set match record





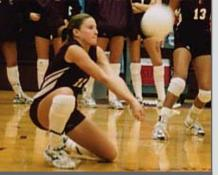
Most Kills - 3 Set Match	Most Kills - 4 Set Match	Most Kills - 5 Set Match
68 vs. Colorado Christian, 9/6/03 64 vs. Harding, 9/20/02 63 vs. Mars Hill, 9/10/99 61 vs. Saginaw Valley State, 9/1/00 60 vs. USC Upstate, 10/17/99 59 vs. SCAD, 9/28/99 58 vs. Tusculum, 10/20/01 57 vs. Belhaven, 9/25/07 56, four times. Last: vs. USC Upstate, 10/8/04	81 at Catawba, 10/19/01 79 vs. Augusta State, 11/14/92 77 vs. Francis Marion, 9/30/94 77 at USC Upstate, 11/14/03 76 vs. USC Upstate, 11/16/00 74 vs. High Point 9/24/94 73 vs. Catawba, 9/14/02 73 vs. Augusta State, 11/15/02 72 vs. Lander, 9/28/02 71 vs. Augusta State, 10/21/06	89 vs. UNC Pembroke, 9/30/95 78 vs. Francis Marion, 9/29/95 78 vs. Augusta State, 10/10/07 77 at Francis Marion, 9/28/07 77 vs. Lander, 11/21/08 76 vs. USC Aiken, 11/6/93 76 vs. Lincoln Memorial, 11/22/08 75 vs. SCAD, 11/3/93 75 at Francis Marion, 11/14/92 74 vs. Tusculum, 10/29/93 74 vs. Florida Southern, 9/12/03
BEST HITTING % - 3 SET MATCH	Best Hitting % - 4 Set Match	Best Hitting % - 5 Set Match
.581 (20-2/31) at Voorhees, 10/14/91 .508 (37-6/61) at Voorhees, 9/14/92 .508 (38-7/61) vs. St. Augustine's, 9/21/12 .505 (50-2/95) at UNC Pembroke, 10/22/05 .492 (41-10/63) vs. Augusta State, 9/25/93 .489 (50-5/92) vs. UNC Pembroke, 9/24/05 .486 (23-5/37) vs. Millsaps, 10/3/92 .485 (40-8/66) at Johnson C. Smith, 9/21/12 .464 (55-10/97) at Coker, 9/18/04 .456 (41-5/79) at Clark Atlanta, 9/16/08	.448 (52-9/96) at Paine, 10/1/93 .419 (70-13/136) vs. Bentley, 9/26/92 .389 (58-14/113) vs. Cal State Chico, 8/26/00 .363 (79-21/160) vs. Augusta State, 11/14/92 .352 (56-13/122) vs. USC Aiken, 10/31/09 .333 (51-13/114) vs. USC Aiken, 11/5/11 .331 (67-16/154) vs. USC Upstate, 11/4/05 .321 (74-24/156) vs. High Point, 9/24/94 .321 (49-15/106) vs. Francis Marion, 10/1/11 .320 (56-15/128) vs. Bridgeport, 9/5/08	.344 (62-40/128) vs. PBAC, 10/16/92 .309 (44-14/97) vs. SCAD, 9/21/94 .289 (75-25/173) vs. SCAD, 9/21/94 .288 (68-22/160) vs. Georgia Southern, 10/6/92 .279 (77-20/204) vs. Lander, 11/21/08 .268 (65-25/149) at Flagler, 11/18/12 .258 (70-23/182) at Augusta State, 11/3/12 .255 (60-21/153) vs. P.RRio Piedras, 9/16/12 .254 (60-17/169) vs. Florida Southern, 9/15/12 .253 (69-28/162) vs. New York Tech, 9/4/04 .250 (76-26/200) vs. Catawba, 11/22/08
SERVICE ACES - 3 SET MATCH	SERVICE ACES - 4 SET MATCH	SERVICE ACES - 5 SET MATCH
20 at Savannah State, 9/23/91 20 vs. Savannah State, 9/4/99 18 vs. NC Central, 8/31/02 17 at Florida Tech, 10/14/06 16, eight times	21 vs. LaGrange, 10/25/91 17 vs. SCAD, 9/23/92 17 vs. Troy State, 9/26/92 17 vs. Francis Marion, 10/5/01 16 vs. Valdosta State, 8/24/01 15 vs. Albany State, 10/1/93 15 at Paine, 10/1/93 15 vs. Augusta State, 11/12/94 15 vs. Saint Leo, 9/8/01 15 vs. Saginaw Valley State, 9/2/05	18 vs. Paine, 9/23/91 17 vs. SCAD, 10/9/91 16 vs. Presbyterian, 9/12/03 15 vs. North Alabama, 9/22/95 15 vs. USC Upstate, 9/30/95 15 vs. Angelo State, 9/1/01 14 vs. Palm Beach Atlantic, 10/16/92 14 vs. Palm Beach Atlantic, 9/16/93 14 at Christian Brothers, 8/24/07 13 at Augusta State, 10/27/07 13 vs. Catawba, 9/5/09
Assists - 3 Set Match	Assists - 4 Set Match	Assists - 5 Set Match
65 vs. Colorado Christian, 9/6/03 62 vs. Mars Hill, 9/10/99 59 vs. Saginaw Valley State, 9/1/00 58 vs. Harding, 9/20/02 55 vs. Belhaven, 8/25/07 54 at North Florida, 11/10/99 54 vs. Fort Valley State, 8/24/01 54 vs. USC Upstate, 10/8/04 53 vs. USC Upstate, 10/17/99 53 vs. Catawba, 9/13/03 53 at Coker, 9/18/04 53 vs. Harding, 8/26/05 53 vs. West Georgia, 9/18/05	76 vs. USC Upstate, 9/14/96 75 vs. Francis Marion, 9/30/94 74 at Catawba, 10/19/01 69 at USC Upstate, 9/13/97 69 vs. Lander, 9/28/02 69 vs. Augusta State, 11/15/02 69 at USC Upstate, 11/16/00 67 vs. USC Upstate, 11/16/00 67 vs. Augusta State, 10/28/97 67 vs. Florida Tech, 10/15/01 67 vs. Catawba, 9/14/02	 81 vs. UNC Pembroke, 9/30/95 77 vs. Augusta State, 10/10/07 76 vs. Lander, 11/21/08 73 vs. Lincoln Memorial, 11/22/08 71 vs. Western State, 8/25/00 71 at Francis Marion, 9/28/07 69 vs. Florida Southern, 9/12/03 68 vs. Francis Marion, 9/29/95 68 vs. USC Upstate, 10/25/03 68 vs. Francis Marion, 9/23/05 68 vs. Flagler, 10/10/07
DIGS - 3 SET MATCH	DIGS - 4 SET MATCH	Digs-5 Set Match
91 vs. Colorado Christian, 9/6/03 87 vs. UNC Pembroke, 10/19/07 86 vs. St. Andrews, 10/27/07 83 vs. Francis Marion, 11/14/92 82 vs. Catawba, 9/7/07 81 vs. Harding, 9/20/02 81 at Lander, 9/26/03 81 at Lander, 11/5/04 80 at Lander, 11/2/07 78 at Augusta State, 10/27/93 78 vs. Barton, 9/22/07	123 vs. North Florida, 11/13/99 122 at Lander, 10/6/06 110 vs. North Alabama, 10/30/93 107 vs. Florida Tech, 10/15/01 104 vs. Augusta State, 11/14/92 103 vs. Southeastern Oklahoma, 8/26/06 102 vs. USC Upstate, 10/27/01 99 vs. Barry, 9/8/00 98 at Lander, 10/7/08 96 vs. Lander, 9/21/07	163 vs. Tusculum, 10/29/93 136 vs. USC Aiken, 10/30/93 119 at Anderson, 9/23/07 116 at Francis Marion, 9/25/91 114 vs. Winona State, 9/1/05 108 vs. UNC Pembroke, 9/30/95 106 at Francis Marion, 11/14/92 106 vs. USC Aiken, 11/6/93 106 vs. Western State, 8/25/00 106 vs. Angelo State, 9/1/01
ARMSTRONG HA	d four of its top 10 five-set h	ITTING PERFORMANCES IN 2012

HONOR ROLL

PEACH REIT CONFERENCE

All-	PEACH BEIT CONFERENCE
1991	Koreena Kaminski
1992	Koreena Kaminski
	Sherrene Benedict
1993	Sherrene Benedict
1994	Nicole Smith
1996	Andrea Jany
1997	Meike Behrensen
	Sandra Gluchy
1999	Kris Bringewatt
	Lindsay Ehlers
	Colleen Fitzsimons
2000	Micah Roman
2000	Lindsay Ehlers
	Sarah Haynes Micah Roman
2001	Sofie Hakansson
2001	Sarah Haynes
	Erin Melius
2002	Sofie Hakansson
	Sarah Haynes
	Erin Melius
2003	Traci Knuth
	Darcey Krug
	Candice Modlinski
2004	Ashley Lavender
	Traci Knuth
2005	Darcey Krug
2005	Lauren Good
2006	Traci Knuth Traci Knuth
2000	Rindy Vidovich
2007	Gwendolyn Clarke
2008	Hannah Segebart
	Rindy Vidovich
2009	Casey Howett
	Michele Remlinger
	Kathrin Standhardinger
	Kristin Standhardinger
2010	Gwen Clarke
2011	Jessica Santaniello
2011	Brendyce Budd
	Leia Pittman Jessica Santaniello
	Ashley Seal
	Brittany Wolf
2012	Amanda Jones
	Jessica Santaniello
	Ashley Seal
	Brittany Wolf
nn (
PB	C COACH OF THE YEAR
1997	Carol Meegan
1999	Alan Segal
2000	Alan Segal (Co-Winner)
2008	Will Condon (Co-Winner)
2011	Will Condon (Co-Winner)
PBC	FRESHMAN OF THE YEAR
1996	Andrea Jany (Co-Winner)
1990	Lindsay Ehlers
2009	Kathrin Standhardinger
	-
PBC	C Setter of the Year
2009	Kristin Standhardinger
2012	Ashley Seal





TRACI KNUTH 2005, 2006

PEACH BEIT CONFERENCE **P**LAYERS OF THE **Y**EAR



Kris Bringewatt 1999



2008

ALI-PBC TOURNAMENT TEAM

1992	Sherrene Benedict
1996	Andrea Jany
1999	Lindsay Ehlers
1777	Erin Melius
2000	Sarah Haynes
	Micah Roman
2001	Sofie Hakansson
	Erin Melius
2002	Alexia Piche-Hatch (MVP)
	Sofie Hakansson
2003	Shannon Tracey
2004	Christina Flores
	Candice Modlinski
2005	Traci Knuth
2006	Adriana Miller
	Rindy Vidovich
2008	Torrie Bevolo (MVP)
	Gwen Clarke
	Rindy Vidovich
2009	Rindy Vidovich Kathrin Standhardinger
	Kristin Standhardinger
2010	Gwen Clarke
	Brittany Wolf
2011	Amanda Jones
	Brittany Wolf

2012 Jessica Santaniello Brittany Wolf (MVP)



ASHLEY SEAL 2012



PBC PLAYERS OF THE WEEK

1991	Koreena Kaminski 9/29) Ellen Sipes (10/13) Koreena Kaminski (10/20) Christy Johansen (10/27)	2006 2008	Traci Knuth (10/2, 10/23) Michele Remlinger (9/22) Rindy Vidovich (10/13, 11/10) *Hannah Segebart
1992 1993 1994 1996 1997	Koreena Kaminski (9/21) Sherrene Benedict (10/5) Sherrene Benedict (10/3,10/31) Nicole Smith (9/7, 10/11) Andrea Jany (9/17, 10/1) Sandra Gluchy (10/14)	2009	(9/2, 9/29, 10/20) *Casey Howett (10/13) Kathrin Standhardinger (10/5) Michele Remlinger (11/2) *Kristin Standhardinger (8/31, 9/8, 10/19)
1999 2000 2001	Lindsay Ehlers (10/19) Sarah Haynes (10/24) Sofie Hakansson (10/16)	2010 2011	*Megan Pando (9/7) Brendyce Budd (9/12) Leia Pittman (10/10)
2002 2003	Candice Modlinski (10/29) Sarah Haynes (9/10) Darcey Krug (9/16) Christina Flores (11/11)	2012	Brittany Wolf (10/24) *Ashley Seal (9/6, 10/31) Carina Marinho (9/24)
2004 2005	Traci Knuth (9/20, 10/4, 11/8) *Christina Flores (9/7) Traci Knuth (9/9, 10/31, 11/7)		Jessica Santaniello (9/10) *Ashley Seal (10/8, 11/5, 11/12)

* denotes Specialist of the Week





HONOR ROLL



Academic HONORS

C APITAL O NE/C o SIDA A CADEMIC ALL-AMERICA HONORS



T RACI K NUTH 2006 - 3rd T eam

All-District III Honors

NATIONAL AWARDS



K ATHRIN STANDHARDINGER 2003 SOUTH REGION 2009 Southeast Region FRESHMAN OF THE YEAR FRESHMAN OF THE YEAR

SOFIE HAKANSSON

2001, 2002

HANNAH SEGEBART

2008

ESSICA SANTANIELLO

2011.2012

Amanda Jones 2012

HANNAH SEGEBART

AVCA DII N ATIONAL POTW (Nov. 25, 2008)



2011 3rd T EAM

ALL-AMERICAN



Ashley Seal 2012 3rd T EAM ALL-AMERICAN

HONORABLE MENTION ALL-AMERICANS: 2008 Hannah Segebart 2012 Amanda Jones, Brittany Wolf, Jessica Santaniello

REGION HONORS








2008



LINDSAY EHLERS

2000

T RACI K NUTH 2005, 2006



2012

PBC ALL-ACADEMIC T EAM

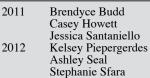
SHELLEY WEEKES

2001, 2002

ASHLEY SEAL

2012

2009 Torrie Bevolo Amy Birkemeier Casey Howett 2010 Torrie Bevolo Gwen Clarke Casey Howett



CASEY HOWETT 2008

SARAH HAYNES

2000, 2001, 2002



2011



Kathrin Standhardinger 2009







Gwen Clarke 2010



LEIA PITTMAN





TRACI KNUTH WAS ARMSTRONG'S FIRST FEMALE COSIDA ACADEMIC ALL-AMERICAN

ERIN MELIUS

2001, 2002

ALL-TIME RESULTS



		_	_		_	_			_		_
	1986 (2-22)	_		SCAD	W 3-0	19	93 (17-19, 1-4 F	PBC)		% at Florida Tech	L 3-0
9/19	UNC Asheville	L 3-0	10/1	Jacksonville	L 3-0	9/14	Flagler	W 3-0	9/19 9/22	SCAD ! vs. North Alabama	L 3-1 L 3-2
9/20 10/4	Radford at Campbell	L 3-0 L 2-0	10/2	Georgia Southern at USC Aiken	L 3-1 L 3-0	9/16	at North Florida Palm Beach Atlantic	L 3-0 L 3-2		! vs. Erskine	W 3-1
	North Carolina A&T	L 2-0	10/3	at Coker	L 2-0	9/18	at Emory	W 3-2	9/23	! at USC Aiken	L 3-0
10/7	Paine	L 2-0	10/4	North Greenville SCAD	L 2-0 L 3-1	9/23	West Georgia	W 3-0	9/25	! vs. Erskine at Fort Valley State	W 3-1 L 3-1
10/10	* at UNC Asheville * vs. Baptist	L 2-0 L 2-0	10/4	Savannah State	L 2-0	9/25	Georgia Southern Augusta	L 3-0 W 3-0	9/29	* Augusta	W 3-0
10/11	* vs. UNC Charlotte	L 2-0	10/8	at Savannah State	W 2-0	9/28	at Albany State	W 3-0	9/30	* Francis Marion	W 3-2 L 1-3
10/12	* vs. UNC Wilmington	L 2-0 W 3-0	10/9	Paine USC Aiken	L 2-1 L 3-0	9/30	at USC Åiken	L 3-0	9/30	* USC Aiken * USC Spartanburg	L 1-3 L 2-3
	Savannah State at Paine	L 2-0		Florida CC	L 3-0	10/1	* vs. Albany State * at Paine	W 3-1 W 3-1		* UNC Pembroke	L 2-3
	Augusta	L 3-0	19	91 (15-13, 1-3 Pl	BC)		* vs. Alabama State	W 3-2	10/3 10/7	Flagler USC Aiken	W 3-1 L 3-0
	Campbell Jacksonville	L 3-1 L 2-0				10/2	* vs. Benedict * vs. Alabama State	W 3-0 W 3-1	10/10	Francis Marion	L 3-1
10/20	Savannah State	W 3-0	9/19 9/20	Charleston Southern SCAD	L 3-0 W 3-1	10/5	at Charleston Southern	L 3-0	10/12 10/13	Florida Tech	L 3-0 W 3-0
10/22 10/24	at Savannah State Savannah State	L L 2-1		Wesleyan	W 3-0	10/7	Savannah State	W 3-0	10/15	@ Savannah State@ NC Central	W 3-0
10/24	Georgia Southern	L 2-1 L 3-0	9/23	Paine at Savannah State	W 3-2 W 3-0	10/12	at Mercer Florida A&M	L 3-0 L 3-1	10/14	@ Eckerd	L 3-0
10/31	% at Jacksonville	L 3-0	9/25	at Francis Marion	L 3-2		at Converse	L 3-1	10/16	@ Valdosta State at Augusta	L 3-1 L 3-0
11/1	% vs. Mississippi State % vs. Long Island	L 3-0 L 3-0	9/28	at Wesleyan	W 3-0	10/16 10/19	at USC Spartanburg Charleston Southern	L 3-0 L 3-0	10/19	at UNC Pembroke	W 3-1
	% vs. Fla. International	L 3-0	9/30	Jacksonville Georgia Southern	L 3-0 L 3-2	10/12	at Francis Marion	L 3-1	10/21	at USC Spartanburg	L 3-0 L 3-0
11/4 11/7	at Georgia Southern \$ Baptist	L 3-0 L 3-0	10/1	Savannah State	W 3-0	10/23	at UNC Pembroke	L 3-0	10/28	at SCAD vs. Oglethorpe	W 3-0
* - UN	C Asheville Tournament	L 3-0	10/4	Voorhees USC Spartanburg	W 3-0 L 3-1	10/27 10/29	at Augusta % vs. Miss. Univ. Wmn	W 3-0 L 3-1	11/3	at Flagler	L 3-0
% - Ja	cksonville Tournament			at USC Aiken	L 3-0		% at West Georgia	W 3-1	11/4	^ vs. Ťampa ^ vs. Rollins	L 3-0 L 3-0
э - В15	South Conference Tourna	ament	10/5	at Augusta	W 3-0	10/30	% vs. Tusculum % vs. USC Aiken	L 3-2 W 3-2	11/5	^ at North Florida	L 3-0
	1987 (4-10)		10/7 10/9	at Emory Florida CC	L 3-0 L 3-1	10/50	% vs. Jacksonville State	L 3-1	11/11 #_Lod	\$ vs. UNC Pembroke	L 3-1
9/26	Winthrop	L 3-0		SCAD	W 3-2	11/2	% vs. North Alabama	L 3-1		y Patriot Invitational (Fl orida Tech Invitational	orence)
9/29	at Augusta	L 3-1 L 3-0	10/14 10/15	at Voorhees at Georgia Southern	W 3-0 L 3-2	11/2 11/3	at Georgia Southern SCAD	L 3-0 W 3-2	! - USC	CA Invitational	(h)
9/29 9/30	Augusta at Georgia Southern	L 3-0 L 3-0		Augusta	W 3-1	11/5	\$ vs. Francis Marion	L 3-1	🛛 @ - Arı	C Round Robin (Savanna mstrong Invitational	
	at Paine	L 3-1	10/25	Wesleyan at SCAD	W 3-0 W 3-0	11/6 * - Pai	\$ vs. USC Aiken ne Invitational	L 3-2	^ - Sou	th Region Classic (Jacks	onville)
10/6	Jacksonville Georgia Southern	L 3-0 L 3-0	10/25	LaGrange	W 3-0 W 3-1	- We	est Georgia Invitational			C Tournament (Spartanbu	
10/8	at Savannah State	W 3-0		at Coker	L 3-1		C Tournament (Pembroke		199	96 (15-16, 4-6 I	<u>BC</u>
10/13	Savannah State at Paine	W 2-0 L 2-0	10/30 11/8	Coker \$ at Augusta	L 3-0 W 3-0	19	94 (18-14 <i>,</i> 4-6 I	PBC)	9/7	% vs. Oglethorpe	W 3-0
10/15	Savannah State	W 2-1	11/9	\$ vs. UŠC Aiken	L 3-0	9/10	* vs. Presbyterian	L 3-0	9/8	% vs. Ga. Southwestern % at Valdosta State	n W 3-0 W 3-1
10/20	at Savannah State Benedict	L 2-1	¢ DD	\$ vs. USC Spartanburg	L 3-0		* vs. St. Andrews	L 3-1	9/11	at North Florida	L 3-0
							* vo UCC Coortophyre	120		at i toriai i foriaa	
10/24		L 2-1 W 2-0	_	C Tournament (Augusta,		9/14	* vs. USC Spartanburg at Flagler	L 3-0 W 3-0	9/13	UNC Pembroke	W 3-0
10/24	Savannah State	W 2-0	_	92(27-12, 2-3)		9/14 9/20	at Flagler Georgia Southern	W 3-0 L 3-0		UNC Pembroke USC Spartanburg at SCAD	
⊨	Savannah State 1988 (4-9)	W 2-0	_	92 (27-12, 2-3 I at Voorhees	PBC) W 3-0	9/20 9/21	at Flagler Georgia Southern SCAD	W 3-0 L 3-0 W 3-2	9/13 9/14 9/17 9/18	UNC Pembroke USC Spartanburg at SCAD at USC Aiken	W 3-0 W 3-1 L 3-0 L 3-0
9/27	Savannah State 1988 (4-9) at Augusta	W 2-0 L 3-0	199 9/14	92 (27-12, 2-3 I at Voorhees Barber Scotia	PBC) W 3-0 W 3-0	9/20	at Flagler Georgia Southern SCAD % vs. Wofford % at Francis Marion	W 3-0 L 3-0 W 3-2 W 3-1 W 3-0	9/13 9/14 9/17 9/18 9/26	UNC Pembroke USC Spartanburg at SCAD at USC Aiken at Augusta State	W 3-0 W 3-1 L 3-0 L 3-0 L 3-2
⊨	Savannah State 1988 (4-9)	W 2-0 L 3-0 L 2-0 L 3-0	199	92 (27-12, 2-3 I at Voorhees Barber Scotia at Georgia Southern Columbia	PBC) W 3-0 W 3-0 L 3-1 W 3-0	9/20 9/21	at Flagler Georgia Southern SCAD % vs. Wofford % at Francis Marion % vs. High Point	W 3-0 L 3-0 W 3-2 W 3-1 W 3-0 W 3-1	9/13 9/14 9/17 9/18 9/26 9/28	UNC Pembroke USC Spartanburg at SCAD at USC Aiken at Augusta State ! Rollins ! Elon	W 3-0 W 3-1 L 3-0 L 3-0 L 3-2 W 3-0 L 3-1
9/27 9/29	Savannah State 1988 (4-9) at Augusta USC Aiken Jacksonville Savannah State	W 2-0 L 3-0 L 2-0 L 3-0 W 3-0	199 9/14 9/16 9/17	92 (27-12, 2-3 I at Voorhees Barber Scotia at Georgia Southern Columbia at SCAD	PBC) W 3-0 W 3-0 L 3-1 W 3-0 W 3-0	9/20 9/21 9/24 9/25	at Flagler Georgia Southern SCAD % vs. Wofford % at Francis Marion	W 3-0 L 3-0 W 3-2 W 3-1 W 3-0 W 3-1 L 3-2 W 3-0	9/13 9/14 9/17 9/18 9/26 9/28 9/29	UNC Pembroke USC Spartanburg at SCAD at USC Aiken at Augusta State ! Rollins ! Elon ! Presbyterian	W 3-0 W 3-1 L 3-0 L 3-0 L 3-2 W 3-0 L 3-1 L 3-0
9/27	Savannah State 1988 (4-9) at Augusta USC Aiken Jacksonville Savannah State at Georgia Southern	W 2-0 L 3-0 L 2-0 L 3-0 W 3-0 L 3-1	199 9/14 9/16 9/17 9/23	92 (27-12, 2-3 I at Voorhees Barber Scotia at Georgia Southern Columbia	PBC) W 3-0 W 3-0 L 3-1 W 3-0 W 3-0 L 3-1 W 3-1	9/20 9/21 9/24 9/25 9/27	at Flagler Georgia Southern SCAD % vs. Wofford % at Francis Marion % vs. Ligh Point % vs. UNC Pembroke West Georgia at Georgia Southern	W 3-0 L 3-0 W 3-2 W 3-1 W 3-0 W 3-1 L 3-2 W 3-0 L 3-1	9/13 9/14 9/17 9/18 9/26 9/28	UNC Pembroke USC Spartanburg at SCAD at USC Aiken at Augusta State ! Rollins ! Elon	W 3-0 W 3-1 L 3-0 L 3-0 L 3-2 W 3-0 L 3-1
9/27 9/29	Savannah State 1988 (4-9) at Augusta USC Aiken Jacksonville Savannah State at Georgia Southern Paine Coker	W 2-0 L 3-0 L 2-0 L 3-0 W 3-0 L 3-1 L 3-0 L	199 9/14 9/16 9/17	92 (27-12, 2-3 I at Voorhees Barber Scotia at Georgia Southern Columbia at SCAD Converse SCAD * vs. Saint Leo	PBC) W 3-0 W 3-0 L 3-1 W 3-0 W 3-0 L 3-1 W 3-1 W 3-0	9/20 9/21 9/24 9/25	at Flagler Georgia Southern SCAD % vs. Wofford % at Francis Marion % vs. High Point % vs. UNC Pembroke West Georgia at Georgia Southern & vs. USC Aiken	W 3-0 L 3-0 W 3-2 W 3-1 W 3-0 W 3-1 L 3-2 W 3-0	9/13 9/14 9/17 9/18 9/26 9/28 9/29 10/1 10/4 10/5	UNC Pembroke USC Spartanburg at SCAD at USC Aiken at Augusta State ! Rollins ! Elon ! Presbyterian Flagler at UNC Pembroke at Francis Marion	W 3-0 W 3-1 L 3-0 L 3-0 L 3-2 W 3-0 L 3-1 L 3-0 W 3-0 W 3-0 W 3-0 U 3-2
9/27 9/29 10/4 10/7	Savannah State 1988 (4-9) at Augusta USC Aiken Jacksonville Savannah State at Georgia Southern Paine Coker at Benedict	W 2-0 L 3-0 L 2-0 L 3-0 W 3-0 L 3-1 L 3-0 L L	199 9/14 9/16 9/17 9/23 9/25	92 (27-12, 2-3 I at Voorhees Barber Scotia at Georgia Southern Columbia at SCAD Converse SCAD * vs. Saint Leo * vs. AlaHuntsville * vs. Troy State	PBC) W 3-0 W 3-0 L 3-1 W 3-0 L 3-1 W 3-0 L 3-1 W 3-1 W 3-1 W 3-1	9/20 9/21 9/24 9/25 9/27	at Flagler Georgia Southern SCAD % vs. Wofford % at Francis Marion % vs. Ligh Point % vs. UNC Pembroke West Georgia at Georgia Southern & vs. USC Aiken & vs. Francis Marion & vs. UNC Pembroke	W 3-0 L 3-0 W 3-2 W 3-1 W 3-0 W 3-1 L 3-2 W 3-0 L 3-1 W 3-1 L 3-1 L 3-1	9/13 9/14 9/17 9/18 9/26 9/28 9/29 10/1 10/4	UNC Pembroke USC Spartanburg at SCAD at USC Aiken at Augusta State ! Rollins ! Elon ! Presbyterian Flagler at UNC Pembroke at Francis Marion at Fort Valley State	W 3-0 W 3-1 L 3-0 L 3-0 L 3-2 W 3-0 L 3-1 L 3-0 W 3-0 W 3-0
9/27 9/29 10/4 10/7 10/10	Savannah State 1988 (4-9) at Augusta Jacksonville Savannah State at Georgia Southern Paine Coker at Benediet Savannah State Augusta	W 2-0 L 3-0 L 2-0 L 3-0 W 3-0 L 3-1 L 3-0 L L W 3-0 L 3-0 L 3-0	199 9/14 9/16 9/17 9/23	92 (27-12, 2-3 I at Voorhees Barber Scotia at Georgia Southern Columbia at SCAD Converse SCAD * vs. Saint Leo * vs. AlaHuntsville * vs. AtaHuntsville * vs. Bethune-Cookman	PBC) W 3-0 W 3-0 L 3-1 W 3-0 U 3-1 W 3-1 W 3-0 L 3-0 W 3-1 W 3-0	9/20 9/21 9/24 9/25 9/27 9/30	at Flagler Georgia Southern SCAD % vs. Wofford % at Francis Marion % vs. Ligh Point % vs. UNC Pembroke West Georgia at Georgia Southern & vs. USC Aiken & vs. Francis Marion & vs. UNC Pembroke & vs. Augusta	W 3-0 L 3-0 W 3-2 W 3-1 W 3-0 W 3-1 L 3-2 W 3-0 L 3-1 L 3-1 L 3-1 L 3-1 W 3-0	9/13 9/14 9/17 9/18 9/26 9/28 9/29 10/1 10/4 10/5 10/8 10/12 10/15	UNC Pembroke USC Spartanburg at SCAD at USC Aiken at Augusta State ! Rollins ! Elon ! Presbyterian Flagler at UNC Pembroke at Francis Marion at Fort Valley State Albany State USC Aiken	W 3-0 W 3-1 L 3-0 L 3-2 W 3-0 L 3-1 L 3-0 W 3-0 W 3-0 L 3-2 W 3-0 W 3-0 L 3-2 W 3-0 L 3-2 W 3-0 L 3-0
9/27 9/29 10/4 10/7 10/10	Savannah State 1988 (4-9) at Augusta USC Aiken Jacksonville Savannah State at Georgia Southern Paine Coker at Benedict Savannah State Augusta at Savannah State	W 2-0 L 3-0 L 2-0 L 3-0 W 3-0 L 3-1 L 3-0 L W 3-0 L 3-0 W W	199 9/14 9/16 9/17 9/23 9/25 9/26	92 (27-12, 2-3 I at Voorhees Barber Scotia at Georgia Southern Columbia at SCAD Converse SCAD * vs. Saint Leo * vs. AlaHuntsville * vs. Troy State * vs. Bethune-Cookman * vs. Bentley	PBC) W 3-0 W 3-0 L 3-1 W 3-0 W 3-0 W 3-0 L 3-1 W 3-1 W 3-1 W 3-1 W 3-1 W 3-1 W 3-1	9/20 9/21 9/24 9/25 9/27 9/30	at Flagler Georgia Southern SCAD % vs. Wofford % at Francis Marion % vs. UNC Pembroke West Georgia at Georgia Southern & vs. USC Aiken & vs. Francis Marion & vs. UNC Pembroke & vs. Augusta & at USC Spartanburg Mars Hill	W 3-0 L 3-0 W 3-2 W 3-1 W 3-0 L 3-1 W 3-0 L 3-1 W 3-0 L 3-1 L 3-1 L 3-1 W 3-0 L 3-0 W 3-0	9/13 9/14 9/17 9/18 9/26 9/28 9/29 10/1 10/4 10/5 10/8 10/12 10/15 10/19	UNC Pembroke USC Spartanburg at SCAD at USC Aiken at Augusta State ! Rollins ! Elon ! Presbyterian Flagler at UNC Pembroke at Francis Marion at Fort Valley State Albany State USC Aiken & Coker	W 3-0 W 3-1 L 3-0 L 3-2 W 3-0 L 3-1 L 3-0 W 3-0 W 3-0 W 3-0 W 3-0 W 3-0 W 3-0 W 3-0 W 3-0 W 3-0
9/27 9/29 10/4 10/7 10/10 10/12	Savannah State 1988 (4-9) at Augusta Jacksonville Savannah State at Georgia Southern Paine Coker at Benediet Savannah State Augusta	W 2-0 L 3-0 L 2-0 L 3-0 W 3-0 L 3-1 L 3-0 L L W 3-0 L 3-0 L 3-0	199 9/14 9/16 9/17 9/23 9/25	92 (27-12, 2-3 I at Voorhees Barber Scotia at Georgia Southern Columbia at SCAD Converse SCAD * vs. Saint Leo * vs. AlaHuntsville * vs. Troy State * vs. Bethune-Cookman * vs. Bentley at Wesleyan Lee	PBC) W 3-0 W 3-0 L 3-1 W 3-0 L 3-1 W 3-0 L 3-1 W 3-0 W 3-1 W 3-0 W 3-1 W 3-0 W 3-1 W 3-0 W 3-0 W 3-0 W 3-0	9/20 9/21 9/24 9/25 9/27 9/30 10/1 10/8	at Flagler Georgia Southern SCAD % vs. Wofford % at Francis Marion % vs. Ligh Point % vs. UNC Pembroke West Georgia at Georgia Southern & vs. USC Aiken & vs. Francis Marion & vs. UNC Pembroke & vs. Augusta & at USC Spartanburg Mars Hill at West Georgia	W 3-0 L 3-0 W 3-2 W 3-1 W 3-0 W 3-1 L 3-2 W 3-0 L 3-1 L 3-1 L 3-1 L 3-1 L 3-1 W 3-0 L 3-0 W 3-0 W 3-0 W 3-0 W 3-0	9/13 9/14 9/17 9/18 9/26 9/28 9/29 10/1 10/4 10/5 10/12 10/15 10/19 10/20	UNC Pembroke USC Spartanburg at SCAD at USC Aiken at Augusta State ! Rollins ! Elon ! Presbyterian Flagler at UNC Pembroke at Francis Marion at Fort Valley State Albany State USC Aiken & Coker & USC Spartanburg & Valdosta State	$\begin{array}{c} W \ 3-0 \\ W \ 3-0 \\ L \ 3-0 \\ L \ 3-0 \\ L \ 3-2 \\ W \ 3-0 \\ U \ 3-0 \\ W \ 3-0 \\ L \ 3-0 \\ W \ 3-0 \\ W \ 3-0 \\ L \ 3-0 \\ W \ 3-0 \\ L \ 3-0 \\ W \ 3-0 \\ W \ 3-0 \\ L \ 3-0 \\ W \ 3-0 \\ W \ 3-0 \\ W \ 3-0 \\ L \ 3-0 \\ W \ 3-0 \\$
9/27 9/29 10/4 10/7 10/10 10/12	Savannah State 1988 (4-9) at Augusta USC Aiken Jacksonville Savannah State at Georgia Southern Paine Coker at Benedict Savannah State Augusta at Savannah State Paine Savannah State	W 2-0 L 3-0 L 2-0 L 3-0 W 3-0 L 3-1 L 3-0 L W 3-0 L 3-0 W L	199 9/14 9/16 9/17 9/23 9/25 9/26	92 (27-12, 2-3 I at Voorhees Barber Scotia at Georgia Southern Columbia at SCAD Converse SCAD * vs. Saint Leo * vs. AlaHuntsville * vs. Troy State * vs. Bethune-Cookman * vs. Bethue-Cookman * vs. Bentley at Wesleyan Lee at LaGrange	PBC) W 3-0 U 3-1 W 3-0 U 3-1 W 3-0 U 3-1 W 3-0 W 3-1 W 3-0 W 3-1 W 3-0 W 3-1 W 3-0 W 3-1 W 3-0 W 3-0 W 3-0 W 3-0 W 3-0	9/20 9/21 9/24 9/25 9/27 9/30 10/1 10/8 10/11 10/15	at Flagler Georgia Southern SCAD % vs. Wofford % vs. Wofford % vs. UNC Pembroke West Georgia at Georgia Southern & vs. UNC Pembroke & vs. Francis Marion & vs. UNC Pembroke & vs. Augusta & at USC Spartanburg Mars Hill at West Georgia at USC Aiken USC Spartanburg	$\begin{array}{c} W \ 3-0 \\ L \ 3-0 \\ W \ 3-2 \\ W \ 3-1 \\ W \ 3-0 \\ W \ 3-1 \\ L \ 3-2 \\ W \ 3-0 \\ L \ 3-1 \\ L \ 3-1 \\ L \ 3-1 \\ L \ 3-1 \\ L \ 3-0 \\ W \ 3-0 \\$	9/13 9/14 9/17 9/18 9/26 9/28 9/29 10/1 10/4 10/5 10/12 10/15 10/19 10/20 10/22	UNC Pembroke USC Spartanburg at SCAD at USC Aiken at Augusta State ! Rollins ! Elon ! Presbyterian Flagler at UNC Pembroke at Francis Marion at Fort Valley State Albany State USC Aiken & Coker & USC Spartanburg & Valdosta State SCAD	$\begin{array}{c} W \ 3-0 \\ W \ 3-0 \\ L \ 3-0 \\ W \ 3-0 \\ U \ 3-0 \\ U \ 3-0 \\ L \ 3-0 \\ W \ 3-0 \\ L \ 3-1 \\ W \ 3-0 \\ W \ 3-0 \\ L \ 3-1 \\ W \ 3-0 \\ W \ 3-0 \\ W \ 3-0 \\ L \ 3-1 \\ W \ 3-0 \\$
9/27 9/29 10/4 10/7 10/10 10/12 10/14	Savannah State 1988 (4-9) at Augusta Jacksonville Savannah State at Georgia Southern Paine Coker at Benedict Savannah State Augusta at Savannah State Paine Savannah State Paine Savannah State	W 2-0 L 3-0 L 2-0 L 3-0 W 3-0 L 3-1 L 3-0 L 3-0 W L L 3-0 W L W 3-1	199 9/14 9/16 9/17 9/23 9/25 9/26 10/2 10/3 10/6	92 (27-12, 2-3 I at Voorhees Barber Scotia at Georgia Southern Columbia at SCAD Converse SCAD * vs. Saint Leo * vs. Saint Leo * vs. AlaHuntsville * vs. Troy State * vs. Bethune-Cookman * vs. Bethune-Cookman * vs. Bethune-Cookman twesleyan Lee at LaGrange Millsaps Georgia Southern	PBC) W 3-0 W 3-0 L 3-1 W 3-0 L 3-1 W 3-0 L 3-1 W 3-0 L 3-1 W 3-0 L 3-1 W 3-0 W 3-1 W 3-0 W 3-1 W 3-0 W 3-1 W 3-0 W 3-1 W 3-0 L 3-2	9/20 9/21 9/24 9/25 9/27 9/30 10/1 10/8 10/11 10/15 10/18	at Flagler Georgia Southern SCAD % vs. Wofford % at Francis Marion % vs. High Point % vs. UNC Pembroke West Georgia at Georgia Southern & vs. USC Aiken & vs. Francis Marion & vs. UNC Pembroke & vs. Augusta & at USC Spartanburg Mars Hill at West Georgia at USC Aiken USC Spartanburg at Francis Marion	$\begin{array}{c} W \ 3-0 \\ L \ 3-0 \\ W \ 3-2 \\ W \ 3-1 \\ W \ 3-0 \\ L \ 3-1 \\ W \ 3-0 \\ L \ 3-1 \\ L \ 3-1 \\ L \ 3-1 \\ L \ 3-1 \\ W \ 3-0 \\ L \ 3-0 \\ W \ 3-0 \\ W \ 3-0 \\ W \ 3-0 \\ W \ 3-1 \\ L \ 3-1 \\$	9/13 9/14 9/17 9/18 9/26 9/28 9/29 10/1 10/4 10/5 10/15 10/15 10/15 10/19 10/20 10/22 10/23 10/26	UNC Pembroke USC Spartanburg at SCAD at USC Aiken at Augusta State ! Rollins ! Elon ! Presbyterian Flagler at UNC Pembroke at Francis Marion at Fort Valley State Albany State USC Aiken & Coker & USC Spartanburg & Valdosta State SCAD Francis Marion USC Spartanburg	$\begin{array}{c} W \ 3-0 \\ W \ 3-0 \\ U \ 3-1 \\ L \ 3-0 \\ L \ 3-0 \\ L \ 3-0 \\ L \ 3-0 \\ W \ 3-0 \\ U \ 3-0 \\ W \ 3-0 \\ W \ 3-0 \\ W \ 3-0 \\ U \ 3-0 \\ W \ 3-0 \\ U \ 3-0 \\ W \ 3-0 \\ L \ 3-1 \\ L \ 3-2 \\ L \ 3-1 \\ L \ 3-2 \\ L \ 3-0 \\ \end{array}$
9/27 9/29 10/4 10/7 10/10 10/12 10/14	Savannah State 1988 (4-9) at Augusta USC Aiken Jacksonville Savannah State at Georgia Southern Paine Coker at Benedict Savannah State Augusta at Savannah State Paine Savannah State 1989 (2-13) Georgia Southern	W 2-0 L 3-0 L 2-0 L 3-0 W 3-0 L 3-0 L 3-0 L 3-0 W 3-0 L 3-0 W 3-1 W 3-1 L 2-0	199 9/14 9/16 9/17 9/23 9/25 9/26 10/2 10/3 10/6 10/7	92 (27-12, 2-3 I at Voorhees Barber Scotia at Georgia Southern Columbia at SCAD Converse SCAD * vs. Saint Leo * vs. Saint Leo * vs. Toy State * vs. Bethune-Cookman * vs. Bentley at Wesleyan Lee at LaGrange Millsaps Georgia Southern Augusta	PBC) W 3-0 W 3-0 L 3-1 W 3-0 L 3-1 W 3-0 L 3-1 W 3-0 W 3-1 W 3-0 W 3-1 W 3-0 W 3-1 W 3-0 W 3-1 W 3-0 W 3-0 W 3-0 W 3-0 L 3-2 W 3-0	9/20 9/21 9/24 9/25 9/27 9/30 10/1 10/8 10/11 10/15 10/18 10/21	at Flagler Georgia Southern SCAD % vs. Wofford % at Francis Marion % vs. High Point % vs. UNC Pembroke West Georgia at Georgia Southern & vs. USC Aiken & vs. USC Aiken & vs. UNC Pembroke & vs. Augusta & at USC Spartanburg Mars Hill at West Georgia at USC Aiken USC Spartanburg at Francis Marion Fort Valley State Augusta	$\begin{array}{c} W \ 3-0 \\ L \ 3-0 \\ W \ 3-2 \\ W \ 3-1 \\ W \ 3-0 \\ W \ 3-1 \\ L \ 3-2 \\ W \ 3-0 \\ L \ 3-1 \\ L \ 3-1 \\ L \ 3-1 \\ L \ 3-1 \\ L \ 3-0 \\ W \ 3-0 \\$	9/13 9/14 9/17 9/18 9/26 9/28 9/29 10/1 10/4 10/5 10/12 10/15 10/19 10/20 10/22 10/23 10/26 10/29	UNC Pembroke USC Spartanburg at SCAD at USC Aiken at Augusta State ! Rollins ! Elon ! Presbyterian Flagler at UNC Pembroke at Francis Marion at Fort Valley State Albany State USC Aiken & Coker & USC Spartanburg & Valdosta State SCAD Francis Marion USC Spartanburg Augusta State	$\begin{array}{c} W \ 3-0 \\ W \ 3-1 \\ L \ 3-0 \\ L \ 3-0 \\ L \ 3-2 \\ W \ 3-0 \\ L \ 3-2 \\ W \ 3-0 \\ W \ 3-0 \\ L \ 3-0 \\ L \ 3-0 \\ W \ 3-1 \\ W \ 3-0 \\$
9/27 9/29 10/4 10/7 10/10 10/12 10/14	Savannah State 1988 (4-9) at Augusta USC Aiken Jacksonville Savannah State at Georgia Southern Paine Coker at Benedict Savannah State Augusta at Savannah State Paine Savannah State Paine	W 2-0 L 3-0 L 2-0 L 3-0 W 3-0 L 3-1 L 3-0 L 3-0 W 3-0 L 3-0 W 4 U W 3-0 L 3-0 W 2-0 L 2-0 L 2-0 L 2-0	199 9/14 9/16 9/17 9/23 9/25 9/26 10/2 10/3 10/6	92 (27-12, 2-3 I at Voorhees Barber Scotia at Georgia Southern Columbia at SCAD Converse SCAD * vs. Saint Leo * vs. Saint Leo * vs. AlaHuntsville * vs. Troy State * vs. Bethune-Cookman * vs. Bethune-Cookman * vs. Bethune-Cookman twesleyan Lee at LaGrange Millsaps Georgia Southern	PBC) W 3-0 U 3-1 W 3-1 W 3-0 U 3-1 W 3-0 U 3-1 W 3-0 U 3-1 W 3-1 W 3-0 U 3-1 W 3-1 W 3-0 U 3-1 W 3-1 W 3-0 U 3-1 W 3-0 U 3-1 W 3-1 W 3-0 U 3-0 W 3-1 W 3-0 U 3	9/20 9/21 9/24 9/25 9/27 9/30 10/1 10/8 10/11 10/15 10/18 10/21 10/28	at Flagler Georgia Southern SCAD % vs. Wofford % at Francis Marion % vs. High Point % vs. UNC Pembroke West Georgia at Georgia Southern & vs. UNC Pembroke & vs. Francis Marion & vs. UNC Pembroke & vs. Augusta at USC Spartanburg Mars Hill at West Georgia at USC Aiken USC Spartanburg at Francis Marion Fort Valley State Augusta UNC Pembroke	$\begin{array}{c} W \ 3-0 \\ L \ 3-0 \\ W \ 3-2 \\ W \ 3-1 \\ W \ 3-0 \\ L \ 3-1 \\ W \ 3-0 \\ L \ 3-1 \\ L \ 3-0 \\ L \ 3-0 \\ W \ 3-1 \\ L \ 3-0 \\ W \ 3-0 \\ W \ 3-1 \\ W \ 3-0 \\ W \ 3-1 \\ L \ 3-0 \\ W \ 3-1 \\ W \\$	9/13 9/14 9/17 9/18 9/26 9/28 9/29 10/1 10/4 10/5 10/15 10/15 10/15 10/19 10/20 10/22 10/23 10/26	UNC Pembroke USC Spartanburg at SCAD at USC Aiken at USC Aiken at Augusta State ! Rollins ! Elon ! Presbyterian Flagler at UNC Pembroke at Francis Marion at Fort Valley State Albany State USC Aiken & Coker & USC Spartanburg & Valdosta State SCAD Francis Marion USC Spartanburg Augusta State at Flagler * vs. Barry	$\begin{array}{c} W \ 3-0 \\ W \ 3-0 \\ L \ 3-1 \\ L \ 3-0 \\ W \ 3-0 \\ L \ 3-1 \\ W \ 3-0 \\ L \ 3-0 \\ W \ 3-0 \\ L \ 3-2 \\ L \ 3-0 \\ W \ 3-1 \\ W \ 3-2 \\ L \ 3-0 \\ W \ 3-1 \\ W \ 3-2 \\ L \ 3-0 \\ W \ 3-0 \\ W \ 3-1 \\ W \ 3-2 \\ L \ 3-0 \\ W \ 3-1 \\ W \ 3-2 \\ W \ 3-0 \\ W \ 3-1 \\ W \ 3-2 \\ L \ 3-0 \\ W \ 3-1 \\ W \ 3-2 \\ W \ 3-0 \\ W \ 3-1 \\ W \ 3-2 \\$
9/27 9/29 10/4 10/7 10/10 10/12 10/14 9/26 9/30 10/2	Savannah State 1988 (4-9) at Augusta USC Aiken Jacksonville Savannah State at Georgia Southern Paine Coker at Benedict Savannah State Paine Savannah State Paine Savannah State Paine Savannah State Paine Savannah State Paine Savannah State Paine Savannah State Augusta Anderson	W 2-0 L 3-0 L 2-0 L 3-0 W 3-0 L 3-1 L 3-0 L 3-0 W L W 3-0 L 3-0 W L W 3-1 L 2-0 L 2-0 L 2-0 L 2-0 L 2-0 L 2-0	199 9/14 9/16 9/17 9/23 9/25 9/26 10/2 10/3 10/6 10/7 10/9 10/12	92 (27-12, 2-3 I at Voorhees Barber Scotia at Georgia Southern Columbia at SCAD Converse SCAD * vs. Saint Leo * vs. AlaHuntsville * vs. Troy State * vs. Bethune-Cookman * vs. Bentley at Wesleyan Lee at LaGrange Millsaps Georgia Southern Augusta USC Aiken North Florida at Savannah State	PBC) W 3-0 W 3-0 L 3-1 W 3-0 L 3-1 W 3-0 L 3-1 W 3-0 L 3-1 W 3-0 W 3-1 W 3-0 W 3-1 W 3-0 W 3-1 W 3-0 W 3-0 W 3-0 U 3-1 W 3-0 L 3-2 W 3-0 L 3-2 L 3-1 W 3-0 W 3-0 L 3-1 W 3-0 W 3-0 L 3-1 W 3-0 W 3-0 L 3-1 W 3-0 W 3-0 L 3-1 W 3-0 L 3-2 W 3-1 W 3-0 W 3-0 W 3-1 W 3-0 W 3-0 L 3-2 W 3-0 L 3-2 W 3-0 L 3-2 L 3-1 W 3-0	9/20 9/21 9/24 9/25 9/27 9/30 10/1 10/8 10/11 10/15 10/18 10/21 10/28	at Flagler Georgia Southern SCAD % vs. Wofford % at Francis Marion % vs. High Point % vs. UNC Pembroke West Georgia at Georgia Southern & vs. UNC Pembroke & vs. Francis Marion & vs. UNC Pembroke & vs. Augusta & at USC Spartanburg Mars Hill at West Georgia at USC Aiken USC Spartanburg at Francis Marion Fort Valley State Augusta UNC Pembroke Columbia	$\begin{array}{c} W \ 3-0 \\ L \ 3-0 \\ W \ 3-2 \\ W \ 3-1 \\ W \ 3-0 \\ L \ 3-1 \\ L \ 3-2 \\ W \ 3-0 \\ L \ 3-1 \\ L \ 3-0 \\ W \ 3-0 \\ L \ 3-1 \\ L \ 3-0 \\ W \ 3-0 \\ L \ 3-1 \\ L \ 3-0 \\ W \ 3-0 \\ M \ 3-0 \\$	9/13 9/14 9/17 9/18 9/26 9/28 9/29 10/1 10/4 10/4 10/5 10/12 10/15 10/15 10/15 10/20 10/22 10/23 10/26 10/29 11/1 11/9	UNC Pembroke USC Spartanburg at SCAD at USC Aiken at Augusta State ! Rollins ! Elon ! Presbyterian Flagler at UNC Pembroke at Francis Marion at Fort Valley State Albany State USC Aiken & Coker & USC Spartanburg & Valdosta State SCAD Francis Marion USC Spartanburg Augusta State at Flagler * vs. Barry * vs. Florida Southern	$\begin{array}{c} W \ 3-0 \\ W \ 3-0 \\ W \ 3-1 \\ L \ 3-0 \\ L \ 3-2 \\ W \ 3-0 \\ L \ 3-2 \\ W \ 3-0 \\ L \ 3-0 \\ W \ 3-0 \\ L \ 3-2 \\ W \ 3-0 \\ W \ 3-0 \\ L \ 3-0 \\ W \ 3-1 \\ W \ 3-2 \\ W \ 3-0 \\ W \ 3-1 \\ W \ 3-2 \\$
9/27 9/29 10/4 10/7 10/10 10/12 10/14 9/26 9/30 10/2 10/4	Savannah State 1988 (4-9) at Augusta USC Aiken Jacksonville Savannah State at Georgia Southern Paine Coker at Benedict Savannah State Augusta at Savannah State Paine Savannah State 1989 (2-13) Georgia Southern Mercer at Augusta Anderson Paine at Savannah State	W 2-0 L 3-0 L 2-0 L 3-0 W 3-0 L	199 9/14 9/16 9/17 9/23 9/25 9/26 10/2 10/3 10/6 10/7 10/9 10/12 10/14	92 (27-12, 2-3 I at Voorhees Barber Scotia at Georgia Southern Columbia at SCAD Converse SCAD * vs. Saint Leo * vs. Saint Leo * vs. Toy State * vs. Toy State * vs. Bethune-Cookman * vs. Bentley at Wesleyan Lee at LaGrange Millsaps Georgia Southern Augusta USC Aiken North Florida at Savannah State Francis Marion	PBC) W 3-0 U 3-1 W 3-1 W 3-0 U 3-1 W 3-0 U 3-1 W 3-0 U 3-1 W 3-1 W 3-0 U 3-1 W 3-1 W 3-0 U 3-1 W 3-1 W 3-0 U 3-1 W 3-0 U 3-1 W 3-1 W 3-0 U 3-0 W 3-1 W 3-0 U 3	9/20 9/21 9/25 9/27 9/30 10/1 10/8 10/11 10/15 10/18 10/21 10/26 10/28 10/30 11/2	at Flagler Georgia Southern SCAD % vs. Wofford % at Francis Marion % vs. High Point % vs. UNC Pembroke West Georgia at Georgia Southern & vs. UNC Pembroke & vs. Francis Marion & vs. UNC Pembroke & vs. Augusta & at USC Spartanburg Mars Hill at West Georgia at USC Spartanburg at USC Spartanburg at Francis Marion Fort Valley State Augusta UNC Pembroke Columbia at SCAD at Newberry	$\begin{array}{c} W \ 3-0 \\ L \ 3-0 \\ W \ 3-0 \\ W \ 3-1 \\ W \ 3-0 \\ W \ 3-1 \\ L \ 3-2 \\ W \ 3-0 \\ L \ 3-1 \\ W \ 3-0 \\ L \ 3-1 \\ L \ 3-1 \\ L \ 3-1 \\ L \ 3-1 \\ L \ 3-0 \\ L \ 3-0 \\ W \ 3-0 \\$	9/13 9/14 9/17 9/18 9/26 9/28 9/29 10/1 10/4 10/5 10/8 10/15 10/19 10/20 10/22 10/23 10/26 10/26 11/1	UNC Pembroke USC Spartanburg at SCAD at USC Aiken at Augusta State ! Rollins ! Elon ! Presbyterian Flagler at UNC Pembroke at Francis Marion at Fort Valley State Albany State USC Aiken & Coker & USC Spartanburg & Valdosta State SCAD Francis Marion USC Spartanburg Augusta State at Flagler * vs. Barry * vs. Florida Southern * at North Florida	$\begin{array}{c} W \ 3-0 \\ W \ 3-0 \\ L \ 3-1 \\ L \ 3-0 \\ W \ 3-0 \\ L \ 3-1 \\ W \ 3-0 \\ L \ 3-0 \\ W \ 3-0 \\ L \ 3-2 \\ L \ 3-0 \\ W \ 3-1 \\ W \ 3-2 \\ L \ 3-0 \\ W \ 3-1 \\ W \ 3-2 \\ L \ 3-0 \\ W \ 3-0 \\ W \ 3-1 \\ W \ 3-2 \\ L \ 3-0 \\ W \ 3-1 \\ W \ 3-2 \\ W \ 3-0 \\ W \ 3-1 \\ W \ 3-2 \\ L \ 3-0 \\ W \ 3-1 \\ W \ 3-2 \\ W \ 3-0 \\ W \ 3-1 \\ W \ 3-2 \\$
9/27 9/29 10/4 10/7 10/10 10/12 10/14 9/26 9/30 10/2	Savannah State 1988 (4-9) at Augusta USC Aiken Jacksonville Savannah State at Georgia Southern Paine Coker at Benedict Savannah State Augusta at Savannah State Paine Savannah State 1989 (2-13) Georgia Southern Mercer at Augusta Anderson Paine at Savannah State Augusta	W 2-0 L 3-0 L 2-0 L 3-0 U 3-0 L 3-0 L 3-0 L 3-0 W 3-0 L 3-0 W 3-0 L 3-0 W 3-1 L 2-0 L 2-0 L 2-0 L 2-0 L 2-0 U 2-0 U 2-0 U 2-0 U 2-0 U 2-0 U 2-0 L 2-0 U 2-0 U 2-0 U 2-0 U 2-0 L 2-0 L 3-0 U 2-0 U 2-0 L 3-0 U 2-0 U 2-0	199 9/14 9/16 9/17 9/23 9/25 9/26 10/2 10/3 10/6 10/7 10/9 10/12 10/14 10/16	92 (27-12, 2-3 I at Voorhees Barber Scotia at Georgia Southern Columbia at SCAD Converse SCAD * vs. Saint Leo * vs. Saint Leo * vs. AlaHuntsville * vs. Troy State * vs. Bethune-Cookman * vs. Bethune-Cookman * vs. Bethune-Cookman * vs. Bethune-Cookman two Scotter * vs. Bethune-Cookman * vs. Sattus * vs. Sattus * vs. Sattus * vs. Sattus * vs. Sattu	PBC) W 3-0 W 3-0 L 3-1 W 3-0 L 3-1 W 3-0 L 3-1 W 3-0 L 3-1 W 3-0 L 3-1 W 3-0 L 3-1 W 3-0 W 3-1 W 3-0 W 3-1 W 3-0 W 3-1 W 3-0 U 3-0 W 3-1 W 3-0 L 3-2 W 3-0 L 3-2 W 3-0 W 3-2 W 3-0 W 3-2 W 3-0 W 3-2 W 3-0 W 3-0 W 3-1 W 3-0 L 3-2 W 3-0 W 3-0 W 3-2 W 3-0 W 3	9/20 9/21 9/25 9/27 9/30 10/1 10/8 10/11 10/15 10/18 10/21 10/26 10/28 10/30 11/2	at Flagler Georgia Southern SCAD % vs. Wofford % at Francis Marion % vs. High Point % vs. UNC Pembroke West Georgia at Georgia Southern & vs. UNC Pembroke & vs. LNC Pembroke & vs. Augusta & at USC Spartanburg Mars Hill at West Georgia at USC Aiken USC Spartanburg at Francis Marion Fort Valley State Augusta UNC Pembroke Columbia at SCAD at Newberry \$ vs. Francis Marion	$\begin{array}{c} W \ 3-0 \\ L \ 3-0 \\ W \ 3-2 \\ W \ 3-1 \\ W \ 3-0 \\ L \ 3-1 \\ W \ 3-0 \\ L \ 3-1 \\ W \ 3-0 \\ L \ 3-1 \\ L \ 3-1 \\ L \ 3-1 \\ L \ 3-1 \\ L \ 3-0 \\ L \ 3-0 \\ W \ 3-1 \\ L \ 3-0 \\ W \ 3-1 \\ W \ 3-0 \\ W \ 3-0 \\ W \ 3-1 \\ W \ 3-0 \\ W \ 3-0 \\ W \ 3-0 \\ W \ 3-1 \\ W \ 3-0 \\ W \ 3-0 \\ W \ 3-0 \\ W \ 3-0 \\ W \ 3-1 \\ W \ 3-0 \\$	9/13 9/14 9/17 9/18 9/26 9/28 9/29 10/1 10/4 10/5 10/15 10/15 10/15 10/15 10/19 10/20 10/22 10/23 10/26 10/29 11/1 11/9	UNC Pembroke USC Spartanburg at SCAD at USC Aiken at Augusta State ! Rollins ! Elon ! Presbyterian Flagler at UNC Pembroke at Francis Marion at Fort Valley State Albany State USC Aiken & Coker & USC Spartanburg & Valdosta State SCAD Francis Marion USC Spartanburg Augusta State at Flagler * vs. Barry * vs. Florida Southern * at North Florida \$ Augusta State \$ Francis Marion	$\begin{array}{c} W \ 3-0 \\ W \ 3-0 \\ W \ 3-1 \\ L \ 3-0 \\ L \ 3-2 \\ W \ 3-0 \\ L \ 3-2 \\ W \ 3-0 \\ L \ 3-0 \\ L \ 3-0 \\ W \ 3-1 \\ W \ 3-2 \\ L \ 3-0 \\ W \ 3-1 \\ W \ 3-2 \\ L \ 3-0 \\ W \ 3-1 \\ W \ 3-2 \\ L \ 3-0 \\ W \ 3-1 \\ W \ 3-2 \\ L \ 3-0 \\ W \ 3-1 \\ W \ 3-2 \\ L \ 3-0 \\ W \ 3-1 \\ W \ 3-2 \\ L \ 3-0 \\ W \ 3-1 \\ W \ 3-2 \\ L \ 3-0 \\ W \ 3-1 \\ W \ 3-2 \\ L \ 3-0 \\$
9/27 9/29 10/4 10/7 10/10 10/12 10/14 9/26 9/30 10/2 10/4 10/5	Savannah State 1988 (4-9) at Augusta USC Aiken Jacksonville Savannah State at Georgia Southern Paine Coker at Benedict Savannah State Augusta at Savannah State Paine Savannah State 1989 (2-13) Georgia Southern Mercer at Augusta Anderson Paine at Savannah State	W 2-0 L 3-0 L 2-0 L 3-0 W 3-0 L	199 9/14 9/16 9/17 9/23 9/25 9/26 10/2 10/3 10/6 10/7 10/9 10/12 10/14 10/16 10/20	92 (27-12, 2-3 I at Voorhees Barber Scotia at Georgia Southern Columbia at SCAD Converse SCAD * vs. Saint Leo * vs. Saint Leo * vs. Toy State * vs. Toy State * vs. Bethune-Cookman * vs. Bentley at Wesleyan Lee at LaGrange Millsaps Georgia Southern Augusta USC Aiken North Florida at Savannah State Francis Marion Palm Beach Atlantic Palm Beach Atlantic	PBC) W 3-0 W 3-0 L 3-1 W 3-0 L 3-1 W 3-0 L 3-1 W 3-0 L 3-1 W 3-0 W 3-1 W 3-0 W 3-1 W 3-0 W 3-1 W 3-0 W 3-1 W 3-0 U 3-1 W 3-0 L 3-2 W 3-0 L 3-2 W 3-0 L 3-2 W 3-0 L 3-2 W 3-0 L 3-2 W 3-0 W 3-0 L 3-2 W 3-0 W 3-0 L 3-2 W 3-0 L 3-2 W 3-0 L 3-2 W 3-0 L 3-2 W 3-0 L 3-2 W 3-0 L 3-1 W 3-0 W 3-1 W 3-0 L 3-1 W 3-0 W 3-1 W 3-0 L 3-2 W 3-0 L 3-1 L 3-1 W 3-0 L 3-1 L 3-1 W 3-0 L 3-1 L 3-1 W 3-0 L 3-1 L 3-1 W 3-0 L 3-1 W 3	9/20 9/21 9/25 9/27 9/30 10/1 10/8 10/11 10/15 10/18 10/21 10/26 10/28 10/30 11/2	at Flagler Georgia Southern SCAD % vs. Wofford % at Francis Marion % vs. High Point % vs. UNC Pembroke West Georgia at Georgia Southern & vs. UNC Pembroke ws. UNC Pembroke & vs. Stantis Marion & vs. UNC Pembroke & vs. Augusta & at USC Spartanburg Mars Hill at West Georgia at USC Spartanburg at Francis Marion Fort Valley State Augusta UNC Pembroke Columbia at SCAD at Newberry \$ vs. Francis Marion \$ vs. USC Spartanburg \$ vs. Francis Marion \$ vs. USC Spartanburg \$ vs. Francis Marion \$ vs. USC Spartanburg \$ vs. Jusc Spartanburg \$ vs. Augusta	$\begin{array}{c} W \ 3-0 \\ L \ 3-0 \\ W \ 3-0 \\ W \ 3-2 \\ W \ 3-1 \\ W \ 3-0 \\ L \ 3-1 \\ L \ 3-2 \\ W \ 3-0 \\ L \ 3-1 \\ L \ 3-1 \\ W \ 3-0 \\ L \ 3-1 \\ W \ 3-0 \\ W \ 3-0 \\ W \ 3-0 \\ W \ 3-1 \\ L \ 3-1 \\ W \ 3-0 \\ W \ 3-0 \\ W \ 3-1 \\ L \ 3-1 \\ W \ 3-1 \\ W \ 3-1 \\ \end{array}$	9/13 9/14 9/17 9/18 9/26 9/28 9/29 10/1 10/4 10/5 10/15 10/15 10/15 10/15 10/19 10/20 10/22 10/23 10/26 10/29 11/1 11/9	UNC Pembroke USC Spartanburg at SCAD at USC Aiken at Augusta State ! Rollins ! Elon ! Presbyterian Flagler at UNC Pembroke at Francis Marion at Fort Valley State Albany State USC Aiken & Coker & USC Spartanburg & Valdosta State SCAD Francis Marion USC Spartanburg Augusta State at Flagler * vs. Barry * vs. Florida Southern * at North Florida \$ Augusta State \$ Francis Marion	$\begin{array}{c} W \ 3-0 \\ W \ 3-0 \\ W \ 3-1 \\ L \ 3-0 \\ L \ 3-2 \\ W \ 3-0 \\ L \ 3-2 \\ W \ 3-0 \\ L \ 3-0 \\ L \ 3-0 \\ W \ 3-1 \\ W \ 3-2 \\ L \ 3-0 \\ W \ 3-1 \\ W \ 3-2 \\ L \ 3-0 \\ W \ 3-1 \\ W \ 3-2 \\ L \ 3-0 \\ W \ 3-1 \\ W \ 3-2 \\ L \ 3-0 \\ W \ 3-1 \\ W \ 3-2 \\ L \ 3-0 \\ W \ 3-1 \\ W \ 3-2 \\ L \ 3-0 \\ W \ 3-1 \\ W \ 3-2 \\ L \ 3-0 \\ W \ 3-1 \\ W \ 3-2 \\ L \ 3-0 \\$
9/27 9/29 10/4 10/7 10/10 10/12 10/14 9/26 9/20 10/2 10/4 10/5 10/10	Savannah State 1988 (4-9) at Augusta USC Aiken Jacksonville Savannah State at Georgia Southern Paine Coker at Benedict Savannah State Augusta at Savannah State Paine Savannah State Paine Savannah State 1989 (2-13) Georgia Southern Mercer at Augusta Anderson Paine at Savannah State Augusta Anderson Paine at Savannah State Augusta Anderson Paine Augusta Anderson Paine Augusta Augusta Anderson Paine Augusta Augusta Anderson Paine Augusta Augusta Anderson Paine Augusta Augusta Anderson Paine Augusta Augus	W 2-0 L 3-0 L 2-0 L 3-0 W 3-0 L 3-1 L 3-0 L 3-0 W 3-0 L 3-0 W 4 U 2-0 L 2-0 L 2-0 L 2-0 L 2-0 L 2-0 U 2-0 L 3-1 U 2-0 L 2-0 L 2-0 L 2-0 L 2-0 L 2-0 L 2-0 L 2-0 L 3-0 U 2-0 L 3-1 U 2-0 L	199 9/14 9/16 9/17 9/23 9/25 9/26 10/2 10/3 10/6 10/7 10/9 10/12 10/14 10/16 10/20 10/23	92 (27-12, 2-3 I at Voorhees Barber Scotia at Georgia Southern Columbia at SCAD Converse SCAD * vs. Saint Leo * vs. Saint Leo * vs. Troy State * vs. Bethune-Cookman * vs. Bethune-Cookman * vs. Bethune-Cookman * vs. Bethune-Cookman * vs. Bethune-Cookman at LaGrange Millsaps Georgia Southern Augusta USC Aiken North Florida at Savannah State Francis Marion Palm Beach Atlantic Palm Beach Atlantic at Florida CC Savannah State Flagler	PBC) W 3-0 W 3-0 L 3-1 W 3-0 L 3-2 W 3-0 L 3-2 W 3-0 L 3-2 W 3-0 L 3-2 W 3-0 W 3-2 W 3-0 W 3-0 L 3-1 W 3-0 W 3-2 L 3-2 W 3-0 W 3-2 W 3-2 W 3-0 W 3-2 W 3-0 W 3	9/20 9/21 9/24 9/25 9/27 9/30 10/1 10/18 10/11 10/26 10/28 10/30 11/2 11/12	at Flagler Georgia Southern SCAD % vs. Wofford % at Francis Marion % vs. High Point % vs. UNC Pembroke West Georgia at Georgia Southern & vs. UNC Pembroke & vs. LNC Pembroke & vs. LNC Pembroke & vs. Augusta at USC Spartanburg Mars Hill at West Georgia at USC Aiken USC Spartanburg at Francis Marion Fort Valley State Augusta UNC Pembroke Columbia at SCAD at Newberry \$ vs. Francis Marion \$ vs. USC Spartanburg \$ vs. Augusta \$ vs. Augusta	$\begin{array}{c} W \ 3-0 \\ L \ 3-0 \\ W \ 3-0 \\ W \ 3-2 \\ W \ 3-1 \\ W \ 3-0 \\ L \ 3-1 \\ W \ 3-0 \\ L \ 3-1 \\ L \ 3-1 \\ L \ 3-1 \\ L \ 3-1 \\ L \ 3-0 \\ W \ 3-0 \\ W \ 3-0 \\ L \ 3-1 \\ L \ 3-0 \\ W \ 3-0 \\$	9/13 9/14 9/17 9/18 9/26 9/28 9/29 10/1 10/4 10/5 10/12 10/15 10/19 10/20 10/22 10/23 10/26 10/29 11/1 11/9 11/10 11/16 11/16 K - AII ! - Tri-aC	UNC Pembroke USC Spartanburg at SCAD at USC Aiken at USC Aiken at Augusta State ! Rollins ! Elon ! Presbyterian Flagler at UNC Pembroke at Francis Marion at Fort Valley State Albany State USC Aiken & Coker & USC Spartanburg & Valdosta State SCAD Francis Marion USC Spartanburg Augusta State at Flagler * vs. Barry * vs. Florida Southern * at North Florida \$ Augusta State \$ Francis Marion -Georgia Invitational (Va Conf. Invitational (Savar	W 3-0 W 3-1 L 3-0 L 3-0 L 3-2 W 3-0 L 3-1 L 3-0 W 3-0 W 3-0 W 3-0 W 3-0 U 3-0 W 3-0 U 3-0 W 3-0 L 3-2 L 3-0 W 3-0 L 3-0 U 3-0 U 3-1 L 3-2 L 3-0 L 3-0 L 3-0 L 3-0 L 3-0 L 3-1 aldosta) inah)
9/27 9/29 10/4 10/7 10/10 10/12 10/14 9/26 9/30 10/2 10/4 10/5 10/10 10/11	Savannah State 1988 (4-9) at Augusta USC Aiken Jacksonville Savannah State at Georgia Southern Paine Coker at Benedict Savannah State Augusta at Savannah State Paine Savannah State Paine Savannah State 1989 (2-13) Georgia Southern Mercer at Augusta Anderson Paine at Savannah State Anderson Paine at Savannah State Anderson Paine at Savannah State Anderson Paine at Savannah State Anderson Paine at Savannah State Augusta Jacksonville Emory at Georgia Southern at Baptist	W 2-0 L 3-0 L 2-0 L 3-0 L 3-0 L 3-0 L 3-0 L 3-0 W 3-0 L 3-0 W 3-0 L 3-0 W 3-1 L 2-0 L 3-1 L 2-0 L 3-0 L 2-0 L 3-0 L 2-0 L 3-0 L 3-1 L 3-0 L 3-0 L 3-1 L 3-0 L 3-0 L 3-1 L 3-0 L 3-0 L 3-1 L 3-0 L 3-0 L 3-1 L 3-0 L 3-1 L 3-0 L 3-0	199 9/14 9/16 9/17 9/23 9/25 9/26 10/2 10/3 10/6 10/7 10/9 10/12 10/14 10/16 10/20 10/23 10/24	92 (27-12, 2-3 I at Voorhees Barber Scotia at Georgia Southern Columbia at SCAD * vs. Saint Leo * vs. Saint Leo * vs. AlaHuntsville * vs. Troy State * vs. Bethune-Cookman * vs. Bethune-Cookman * vs. Bentley at Wesleyan Lee at LaGrange Millsaps Georgia Southern Augusta USC Aiken North Florida at Savannah State Francis Marion Palm Beach Atlantic at Florida CC Savannah State Flagler Voorhees	PBC) W 3-0 W 3-0 L 3-1 W 3-0 L 3-1 W 3-0 L 3-1 W 3-0 L 3-1 W 3-0 L 3-1 W 3-0 W 3-1 W 3-0 W 3-1 W 3-0 W 3-1 W 3-0 W 3-1 W 3-0 U 3-0 W 3-1 W 3-0 L 3-2 W 3-0 L 3-2 W 3-0 L 3-2 W 3-0 L 3-2 W 3-0 L 3-2 W 3-0 U 3-0 W 3-0 L 3-1 W 3-0 L 3-1 W 3-0 W 3-0 W 3-1 W 3-0 W 3-0 U 3-2 W 3-0 W 3	9/20 9/21 9/24 9/25 9/27 9/30 10/1 10/8 10/11 10/15 10/18 10/28 10/30 11/2 11/12 * - Cat % - Fr	at Flagler Georgia Southern SCAD % vs. Wofford % at Francis Marion % vs. High Point % vs. UNC Pembroke West Georgia at Georgia Southern & vs. UNC Pembroke & vs. Francis Marion & vs. UNC Pembroke & vs. Augusta & at USC Spartanburg Mars Hill at West Georgia at USC Spartanburg at Francis Marion Fort Valley State Augusta UNC Pembroke Columbia at SCAD at Newberry \$ vs. Francis Marion \$ vs. USC Spartanburg \$ vs. Francis Marion \$ vs. USC Spartanburg \$ vs. Francis Marion \$ vs. USC Spartanburg \$ vs. Augusta \$ vs. UNC Pembroke awba Classic ancis Marion Invitational	$\begin{array}{c} W \ 3-0 \\ L \ 3-0 \\ W \ 3-2 \\ W \ 3-1 \\ W \ 3-0 \\ W \ 3-1 \\ L \ 3-1 \\ W \ 3-0 \\ L \ 3-1 \\ L \ 3-1 \\ L \ 3-1 \\ L \ 3-1 \\ L \ 3-0 \\ W \ 3-1 \\ L \ 3-0 \\ W \ 3-1 \\ L \ 3-1 \\ W \ 3-1 \\ L \ 3-0 \\ W \ 3-1 \\ L \ 3-1 \\ W \ 3-1 \\ L \ 3-0 \\ W \ 3-1 \\ W \ 3-1 \\ L \ 3-0 \\ W \ 3-1 \\ L \ 3-1 \\$	9/13 9/14 9/17 9/18 9/26 9/28 9/29 10/1 10/4 10/5 10/12 10/15 10/15 10/15 10/15 10/15 10/20 10/22 10/23 10/26 10/29 11/1 11/9 11/10 11/16 % - All ! - Tri-C & - Lac * - Sou	UNC Pembroke USC Spartanburg at SCAD at USC Aiken at Augusta State ! Rollins ! Elon ! Presbyterian Flagler at UNC Pembroke at Francis Marion at Fort Valley State Albany State USC Aiken & Coker & USC Spartanburg & Valdosta State SCAD Francis Marion USC Spartanburg Augusta State at Flagler * vs. Barry * vs. Florida Southern * at North Florida \$ Augusta State \$ Francis Marion -Georgia Invitational (Savar dy Pirate Invitational (Savar dy Pirate Invitational (Savar	W 3-0 W 3-1 L 3-0 L 3-0 L 3-2 W 3-0 L 3-1 L 3-0 W 3-0 W 3-0 W 3-0 W 3-0 W 3-0 U 3-2 W 3-0 U 3-0 W 3-0 L 3-2 U 3-0 W 3-0 L 3-1 L 3-2 L 3-0 U 3-1 L 3-2 L 3-0 U 3-1 L 3-2 L 3-0 L 3-0 L 3-0 L 3-0 U 3-0 L 3-1 L 3-2 W 3-0 L 3-0 W 3-0 L 3-2 W 3-0 L 3-1 L 3-2 U 3-0 W 3-0 L 3-2 U 3-0 W 3-0 L 3-2 U 3-0 W 3-0 L 3-2 U 3-0 W 3-0 L 3-2 L 3-0 W 3-0 L 3-2 L 3-0 W 3-0 L 3-1 L 3-2 L 3-0 W 3-0 L 3-1 L 3-2 L 3-0 W 3-1 L 3-2 U 3-0 W 3-1 L 3-2 U 3-0 U 3-0
9/27 9/29 10/4 10/7 10/10 10/12 10/14 9/26 9/30 10/2 10/4 10/5 10/10 10/11 10/13	Savannah State 1988 (4-9) at Augusta USC Aiken Jacksonville Savannah State at Georgia Southern Paine Coker at Benediet Savannah State Augusta at Savannah State Paine Savannah State 1989 (2-13) Georgia Southern Mercer at Augusta Anderson Paine at Savannah State Augusta Anderson Paine at Savannah State Augusta Jacksonville Emory at Georgia Southern at Georg	W 2-0 L 3-0 L 2-0 L 3-0 W 3-0 L 3-1 L 3-0 L 3-0 L 3-0 W 3-0 W 3-0 L 3-0 W 3-1 Z 2-0 L 2-0 U 2-0	199 9/14 9/16 9/17 9/23 9/25 9/26 10/2 10/3 10/6 10/7 10/9 10/12 10/14 10/16 10/23 10/24 10/24	92 (27-12, 2-3 I at Voorhees Barber Scotia at Georgia Southern Columbia at SCAD * vs. Saint Leo * vs. Saint Leo * vs. AlaHuntsville * vs. Troy State * vs. Bethune-Cookman * vs. Bethune-Cookman * vs. Bentley at Wesleyan Lee at LaGrange Millsaps Georgia Southern Augusta USC Aiken North Florida at Savannah State Francis Marion Palm Beach Atlantic at Florida CC Savannah State Flagler Voorhees	PBC) W 3-0 W 3-0 L 3-1 W 3-0 L 3-2 W 3-0 L 3-2 W 3-0 L 3-2 W 3-0 L 3-2 W 3-0 W 3-2 W 3-0 W 3-0 L 3-1 W 3-0 W 3-2 L 3-2 W 3-0 W 3-2 W 3-2 W 3-0 W 3-2 W 3-0 W 3	9/20 9/21 9/24 9/25 9/27 9/30 10/1 10/8 10/11 10/15 10/18 10/28 10/30 11/2 11/12 * - Cat % - Fr	at Flagler Georgia Southern SCAD % vs. Wofford % at Francis Marion % vs. High Point % vs. UNC Pembroke West Georgia at Georgia Southern & vs. UNC Pembroke & vs. Francis Marion & vs. UNC Pembroke & vs. Augusta & at USC Spartanburg Mars Hill at West Georgia at USC Spartanburg at Francis Marion Fort Valley State Augusta UNC Pembroke Columbia at SCAD at Newberry \$ vs. Francis Marion \$ vs. USC Spartanburg \$ vs. Francis Marion \$ vs. USC Spartanburg \$ vs. Francis Marion \$ vs. USC Spartanburg \$ vs. Augusta \$ vs. UNC Pembroke awba Classic ancis Marion Invitational	$\begin{array}{c} W \ 3-0 \\ L \ 3-0 \\ W \ 3-2 \\ W \ 3-1 \\ W \ 3-0 \\ W \ 3-1 \\ L \ 3-1 \\ W \ 3-0 \\ L \ 3-1 \\ L \ 3-1 \\ L \ 3-1 \\ L \ 3-1 \\ L \ 3-0 \\ W \ 3-1 \\ L \ 3-0 \\ W \ 3-1 \\ L \ 3-1 \\ W \ 3-1 \\ L \ 3-0 \\ W \ 3-1 \\ L \ 3-1 \\ W \ 3-1 \\ L \ 3-0 \\ W \ 3-1 \\ W \ 3-1 \\ L \ 3-0 \\ W \ 3-1 \\ L \ 3-1 \\$	9/13 9/14 9/17 9/18 9/26 9/28 9/29 10/1 10/4 10/5 10/15 10/15 10/15 10/15 10/15 10/15 10/15 10/19 10/20 10/22 10/23 10/26 10/29 11/1 11/9 11/10 11/16 % - All ! - Sou \$ - PBC	UNC Pembroke USC Spartanburg at SCAD at USC Aiken at Augusta State ! Rollins ! Elon ! Presbyterian Flagler at UNC Pembroke at Francis Marion at Fort Valley State Albany State USC Aiken & Coker & USC Spartanburg & Valdosta State SCAD Francis Marion USC Spartanburg Augusta State at Flagler * vs. Barry * vs. Florida Southern * at North Florida \$ Francis Marion -Georgia Invitational (Savar dy Francis Marion -Georgia Invitational (Savar dy Francis Jasic Jacks Conf. Invitational (Savarnah	W 3-0 W 3-1 L 3-0 L 3-0 L 3-2 W 3-0 L 3-1 X 3-0 W 3-0 W 3-0 W 3-0 W 3-0 U 3-0 W 3-0 U 3-0 W 3-0 L 3-2 Z 3-0 W 3-0 L 3-0 U 3-0 W 3-0 L 3-0 U 3-0 U 3-1 L 3-2 L 3-0 L 3-0 L 3-0 L 3-0 L 3-0 L 3-1 L 3-2 X 3-0 L 3-1 L 3-2 X 3-0 L 3-1 L 3-2 W 3-0 L 3-1 L 3-2 U 3-1 L 3-2 U 3-1 L 3-2 U 3-1 L 3-2 U 3-1 L 3-2 L 3-1 L 3-2 U 3-1 L 3-2 L 3-1 L 3-2 U 3-1 L 3-2 L 3-0 W 3-1 L 3-2 L 3-0 W 3-1 L 3-2 L 3-0 W 3-1 L 3-2 L 3-0 W 3-1 L 3-2 L 3-0 V 3-1 L 3-2 L 3-0 V 3-1 L 3-2 L 3-0 V 3-1 L 3-2 L 3-0 V 3-1 L 3-2 L 3-0 L 3-1 L 3-2 L 3-0 V 3-1 L 3-2 L 3-0 L 3-1 L 3-1 L 3-1 L 3-1 L 3-2 L 3-0 L 3-1 L 3-1 L 3-1 L 3-2 L 3-0 L 3-1 L 3-1 L 3-1 L 3-2 L 3-0 L 3-1 L 3-1 L 3-1 L 3-1 L 3-1 L 3-2 L 3-0 L 3-1 L 3-1 L 3-1 L 3-1 L 3-2 L 3-0 L 3-1 L 3-1 L 3-1 L 3-1 L 3-2 L 3-0 L 3-1 L 3-1
9/27 9/29 10/4 10/7 10/10 10/12 10/14 9/26 9/30 10/2 10/4 10/5 10/10 10/11 10/13	Savannah State 1988 (4-9) at Augusta USC Aiken Jacksonville Savannah State at Georgia Southern Paine Coker at Benedict Savannah State Augusta at Savannah State Paine Savannah State Paine Savannah State 1989 (2-13) Georgia Southern Mercer at Augusta Anderson Paine at Savannah State Augusta Anderson Paine at Savannah State Emory at Georgia Southern at Georgia Southern at Georgia Southern at Georgia Southern at Georgia Southern at Georgia Southern at Baptist Coker Savannah State Alabama-Huntsville	W 2-0 L 3-0 L 2-0 L 3-0 W 3-0 L 3-1 L 3-0 L 3-0 W 3-0 L 3-0 W 3-0 L 3-0 W 3-1 C 2-0 L 2-0 L 2-0 L 2-0 U 2-0 U 2-0 L 2-0 L 2-0 L 2-0 L 2-0 U 2-0	199 9/14 9/16 9/17 9/23 9/25 9/26 10/2 10/3 10/6 10/7 10/9 10/12 10/14 10/16 10/20 10/23 10/24 10/27 10/30	at Voorhees Barber Scotia at Georgia Southern Columbia at SCAD Converse SCAD * vs. Saint Leo * vs. Saint Leo * vs. Saint Leo * vs. AlaHuntsville * vs. Sentley at Wesleyan Lee at LaGrange Millsaps Georgia Southern Augusta USC Aiken North Florida at Savannah State Francis Marion Palm Beach Atlantic at Florida CC Savannah State Flagler Voorhees at Emory Augusta LaGrange	PBC) W 3-0 W 3-0 L 3-1 W 3-0 L 3-1 W 3-0 L 3-1 W 3-0 L 3-1 W 3-0 L 3-1 W 3-0 L 3-1 W 3-0 W 3-1 W 3-0 W 3-1 W 3-0 L 3-2 W 3-0 L 3-2 W 3-0 L 3-2 W 3-0 L 3-2 W 3-0 L 3-2 W 3-0 W 3-2 W 3-0 W 3-2 W 3-0 W 3-2 W 3-0 W 3-2 W 3-0 W 3-2 W 3-0 W 3-2 W 3-0 L 3-2 W 3-0 W 3-0 L 3-2 W 3-0 W 3-0 L 3-2 W 3-0 W 3-0 L 3-2 W 3-0 W 3-0 W 3-0 L 3-2 W 3-0 W 3-1 W 3-1 W 3-0	9/20 9/21 9/25 9/27 9/30 10/1 10/8 10/11 10/15 10/18 10/28 10/30 11/2 11/12 11/12 * - Catt % - Fr. & - PB \$ - PB	at Flagler Georgia Southern SCAD % vs. Wofford % at Francis Marion % vs. High Point % vs. UNC Pembroke West Georgia at Georgia Southern & vs. UNC Pembroke ws. JSC Aiken & vs. Francis Marion & vs. UNC Pembroke & vs. Augusta & at USC Spartanburg Mars Hill at West Georgia at USC Spartanburg at Francis Marion Fort Valley State Augusta UNC Pembroke Columbia at SCAD at Newberry \$ vs. Francis Marion \$ vs. UNC Pembroke Columbia at SCAD at Newberry \$ vs. Francis Marion \$ vs. UNC Pembroke avberry \$ vs. JNC Spartanburg \$ vs. Augusta \$ vs. UNC Pembroke awba Classic ancis Marion Invitational C Round Robin (Spartan) C Tournament (Aiken, S.C	W 3-0 L 3-0 W 3-2 W 3-1 W 3-0 W 3-1 L 3-2 W 3-0 L 3-1 W 3-0 L 3-1 L 3-1 L 3-1 L 3-1 L 3-1 L 3-0 L 3-0 W 3-0 W 3-0 U 3-0 W 3-0 W 3-0 U 3-1 L 3-0 W 3-0 W 3-0 W 3-0 U 3-1 L 3-1 U 3-1 L 3-0 W 3-0 W 3-0 W 3-0 W 3-0 U 3-1 L 3-1 U 3-1 L 3-1 U 3-1 L 3-1 U 3-1 L 3-1 U 3-1 U 3-1 L 3-1 U 3-1 L 3-1 U 3-1 L 3-1 U 3-0 U 3-1 L 3-1 U 3-1 L 3-1 U 3-0 U 3-0 U 3-1 L 3-1 U 3-0 U 3-0 U 3-1 U 3-1 L 3-1 U 3-0 U 3-1 U 3-1 U 3-1 U 3-1 U 3-1 U 3-1 U 3-1 U 3-0 U 3-0	9/13 9/14 9/17 9/18 9/26 9/28 9/29 10/1 10/2 10/25 10/8 10/12 10/15 10/19 10/20 10/23 10/26 10/23 10/26 10/29 11/1 11/10 11/16 % - All ! - Tri-(& - Lac * - Sou \$ - PBC	UNC Pembroke USC Spartanburg at SCAD at USC Aiken at Augusta State ! Rollins ! Elon ! Presbyterian Flagler at UNC Pembroke at Francis Marion at Fort Valley State Albany State USC Aiken & Coker & USC Spartanburg & Valdosta State SCAD Francis Marion USC Spartanburg Augusta State at Flagler * vs. Florida Southern * at North Florida \$ Augusta State \$ Francis Marion -Georgia Invitational (Va Conf. Invitational (Savar dy Pirate Invitational (Savar) dy Pirate Invitational (Savar)	W 3-0 W 3-1 L 3-0 L 3-2 W 3-0 L 3-1 L 3-0 W 3-0 W 3-0 W 3-0 U 3-0 W 3-0 U 3-0 W 3-0 L 3-0 W 3-0 L 3-0 W 3-0 L 3-0 W 3-0 L 3-0 W 3-0 L 3-0 U 3-0
9/27 9/29 10/4 10/7 10/10 10/12 10/14 9/26 9/30 10/2 10/4 10/5 10/10 10/11 10/13	Savannah State 1988 (4-9) at Augusta USC Aiken Jacksonville Savannah State at Georgia Southern Paine Coker at Benediet Savannah State Augusta at Savannah State Paine Savannah State 1989 (2-13) Georgia Southern Mercer at Augusta Anderson Paine at Savannah State Augusta Anderson Paine at Savannah State Augusta Jacksonville Emory at Georgia Southern at Georg	W 2-0 L 3-0 L 2-0 L 3-0 W 3-0 L 3-1 L 3-0 L 3-0 L 3-0 W 3-0 W 3-0 L 3-0 W 3-1 Z 2-0 L 2-0 U 2-0	199 9/14 9/16 9/17 9/23 9/25 9/26 10/2 10/3 10/6 10/7 10/9 10/12 10/14 10/16 10/20 10/23 10/24 10/27 10/30 10/21	at Voorhees Barber Scotia at Georgia Southern Columbia at SCAD Converse SCAD * vs. Saint Leo * vs. Saint Leo * vs. Toy State * vs. Bethune-Cookman * vs. Bethuga tee at LaGrange Millsaps Georgia Southern Augusta USC Aiken North Florida at Savannah State Francis Marion Palm Beach Atlantic at Florida CC Savannah State Flagler Voorhees at Emory Augusta LaGrange USC Spartanburg	PBC) W 3-0 W 3-0 L 3-1 W 3-0 L 3-1 W 3-0 L 3-1 W 3-0 L 3-1 W 3-0 W 3-1 W 3-0 W 3-1 W 3-0 W 3-1 W 3-0 W 3-0 W 3-0 W 3-0 L 3-2 W 3-0 W 3-0 L 3-2 W 3-0 W 3-1 W 3-0 L 3-2 W 3-0 W 3-0 L 3-2 W 3-0 W 3-0 L 3-2 W 3-0 W 3-0 L 3-2 W 3-0 W 3-0 W 3-0 W 3-0 L 3-2 W 3-0 W 3-1 W 3	9/20 9/21 9/25 9/27 9/30 10/1 10/8 10/11 10/15 10/18 10/28 10/30 11/2 11/12 11/12 * - Catt % - Fr. & - PB \$ - PB	at Flagler Georgia Southern SCAD % vs. Wofford % at Francis Marion % vs. High Point % vs. UNC Pembroke West Georgia at Georgia Southern & vs. UNC Pembroke & vs. Francis Marion & vs. UNC Pembroke & vs. Augusta & at USC Spartanburg Mars Hill at West Georgia at USC Spartanburg at Francis Marion Fort Valley State Augusta UNC Pembroke Columbia at SCAD at Newberry \$ vs. Francis Marion \$ vs. USC Spartanburg \$ vs. Francis Marion \$ vs. USC Spartanburg \$ vs. Francis Marion \$ vs. USC Spartanburg \$ vs. Augusta \$ vs. UNC Pembroke awba Classic ancis Marion Invitational	W 3-0 L 3-0 W 3-2 W 3-1 W 3-0 W 3-1 L 3-2 W 3-0 L 3-1 W 3-0 L 3-1 L 3-1 L 3-1 L 3-1 L 3-1 L 3-0 L 3-0 W 3-0 W 3-0 U 3-0 W 3-0 W 3-0 U 3-1 L 3-0 W 3-0 W 3-0 W 3-0 U 3-1 L 3-1 U 3-1 L 3-0 W 3-0 W 3-0 W 3-0 W 3-0 U 3-1 L 3-1 U 3-1 L 3-1 U 3-1 L 3-1 U 3-1 L 3-1 U 3-1 U 3-1 L 3-1 U 3-1 L 3-1 U 3-1 L 3-1 U 3-0 U 3-1 L 3-1 U 3-1 L 3-1 U 3-0 U 3-0 U 3-1 L 3-1 U 3-0 U 3-0 U 3-1 U 3-1 L 3-1 U 3-0 U 3-1 U 3-1 U 3-1 U 3-1 U 3-1 U 3-1 U 3-1 U 3-0 U 3-0	9/13 9/14 9/17 9/18 9/26 9/28 9/29 10/1 10/2 10/15 10/15 10/19 10/20 10/22 10/23 10/26 10/29 11/1 11/9 11/10 11/16 % - All !- Tri-LC & - PBC 1999 9/3	UNC Pembroke USC Spartanburg at SCAD at USC Aiken at USC Aiken at Augusta State ! Elon ! Presbyterian Flagler at UNC Pembroke at Francis Marion at Fort Valley State Albany State USC Aiken & Coker & USC Spartanburg & Valdosta State SCAD Francis Marion USC Spartanburg Augusta State at Flagler * vs. Barry * vs. Florida Southern * at North Florida \$ Augusta State \$ Francis Marion -Georgia Invitational (Savar dy Pirate Invitational (Savar) Conf. Invitational (Savar)	W 3-0 W 3-1 L 3-0 L 3-2 W 3-0 L 3-1 L 3-0 W 3-0 W 3-0 W 3-0 W 3-0 U 3-0 W 3-0 U 3-0 W 3-0 U 3-0 W 3-0 U 3-0 W 3-0 U 3-1 U 3-0 U 3-0
9/27 9/29 10/4 10/7 10/10 10/12 10/14 9/26 9/30 10/2 10/4 10/5 10/10 10/11 10/13	Savannah State 1988 (4-9) at Augusta USC Aiken Jacksonville Savannah State at Georgia Southern Paine Coker at Benedict Savannah State Augusta at Savannah State Paine Savannah State Paine Savannah State 1989 (2-13) Georgia Southern Mercer at Augusta Anderson Paine at Savannah State Augusta Anderson Paine at Savannah State Emory at Georgia Southern at Georgia Southern at Georgia Southern at Georgia Southern at Georgia Southern at Georgia Southern at Baptist Coker Savannah State Alabama-Huntsville	W 2-0 L 3-0 L 2-0 L 3-0 W 3-0 L 3-1 L 3-0 L 3-0 W 3-0 L 3-0 W 3-0 L 3-0 W 3-1 C 2-0 L 2-0 L 2-0 L 2-0 U 2-0 U 2-0 L 2-0 L 2-0 L 2-0 L 2-0 U 2-0	199 9/14 9/16 9/17 9/23 9/25 9/26 10/2 10/3 10/6 10/7 10/9 10/12 10/14 10/16 10/20 10/23 10/24 10/27 10/30	at Voorhees Barber Scotia at Georgia Southern Columbia at SCAD Converse SCAD * vs. Saint Leo * vs. Saint Leo * vs. State * vs. Bethune-Cookman Lee at LaGrange Voorhees at Emory Augusta LaGrange USC Spartanburg Florida CC at Charleston Southern	PBC) W 3-0 W 3-0 L 3-1 W 3-0 L 3-1 W 3-0 W 3-1 W 3-0 W 3-1 W 3-0 W 3-1 W 3-0 W 3-1 W 3-0 W 3-0 W 3-0 W 3-0 W 3-0 W 3-0 W 3-0 U 3-2 W 3-0 L 3-2 W 3-0 L 3-2 W 3-0 U 3-2 W 3-0 W 3-1 W 3-0 U 3-2 W 3-0 W 3-1 W 3-1 W 3-1 U 3-0	9/20 9/21 9/25 9/27 9/30 10/1 10/8 10/11 10/15 10/18 10/28 10/30 11/2 11/12 11/12 * - Catt % - Fr. & - PB \$ - PB	at Flagler Georgia Southern SCAD % vs. Wofford % at Francis Marion % vs. High Point % vs. UNC Pembroke West Georgia at Georgia Southern & vs. USC Aiken & vs. USC Aiken & vs. USC Aiken USC Spartanburg Mars Hill at West Georgia at USC Spartanburg at Francis Marion Fort Valley State Augusta UNC Pembroke Columbia at SCAD at Newberry \$ vs. Francis Marion \$ vs. USC Spartanburg \$ vs. Francis Marion \$ vs. USC Spartanburg at SCAD at Newberry \$ vs. Francis Marion \$ vs. USC Spartanburg \$ vs. Augusta UNC Pembroke Columbia at SCAD at Newberry \$ vs. Francis Marion \$ vs. USC Spartanburg \$ vs. Augusta \$ vs. UNC Pembroke awba Classic ancis Marion Invitational C Round Robin (Spartan) C Tournament (Aiken, S.C 95 (12-27, 3-7)	W 3-0 L 3-0 W 3-2 W 3-1 W 3-0 W 3-1 L 3-2 W 3-0 L 3-1 W 3-0 L 3-1 U 3-1 L 3-1 L 3-1 L 3-1 U 3-0 U 3-0 U 3-0 U 3-0 U 3-0 U 3-1 U 3-0 W 3-0 W 3-0 W 3-0 W 3-0 W 3-0 W 3-0 W 3-0 W 3-1 L 3-0 W 3-0 W 3-0 U 3-1 U 3-1 U 3-1 U 3-1 U 3-1 U 3-0 U 3-1 U 3-0 U 3-0	9/13 9/14 9/17 9/18 9/26 9/28 9/29 10/1 10/2 10/25 10/8 10/12 10/15 10/19 10/20 10/23 10/26 10/23 10/26 10/29 11/1 11/10 11/16 % - All ! - Tri-(& - Lac * - Sou \$ - PBC	UNC Pembroke USC Spartanburg at SCAD at USC Aiken at Augusta State ! Rollins ! Elon ! Presbyterian Flagler at UNC Pembroke at Francis Marion at Fort Valley State Albany State USC Aiken & Coker & USC Spartanburg & Valdosta State SCAD Francis Marion USC Spartanburg Augusta State at Flagler * vs. Florida Southern * at North Florida \$ Augusta State \$ Francis Marion -Georgia Invitational (Va Conf. Invitational (Savar dy Pirate Invitational (Savar) dy Pirate Invitational (Savar)	W 3-0 W 3-1 L 3-0 L 3-2 W 3-0 L 3-1 L 3-0 W 3-0 W 3-0 W 3-0 U 3-0 W 3-0 U 3-0 W 3-0 L 3-0 W 3-0 L 3-0 W 3-0 L 3-0 W 3-0 L 3-0 W 3-0 L 3-1 aldosta) mmah) vannah) onville) , Ga.) W 3-0 W 3-0 U 3-0 L 3-0 L 3-0 L 3-1 L 3-2 L 3-0 L 3-1 L 3-2 L 3-0 L 3-1 L 3-2 L 3-0 L 3-1 L 3-2 W 3-0 L 3-1 L 3-2 L 3-0 W 3-0 L 3-1 L 3-2 L 3-0 W 3-1 L 3-2 L 3-0 W 3-2 L 3-0 W 3-2 L 3-0 W 3-1 L 3-2 L 3-0 W 3-2 L 3-0 W 3-2 L 3-0 W 3-2 L 3-0 W 3-2 L 3-0 W 3-2 L 3-0 W 3-0 L 3-0 W 3
9/27 9/29 10/4 10/7 10/10 10/12 10/14 9/26 9/30 10/2 10/4 10/5 10/10 10/11 10/13	Savannah State 1988 (4-9) at Augusta USC Aiken Jacksonville Savannah State at Georgia Southern Paine Coker at Benedict Savannah State Augusta at Savannah State Paine Savannah State 1989 (2-13) Georgia Southern Mercer at Augusta Anderson Paine at Savannah State Augusta Anderson Paine at Savannah State Augusta Jacksonville Emory at Georgia Southern at Baptist Coker Savannah State Alabama-Huntsville Georgia Southern	W 2-0 L 3-0 L 2-0 L 3-0 W 3-0 L 3-1 L 3-0 L 3-0 W 3-0 L 3-0 W 4-1 L 2-0 L 2-0 L 2-0 L 2-0 U 2-0 U 2-0 U 2-0 L 2-0 L 2-0 L 2-0 L 2-0 L 2-0 U 2-1 U 2-0 U 2-1 U 2-0 U 2-1 U 2-1	199 9/14 9/16 9/17 9/23 9/25 9/26 10/2 10/3 10/6 10/7 10/9 10/12 10/14 10/16 10/20 10/23 10/24 10/27 10/30 10/31 11/3 11/7	at Voorhees Barber Scotia at Georgia Southern Columbia at SCAD Converse SCAD * vs. Saint Leo * vs. Saint Leo * vs. Saint Leo * vs. Troy State * vs. Bethune-Cookman * vs. Bethule * vs. Bethule at Wesleyan Lee at LaGrange Millsaps Georgia Southern Augusta USC Aiken North Florida at Savannah State Francis Marion Palm Beach Atlantic Palm Beach Atlantic Palm Beach Atlantic Augusta LaGrange USC Spartanburg Florida CC at Charleston Southern	PBC) W 3-0 W 3-0 L 3-1 W 3-0 L 3-1 W 3-0 L 3-1 W 3-0 L 3-1 W 3-0 L 3-1 W 3-0 W 3-1 W 3-0 W 3-1 W 3-0 W 3-1 W 3-0 W 3-0 L 3-2 W 3-0 W 3-0 L 3-2 W 3-0 W 3-0 W 3-0 L 3-2 W 3-0 W 3-1 W 3-0 W 3-0 W 3-1 W 3-0 W 3-1 W 3-0 W 3-1 W 3	9/20 9/21 9/24 9/25 9/27 9/30 10/1 10/8 10/11 10/26 10/28 10/30 11/2 11/12 11/12 * - Cat % - Fr; & - PB \$ - PB	at Flagler Georgia Southern SCAD % vs. Wofford % at Francis Marion % vs. High Point % vs. UNC Pembroke West Georgia at Georgia Southern & vs. UNC Pembroke ws. JNC Pembroke & vs. Augusta at USC Spartanburg Mars Hill at West Georgia at USC Spartanburg at Francis Marion Fort Valley State Augusta UNC Pembroke Columbia at SCAD at Newberry \$ vs. Francis Marion \$ vs. UNC Pembroke Columbia at SCAD at Newberry \$ vs. Francis Marion \$ vs. UNC Pembroke Columbia at SCAD at Newberry \$ vs. Francis Marion \$ vs. UNC Pembroke awbac Classic ancis Marion Invitational C Round Robin (Spartan C Tournament (Aiken, SC 95 (12-27, 3-71) # vs. North Alabama # vs. Carson-Newman	W 3-0 L 3-0 W 3-0 W 3-1 W 3-0 W 3-1 L 3-2 W 3-0 L 3-1 W 3-0 L 3-1 W 3-0 L 3-1 W 3-0 L 3-1 W 3-0 W 3-1 L 3-1 W 3-0 W 3-0 W 3-0 W 3-0 L 3-1 W 3-0 W 3-0 L 3-1 W 3-0 W 3-0 L 3-1 W 3-0 W 3-0 L 3-1 W 3-0 L 3-1 W 3-0 W 3-0 L 3-1 W 3-0 W 3-0 L 3-1 W 3-0 W 3-1 L 3-1 W 3-0 W 3-0 L 3-1 W 3-0 W 3-1 L 3-1 W 3-0 W 3-0 L 3-1 W 3-0 W 3-1 L 3-1 W 3-0 W 3-1 L 3-1 W 3-0 W 3-0 L 3-1 W 3-0 W 3-0	9/13 9/14 9/17 9/18 9/26 9/28 9/29 10/1 10/2 10/25 10/8 10/12 10/15 10/19 10/20 10/23 10/26 10/29 11/1 11/10 11/16 % - All ! - Tri-(& - Lac * - Sou \$ - PBC 9/3 9/6	UNC Pembroke USC Spartanburg at SCAD at USC Aiken at Augusta State ! Rollins ! Elon ! Presbyterian Flagler at UNC Pembroke at Francis Marion at Fort Valley State Albany State USC Aiken & Coker & USC Spartanburg & Valdosta State SCAD Francis Marion USC Spartanburg Augusta State at Flagler * vs. Florida Southern * at North Florida \$ Augusta State \$ Francis Marion -Georgia Invitational (Va Conf. Invitational (Savar dy Pirate Invitational (Savar) dy Pirate Invitational	W 3-0 W 3-0 W 3-1 L 3-0 L 3-2 W 3-0 L 3-1 L 3-0 W 3-0 W 3-0 W 3-0 W 3-0 W 3-0 U 3-0 W 3-0 U 3-0 W 3-0 U 3-0 W 3-0 U 3-0 W 3-0 U 3-1 L 3-2 L 3-0 U 3-0 U 3-1 A A C 2 L 3-0 U 3-1 L 3-2 U 3-0 U 3-0 U 3-1 L 3-2 U 3-0 U 3-1 U 3-0 U 3-1 L 3-2 L 3-0 U 3-0 U 3-0 U 3-0 U 3-1 L 3-2 L 3-0 U 3-0 U 3-1 L 3-2 L 3-0 U 3-0 U 3-1 L 3-2 L 3-0 U 3-0 U 3-0 U 3-0 U 3-0 U 3-0 U 3-1 L 3-2 L 3-0 U 3-
9/27 9/29 10/4 10/7 10/10 10/12 10/14 9/26 9/30 10/2 10/4 10/5 10/10 10/11 10/13 10/20	Savannah State 1988 (4-9) at Augusta USC Aiken Jacksonville Savannah State at Georgia Southern Paine Coker at Benedict Savannah State Augusta at Savannah State Paine Savannah State 1989 (2-13) Georgia Southern Mercer at Augusta Anderson Paine at Savannah State Augusta Jacksonville Emory at Georgia Southern at Baptist Coker Savannah State Alabama-Huntsville Georgia Southern at Georgia Southern at Georgia Southern at Baptist Coker Savannah State Alabama-Huntsville Georgia Southern 1990 (4-14) at Georgia Southern USC Spartanburg	W 2-0 L 3-0 L 2-0 L 3-0 W 3-0 L 3-1 L 3-0 L 3-0 W 3-0 L 3-0 W 3-0 L 3-0 W 2-0 L 2-0	199 9/14 9/16 9/17 9/23 9/25 9/26 10/2 10/3 10/2 10/3 10/6 10/7 10/9 10/12 10/14 10/16 10/20 10/23 10/24 10/27 10/30 10/21 11/3 11/7	at Voorhees Barber Scotia at Georgia Southern Columbia at SCAD Converse SCAD * vs. Saint Leo * vs. Saint Leo * vs. Saint Leo * vs. Bethune-Cookman * vs. Bethune-Cookman * vs. Bethune-Cookman * vs. Bentley at Wesleyan Lee at LaGrange Millsaps Georgia Southern Augusta USC Aiken North Florida at Savannah State Francis Marion Palm Beach Atlantic Palm Beach Atlantic raller Voorhees at Emory Augusta LaGrange USC Spartanburg Florida CC at Charleston Southern East Carolina UNC Pembroke § at Francis Marion	PBC) W 3-0 W 3-0 L 3-1 W 3-0 L 3-1 W 3-0 L 3-1 W 3-0 W 3-1 W 3-0 W 3-1 W 3-0 W 3-1 W 3-0 W 3-1 W 3-0 W 3-0 W 3-0 W 3-0 W 3-0 W 3-0 W 3-0 L 3-2 W 3-0 L 3-2 W 3-0 L 3-2 W 3-0 W 3-0 W 3-2 W 3-0 W 3-2 W 3-0 W 3-1 W 3-0 W 3-0 W 3-0 W 3-0 W 3-0 W 3-0 W 3-0 W 3-0 W 3-2 W 3-0 W 3-2 W 3-0 W 3-2 W 3-0 W 3-1 W 3-2 W 3-0 W 3-1 W 3-1 W 3-0 W 3-1 W 3-0 W 3-1 W 3-0 W 3-1 W 3-0 W 3-1 W 3-0 W 3-1 W 3-0 W 3-1 W 3-1 W 3-1 W 3-1 L 3-2 L 3-1 W 3-1 W 3-1 L 3-2 L 3-0	9/20 9/21 9/24 9/25 9/27 9/30 10/1 10/8 10/11 10/28 10/21 10/26 10/28 10/30 11/2 11/12 11/12 * - Cat % - Frr & - PB \$ - PB 9/8 9/9	at Flagler Georgia Southern SCAD % vs. Wofford % at Francis Marion % vs. High Point % vs. UNC Pembroke West Georgia at Georgia Southern & vs. UNC Pembroke & vs. JSC Aiken & vs. UNC Pembroke & vs. Augusta & at USC Spartanburg Mars Hill at West Georgia at USC Aiken USC Spartanburg at Francis Marion Fort Valley State Augusta UNC Pembroke Columbia at SCAD at Newberry \$ vs. Francis Marion \$ vs. USC Spartanburg at SCAD at Newberry \$ vs. Francis Marion \$ vs. USC Spartanburg \$ vs. North Alabama # vs. Carson-Newman # vs. Anderson # vs. Lenoir-Rhyne	W 3-0 L 3-0 W 3-2 W 3-1 W 3-0 L 3-1 W 3-0 L 3-1 W 3-0 L 3-1 L 3-1 L 3-1 L 3-1 L 3-1 L 3-0 W 3-0 W 3-0 W 3-0 W 3-0 W 3-0 U 3-1 L 3-0 W 3-0 W 3-0 W 3-0 W 3-0 W 3-1 L 3-0 W 3-0 W 3-1 L 3-1 W 3-0 W 3-0 W 3-0 W 3-0 W 3-0 W 3-0 W 3-0 W 3-0 W 3-0 U 3-1 L 3-1 L 3-0 W 3-0 W 3-0 U 3-1 U 3-1 U 3-1 U 3-1 U 3-1 U 3-1 U 3-1 U 3-1 U 3-1 U 3-0 W 3-0 U 3-1 U 3-1 U 3-1 U 3-1 U 3-1 U 3-0 W 3-0 U 3-1 U 3-1 U 3-0 W 3-0 U 3-1 U 3-1 U 3-1 U 3-0 W 3-0 U 3-1 U 3-1 U 3-0 W 3-0 U 3-1 U 3-0 W 3-0 U 3-1 U 3-0 W 3-0 U 3-1 U 3-0 W 3-0 W 3-0 W 3-1 U 3-1 U 3-0 W 3-0 W 3-1 U 3-1 U 3-1 U 3-1 U 3-0 W 3-0 W 3-1 U 3-1 U 3-0 W 3-1 U 3-1 U 3-0 W 3-1 U 3-1 U 3-0 W 3-1 U 3-0 W 3-0 W 3-1 U 3-0 W 3-0 W 3-1 U 3-0 W 3-0	9/13 9/14 9/17 9/18 9/26 9/28 9/29 10/1 10/2 10/15 10/19 10/20 10/22 10/23 10/26 10/29 11/1 11/9 11/10 11/10 11/10 11/16 & - All !- Tri-LC & - PBC 9/3 9/6 9/10	UNC Pembroke USC Spartanburg at SCAD at USC Aiken at Augusta State ! Rollins ! Elon ! Presbyterian Flagler at UNC Pembroke at Francis Marion at Fort Valley State Albany State USC Aiken & Coker & USC Spartanburg & Valdosta State SCAD Francis Marion USC Spartanburg Augusta State at Flagler * vs. Barry * vs. Florida Southern * at North Florida \$ Augusta State \$ Francis Marion USC Spartanburg Augusta State at Flagler * vs. Barry * vs. Florida Southern * at North Florida \$ Augusta State \$ Francis Marion -Georgia Invitational (Savar dy Pirate Invitational (Savar) * vs. Ga. Southwestern * vs. Brenau * at Valdosta State at Flagler at USC Spartanburg	W 3-0 W 3-0 W 3-1 L 3-0 L 3-2 W 3-0 L 3-1 L 3-0 W 3-0 W 3-0 W 3-0 W 3-0 W 3-0 W 3-0 U 3-0 W 3-0 U 3-0 W 3-0 U 3-0 W 3-0 U 3-0 W 3-0 L 3-2 L 3-0 U 3-0 U 3-0 U 3-1 L 3-2 L 3-0 U 3-0 U 3-1 L 3-2 L 3-0 U 3-0 U 3-1 L 3-2 U 3-0 U 3-0 U 3-0 U 3-1 U 3-1 U 3-1 U 3-0 U 3-1 L 3-2 U 3-0 U 3-0
9/27 9/29 10/4 10/7 10/10 10/12 10/14 9/26 9/30 10/2 10/4 10/5 10/10 10/11 10/13 10/20	Savannah State 1988 (4-9) at Augusta USC Aiken Jacksonville Savannah State at Georgia Southern Paine Coker at Benedict Savannah State Augusta at Savannah State Paine Savannah State 1989 (2-13) Georgia Southern Mercer at Augusta Anderson Paine at Savannah State Hoge (2-13) Georgia Southern Mercer at Augusta Anderson Paine at Savannah State Augusta Jacksonville Emory at Georgia Southern at Baptist Coker Savannah State Alabama-Huntsville Georgia Southern 1990 (4-14) at Georgia Southern USC Spartanburg Coker	W 2-0 L 3-0 L 2-0 L 3-0 L 3-0 L 3-0 L 3-0 L 3-0 W 3-0 L 3-0 W 3-0 L 2-0 L 2-0	199 9/14 9/16 9/17 9/23 9/25 9/26 10/2 10/3 10/2 10/3 10/6 10/7 10/9 10/12 10/14 10/16 10/20 10/23 10/24 10/27 10/30 10/21 11/3 11/7	at Voorhees Barber Scotia at Georgia Southern Columbia at SCAD Converse SCAD * vs. Saint Leo * vs. Saint Leo * vs. Saint Leo * vs. AlaHuntsville * vs. Sentley at Wesleyan Lee at LaGrange Millsaps Georgia Southern Augusta USC Aiken North Florida at Savannah State Francis Marion Palm Beach Atlantic at Florida CC Savannah State Flagler Voorhees at Emory Augusta LaGrange USC Spartanburg Florida CC at Charleston Southerm East Carolina UNC Pembroke \$ at Francis Marion	PBC) W 3-0 W 3-0 L 3-1 W 3-0 L 3-1 W 3-0 L 3-1 W 3-0 L 3-1 W 3-0 L 3-1 W 3-0 W 3-1 W 3-0 W 3-1 W 3-0 W 3-1 W 3-0 W 3-0 L 3-2 W 3-0 L 3-2 W 3-0 W 3-2 W 3-0 W 3-2 W 3-0 W 3-2 W 3-0 W 3-1 W 3-0 W 3-0 U 3-2 W 3-0 W 3-2 W 3-0 W 3-2 W 3-0 W 3-1 W 3-0 L 3-2 W 3-0 W 3-2 W 3-0 W 3-1 W 3-0 W 3-2 W 3-0 W 3-1 W 3-0 W 3-2 W 3-0 W 3-1 W 3-0 W 3-2 W 3-0 W 3-0 W 3-1 W 3-0 W 3-1 W 3-0 W 3-1 W 3-0 W 3-1 W 3-1	9/20 9/21 9/24 9/25 9/27 9/30 10/1 10/8 10/11 10/15 10/18 10/21 10/26 10/28 10/20 11/2 11/12 * - Catt % - Fr: & - PB \$ - PB 9/8 9/9 9/11	at Flagler Georgia Southern SCAD % vs. Wofford % at Francis Marion % vs. High Point % vs. UNC Pembroke West Georgia at Georgia Southern & vs. UNC Pembroke ws. Francis Marion & vs. UNC Pembroke & vs. Augusta & at USC Spartanburg Mars Hill at West Georgia at USC Spartanburg at Francis Marion Fort Valley State Augusta UNC Pembroke Columbia at SCAD at Newberry \$ vs. Francis Marion \$ vs. UNC Pembroke Columbia at SCAD at Newberry \$ vs. Francis Marion \$ vs. UNC Pembroke Columbia at SCAD at Newberry \$ vs. Francis Marion \$ vs. UNC Pembroke awba Classic ancis Marion Invitational C Round Robin (Spartan C Tournament (Aiken, S.C 95 (12-27, 3-7) # vs. North Alabama # vs. Carson-Newman # vs. Lenoir-Rhyne at North Florida	W 3-0 L 3-0 W 3-0 W 3-2 W 3-1 L 3-2 W 3-0 L 3-1 W 3-0 L 3-1 L 3-1 L 3-1 L 3-1 L 3-1 L 3-1 L 3-0 L 3-0 W 3-0 W 3-0 W 3-0 U 3-0 W 3-0 U 3-1 U 3-1 U 3-1 U 3-1 U 3-1 U 3-1 U 3-0 U 3-0 W 3-0 U 3-1 U 3-1 U 3-1 U 3-1 U 3-1 U 3-1 U 3-1 U 3-0 U 3-0	9/13 9/14 9/17 9/18 9/26 9/28 9/29 10/1 10/5 10/7 10/5 10/7 10/7 10/7 10/7 10/7 10/7 10/7 10/7	UNC Pembroke USC Spartanburg at SCAD at USC Aiken at Augusta State ! Rollins ! Elon ! Presbyterian Flagler at UNC Pembroke at Francis Marion at Fort Valley State Albany State USC Aiken & Coker & USC Spartanburg & Valdosta State SCAD Francis Marion USC Spartanburg Augusta State at Flagler * vs. Barry * vs. Florida Southern * at North Florida \$ Augusta State \$ Francis Marion USC Spartanburg Augusta State at Flagler * vs. Barry * vs. Florida Southern * at North Florida \$ Augusta State \$ Francis Marion (Savari Conf. Invitational (Savari y Pirate Invitational (Savari y Cournament (Savannah Stavannah State * vs. Ga. Southwestern * vs. Brenau * at Valdosta State at Flagler at USC Spartanburg at USC Aiken	W 3-0 W 3-0 U 3-1 L 3-0 L 3-2 W 3-0 U 3-1 L 3-0 W 3-0 W 3-0 U 3-0 W 3-0 U 3-0
9/27 9/29 10/4 10/7 10/10 10/12 10/14 9/26 9/30 10/2 10/4 10/5 10/10 10/11 10/13 10/20 9/21 9/22 9/25 9/26	Savannah State 1988 (4-9) at Augusta USC Aiken Jacksonville Savannah State at Georgia Southern Paine Coker at Benedict Savannah State Paine Savannah State Paine Savannah State 1989 (2-13) Georgia Southern Mercer at Augusta Anderson Paine at Savannah State Augusta Anderson Paine at Savannah State Augusta Jacksonville Emory at Georgia Southern at Baptist Coker Savannah State Alabama-Huntsville Georgia Southern USC Spartanburg Coker Savannah State at Georgia Southern USC Spartanburg Coker Savannah State at Georgia Southern USC Spartanburg Coker Savannah State at Augusta	W 2-0 L 3-0 L 2-0 L 3-0 W 3-0 L 3-1 L 3-0 U L 3-0 W L W 3-1 L 2-0 L 2-0	199 9/14 9/16 9/17 9/23 9/25 9/26 10/2 10/3 10/2 10/3 10/6 10/7 10/9 10/12 10/14 10/16 10/20 10/23 10/24 10/27 10/30 10/21 11/3 11/7	at Voorhees Barber Scotia at Georgia Southern Columbia at SCAD Converse SCAD * vs. Saint Leo * vs. Saint Leo * vs. To-y State * vs. Bethune-Cookman * vs. Bethune-Cookman * vs. Bethug at Wesleyan Lee at LaGrange Millsaps Georgia Southern Augusta USC Aiken North Florida at Savannah State Francis Marion Palm Beach Atlantic Palm Beach Atlantic at Eler Voorhees at Emory Augusta LGY Spartanburg Florida CC at Emory Augusta LGY Spartanburg Florida CC at Emory Augusta LGY Spartanburg Florida CC at Erancis Marion § at Francis Marion § vs. Augusta Sat Francis Marion	PBC) W 3-0 W 3-0 L 3-1 W 3-0 L 3-1 W 3-0 L 3-1 W 3-0 W 3-1 W 3-0 W 3-1 W 3-0 W 3-1 W 3-0 W 3-1 W 3-0 W 3-0 W 3-0 W 3-0 W 3-0 W 3-0 W 3-0 L 3-2 W 3-0 L 3-2 W 3-0 L 3-2 W 3-0 W 3-0 W 3-2 W 3-0 W 3-2 W 3-0 W 3-1 W 3-0 W 3-0 W 3-0 W 3-0 W 3-0 W 3-0 W 3-0 W 3-0 W 3-2 W 3-0 W 3-2 W 3-0 W 3-2 W 3-0 W 3-1 W 3-2 W 3-0 W 3-1 W 3-1 W 3-0 W 3-1 W 3-0 W 3-1 W 3-0 W 3-1 W 3-0 W 3-1 W 3-0 W 3-1 W 3-0 W 3-1 W 3-1 W 3-1 W 3-1 L 3-2 L 3-1 W 3-1 W 3-1 L 3-2 L 3-0	9/20 9/21 9/24 9/25 9/27 9/30 10/1 10/8 10/11 10/18 10/21 10/26 10/28 10/30 11/2 11/12 11/12 * - Catt % - Fr: & - PB * - PB * - PB 9/8 9/9 9/11 9/15	at Flagler Georgia Southern SCAD % vs. Wofford % at Francis Marion % vs. High Point % vs. UNC Pembroke West Georgia at Georgia Southern & vs. UNC Pembroke & vs. JSC Aiken & vs. UNC Pembroke & vs. Augusta & at USC Spartanburg Mars Hill at West Georgia at USC Aiken USC Spartanburg at Francis Marion Fort Valley State Augusta UNC Pembroke Columbia at SCAD at Newberry \$ vs. Francis Marion \$ vs. USC Spartanburg at SCAD at Newberry \$ vs. Francis Marion \$ vs. USC Spartanburg \$ vs. North Alabama # vs. Carson-Newman # vs. Anderson # vs. Lenoir-Rhyne	W 3-0 L 3-0 W 3-2 W 3-1 W 3-0 L 3-1 W 3-0 L 3-1 W 3-0 L 3-1 L 3-1 L 3-1 L 3-1 L 3-1 L 3-0 W 3-0 W 3-0 W 3-0 W 3-0 W 3-0 U 3-1 L 3-0 W 3-0 W 3-0 W 3-0 W 3-0 W 3-1 L 3-0 W 3-0 W 3-1 L 3-1 W 3-0 W 3-0 W 3-0 W 3-0 W 3-0 W 3-0 W 3-0 W 3-0 W 3-0 U 3-1 L 3-1 L 3-0 W 3-0 W 3-0 U 3-1 U 3-1 U 3-1 U 3-1 U 3-1 U 3-1 U 3-1 U 3-1 U 3-1 U 3-0 W 3-0 U 3-1 U 3-1 U 3-1 U 3-1 U 3-1 U 3-0 W 3-0 U 3-1 U 3-1 U 3-0 W 3-0 U 3-1 U 3-1 U 3-1 U 3-0 W 3-0 U 3-1 U 3-1 U 3-0 W 3-0 U 3-1 U 3-0 W 3-0 U 3-1 U 3-0 W 3-0 U 3-1 U 3-0 W 3-0 W 3-0 W 3-1 U 3-1 U 3-0 W 3-0 W 3-1 U 3-1 U 3-1 U 3-1 U 3-0 W 3-0 W 3-1 U 3-1 U 3-0 W 3-1 U 3-1 U 3-0 W 3-1 U 3-1 U 3-0 W 3-1 U 3-0 W 3-0 W 3-1 U 3-0 W 3-0 W 3-1 U 3-0 W 3-0	9/13 9/14 9/17 9/18 9/26 9/28 9/29 10/1 10/2 10/25 10/2 10/23 10/26 10/29 11/1 11/9 11/10 11/16 % - All 1- Tri-(& - Lac * - Sou \$ - PBC 9/3 9/16 9/19	UNC Pembroke USC Spartanburg at SCAD at USC Aiken at USC Aiken at Augusta State ! Rollins ! Elon Flagler at UNC Pembroke at Francis Marion at Fort Valley State Albany State USC Aiken & Coker & USC Spartanburg & Valdosta State SCAD Francis Marion USC Spartanburg Augusta State at Flagler * vs. Barry * vs. Florida Southern * at North Florida S Augusta State \$ Francis Marion -Georgia Invitational (Va Conf. Invitational (Savar dy Pirate Invitational (Savar) dy Pira	W 3-0 W 3-0 W 3-1 L 3-0 L 3-2 W 3-0 L 3-1 L 3-0 W 3-0 W 3-0 W 3-0 W 3-0 W 3-0 U 3-0 W 3-0 U 3-0 W 3-0 U 3-0 U 3-0 U 3-0 U 3-0 U 3-0 U 3-0 U 3-0 U 3-0 U 3-1 U 3-2 U 3-0 U 3-0 U 3-1 U 3-2 U 3-0 U 3-0 U 3-0 U 3-1 U 3-0 U 3-1 U 3-2 U 3-0 U 3-1 U 3-2 U 3-1 U 3-2 U 3-1 U 3-2 U 3-1 U 3-2 U 3-1 U 3-2 U 3-1 U 3-2 U 3-1 U 3-1 U 3-2 U 3-1 U 3-1 U 3-2 U 3-1 U 3-1
9/27 9/29 10/4 10/7 10/10 10/12 10/14 9/26 9/30 10/2 10/4 10/5 10/10 10/11 10/13 10/20 9/21 9/22 9/25	Savannah State 1988 (4-9) at Augusta USC Aiken Jacksonville Savannah State at Georgia Southern Paine Coker at Benedict Savannah State Augusta at Savannah State Paine Savannah State 1989 (2-13) Georgia Southern Mercer at Augusta Anderson Paine at Savannah State Augusta Jacksonville Emory at Georgia Southern at Baptist Coker Savannah State Alabama-Huntsville Georgia Southern USC Spartanburg Coker Savannah State	W 2-0 L 3-0 L 2-0 L 3-0 L 3-0 L 3-0 L 3-0 W 3-0 L 3-0 W 3-0 L 2-0 L 2-0	199 9/14 9/16 9/17 9/23 9/25 9/26 10/2 10/3 10/6 10/7 10/9 10/12 10/14 10/16 10/20 10/23 10/24 10/23 10/24 10/27 10/30 10/31 11/7 11/10 11/14 * - Eck	at Voorhees Barber Scotia at Georgia Southern Columbia at SCAD Converse SCAD * vs. Saint Leo * vs. Saint Leo * vs. Saint Leo * vs. AlaHuntsville * vs. Sentley at Wesleyan Lee at LaGrange Millsaps Georgia Southern Augusta USC Aiken North Florida at Savannah State Francis Marion Palm Beach Atlantic at Florida CC Savannah State Flagler Voorhees at Emory Augusta LaGrange USC Spartanburg Florida CC at Charleston Southerm East Carolina UNC Pembroke \$ at Francis Marion	PBC) W 3-0 W 3-0 L 3-1 W 3-0 L 3-1 W 3-0 L 3-1 W 3-0 L 3-1 W 3-0 W 3-1 W 3-0 W 3-1 W 3-0 W 3-1 W 3-0 W 3-1 W 3-0 W 3-0 W 3-1 W 3-0 W 3-0 W 3-0 W 3-0 W 3-0 W 3-0 L 3-2 W 3-0 W 3-0 W 3-1 W 3-0 W 3-0 W 3-0 W 3-1 W 3-0 W 3-1 W 3-1 W 3-1 W 3-1 W 3-1 W 3-1 W 3-1 W 3-1 L 3-2 L 3-1 W 3-1 W 3-1 L 3-2 L 3-1 L 3-2 L 3-1 W 3-1 L 3-2 L 3-1 L 3-2 L 3-0 W 3-1 W 3-1 L 3-2 L 3-0 W 3-1 W 3-1 L 3-2 L 3-0 W 3-1 W 3-1 L 3-2	9/20 9/21 9/24 9/25 9/27 9/30 10/1 10/8 10/11 10/15 10/18 10/21 10/26 10/28 10/20 11/2 11/12 * - Catt % - Fr: & - PB \$ - PB 9/8 9/9 9/11	at Flagler Georgia Southern SCAD % vs. Wofford % at Francis Marion % vs. High Point % vs. UNC Pembroke West Georgia at Georgia Southern & vs. UNC Pembroke & vs. JNC Pembroke & vs. LNC Pembroke & vs. LNC Pembroke & vs. Augusta at USC Spartanburg mars Hill at West Georgia at USC Aiken USC Spartanburg at Francis Marion Fort Valley State Augusta UNC Pembroke Columbia at SCAD at Newberry \$ vs. Francis Marion \$ vs. UNC Pembroke Columbia at SCAD at Newberry \$ vs. Francis Marion \$ vs. UNC Pembroke avbac Classic ancis Marion Invitational CC Round Robin (Spartan C Tournament (Aiken, S.C 95 (12-27, 3-71) # vs. North Alabama # vs. Carson-Newman # vs. Anderson # vs. Valdosta State	W 3-0 L 3-0 W 3-0 W 3-2 W 3-1 W 3-0 L 3-1 W 3-0 L 3-1 W 3-0 L 3-1 W 3-0 L 3-1 U 3-0 W 3-0 W 3-0 U 3-0 W 3-1 L 3-1 W 3-0 W 3-1 L 3-1 U 3-1 W 3-0 W 3-0 W 3-1 L 3-1 U 3-1 U 3-0 W 3-0 U 3-1 U 3-0 U 3-1 U 3-1 U 3-1 U 3-1 U 3-1 U 3-0 U 3-1 U 3-1 U 3-1 U 3-0 U 3-1 U 3-0 U 3-1 U 3-0 U 3-1 U 3-0 U 3-0 U 3-0 U 3-1 U 3-1 U 3-0 U 3-0 U 3-1 U 3-0 U 3-0 U 3-0 U 3-1 U 3-1 U 3-0 U 3-0 U 3-0 U 3-0 U 3-0 U 3-1 U 3-1 U 3-0 U 3-0	9/13 9/14 9/17 9/18 9/26 9/28 9/29 10/1 10/5 10/7 10/5 10/7 10/7 10/7 10/7 10/7 10/7 10/7 10/7	UNC Pembroke USC Spartanburg at SCAD at USC Aiken at Augusta State ! Rollins ! Elon ! Presbyterian Flagler at UNC Pembroke at Francis Marion at Fort Valley State Albany State USC Aiken & Coker & USC Spartanburg & Valdosta State SCAD Francis Marion USC Spartanburg Augusta State at Flagler * vs. Barry * vs. Florida Southern * at North Florida \$ Augusta State \$ Francis Marion USC Spartanburg Augusta State at Flagler * vs. Barry * vs. Florida Southern * at North Florida \$ Augusta State \$ Francis Marion (Savari Conf. Invitational (Savari y Pirate Invitational (Savari y Cournament (Savannah Stavannah State * vs. Ga. Southwestern * vs. Brenau * at Valdosta State at Flagler at USC Spartanburg at USC Aiken	W 3-0 W 3-0 U 3-1 L 3-0 L 3-2 W 3-0 U 3-1 L 3-0 W 3-0 W 3-0 U 3-0 W 3-0 U 3-0

ARMSTRONG'S FIRST WINNING SEASON CAME IN 1991, ITS FIRST IN THE PBC





ALL-TIME RESULTS

9/26	at Francis Marion	L 3-0	9/25	Fort Valley State	W 3-0		% vs. Angelo State	W 3-2	2.00)3 (22-14 , 11-3 P	BC)
9/20	at UNC Pembroke	W 3-1	9/28	SCAD	W 3-0	9/7	\$ Florida Southern	L 3-0	8/29		
9/30	at SCAD	W 3-2	10/1	at Lander	W 3-0	9/8	\$ Saint Leo	W 3-1	8/29	* at Lewis * vs. Wheeling Jesuit	L 3-0 L 3-0
10/1	Flagler	W 3-0	10/2 10/8	at USC Spartanburg & vs. NC Central	W 3-1 W 3-0	9/21	\$ North Alabama Augusta State	L 3-0 W 3-0	8/30	* vs. WiscParkside	L 3-0 L 3-1
10/5	Valdosta State Savannah State	W 3-1 W 3-0	10/0	& vs. Mount Olive	W 3-0	9/22	USC Aiken	W 3-0		* vs. Hillsdale	L 3-1
10/6	at Augusta State	W 3-0	10/9	& vs. St. Augustine's	W 3-0	9/26	North Florida	L 3-0	9/5	% vs. Arkansas Tech	W 3-1
10/10	Francis Marion	L 3-0		& vs. Benedict	W 3-0	9/28	at USC Spartanburg	L 3-0	9/6	% vs. Emporia State % vs. Christian Bros.	L 3-0 W 3-0
10/11	UNC Pembroke	W 3-0	10/13	& vs. Barton at Augusta State	W 3-0 W 3-0	9/29 10/3	at Lander Valdosta State	W 3-0 W 3-0	510	% vs. Colo. Christian	W 3-1
10/15 10/17	North Florida % vs. Paine	L 3-0 W 3-0	10/15	USC Aiken	W 3-0	10/5	Francis Marion	W 3-0 W 3-1	9/12	\$ Presbyterian	W 3-2
10/17	% vs. Gardner-Webb	L 3-1	10/17	USC Spartanburg	W 3-0	10/6	UNC Pembroke	W 3-0	0/12	\$ Florida Southern	W 3-2
10/18	% vs. NC Central	W 3-0	10/22	at Francis Marion	L 3-1	10/11	at Tampa	L 3-0	9/13	\$ Catawba \$ Tampa	W 3-0 L 3-0
10/24	USC Aiken	L 3-2	10/23 10/26	at UNC Pembroke at SCAD	W 3-0 L 3-0	10/15	^ vs. Florida Tech	W 3-1 W 3-2	9/19	at Barry	L 3-0 L 3-0
10/25 10/28	USC Spartanburg Augusta State	L 3-0 W 3-1	10/20	North Florida	L 3-0	10/17	^ at Florida Southern at USC Aiken	W 3-2 W 3-0	9/20	at Nova Southeastern	W 3-1
10/20	! vs. Gardner-Webb	W 3-2	10/30	Augusta State	W 3-1	10/19	@ at Catawba	W 3-1	9/26	at Lander	W 3-0
	! at Presbyterian	W 3-1	10/31	Lander	W 3-0	10/20	@ vs. Slippery Rock	W 3-0	9/27 10/3	at USC Spartanburg UNC Pembroke	L 3-1 W 3-0
11/1	! vs. Augusta State	W 3-0 W 3-0	11/5 11/6	UNC Pembroke Francis Marion	W 3-0 W 3-0	10/20	@ vs. Converse@ vs. Tusculum	W 3-0 W 3-0	10/4	Francis Marion	W 3-1
11/4 11/5	SCAD at North Florida	L 3-0	11/10	at North Florida	L 3-0	10/24	at North Florida	L 3-0	10/7	at North Florida	L 3-0
11/14	\$ vs. USC Spartanburg	L 3-1	11/12	! vs. USC Aiken	W 3-0	10/26	Lander	W 3-0	10/10	Augusta State	W 3-0 W 3-0
* - Geo	orgia Challenge (Valdosta eigh Challenge (Savannal	, Ga.)	11/12	! vs. Francis Marion	W 3-1	10/27	USC Spartanburg	W 3-1	10/11 10/16	USC Aiken at Saint Leo	W 3-0
% - Kal	C Aiken Invitational	1, Ga.)		l vs. North Florida ornia (Pa.) Tournament	L 3-1	10/30 11/2	at Augusta State at UNC Pembroke	W 3-0 W 3-1	10/17	at Florida Southern	L 3-0
! - Pres	byterian Invitational		\$ Arms	trong Pirate Invitational (Sa	avannah)	11/2	at Francis Marion	W 3-0	10/19	at Tampa	L 3-0
\$ - PBC	C Tournament (Augusta, O	Ga.)	% Lad	y Pacer Invitational (Aik	en, S.C.)	11/9	! vs. Lander	W 3-0	10/24	Lander	W 3-0
199	9-24, 4-10 P	BC)		Days Innvitational (Valo etteville State Invitationa		11/10	! vs. USC Spartanburg	W 3-0	10/25 10/29	USC Spartanburg North Florida	W 3-2 L 3-0
			! PBC	Tournament (Greenwood	i, S.C.)	11/10 11/15	! at North Florida & vs. USC Spartanburg	L 3-0 W 3 0	10/31	at UNC Pembroke	W 3-1
9/4 9/5	% vs. Albany State % vs. Piedmont	W 3-1 W 3-0	_	0 (29-10, 12-2			& at Tampa	L 3-0	11/1	at Francis Marion	W 3-1
915	% at Valdosta State	L 3-0		0(29-10, 12-2)		* West	& at Tampa Georgia Invitational (Car	rollton)	11/6	at North Florida	L 3-1
9/8	at Augusta State	L 3-0	8/25	* vs. Western State	W 3-2	% Texa	as Woman's Invitational (Denton)	11/7 11/8	USC Aiken Augusta State	W 3-0 W 3-0
9/12	* vs. Čentral Oklahoma		8/26	* vs. UC Davis * at Mesa State	W 3-0 W 3-1	^ Fla. S	trong Invitational Southern Invitational (Lak	celand)	11/14	! vs. USC Aiken	W 3-1
9/13	* at Rollins * vs. Valdosta State	L 3-1 L 3-0	0/20	* vs. CS Chico	W 3-1	@ Cata	awba adidas Inv. (Salisbui	ry, N.C.)		! at USC Spartanburg	W 3-1
9/15	North Florida	L 3-0	9/1	% vs. Saginaw Valley S	St.W 3-0	PBC	Tournament (Jacksonville AA South Regional (Tamp	, Fla.)	$\frac{11}{15}$ $\frac{11}{20}$! vs. North Florida	L 3-0
9/18	! Florida Tech	L 3-2	0/2	% at Grand Valley St.	L 3-0	_			* Lewis	& vs. Florida Southern Flyer Festival (Romeovil	lle. Ill.)
9/19	! Catawba	L 3-0	9/2	% vs. MS Mankato % vs. Lake Superior St	W 3-0	_200)2 (30-10 , 12-2]	<u>PBC</u>)	% UNC) Classic (Omaha, Nebra	ska)
9/25	! Newberry at Francis Marion	W 3-0 L 3-1	9/8	\$ Barry	W 3-1	8/30	* vs. Milligan	W 3-0	\$ Arms	trong Invitational Fournament (Spartanburg	(0.27
9/26	at UNC Pembroke	W 3-0	9/9	\$ West Georgia	W 3-0		* vs. Pfeiffer	W 3-0	& NCA	A South Regional (Mian	ni, Fla.)
10/2	at Lander	W 3-1	0/10	\$ Tampa	L 3-0	8/25	* vs. NC Central	W 3-0		2	
10/3	at USC Spartanburg	L 3-0	9/10 9/15	\$ Florida Southern at North Alabama	W 3-1 L 3-0	9/4	* vs. Converse Georgia Southwestern	W 3-0 W 3-0	200)4 (29-8 , 12-2 F	BC)
10/7 10/9	at North Florida = vs. King College	L 3-0 L 3-0	9/16	vs. Lincoln Memorial	W 3-1	9/6	% vs. East Stroudsburg	W 3-0	8/27	! vs. Saginaw Valley St.	. W 3-0
10/10	= vs. Newberry	W 3-1	9/22	at Augusta State	W 3-1		% vs. New York Tech	W 3-0		! vs. Arkansas Tech	W 3-0
	= at Wingate	L 3-0	9/23 9/27	at USC Aiken	W 3-0 L 3-1	9/7	% vs. Bentley	W 3-0	8/28	! vs. Missouri-St. Louis	
10/13	= vs. Bluefield Augusta State	L 3-0 L 3-2	9/27	at North Florida USC Spartanburg	W 3-0	9/13	% at Bryant \$ Tusculum	W 3-2 W 3-0	8/30	! at Quincy at Flagler	W 3-0 W 3-0
10/13	at USC Aiken	L 3-2 L 3-0	9/30	Lander	W 3-0	5/15	\$ Florida Southern	W 3-1	9/5	# vs. Queens (NY)	W 3-1
10/18	Francis Marion	L 3-0	10/2	Florida Tech	W 3-0	9/14	\$ Catawba	W 3-1	0.15	# vs. New York Tech	W 3-2
10/23	# vs. Fayetteville State		10/6 10/7	at Francis Marion at UNC Pembroke	W 3-0 W 3-0	9/20	\$ Lewis	L 3-0 W 3-0	9/6	# vs. Bentley # vs. LIU-C.W. Post	W 3-0 W 3-0
10/24	# vs. Catawba # vs. Gardner-Webb	L 3-2 L 3-0	10/12	at Tampa	W 3-2	9/20	@ vs. West Georgia @ vs. Harding	W 3-0	9/10	\$ Saint Leo	W 3-0
10/25	Lander	W 3-0	10/13	^ at Florida Southern	L 3-0	9/21	@ vs. Incarnate Word	L 3-1		\$ Florida Southern	L 3-1
10/28	SCAD	L 3-0	10/14	^ vs. Rollins	W 3-0	0/25	@ at St. Edward's	L 3-0	9/11	\$ Florida Gulf Coast	W 3-1
11/3	USC Aiken	L 3-1	10/20	^ vs. AU Rio Piedras USC Aiken	L 3-1 W 3-0	9/25 9/27	at USC Aiken USC Spartanburg	W 3-0 W 3-0	9/18	\$ Barry vs. Converse	L 3-1 W 3-0
11/6 11/8	USC Spartanburg UNC Pembroke	L 3-1 W 3-0	10/21	Augusta State	W 3-0	9/28	Lander	W 3-1	5/10	at Coker	W 3-0
11/10	at Newberry	W 3-1	10/25	North Florida	W 3-2	10/2	North Florida	L 3-0	9/29	North Florida	L 3-1
11/12	!! vs. USC Spartanburg	L 3-0	10/27 10/28	at Lander at USC Spartanburg	W 3-0 L 3-2	10/4	at Francis Marion	W 3-0	10/1 10/2	at Augusta State at USC Aiken	W 3-1 W 3-1
% - Ge * - Roll	orgia Challenge (Valdosta ins Invitational (Winter Pa	a, Ga.) rk FL)	10/28	UNC Pembroke	W 3-0	10/5 10/10	at UNC Pembroke at Tampa	W 3-0 L 3-0	10/2 10/5	at USC Alken at UNC Pembroke	W 3-1 W 3-1
- Kale	igh Klassic (Savannah, G	a.)	11/4	Francis Marion	W 3-1	10/12	^ vs. Nova Southeastern		10/8	USC Upstate	W 3-0
= - Win	gate Invitational (Wingate	. N.C.)	11/6	at Barry	L 3-0	10/17	^ at Florida Southern	L 3-0	10/9	Lander	W 3-0
# - USC !! - PBC	Aiken Halloween Invita C Tournament (Florence,	S.C.)	11/10	! at UNC Pembroke ! vs. USC Aiken	W 3-0 W 3-0	10/16 10/19	at Augusta State Tampa	W 3-1 L 3-1	10/15 10/16	at Saint Leo at Tampa	W 3-1 L 3-1
	(11/11	vs. OSC Alken vs. North Florida	L 3-1	10/19	Tampa Barry	L 3-1 L 3-0	10/18	at Eckerd	U 3-1 W 3-0
199	99 (36-5, 11-3 P	BC	11/16	& vs. USC Spartanburg	g W 3-1	10/25	at Lander	W 3-0	10/22	UNC Pembroke	W 3-0
8/27	* vs. Seton Hill	W 3-0	11/17 * Maga	& vs. North Florida	L 3-0	10/26	at USC Spartanburg	W 3-1	10/23	Francis Marion	W 3-1
0.100	* vs. Mercyhurst	W 3-0	% Gra	a State (Colo.) Invitation nd Valley St. (Mich.) Inv	ritational	11/1 11/2	UNC Pembroke Francis Marion	W 3-0 W 3-0	10/24 10/27	at Florida Southern at North Florida	L 3-0 L 3-2
8/28	 * vs. Shippensburg * at California (Pa.) 	W 3-0 W 3-1	S Arms	strong Pirate Classic		11/2	at North Florida	L 3-1	10/27	USC Aiken	W 3-0
9/3	\$ Fayetteville State	W 3-1 W 3-0	^ Fla. S	Southern Invitational (La Tournament (Pembroke,	NC)	11/8	USC Aiken	W 3-0	10/30	Augusta State	W 3-0
	\$ Wingate	W 3-0		AA South Regional (Tam		11/9	Augusta State	W 3-0	11/2	at Francis Marion	W 3-2
9/4	\$ Savannah State	W 3-0			1 . ,	11/15	! vs. Augusta State ! vs. USC Spartanburg	W 3-1 W 3-1	11/5 11/6	at Lander at USC Upstate	W 3-0 W 3-2
9/10	\$ Presbyterian % vs. Mars Hill	W 3-0 W 3-0	20	01 (29-10 , 11-3)	PBC /	11/16	! vs. North Florida	W 3-0	11/12	@ UNC Pembroke	W 3-0
5/10	% vs. Saint Leo	W 3-0	8/24	* vs. Fort Valley State	W 3-0	11/22	& vs. Florida Southern	L 3-0		@ Francis Marion	W 3-0
9/11	% vs. Lenoir-Rhyne	W 3-0	8/25	* vs. Valdosta Štate	W 3-1		wba Invitational (Salisbur ant Invitational (Bryant, R		11/13	@ North Florida \$ vs. Florida Southern	L 3-1 L 3-0
0/17	% vs. Carson-Newman	W 3-0	8/25	* at West Georgia * vs. Converse	L 3-1 W 3-0	\$ Arms	strong Invitational)	11/18 ! Quinc	\$ vs. Florida Southern y Invitational (Quincy, II	11.)
9/17	^ vs. West Alabama ^ vs. Montevallo	W 3-1 W 3-0	8/29	Georgia Southwestern	W 3-0	@ St. I	Southern Invitational (Law) Southern Invitational (Law)	Texas)	# C.W.	Post Invitational (Brookvi	llé, NY)
9/18	^ vs. Florida Tech	W 3-2	8/31	% at Texas Woman's	W 3-2	PBC	Southern Invitational (Lak Tournament (Jacksonville	(Eland)	% Arm	strong Invitational Tournament	
	^ vs. West Georgia	W 3-1	9/1	% vs. Central Oklahon			A South Regional (Tamp			A South Regional (Miam	ni, Fla.)
9/24	at USC Aiken	W 3-0	9/1	% vs. SE Okla. State	W 3-0		U , 1	, in the second s			,,



ARMSTRONG HAD EIGHT STRAIGHT 20-WIN SEASONS FROM 1999-2006

ALL-TIME RESULTS



2	005 (22-12, 11-1 PBC)	2007 (16-20, 5-5 PBC)	2009 (27-10, 11-3 PBC)	2011 (36-3, 13-1 PBC)
8/26	@ vs. Western State W 3-0	8/24 @ at Christian Brothers L 3-2	8/28 @ vs. Erskine W 3-1	9/2 @ Lincoln Memorial W 3-0
8/27	@ vs. HardingW 3-0@ vs. AshlandL 3-1	@ vs. Harding L 3-0 8/25 @ vs. Belhaven W 3-0	 @ vs. S. Wesleyan W 3-0 8/29 @ vs. West Alabama W 3-2 	9/3 @ Limestone W 3-2 W 3-0
8/30	@ at St. Mary's (Tex.) L 3-2 Flagler W 3-0	@ vs. Ouachita Baptist W 3-08/29 at Alaska - Fairbanks L 3-2	 @ vs. North Greenville W 3-0 9/4 % vs. Florida Tech L 3-1 	9/9 ^(a) Catawba W 3-1 ^(b) vs. Newberry W 3-2 ^(c) vs. Florida Teach W 2-0
9/1 9/2	# vs. Winona State L 3-2 # vs. Saginaw Valley St. W 3-1	8/31 at Alaska - Anchorage L 3-2 9/1 at Alaska - Anchorage L 3-2	9/5 % vs. St. Andrews W 3-0 % vs. Catawba W 3-2	% vs. Florida Tech W 3-0 9/10 % vs. Anderson (SC) W 3-0
9/3	# vs. WiscParkside W 3-0 # at Lewis W 3-0	9/7 % Coker W 3-1 % Catawba L 3-0	9/11 # Wingate L 3-0 9/12 # Barry L 3-2	% vs. Lynn W 3-1 9/13 at Queens (NC) W 3-1
9/9	% Catawba L 3-2 % Florida Southern L 0-3	9/8 % Florida Tech L 3-0 % Northwood (Mich.) L 3-0	# Lynn W 3-1 9/18 at Lander W 3-1	9/16 # North Alabama W 3-1 9/17 # Valdosta State W 3-0 # Rollins W 3-0
9/10	% Lenoir-Rhyne W 3-0 % P.RRio Piedras W 3-2	9/11 West Georgia L 3-1 9/14 # vs. Arkansas Tech L 3-1	9/19at USC AikenL 3-19/25MontevalloW 3-2	9/23 at Montevallo W 3-1
9/13 9/17	at Valdosta State L 3-0 Tampa L 3-0	# vs. West Florida L 3-0 9/15 # vs. Valdosta State W 3-2	9/26 Augusta State W 3-0 West Georgia W 3-0	9/24at Augusta StateW 3-09/30UNC PembrokeW 3-010/1Francis MarionW 3-1
9/18 9/23	West Georgia W 3-0 Francis Marion W 3-2	# at AlaHuntsville L 3-2 9/19 Augusta State L 3-0	9/30 Flagler L 3-1 10/2 at Francis Marion W 3-1	$\begin{array}{ccc} 10/1 & \text{Flatters Warrow} \\ 10/5 & \text{Flagler} & \text{W 3-1} \\ 10/7 & \text{at Lander} & \text{W 3-0} \end{array}$
9/24	UNC Pembroke W 3-0	9/21 Lander W 3-1 9/22 ^ vs. Barton W 3-0	10/3 at UNC Pembroke W 3-0 10/9 at Emory L 3-2	10/8 at USC Aiken W 3-2 vs. Bentley W 3-0
9/30 10/1	Augusta State W 3-0	^ vs. North Greenville W 3-0	10/10 at North Alabama L 3-2 vs. Alabama-Huntsville W 3-0	10/10 at Florida Southern W 3-1 10/15 Tusculum W 3-0
10/7 10/8	at Lander W 3-1 at USC Upstate W 3-2	9/23 ^ at Anderson L 3-2 9/28 at Francis Marion W 3-2	10/13at Augusta StateW 3-010/16at MontevalloW 3-2	10/18 at Francis Marion W 3-0 10/19 at UNC Pembroke W 3-0
10/14 10/15	at Barry L 3-0 vs. Florida Tech W 3-0	9/29 at UNC Pembroke W 3-0 10/6 USC Aiken L 3-0	10/23 ! Pfeiffer W 3-0 10/24 ! St. Andrews W 3-0	10/21 ! vs. Erskine W 3-0 ! vs. Lees-McRae W 3-1
10/17 10/21	at Tampa L 3-1 at Francis Marion L 3-2	10/10 Flagler W 3-2 10/12 & vs. Fort Valley State W 3-0	! King (Tenn.) W 3-0 10/27 at West Georgia W 3-0	10/22 ! vs. Coastal Georgia W 3-1 ! vs. St. Andrews W 3-0
10/22 10/25	at UNC Pembroke W 3-0 at Florida Southern L 3-1	& vs. Clark Atlanta W 3-0 10/13 & vs. West Alabama L 3-0	10/30 Lander W 3-0 10/31 USC Aiken W 3-1	10/25at Valdosta StateW 3-210/28MontevalloW 3-0
10/28 10/29	at Augusta State W 3-0 at USC Aiken W 3-2	& at Montevallo W 3-2 10/17 Francis Marion L 3-2	11/4at FlaglerL 3-111/6Francis MarionW 3-0	10/29Augusta StateW 3-011/2at FlaglerL 3-1
11/4 11/5	USC Upstate W 3-1 Lander W 3-0	10/19UNC PembrokeW 3-010/27at Augusta StateW 3-2	11/7 UNC Pembroke W 3-0 11/13 ^ vs. Francis Marion W 3-0	11/4 Lander W 3-1 11/5 USC Aiken W 3-1
11/11 11/12		vs. St. Andrews W 3-0 11/2 at Lander L 3-0	11/14 ^ vs. Lander W 3-0 11/15 ^ vs. Flagler L 3-0	11/11 ^ vs. Lander W 3-0 11/12 ^ at Augusta State W 3-0 11/12 ^ at Augusta State W 3-0
@ St.] # Lewi	Mary's Invitational (San Antonio) s Flyer Festival (Romeoville, Ill.)	11/3 at USC Aiken L 3-1 11/10 \$ vs. Augusta State L 3-2	11/20 \$ vs. Lincoln Memorial W 3-0 11/21 \$ vs. Flagler L 3-1	11/13 ^ vs. Flagler L 3-1 11/18 \$ vs. Tusculum W 3-0
% Arm	strong Invitational Tournament (Augusta, Ga.)	 @ Christian Bros. Invitational (Memphis) % Armstrong Invitational 	 @ Anderson (S.C.) Invitational % USC Aiken Invitational 	11/19 \$ vs. Flagler L 3-0 @ Armstrong Volleyball Classic
20	06 (20-15 , 10-2 PBC)	# UAH Invitational (Huntsville, Ala.) ^ Anderson Crossover (Anderson, S.C.)	# Armstrong Invitational ! PBC/Conference Carolinas Crossover	% USC Aiken Invitational # South/Southeast Region Challenge ! Lander Bearcat Invitational
8/24	@ vs. Fort Lewis L 3-1	& Montevallo Coca-Cola Classic (Montevallo, Ala.) \$ PBC Tournament (Greenwood, S.C.)	^ PBC Tournament (Aiken, S.C.) \$ NCAA Southeast Regional (Wingate, N.C.)	^ PBC Tournament (Augusta, Ga.) \$ NCAA Southeast Regional (Wingate, N.C.)
	@ vs. Georgian Court W 3-0			
8/25	@ at ColoColo Springs W 3-1	2008 (28-7, 8-2 PBC)	2010 (22-14, 8-6 PBC)	
8/26	@ at ColoColo Springs W 3-1 @ vs. Mont. St. Billings W 3-1 @ vs. SE Oklahoma L 3-1	8/29 @ vs. Newberry W 3-0	2010 (22-14, 8-6 PBC) 9/3 @ vs. Lenoir-Rhyne L3-1	2012 (33-6, 13-1 PBC)
8/26 8/28 8/29	 @ at ColoColo Springs W 3-1 @ vs. Mont. St. Billings W 3-1 @ vs. SE Oklahoma L 3-1 at CS Monterey Bay W 3-0 at CS Dominguez Hills L 3-2 	8/29 @ vs. Newberry W 3-0 @ vs. North Greenville W 3-0 8/30 @ at Anderson (S.C.) W 3-1	9/3 @ vs. Lenoir-Rhyne L 3-1 @ vs. Shippensburg W 3-1 9/4 @ vs. Pfeiffer W 3-0	2012 (33-6, 13-1 PBC) 8/31 @ Lenoir-Rhyne W 3-2 9/1 @ Tusculum W 3-1 @ Catawba W 3-0
8/26 8/28 8/29 9/1	 @ at ColoColo Springs W 3-1 @ vs. Mont. St. Billings W 3-1 @ vs. SE Oklahoma L 3-1 at CS Monterey Bay W 3-0 at CS Dominguez Hills L 3-2 # vs. West. Washington L 3-1 # at Grand Canyon L 3-0 	8/29 @ vs. Newberry W 3-0 @ vs. North Greenville W 3-0 8/30 @ at Anderson (S.C.) W 3-1 @ vs. Benedict W 3-0 9/5 % vs. Bridgeport W 3-1	9/3@ vs. Lenoir-RhyneL 3-1@ vs. ShippensburgW 3-19/4@ vs. PfeifferW 3-0@ at CatawbaW 3-09/7at Savannah StateW 3-0	2012 (33-6, 13-1 PBC) 8/31 @ Lenoir-Rhyne W 3-2 9/1 @ Tusculum W 3-1 @ Catawba W 3-0 9/7 % vs. Lincoln Memorial W 3-1 % vs. King (Tenn.) W 3-0
8/26 8/28 8/29 9/1 9/2	 @ at ColoColo Springs W 3-1 @ vs. Mont. St. Billings W 3-1 @ vs. SE Oklahoma L 3-1 at CS Monterey Bay W 3-0 at CS Dominguez Hills L 3-2 # vs. West. Washington L 3-1 # at Grand Canyon L 3-0 # vs. ColoColo Springs L 3-2 # vs. NW Nazarene L 3-2 	8/29 @ vs. Newberry W 3-0 @ vs. North Greenville W 3-0 8/30 @ at Anderson (S.C.) W 3-1 @ vs. Benedict W 3-0 9/5 % vs. Bridgeport W 3-1 % at Bentley W 3-0 9/6 % vs. Georgian Court W 3-0	9/3@ vs. Lenoir-RhyneL 3-1@ vs. ShippensburgW 3-19/4@ vs. PfeifferW 3-0@ at CatawbaW 3-09/7at Savannah StateW 3-09/10# RollinsL 3-0# Alabama-HuntsvilleW 3-0	2012 (33-6, 13-1 PBC) 8/31 @ Lenoir-Rhyne W 3-2 9/1 @ Tusculum W 3-1 @ Catawba W 3-0 9/7 % vs. Lincoln Memorial W 3-1 % vs. King (Tenn.) W 3-0 9/8 % at Carson-Newman W 3-2 % vs. Lees-McRae W 3-0
8/26 8/28 8/29 9/1 9/2 9/8	 @ at ColoColo Springs W 3-1 @ vs. Mont. St. Billings W 3-1 @ vs. SE Oklahoma L 3-1 at CS Monterey Bay W 3-0 at CS Dominguez Hills L 3-2 # vs. West. Washington L 3-1 # at Grand Canyon L 3-0 # vs. ColoColo Springs L 3-2 # vs. NW Nazarene L 3-2 % Presbyterian W 3-0 % Florida Southern L 3-0 	8/29 @ vs. Newberry W 3-0 @ vs. North Greenville W 3-0 8/30 @ at Anderson (S.C.) W 3-1 @ vs. Benedict W 3-0 9/5 % vs. Bridgeport W 3-1 % at Bentley W 3-0 9/6 % vs. Georgian Court W 3-0 % vs. Georgian Court W 3-0 % vs. New Haven L 3-1 9/12 # Saint Leo L 3-2	9/3@ vs. Lenoir-RhyneL 3-1@ vs. ShippensburgW 3-19/4@ vs. PfeifferW 3-0@ at CatawbaW 3-09/7at Savannah StateW 3-09/10# RollinsL 3-0# Alabama-HuntsvilleW 3-09/11# West GeorgiaW 3-0# Florida SouthernL 3-1	2012 (33-6, 13-1 PBC) 8/31 @ Lenoir-Rhyne W 3-2 9/1 @ Tusculum W 3-1 (@ Catawba W 3-0 9/7 % vs. Lincoln Memorial W 3-0 9/7 % vs. King (Tenn.) W 3-0 9/8 % at Carson-Newman W 3-2 % vs. Lees-McRae W 3-0 9/14 # Rollins L 3-2 9/15 # Eckerd W 3-1
8/26 8/28 8/29 9/1 9/2 9/8 9/9	 @ at ColoColo Springs W 3-1 @ vs. Mont. St. Billings W 3-1 @ vs. SE Oklahoma L 3-1 at CS Monterey Bay W 3-0 at CS Dominguez Hills L 3-2 # vs. West. Washington L 3-1 # at Grand Canyon L 3-0 # vs. ColoColo Springs L 3-2 # vs. NW Nazarene L 3-2 % Presbyterian W 3-0 % Lenoir-Rhyne W 3-1 % Tampa L 3-0 	8/29 @ vs. Newberry W 3-0 @ vs. North Greenville W 3-0 8/30 @ at Anderson (S.C.) W 3-1 @ vs. Benedict W 3-0 9/5 % vs. Bridgeport W 3-1 % at Bentley W 3-0 9/6 % vs. Georgian Court W 3-0 % vs. New Haven L 3-1 9/12 # Saint Leo L 3-2 # Rollins L 3-0 9/13 # Carson-Newman L 3-1	9/3@ vs. Lenoir-RhyneL 3-1@ vs. ShippensburgW 3-19/4@ vs. PfeifferW 3-0@ at CatawbaW 3-09/7at Savannah StateW 3-09/10# RollinsL 3-0# Alabama-HuntsvilleW 3-09/11# West GeorgiaW 3-09/14at Valdosta StateL 3-19/14at Valdosta StateL 3-29/17LanderW 3-0	2012 (33-6, 13-1 PBC) 8/31 @ Lenoir-Rhyne W 3-2 9/1 @ Tusculum W 3-1 (a) Catawba W 3-0 9/7 % vs. Lincoln Memorial W 3-1 % vs. King (Tenn.) W 3-0 9/8 % at Carson-Newman W 3-2 % vs. Lees-McRae W 3-0 9/14 # Rollins L 3-2 9/15 # Eckerd W 3-1 # Florida Southern L 3-2 9/16 P.RRio Piedras L 3-2 9/21 at Johnson C. Smith W 3-0
8/26 8/28 8/29 9/1 9/2 9/8 9/9 9/15 9/16	 @ at ColoColo Springs W 3-1 @ vs. Mont. St. Billings W 3-1 @ vs. SE Oklahoma L 3-1 at CS Monterey Bay W 3-0 at CS Dominguez Hills L 3-2 # vs. West. Washington L 3-1 # at Grand Canyon L 3-0 # vs. ColoColo Springs L 3-2 # vs. NW Nazarene L 3-2 % Presbyterian W 3-0 % Florida Southern L 3-0 % Lenoir-Rhyne W 3-1 % Tampa L 3-0 at Augusta State W 3-0 at USC Aiken L 3-0 	8/29 @ vs. Newberry W 3-0 @ vs. North Greenville W 3-0 8/30 @ at Anderson (S.C.) W 3-1 @ vs. Benedict W 3-0 9/5 % vs. Bridgeport W 3-1 % at Bentley W 3-0 9/6 % vs. Georgian Court W 3-0 % vs. New Haven L 3-1 9/12 # Saint Leo L 3-2 # Rollins L 3-0 9/13 # Carson-Newman L 3-1 9/16 at Clark Atlanta W 3-0	$\begin{array}{cccccccccccccccccccccccccccccccccccc$	2012 (33-6, 13-1 PBC) 8/31 @ Lenoir-Rhyne W 3-2 9/1 @ Tusculum W 3-1 @ Catawba W 3-1 @ York S. Lincoln Memorial W 3-0 9/7 % vs. Lincoln Memorial W 3-1 % vs. King (Tenn.) W 3-0 9/8 % at Carson-Newman W 3-2 % vs. Lees-McRae W 3-0 9/14 # Rollins L 3-2 9/15 # Eckerd W 3-1 # Florida Southern L 3-2 9/16 PRRio Piedras L 3-2 9/17 # Johnson C. Smith W 3-0 vs. Fayetteville State W 3-1 vs. Fayetteville State W 3-1
8/26 8/28 8/29 9/1 9/2 9/8 9/9 9/9 9/15 9/16 9/22 9/23	(a) at ColoColo Springs W 3-1(a) vs. Mont. St. Billings W 3-1(a) vs. SE Oklahoma L 3-1at CS Monterey Bay W 3-0at CS Dominguez Hills L 3-2# vs. West. Washington L 3-1# at Grand Canyon L 3-0# vs. ColoColo Springs L 3-2# vs. NW Nazarene L 3-2% Presbyterian W 3-0% Florida Southern L 3-0% Florida Southern L 3-0% Tampa L 3-0at Augusta State W 3-0at Augusta State W 3-0uSC Upstate W 3-0USC Upstate W 3-1W 3-1	8/29 @ vs. Newberry W 3-0 @ vs. North Greenville W 3-0 8/30 @ at Anderson (S.C.) W 3-1 @ vs. Benedict W 3-0 9/5 % vs. Bridgeport W 3-1 % at Bentley W 3-0 9/6 % vs. Georgian Court W 3-0 9/6 % vs. Georgian Court W 3-0 9/12 # Saint Leo L 3-1 # Rollins L 3-0 9/13 # Carson-Newman L 3-1 # Mount Olive W 3-1 9/16 at Clark Atlanta W 3-0 9/20 Fort Valley State W 3-1 9/23 at West Georgia W 3-2	9/3@ vs. Lenoir-RhyneL 3-1@ vs. ShippensburgW 3-19/4@ vs. PfeifferW 3-0@ at CatawbaW 3-09/7at Savannah StateW 3-09/10# RollinsL 3-0# Alabama-HuntsvilleW 3-09/11# West GeorgiaW 3-09/11# West GeorgiaW 3-09/11# West GeorgiaW 3-09/11# StateL 3-19/14at Valdosta StateL 3-29/17LanderW 3-09/18USC AikenL 3-19/24at MontevalloL 3-09/25at Augusta StateL 3-29/29at FlaglerL 3-0	2012 (33-6, 13-1 PBC) 8/31 @ Lenoir-Rhyne W 3-2 9/1 @ Tusculum W 3-1 (@ Catawba W 3-0 9/7 % vs. Lincoln Memorial W 3-1 % vs. King (Tenn.) W 3-0 9/8 % at Carson-Newman W 3-2 % vs. Lees-McRae W 3-0 9/14 # Rollins L 3-2 9/15 # Eckerd W 3-1 # Florida Southern L 3-2 9/16 P.RRio Piedras L 3-2 9/11 # Johnson C. Smith W 3-0 ! vs. Fayetteville State W 3-1 ! vs. St. Augustine's W 3-0 ! vs. St. Augustine's W 3-0 ! vs. 4 Catawba W 3-2
8/26 8/28 8/29 9/1 9/2 9/8 9/9 9/15 9/16 9/22 9/23 9/23 9/29	(a) at ColoColo Springs W 3-1(a) vs. Mont. St. Billings W 3-1(a) vs. SE Oklahoma L 3-1at CS Monterey Bay W 3-0at CS Monterey Bay W 3-0at CS Dominguez Hills L 3-2# vs. West. Washington L 3-1# at Grand Canyon L 3-0# vs. ColoColo Springs L 3-2# vs. NW Nazarene L 3-2% Vs. NW Nazarene L 3-2% Picroida Southern L 3-0% Elorida Southern L 3-0% Lenoir-Rhyne W 3-1% Tampa L 3-0at USC Aiken L 3-0USC Upstate W 3-0at Florida Southern L 3-1at UNC Pembroke W 3-0	8/29 @ vs. Newberry W 3-0 @ vs. North Greenville W 3-0 8/30 @ at Anderson (S.C.) W 3-1 @ vs. Benedict W 3-0 9/5 % vs. Bridgeport W 3-1 % at Bentley W 3-0 9/6 % vs. Georgian Court W 3-0 % vs. Seedigan Court W 3-0 % vs. New Haven L 3-1 9/12 # Saint Leo L 3-2 # Rollins L 3-0 9/13 # Carson-Newman L 3-1 9/16 Fort Valley State W 3-1 9/16 at Clark Atlanta W 3-0 9/20 Fort Valley State W 3-1 9/23 at West Georgia W 3-2 9/27 at USC Aiken L 3-2 10/1 Augusta State W 3-0	9/3 @ vs. Lenoir-Rhyne L 3-1 @ vs. Shippensburg W 3-1 9/4 @ vs. Pfeiffer W 3-0 @ at Catawba W 3-0 9/7 at Savannah State W 3-0 9/10 # Rollins L 3-0 # Alabama-Huntsville W 3-0 9/11 # West Georgia W 3-0 9/11 # West Georgia W 3-0 9/14 at Valdosta State L 3-1 9/14 at Valdosta State L 3-2 9/17 Lander W 3-0 9/18 USC Aiken L 3-1 9/25 at Augusta State L 3-2 9/29 at Flagler L 3-0 9/29 at Flagler L 3-0 10/1 Francis Marion W 3-0 10/2 UNC Pembroke L 3-2	2012 (33-6, 13-1 PBC) 8/31 @ Lenoir-Rhyne W 3-2 9/1 @ Tusculum W 3-1 @ Catawba W 3-1 @ Visculum W 3-1 @ Visculum W 3-1 % vs. Lincoln Memorial W 3-0 9/7 % vs. King (Tenn.) W 3-0 % vs. King (Tenn.) W 3-0 % vs. Lees-McRae W 3-0 % vs. Lees-McRae W 3-2 % vs. Lees-McRae W 3-1 # Florida Southern L 3-2 9/14 # Rollins L 3-2 9/15 # Eckerd W 3-1 # Florida Southern L 3-2 9/16 P.RRio Piedras L 3-2 9/21 ! at Johnson C. Smith W 3-0 ! vs. Fayetteville State W 3-1 ! vs. St. Augustine's W 3-0 ! vs. St. Augustine's <td< td=""></td<>
8/26 8/28 8/29 9/1 9/2 9/8 9/9 9/15 9/16 9/22 9/22 9/24	@ at ColoColo Springs W 3-1 @ vs. Mont. St. Billings W 3-1 @ vs. SE Oklahoma L 3-1 at CS Monterey Bay W 3-0 at Grand Canyon L 3-1 # at Grand Canyon L 3-0 # vs. ColoColo Springs L 3-2 # vs. NW Nazarene L 3-2 % Presbyterian W 3-0 % Florida Southern L 3-0 % Lenoir-Rhyne W 3-1 at USC Aiken L 3-0 at USC Aiken L 3-0 Lander W 3-1 at Florida Southern L 3-1	8/29 @ vs. Newberry W 3-0 @ vs. North Greenville W 3-0 8/30 @ at Anderson (S.C.) W 3-1 @ vs. Benedict W 3-0 9/5 % vs. Beidgeport W 3-1 % at Bentley W 3-0 9/6 % vs. Georgian Court W 3-0 % vs. New Haven L 3-1 # Rollins L 3-0 9/13 # Carson-Newman L 3-1 # Mount Olive W 3-1 9/20 Fort Valley State W 3-1 9/23 at West Georgia W 3-2 9/27 at USC Aiken L 3-2 10/1 Augusta State W 3-0 10/3 !vs. Fayetteville State W 3-0 10/7 at Lander W 3-1	$\begin{array}{cccccccccccccccccccccccccccccccccccc$	2012 (33-6, 13-1 PBC) 8/31 @ Lenoir-Rhyne W 3-2 9/1 @ Tusculum W 3-1 @ Catawba W 3-0 9/7 % vs. Lincoln Memorial W 3-1 % vs. King (Tenn.) W 3-0 9/7 % vs. Lees-McRae W 3-0 9/8 % at Carson-Newman W 3-2 % vs. Lees-McRae W 3-0 9/14 # Rollins L 3-2 9/15 # Eckerd W 3-1 # Florida Southern L 3-2 9/16 P.RRio Piedras L 3-2 9/17 at Johnson C. Smith W 3-0 9/22 at Catawba W 3-2 9/23 Montevallo W 3-0 9/24 Montevallo W 3-1 Lynn W 3-1 Lynn Lynn W 3-1 Lynn W 3-1 <
8/26 8/28 8/29 9/1 9/2 9/8 9/9 9/15 9/16 9/22 9/23 9/24 9/24 9/29 9/30	(a) at ColoColo Springs W 3-1(a) vs. Mont. St. Billings W 3-1(a) vs. SE Oklahoma(a) ta CS Monterey Bay(a) ta CS Monterey Bay(b) ta CS Monterey Bay(b) ta CS Monterey Bay(c) ta CS Mont		$\begin{array}{cccccccccccccccccccccccccccccccccccc$	2012 (33-6, 13-1 PBC) 8/31 @ Lenoir-Rhyne W 3-2 9/1 @ Tusculum W 3-1 @ Catawba W 3-0 9/7 % vs. Lincoln Memorial W 3-1 % vs. Lincoln Memorial W 3-1 % vs. Lees-McRae W 3-0 9/8 % at Carson-Newman W 3-2 % vs. Lees-McRae W 3-1 # Florida Southern L 3-2 9/14 # Rollins L 3-2 9/15 # Eckerd W 3-1 # Florida Southern L 3-2 9/16 P.RRio Piedras L 3-2 9/16 P.RRio Piedras L 3-2 9/16 P.RRio Piedras L 3-2 9/21 at Johnson C. Smith W 3-0 ! vs. Fayetteville State W 3-1 ! vs. St. Augustine's W 3-2 9/28 Montevallo W 3-0 9/29 Augusta State W 3-1 Lynn W 3-1 Jondo 10/5 at UNC Pembroke W 3-0 1
8/26 8/28 8/29 9/1 9/2 9/8 9/9 9/15 9/16 9/22 9/23 9/24 9/24 9/29 9/30 10/6 10/7 10/14	(a) at ColoColo Springs W 3-1(a) vs. Mont. St. Billings W 3-1(a) vs. SE Oklahoma L 3-1at CS Monterey Bay W 3-0at CS Monterey Bay W 3-0at CS Monterey Bay W 3-0at CS Dominguez Hills L 3-2# vs. West. Washington L 3-1# at Grand Canyon L 3-0# vs. ColoColo Springs L 3-2# vs. NW Nazarene L 3-2% Vs. ColoColo Springs L 3-2# vs. NW Nazarene L 3-2% Presbyterian W 3-0% Florida Southern L 3-0% Florida Southern L 3-0% Lenoir-Rhyne W 3-1% Tampa L 3-0at USC Aiken L 3-0USC Upstate W 3-0Lander W 3-1at UNC Pembroke W 3-0at Florida Southern L 3-1at USC Upstate W 3-1at Lander W 3-1at Lander W 3-1at Lander W 3-1at Lander W 3-1at Flagler W 3-0at Flagler W 3-0at Florida Tech W 3-0		$\begin{array}{cccccccccccccccccccccccccccccccccccc$	2012 (33-6, 13-1 PBC) 8/31 @ Lenoir-Rhyne W 3-2 9/1 @ Tusculum W 3-1 @ Catawba W 3-0 9/7 % vs. Lincoln Memorial W 3-1 % vs. King (Tenn.) W 3-0 9/7 % vs. Lees-McRae W 3-0 9/8 % at Carson-Newman W 3-2 % vs. Lees-McRae W 3-0 9/14 # Rollins L 3-2 9/15 # Eckerd W 3-1 # Florida Southern L 3-2 9/16 P.RRio Piedras L 3-2 9/16 P.RRio Piedras W 3-0 ! vs. Fayetteville State W 3-1 ! vs. St. Augustine's W 3-0 ! vs. St. Augustine's W 3-0 9/28 Montevallo W 3-0 9/29 Augusta State W 3-1 Lynn W 3-1 UNC Pembroke W 3-0 10/6 at Francis Marion W 3-0 10/6 at Flagler 10/13 USC Aiken W 3-0 10/13
8/26 8/28 8/29 9/1 9/2 9/8 9/9 9/15 9/16 9/22 9/24 9/29 9/30 10/6 10/7 10/14 10/15 10/20	(a) at ColoColo Springs W 3-1(a) vs. Mont. St. Billings W 3-1(a) vs. SE Oklahoma L 3-1at CS Monterey Bay W 3-0at CS Monterey Bay W 3-0at CS Monterey Bay W 3-0at CS Dominguez Hills L 3-2# vs. West. Washington L 3-1# at Grand Canyon L 3-0# vs. ColoColo Springs L 3-2# vs. NW Nazarene L 3-2% Presbyterian W 3-0% Florida Southern L 3-0% Lenoir-Rhyne W 3-1% Tampa L 3-0at Augusta State W 3-0at Augusta State W 3-0at OLSC Aiken L 3-0USC Upstate W 3-1at Florida Southern L 3-1at UNC Pembroke W 3-0at Francis Marion W 3-2at Lander W 3-1at Flagler W 3-0at Flagler W 3-0at Florida Tech W 3-0at Tampa L 3-0USC Aiken W 3-1at SOL Upstate W 3-1at Jagler W 3-0at Flagler W 3-0at Florida Tech W 3-0at Tampa L 3-0USC Aiken W 3-1		$\begin{array}{cccccccccccccccccccccccccccccccccccc$	2012 (33-6, 13-1 PBC) 8/31 @ Lenoir-Rhyne W 3-2 9/1 @ Tusculum W 3-1 @ Catawba W 3-0 9/7 % vs. Lincoln Memorial W 3-0 9/7 % vs. Lincoln Memorial W 3-1 % vs. King (Tenn.) W 3-0 9/8 % at Carson-Newman W 3-2 % vs. Lees-McRae W 3-0 9/14 Rollins L 3-2 9/15 # Eckerd W 3-1 # Florida Southern L 3-2 9/16 P.RRio Piedras L 3-2 9/17 ! at Johnson C. Smith W 3-0 ! vs. Fayetteville State W 3-1 ! vs. St. Augustine's W 3-2 9/28 Montevallo W 3-2 9/28 Montevallo W 3-2 9/29 Augusta State W 3-1 10/5 at Francis Marion W 3-0 10/6 at Francis Marion W 3-0 10/10 usC Aiken W 3-0 10/12 Lader
8/26 8/28 8/29 9/1 9/2 9/8 9/9 9/15 9/16 9/22 9/23 9/24 9/29 9/30 10/6 10/7 10/14 10/15 10/20 10/21	(a) at ColoColo Springs W 3-1(a) vs. Mont. St. Billings W 3-1(a) vs. SE Oklahoma(a) Tarrest SE Oklahoma(b) Tarrest SE Oklahoma(c) Tarr		$\begin{array}{cccccccccccccccccccccccccccccccccccc$	2012 (33-6, 13-1 PBC) $8/31$ @ Lenoir-Rhyne W 3-2 $9/1$ @ Tusculum W 3-1 $@$ Catawba W 3-0 $9/7$ % vs. Lincoln Memorial W 3-1 $\%$ vs. King (Tenn.) W 3-0 $9/7$ % vs. Lees-McRae W 3-0 $9/8$ % at Carson-Newman W 3-2 $\%$ vs. Lees-McRae W 3-0 $9/14$ Rollins L 3-2 $9/15$ Eckerd W 3-1 $\#$ Florida Southern L 3-2 $9/16$ P.RRio Piedras L 3-2 $9/16$ P.RRio Piedras L 3-2 $9/21$ 14 Johnson C. Smith W 3-0 $1 vs. St. Augustine's W 3-0 1 vs. St. Augusta State W 3-1 10/5 at UNC Pembroke W 3-0 9/28 Montevallo W 3-0 10/6 at Francis Marion W 3-0 10/6 at Francis Marion W 3-0 10/13 USC Aiken W 3-0 $
8/26 8/28 8/29 9/1 9/2 9/8 9/9 9/15 9/16 9/22 9/23 9/24 9/29 9/30 10/6 10/7 10/14 10/15 10/20 10/21 10/27 10/28	(a) at ColoColo Springs W 3-1(a) vs. Mont. St. Billings W 3-1(a) vs. SE Oklahoma L 3-1at CS Monterey Bay W 3-0at CS Monterey Bay W 3-0at CS Monterey Bay W 3-0at CS Dominguez Hills L 3-2# vs. West. Washington L 3-1# at Grand Canyon L 3-0# vs. ColoColo Springs L 3-2# vs. NW Nazarene L 3-2% Piorida Southern L 3-0% Florida Southern L 3-0% ColoColo Springs L 3-2# vs. NW Nazarene L 3-2% Presbyterian W 3-0at Augusta State W 3-0at Augusta State W 3-0at USC Aiken L 3-0USC Upstate W 3-0at Florida Southern L 3-1at UNC Pembroke W 3-0at Francis Marion W 3-2at Lander W 3-1at Flagler W 3-0at Flagler W 3-0at Tampa L 3-0USC Aiken W 3-1at Southern M 3-1at Southern M 3-1at Southern M 3-1at Southern M 3-1at NC Upstate W 3-1at Southern M 3-1at Couthern M 3-1at Couthern M 3-1at Couthern M 3-1at Couthern M 3-1at Southern M 3-1Barry M 3-1Barry M 3-1Barry M 3-1		$\begin{array}{cccccccccccccccccccccccccccccccccccc$	2012 (33-6, 13-1 PBC) $8/31$ @ Lenoir-Rhyne W 3-2 $9/1$ @ Tusculum W 3-1 0 Catawba W 3-0 $9/7$ % vs. Lincoln Memorial W 3-1 $\%$ vs. King (Tenn.) W 3-0 $9/7$ % vs. Lecs-McRae W 3-0 $9/8$ % at Carson-Newman W 3-2 $\%$ vs. Lees-McRae W 3-0 $9/14$ # Rollins L 3-2 $9/15$ # Eckerd W 3-1 $\#$ Florida Southern L 3-2 $9/16$ P.RRio Piedras L 3-2 $9/14$ # Rollins of C. Smith W 3-0 1 vs. Fayetteville State W 3-1 1 vs. Fayetteville State W 3-1 $9/22$ At Catwba W 3-2 $9/28$ Montevallo W 3-0 $9/29$ Augusta State W 3-1 $10/5$ at UNC Pembroke W 3-0 $10/10$ ta Flagler L 3-2 $10/10$ vs. Fayetteville State W 3-0
8/26 8/28 8/29 9/1 9/2 9/8 9/9 9/15 9/16 9/22 9/23 9/24 9/29 9/30 10/6 10/7 10/14 10/15 10/20 10/21 10/27 10/28 10/29 11/3	(a) at ColoColo Springs W 3-1(a) vs. Mont. St. Billings W 3-1(a) vs. SE Oklahoma L 3-1at CS Monterey Bay W 3-0at CS Monterey Bay W 3-0# vs. West. Washington L 3-1# at Grand Canyon L 3-0# vs. West. Washington L 3-0# vs. ColoColo Springs L 3-2# vs. NW Nazarene L 3-2% Presbyterian W 3-0% Florida Southern L 3-0% Lenoir-Rhyne W 3-1at USC Aiken L 3-0at Augusta State W 3-0at USC Upstate W 3-0Lander W 3-1at Florida Southern L 3-1at UNC Pembroke W 3-0at Flagler W 3-1at Elagler W 3-1at Flagter W 3-0at Flardia Tech W 3-0at Tampa L 3-0USC Aiken W 3-1Augusta State W 3-1Augusta State W 3-1Barry L 3-1W 3-0% at Francis Marion W 3-0		9/3 @ vs. Lenoir-Rhyne L 3-1 @ vs. Shippensburg W 3-1 9/4 @ vs. Pfeiffer W 3-0 @ at Catawba W 3-0 @ at Catawba W 3-0 9/7 at Savannah State W 3-0 9/10 # Rollins L 3-0 # Alabama-Huntsville W 3-0 9/11 # West Georgia W 3-0 9/14 at Valdosta State L 3-1 9/14 at Valdosta State L 3-2 9/17 Lander W 3-0 9/18 USC Aiken L 3-1 9/24 at Montevallo L 3-1 9/24 at Montevallo L 3-0 9/25 at Augusta State L 3-2 9/29 at Flagler L 3-0 10/1 Francis Marion W 3-0 10/2 UNC Pembroke L 3-2 10/5 at West Georgia L 3-2 10/5 at West Georgia L 3-2 10/5 Merrimack W 3-1 10/15 <td>2012 (33-6, 13-1 PBC) $8/31$ @ Lenoir-Rhyne W 3-2 $9/1$ @ Tusculum W 3-1 0 Catawba W 3-0 $9/7$ % vs. Lincoln Memorial W 3-1 $\%$ vs. King (Tenn.) W 3-0 $9/7$ % vs. Lincoln Memorial W 3-1 $\%$ vs. King (Tenn.) W 3-2 $9/8$ % at Carson-Newman W 3-2 $9/8$ % ost Lees-McRae W 3-0 $9/14$ Rollins L 3-2 $9/15$ Eckerd W 3-1 $\#$ Florida Southern L 3-2 $9/14$ # Rollins L 3-2 $9/12$ $4t$ at Johnson C. Smith W 3-0 1 vs. Fayetteville State W 3-1 $10'5$ at Catawba W 3-2 $9/28$ Montevallo W 3-0 $9/29$ Augusta State W 3-1 $10/5$ at UNC Pembroke W 3-0 $10/10$ ta Flagler L 3-2 $10/10$ (vs. Fayetteville State W 3</td>	2012 (33-6, 13-1 PBC) $8/31$ @ Lenoir-Rhyne W 3-2 $9/1$ @ Tusculum W 3-1 0 Catawba W 3-0 $9/7$ % vs. Lincoln Memorial W 3-1 $\%$ vs. King (Tenn.) W 3-0 $9/7$ % vs. Lincoln Memorial W 3-1 $\%$ vs. King (Tenn.) W 3-2 $9/8$ % at Carson-Newman W 3-2 $9/8$ % ost Lees-McRae W 3-0 $9/14$ Rollins L 3-2 $9/15$ Eckerd W 3-1 $\#$ Florida Southern L 3-2 $9/14$ # Rollins L 3-2 $9/12$ $4t$ at Johnson C. Smith W 3-0 1 vs. Fayetteville State W 3-1 $10'5$ at Catawba W 3-2 $9/28$ Montevallo W 3-0 $9/29$ Augusta State W 3-1 $10/5$ at UNC Pembroke W 3-0 $10/10$ ta Flagler L 3-2 $10/10$ (vs. Fayetteville State W 3
8/26 8/28 8/29 9/1 9/2 9/8 9/9 9/15 9/16 9/22 9/24 9/29 9/24 9/29 9/30 10/6 10/7 10/14 10/15 10/20 10/21 10/27 10/28 10/29 11/3 11/4 @ Mou # Gran	@ at ColoColo Springs W 3-1 @ vs. Mont. St. Billings W 3-1 @ vs. SE Oklahoma L 3-1 at CS Monterey Bay W 3-0 # vs. West. Washington L 3-1 # at Grand Canyon L 3-0 # vs. ColoColo Springs L 3-2 # vs. NW Nazarene L 3-2 % Presbyterian W 3-0 % Florida Southern L 3-0 % Lenoir-Rhyne W 3-1 at Mugusta State W 3-0 at USC Upstate W 3-0 at Florida Southern L 3-1 at UNC Pembroke W 3-0 at Flagler W 3-1 at USC Upstate W 3-1 at Elagler W 3-0 at Flagler W 3-0 at Tampa L 3-0 USC Aiken W 3-1 Augusta State W 3-1 Augusta State W 3-1 at Flagler W 3-0 at Tampa L 3-0 USC Aiken W 3-1 Francis Marion L 3-1 UNC Pembroke W 3-1 Barry L 3-1 vs. Lander W 3-0 % at		9/3 @ vs. Lenoir-Rhyne L 3-1 @ vs. Shippensburg W 3-1 9/4 @ vs. Pfeiffer W 3-0 @ at Catawba W 3-0 @ at Catawba W 3-0 9/7 at Savannah State W 3-0 9/10 # Rollins L 3-0 # Alabama-Huntsville W 3-0 9/11 # West Georgia W 3-0 9/11 # West Georgia W 3-0 9/14 at Valdosta State L 3-1 9/14 at Valdosta State L 3-2 9/17 Lander W 3-0 9/18 USC Aiken L 3-1 9/24 at Montevallo L 3-0 9/25 at Augusta State L 3-2 9/29 at Flagler L 3-0 10/1 Francis Marion W 3-0 10/2 UNC Pembroke L 3-2 10/5 at West Georgia L 3-2 10/15 Montevallo W 3-1 10/15 Montevallo W 3-1 10/16 <td>2012 (33-6, 13-1 PBC) $8/31$ @ Lenoir-Rhyne W 3-2 $9/1$ @ Tusculum W 3-1 0 Catawba W 3-0 $9/7$ % vs. Lincoln Memorial W 3-1 $\%$ vs. King (Tenn.) W 3-0 $9/7$ % vs. Lees-McRae W 3-0 $9/8$ % at Carson-Newman W 3-2 $\%$ vs. Lees-McRae W 3-0 $9/14$ # Rollins L 3-2 $9/15$ # Eckerd W 3-1 $\#$ Florida Southern L 3-2 $9/16$ P.RRio Piedras L 3-2 $9/14$ # Rollins on C. Smith W 3-0 <math>! vs. Fayetteville State W 3-1 <math>! vs. Fayetteville State W 3-1 <math>! vs. Fayetteville State W 3-1 <math>! vs. Tancis Marion W 3-1 <math>! vs. Fayetteville State W 3-1 <math>! vs. Fayetteville State W 3-1 <math>! uynn W 3-1 <math>! vs. Fayetteville State W 3-0 $! 0/10$ ta Hagler L 3-2 </math></math></math></math></math></math></math></math></td>	2012 (33-6, 13-1 PBC) $8/31$ @ Lenoir-Rhyne W 3-2 $9/1$ @ Tusculum W 3-1 0 Catawba W 3-0 $9/7$ % vs. Lincoln Memorial W 3-1 $\%$ vs. King (Tenn.) W 3-0 $9/7$ % vs. Lees-McRae W 3-0 $9/8$ % at Carson-Newman W 3-2 $\%$ vs. Lees-McRae W 3-0 $9/14$ # Rollins L 3-2 $9/15$ # Eckerd W 3-1 $\#$ Florida Southern L 3-2 $9/16$ P.RRio Piedras L 3-2 $9/14$ # Rollins on C. Smith W 3-0 $! vs. Fayetteville State W 3-1 ! vs. Fayetteville State W 3-1 ! vs. Fayetteville State W 3-1 ! vs. Tancis Marion W 3-1 ! vs. Fayetteville State W 3-1 ! vs. Fayetteville State W 3-1 ! uynn W 3-1 ! vs. Fayetteville State W 3-0 ! 0/10 ta Hagler L 3-2 $
8/26 8/28 8/29 9/1 9/2 9/8 9/9 9/15 9/16 9/22 9/24 9/29 9/30 10/6 10/7 10/14 10/15 10/20 10/21 10/27 10/28 10/29 11/3 11/4 @ Mou # Gran % Arm		8/29 @ vs. Newberry W 3-0 @ vs. North Greenville W 3-0 $8/30$ @ at Anderson (S.C.) W 3-1 @ vs. Benedict W 3-0 $9/5$ % vs. Bridgeport W 3-1 % at Bentley W 3-0 $9/5$ % vs. Bridgeport W 3-1 % at Bentley W 3-0 $9/6$ % vs. Georgian Court W 3-0 $9/6$ % vs. Georgian Court W 3-0 $9/6$ % vs. Georgian Court W 3-0 $9/12$ # Saint Leo L 3-2 # Rollins L 3-0 $9/13$ # Carson-Newman L 3-1 $9/16$ at Clark Atlanta W 3-0 $9/20$ Fort Valley State W 3-1 $9/20$ Fort Valley State W 3-1 $9/23$ at West Georgia W 3-2 $10/7$ at Lander W 3-0 $10/7$ at Lander W 3-1 $10/10$ Francis Marion W 3-0 $10/15$ at Flagler W 3-1 $10/16$ tat UNC Pembroke W 3-0 <tr< td=""><td>9/3 @ vs. Lenoir-Rhyne L 3-1 @ vs. Shippensburg W 3-1 9/4 @ vs. Pfeiffer W 3-0 @ at Catawba W 3-0 @ at Catawba W 3-0 9/7 at Savannah State W 3-0 9/10 # Rollins L 3-0 # Alabama-Huntsville W 3-0 9/11 # West Georgia W 3-0 9/11 # West Georgia W 3-0 9/11 # West Georgia W 3-0 9/14 at Valdosta State L 3-1 9/14 at Valdosta State L 3-2 9/17 Lander W 3-0 9/18 USC Aiken L 3-1 9/14 at Valdosta State L 3-2 9/17 Lander W 3-0 9/24 at Montevallo L 3-1 9/24 at Montevallo L 3-2 10/1 Francis Marion W 3-0 10/2 UNC Pembroke L 3-2 10/3 Valdosta State L 3-0 10/15<td>2012 (33-6, 13-1 PBC) $8/31$ @ Lenoir-Rhyne W 3-2 $9/1$ @ Tusculum W 3-1 $@$ Catawba W 3-1 $@$ Vs. Lincoln Memorial W 3-1 $\%$ vs. King (Tenn.) W 3-0 $9/7$ % vs. Lincoln Memorial W 3-1 $\%$ vs. King (Tenn.) W 3-0 $9/8$ % at Carson-Newman W 3-2 $\%$ vs. Lees-McRae W 3-0 $9/14$ Rollins L 3-2 $9/15$ Eckerd W 3-1 $\#$ Florida Southern L 3-2 $9/16$ P.RRio Piedras L 3-2 $9/17$ $\%$ st Augustine's W 3-0 <math>1 vs. Fayetteville State W 3-1 <math>1 vs. St Augustine's W 3-0 $9/28$ Montevallo W 3-0 $9/28$ Montevallo W 3-0 $9/29$ Augusta State W 3-0 $10/6$ at Francis Marion W 3-0 $10/6$ at Rollins L 3-0 $10/10$ uSC Aiken </math></math></td></td></tr<>	9/3 @ vs. Lenoir-Rhyne L 3-1 @ vs. Shippensburg W 3-1 9/4 @ vs. Pfeiffer W 3-0 @ at Catawba W 3-0 @ at Catawba W 3-0 9/7 at Savannah State W 3-0 9/10 # Rollins L 3-0 # Alabama-Huntsville W 3-0 9/11 # West Georgia W 3-0 9/11 # West Georgia W 3-0 9/11 # West Georgia W 3-0 9/14 at Valdosta State L 3-1 9/14 at Valdosta State L 3-2 9/17 Lander W 3-0 9/18 USC Aiken L 3-1 9/14 at Valdosta State L 3-2 9/17 Lander W 3-0 9/24 at Montevallo L 3-1 9/24 at Montevallo L 3-2 10/1 Francis Marion W 3-0 10/2 UNC Pembroke L 3-2 10/3 Valdosta State L 3-0 10/15 <td>2012 (33-6, 13-1 PBC) $8/31$ @ Lenoir-Rhyne W 3-2 $9/1$ @ Tusculum W 3-1 $@$ Catawba W 3-1 $@$ Vs. Lincoln Memorial W 3-1 $\%$ vs. King (Tenn.) W 3-0 $9/7$ % vs. Lincoln Memorial W 3-1 $\%$ vs. King (Tenn.) W 3-0 $9/8$ % at Carson-Newman W 3-2 $\%$ vs. Lees-McRae W 3-0 $9/14$ Rollins L 3-2 $9/15$ Eckerd W 3-1 $\#$ Florida Southern L 3-2 $9/16$ P.RRio Piedras L 3-2 $9/17$ $\%$ st Augustine's W 3-0 <math>1 vs. Fayetteville State W 3-1 <math>1 vs. St Augustine's W 3-0 $9/28$ Montevallo W 3-0 $9/28$ Montevallo W 3-0 $9/29$ Augusta State W 3-0 $10/6$ at Francis Marion W 3-0 $10/6$ at Rollins L 3-0 $10/10$ uSC Aiken </math></math></td>	2012 (33-6, 13-1 PBC) $8/31$ @ Lenoir-Rhyne W 3-2 $9/1$ @ Tusculum W 3-1 $@$ Catawba W 3-1 $@$ Vs. Lincoln Memorial W 3-1 $\%$ vs. King (Tenn.) W 3-0 $9/7$ % vs. Lincoln Memorial W 3-1 $\%$ vs. King (Tenn.) W 3-0 $9/8$ % at Carson-Newman W 3-2 $\%$ vs. Lees-McRae W 3-0 $9/14$ Rollins L 3-2 $9/15$ Eckerd W 3-1 $\#$ Florida Southern L 3-2 $9/16$ P.RRio Piedras L 3-2 $9/17$ $\%$ st Augustine's W 3-0 $1 vs. Fayetteville State W 3-1 1 vs. St Augustine's W 3-0 9/28 Montevallo W 3-0 9/28 Montevallo W 3-0 9/29 Augusta State W 3-0 10/6 at Francis Marion W 3-0 10/6 at Rollins L 3-0 10/10 uSC Aiken $
8/26 8/28 8/29 9/1 9/2 9/8 9/9 9/15 9/16 9/22 9/23 9/24 9/29 9/30 10/6 10/7 10/14 10/15 10/20 10/21 10/27 10/28 10/29 11/3 11/4 @ Mou # Gran % Arm	@ at ColoColo Springs W 3-1 @ vs. Mont. St. Billings W 3-1 @ vs. SE Oklahoma L 3-1 at CS Monterey Bay W 3-0 at CS Monterey Bay W 3-0 at CS Monterey Bay W 3-0 at CS Dominguez Hills L 3-2 # vs. West. Washington L 3-1 # at Grand Canyon L 3-0 # vs. ColoColo Springs L 3-2 # vs. NW Nazarene L 3-2 % Presbyterian W 3-0 % Florida Southern L 3-0 % Lenoir-Rhyne W 3-1 % Tampa L 3-0 at Augusta State W 3-1 at Florida Southern L 3-1 uNC Pembroke W 3-0 at Elogler W 3-1 at Elogler W 3-1 at Flagler W 3-0 at Flagler W 3-0 at Flagler W 3-0 at Tampa L 3-0 USC Upstate W 3-1 at Flagler W 3-1 at S-0 USC Aiken W 3-1 Francis Marion L 3-1 UNC Pembroke W 3-1 Francis Marion L 3-1 UNC Pembroke W 3-1 Barry L 3-1 \$ vs. Lander W 3-0	8/29 @ vs. Newberry W 3-0 @ vs. North Greenville W 3-0 $8/30$ @ at Anderson (S.C.) W 3-1 @ vs. Benedict W 3-0 $9/5$ % vs. Bridgeport W 3-1 % ta Bentley W 3-0 $9/6$ % vs. Georgian Court W 3-0 $9/6$ % vs. Georgian Court W 3-0 $9/6$ % vs. Georgian Court W 3-0 $9/6$ % vs. New Haven L 3-1 $9/12$ # Saint Leo L 3-2 $#$ Rollins L 3-1 $9/13$ # Carson-Newman L 3-1 $9/16$ at Clark Atlanta W 3-1 $9/16$ at Clark Atlanta W 3-0 $9/20$ Fort Valley State W 3-1 $9/23$ at West Georgia W 3-1 $9/24$ at West Georgia W 3-1 $10/7$ at Lander W 3-1 $10/10$ Francis Marion W 3-0 $10/11$ UNC Pembroke W 3-0 $10/15$ at Flagler W 3-1 $10/24$ at UNC Pembroke	9/3 @ vs. Lenoir-Rhyne L 3-1 @ vs. Shippensburg W 3-1 9/4 @ vs. Pfeiffer W 3-0 @ at Catawba W 3-0 @ at Catawba W 3-0 9/7 at Savannah State W 3-0 9/10 # Rollins L 3-0 # Alabama-Huntsville W 3-0 9/11 # West Georgia W 3-0 9/11 # West Georgia W 3-0 9/14 at Valdosta State L 3-1 9/14 at Valdosta State L 3-2 9/17 Lander W 3-0 9/18 USC Aiken L 3-1 9/24 at Montevallo L 3-0 9/25 at Augusta State L 3-2 9/29 at Flagler L 3-0 10/1 Francis Marion W 3-0 10/2 UNC Pembroke L 3-2 10/5 at West Georgia L 3-2 10/13 Valdosta State U 3-0 10/12 vs. Florida Tech W 3-2	2012 (33-6, 13-1 PBC) $\$/31$ @ Lenoir-Rhyne W 3-2 $9/1$ @ Tusculum W 3-1 $@$ Catawba W 3-1 $@$ Catawba W 3-1 $@$ Catawba W 3-1 $\%$ vs. Lincoln Memorial W 3-1 $\%$ vs. King (Tenn.) W 3-0 $9/7$ $\%$ s. Lees-McRae W 3-0 $\%$ at Carson-Newman W 3-2 $\%$ vs. Lees-McRae W 3-0 $9/14$ Rollins L 3-2 $9/15$ # Eckerd W 3-1 $\#$ Florida Southern L 3-2 $9/16$ P.R-Rio Piedras L 3-2 $9/21$ $*$ Johnson C. Smith W 3-0 $! vs. Fayetteville State W 3-1 ! vs. St. Augustine's W 3-0 9/22 at Catawba W 3-2 9/24 Augusta State W 3-1 Lynn W 3-0 10/5 0/26 Augusta State W 3-0 0/10 at Francis Marion W 3-0 10/10 $
8/26 8/28 8/29 9/1 9/2 9/8 9/9 9/15 9/16 9/22 9/24 9/29 9/30 10/6 10/7 10/14 10/15 10/20 10/21 10/27 10/28 10/29 11/3 11/4 @ Mou # Gran % Arm	@ at ColoColo Springs W 3-1 @ vs. Mont. St. Billings W 3-1 @ vs. SE Oklahoma L 3-1 at CS Monterey Bay W 3-0 at CS Monterey Bay W 3-0 at CS Monterey Bay W 3-0 at CS Dominguez Hills L 3-2 # vs. West. Washington L 3-1 # at Grand Canyon L 3-0 # vs. ColoColo Springs L 3-2 # vs. NW Nazarene L 3-2 % Presbyterian W 3-0 % Florida Southern L 3-0 % Lenoir-Rhyne W 3-1 % Tampa L 3-0 at Augusta State W 3-1 at Florida Southern L 3-1 uNC Pembroke W 3-0 at Elogler W 3-1 at Elogler W 3-1 at Flagler W 3-0 at Flagler W 3-0 at Flagler W 3-0 at Tampa L 3-0 USC Upstate W 3-1 at Flagler W 3-1 at S-0 USC Aiken W 3-1 Francis Marion L 3-1 UNC Pembroke W 3-1 Francis Marion L 3-1 UNC Pembroke W 3-1 Barry L 3-1 \$ vs. Lander W 3-0		9/3@ vs. Lenoir-RhyneL 3-1@ vs. ShippensburgW 3-19/4@ vs. PfeifferW 3-0@ at CatawbaW 3-0@ at CatawbaW 3-09/7at Savannah StateW 3-09/10# RollinsL 3-0# Alabama-HuntsvilleW 3-09/11# West GeorgiaW 3-0# Florida SouthernL 3-19/14at Valdosta StateL 3-29/17LanderW 3-09/18USC AikenL 3-19/24at MontevalloL 3-09/25at Augusta StateL 3-29/26at FlaglerL 3-010/1Francis MarionW 3-010/2UNC PembrokeL 3-210/5at West GeorgiaL 3-210/10% vs. Florida TechW 3-210/13Valdosta StateL 3-010/15MontevalloW 3-110/16Augusta StateW 3-010/23! vs. Fayetteville StateW 3-010/23! vs. Fayetteville StateW 3-010/23at USC AikenW 3-211/3FlaglerL 3-011/5at Francis MarionW 3-211/6at UNC PembrokeW 3-011/2^ UNC PembrokeW 3-011/2NontevalloW 3-211/3FlaglerL 3-011/12^ UNC PembrokeW 3-211/3A MontevalloW 3-211/14FlaglerL 3-011/19\$ vs. Flagler <td>2012 (33-6, 13-1 PBC) $8/31$ @ Lenoir-Rhyne W 3-2 $9/1$ @ Tusculum W 3-1 $@$ Catawba W 3-0 $9/7$ % vs. Lincoln Memorial W 3-1 $\%$ vs. King (Tenn.) W 3-0 $9/7$ % vs. Lincoln Memorial W 3-1 $\%$ vs. King (Tenn.) W 3-0 $9/8$ % at Carson-Newman W 3-2 $\%$ vs. Lees-McRae W 3-0 $9/14$ Rollins L 3-2 $9/15$ Eckerd W 3-1 $\#$ Florida Southern L 3-2 $9/12$ 14 Johnson C. Smith W 3-0 1 vs. St. Augustine's W 3-0 $9/21$ 14 Johnson C. Smith W 3-0 1 vs. St. Augusta State W 3-1 1 vs. St. Augusta State W 3-1 $10/5$ at UNC Pembroke W 3-0 $9/28$ Montevallo W 3-0 $10/10$ at Rollins L 3-2 $10/12$ Lander W 3-0 $10/16$ ws.Pfeiffer<</td>	2012 (33-6, 13-1 PBC) $8/31$ @ Lenoir-Rhyne W 3-2 $9/1$ @ Tusculum W 3-1 $@$ Catawba W 3-0 $9/7$ % vs. Lincoln Memorial W 3-1 $\%$ vs. King (Tenn.) W 3-0 $9/7$ % vs. Lincoln Memorial W 3-1 $\%$ vs. King (Tenn.) W 3-0 $9/8$ % at Carson-Newman W 3-2 $\%$ vs. Lees-McRae W 3-0 $9/14$ Rollins L 3-2 $9/15$ Eckerd W 3-1 $\#$ Florida Southern L 3-2 $9/12$ 14 Johnson C. Smith W 3-0 1 vs. St. Augustine's W 3-0 $9/21$ 14 Johnson C. Smith W 3-0 1 vs. St. Augusta State W 3-1 1 vs. St. Augusta State W 3-1 $10/5$ at UNC Pembroke W 3-0 $9/28$ Montevallo W 3-0 $10/10$ at Rollins L 3-2 $10/12$ Lander W 3-0 $10/16$ ws.Pfeiffer<
8/26 8/28 8/29 9/1 9/2 9/8 9/9 9/15 9/16 9/22 9/23 9/24 9/29 9/30 10/6 10/7 10/14 10/15 10/20 10/21 10/27 10/28 10/29 11/3 11/4 @ Mou # Gran % Arm	@ at ColoColo Springs W 3-1 @ vs. Mont. St. Billings W 3-1 @ vs. SE Oklahoma L 3-1 at CS Monterey Bay W 3-0 at CS Monterey Bay W 3-0 at CS Monterey Bay W 3-0 at CS Dominguez Hills L 3-2 # vs. West. Washington L 3-1 # at Grand Canyon L 3-0 # vs. ColoColo Springs L 3-2 # vs. NW Nazarene L 3-2 % Presbyterian W 3-0 % Florida Southern L 3-0 % Lenoir-Rhyne W 3-1 % Tampa L 3-0 at Augusta State W 3-1 at Florida Southern L 3-1 uNC Pembroke W 3-0 at Elogler W 3-1 at Elogler W 3-1 at Flagler W 3-0 at Flagler W 3-0 at Flagler W 3-0 at Tampa L 3-0 USC Upstate W 3-1 at Flagler W 3-1 at S-0 USC Aiken W 3-1 Francis Marion L 3-1 UNC Pembroke W 3-1 Francis Marion L 3-1 UNC Pembroke W 3-1 Barry L 3-1 \$ vs. Lander W 3-0	8/29 @ vs. Newberry W 3-0 @ vs. North Greenville W 3-0 $8/30$ @ at Anderson (S.C.) W 3-1 @ vs. Benedict W 3-0 $9/5$ % vs. Bridgeport W 3-1 % at Bentley W 3-0 $9/5$ % vs. Bridgeport W 3-1 % at Bentley W 3-0 $9/6$ % vs. Georgian Court W 3-0 $9/6$ % vs. Georgian Court W 3-0 $9/6$ % vs. New Haven L 3-1 $9/12$ # Saint Leo L 3-2 # Rollins L 3-0 $9/13$ # Carson-Newman L 3-1 $9/16$ at Clark Atlanta W 3-0 $9/20$ Fort Valley State W 3-1 $9/20$ Fort Valley State W 3-1 $9/23$ at West Georgia W 3-2 $10/3$!vs. Fayetteville State W 3-0 $10/7$ at Lander W 3-1 $10/16$ Francis Marion W 3-0 $10/15$ at Flagler W 3-1 $10/16$ tat UNC Pembroke W 3-0 <td>9/3@ vs. Lenoir-RhyneL 3-1@ vs. ShippensburgW 3-19/4@ vs. PfeifferW 3-0@ at CatawbaW 3-09/7at Savannah StateW 3-09/10# RollinsL 3-0# Alabama-HuntsvilleW 3-09/11# West GeorgiaW 3-09/14at Valdosta StateL 3-19/14at Valdosta StateL 3-29/17LanderW 3-09/24at MontevalloL 3-19/24at MontevalloL 3-09/25at Augusta StateL 3-29/29at FlaglerL 3-010/1Francis MarionW 3-010/2UNC PembrokeL 3-210/10% vs. Florida TechW 3-210/13Valdosta StateL 3-010/15MontevalloW 3-110/16Augusta StateL 3-010/22! vs. Fayetteville StateW 3-010/23! vs. St. Augustine'sW 3-010/23! vs. St. Augustine'sW 3-010/29at LanderW 3-211/3FlaglerL 3-011/5at UNC PembrokeW 3-211/6at UNC PembrokeW 3-011/2^ UNC PembrokeW 3-011/14^ FlaglerL 3-011/19\$ vs. FlaglerL 3-0</td> <td>2012 (33-6, 13-1 PBC) $\\$/31$ @ Lenoir-Rhyne W 3-2 $9/1$ @ Tusculum W 3-1 $@$ Catawba W 3-1 $@$ Catawba W 3-1 $@$ Catawba W 3-1 $\%$ vs. Lincoln Memorial W 3-1 $\%$ vs. King (Tenn.) W 3-0 $9/7$ $\%$ s. Lees-McRae W 3-0 $\%$ at Carson-Newman W 3-2 $\%$ vs. Lees-McRae W 3-0 $9/14$ Rollins L 3-2 $9/15$ # Eckerd W 3-1 $\#$ Florida Southern L 3-2 $9/16$ P.R-Rio Piedras L 3-2 $9/21$ $*$ Johnson C. Smith W 3-0 <math>! vs. Fayetteville State W 3-1 ! vs. St. Augustine's W 3-0 $9/22$ at Catawba W 3-2 $9/24$ Augusta State W 3-1 Lynn W 3-0 10/5 $0/26$ Augusta State W 3-0 $0/10$ at Francis Marion W 3-0 $10/10$ </math></td>	9/3@ vs. Lenoir-RhyneL 3-1@ vs. ShippensburgW 3-19/4@ vs. PfeifferW 3-0@ at CatawbaW 3-09/7at Savannah StateW 3-09/10# RollinsL 3-0# Alabama-HuntsvilleW 3-09/11# West GeorgiaW 3-09/14at Valdosta StateL 3-19/14at Valdosta StateL 3-29/17LanderW 3-09/24at MontevalloL 3-19/24at MontevalloL 3-09/25at Augusta StateL 3-29/29at FlaglerL 3-010/1Francis MarionW 3-010/2UNC PembrokeL 3-210/10% vs. Florida TechW 3-210/13Valdosta StateL 3-010/15MontevalloW 3-110/16Augusta StateL 3-010/22! vs. Fayetteville StateW 3-010/23! vs. St. Augustine'sW 3-010/23! vs. St. Augustine'sW 3-010/29at LanderW 3-211/3FlaglerL 3-011/5at UNC PembrokeW 3-211/6at UNC PembrokeW 3-011/2^ UNC PembrokeW 3-011/14^ FlaglerL 3-011/19\$ vs. FlaglerL 3-0	2012 (33-6, 13-1 PBC) $\$/31$ @ Lenoir-Rhyne W 3-2 $9/1$ @ Tusculum W 3-1 $@$ Catawba W 3-1 $@$ Catawba W 3-1 $@$ Catawba W 3-1 $\%$ vs. Lincoln Memorial W 3-1 $\%$ vs. King (Tenn.) W 3-0 $9/7$ $\%$ s. Lees-McRae W 3-0 $\%$ at Carson-Newman W 3-2 $\%$ vs. Lees-McRae W 3-0 $9/14$ Rollins L 3-2 $9/15$ # Eckerd W 3-1 $\#$ Florida Southern L 3-2 $9/16$ P.R-Rio Piedras L 3-2 $9/21$ $*$ Johnson C. Smith W 3-0 $! vs. Fayetteville State W 3-1 ! vs. St. Augustine's W 3-0 9/22 at Catawba W 3-2 9/24 Augusta State W 3-1 Lynn W 3-0 10/5 0/26 Augusta State W 3-0 0/10 at Francis Marion W 3-0 10/10 $

ARMSTRONG HAS ADVANCED TO THE NCAA C HAMPIONSHIPS EACH OF THE LAST FIVE SEASONS





ARMSTRONG ALL-TIME RECORDS VS. OPPONENTS

Alabama-Huntsville2-3	
Alabama State	
Alaska Anchorage0-2	
Alaska Fairbanks0-1	
Albany State	
Anderson (SC)	
Angelo State	
Arkansas Tech	
Ashland	
Baptist0-3	
Barber Scotia	
Barry	
Barton	
Belhaven	
Belmont Abbey	
Benedict	
Bentley	
Bethune-Cookman1-0	
Bluefield0-1	
Brenau	
Bridgeport1-0	
California (Pa.)1-0	
Cal State Chico	
Cal State Dominguez Hills0-1	
Cal State Monterey Bay1-0	
Campbell	
Carson-Newman	
Catawba	
Central Oklahoma0-2	
Charleston Southern	
Christian Brothers	
Clark Atlanta	
Coastal Georgia1-0	
Coker	
Colorado - Colorado Springs1-1 Columbia2-0	
Columbus State	
Converse	
East Carolina0-1 East Stroudsburg1-0	
East Stroudsburg	
Eckeld	
Emory2-3 Emporia State0-1	
Erskine	
Fayetteville State	
Flagler	~
Florida CC2-2	•
Florida A&M0-1	
Florida Gulf Coast	
Florida International0-1	
Florida Southern	
Florida Tech	
Fort Lewis0-1	

·
Fort Valley State6-1
Francis Marion
Gardner-Webb1-2
Georgia College0-0
GRU Augusta
Georgia Southern0-18
Georgia Southwestern
Georgian Court2-0
Grand Canyon0-1
Grand Valley State0-2
Greenville CC0-1
Harding2-1
Hillsdale0-1
High Point1-0
Incarnate Word0-1
Jacksonville0-7
Jacksonville State0-1
Johnson C. Smith1-0
King (Tenn.)2-1
LaGrange
Late Superior State
Lander
Lee
Lees-McRae
Lenoir-Rhyne7-1
Lewis1-2
Limestone1-0
Lincoln Memorial5-0
LIU - Brooklyn0-1
LIU - C.W. Post
Lynn
Mars Hill
Mary 0-0
Mercer0-2
Mercyhurst1-0
Merrimack1-0
Mesa State
Milligan1-0
Millsaps1-0
Minnesota State Mankato1-0
Mississippi College0-1
Mississippi Univ. for Women0-1
Missouri - St. Louis
Montana State - Billings
Montevallo
Mount Olive 4-0
Newberry
New Haven0-1
New York Tech
North Alabama
North Carolina A&T0-1
North Carolina Central4-0
North Greenville
North Florida2-27
Northwest Nazarene0-1

Northwood (Mich.)0-1
Nova Southeastern2-0
Ouachita Baptist1-0
Oglethorpe2-0
Paine
Palm Beach Atlantic2-1
Pfeiffer 4-0
Piedmont1-0
Presbyterian4-2
Puerto Rico-Rio Piedras1-2
Queens (NC)1-0
Queens (NY)1-0
Quincy1-0
Radford0-1
Rollins
Saginaw Valley State
St. Andrews 4-1
St. Augustine's
St. Edward's0-1
St. Mary's (Texas)0-1
Saint Leo
Savannah College of Art & Design. 12-7
Savannah State
Seton Hill1-0
Shippensburg2-0
Shorter0-0
Slippery Rock1-0
Southeastern Oklahoma State1-1
Southern Wesleyan 1-0
Tampa1-12
Texas Woman's1-0
Troy State1-0
Tusculum4-2
UC Davis1-0
UNC Asheville0-2
UNC Charlotte0-1
UNC Pembroke
UNC Wilmington0-1
USC Aiken
USC Upstate21-20
Valdosta State 10-7
Voorhees4-0
Wesleyan
West Alabama2-1
West Florida0-1
West Georgia 13-4
Western State
Western Washington0-1
Wheeling Jesuit
Wingate
Winona State0-1
Winthrop0-1
Wisconsin-Parkside1-1
Wofford
Bold - 2013 Opponent



T HIS IS SAVANNAH

Historic Savannah, Georgia, is located on the Atlantic Coast, at the confluence of the Savannah River and the Atlantic Ocean. Throughout its history, there has been one adjective consistently used to describe Savannah: beautiful.

The reason? There's something about the unique beauty of Savannah that cannot be forgotten. Streets with canopies of mossladen trees are honored venues for scores of historic homes. The town squares that Savannah's founding father, James Oglethorpe, laid out as public meeting places are now treasured "pocket parks" located throughout the downtown area.

A renovated waterfront area serves as the hub for shopping and entertainment. Nearby sandy beaches draw streams of visitors with persistent cool breezes and the endless lure of the rolling sea. Finally, there's an indescribable - but readily discernible - feeling in the air that pervades Savannah, a kind

of "laid back" approach to the world, a "rootedness" that makes living or working in Savannah an experience second to none.

By way of affirmation, *Le Monde*, the leading French newspaper, called Savannah "the most beautiful city in North America."

Savannah has recently captured the imagination of a nation through its history and its appearance in several feature films, including "Glory," "Forrest Gump," "Something to Talk About," "Midnight In The Garden of Good and Evil," "The Legend of Bagger Vance," and the 2009 hit "The Last Song," starring Miley



Cyrus. Savannah also hosted the yachting events of the 1996 Summer Olympics and most recently served as the media home for the G-8 Summit. As a result, tourism has become one of the leading industries in the area.

Savannah hosts over six million tourists each year. Tourism impacts the Savannah area by more than \$634 million. The city boasts over 7,000 rooms and more than 100 restaurants as folks have learned that Savannah is more than just a convenient rest stop on the interstate to Florida.

The climate of Savannah features warm, and sometimes hot, weather for most of the year. There are seven months in which the average temperature is 70 degrees or higher. The lowest average high is in January at 60.3 degrees.

The population in Savannah is roughly 130,000 and Chatham County is the fifth most populous county in Georgia.

Savannah also sits centrally located to some of the Southeast's finest beaches. Tybee Island, located less than 30 minutes from Armstrong Atlantic State's campus, offers six miles of unspoiled sands, tempting seafood and gracious accommodations. Resort areas such as Hilton Head, South Carolina, are less than one hour away and provide even more relaxing getaway options.

Whether it's the lure of historic settings, the friendliness of a Southern community or the beautiful climate of southeast Georgia, Savannah is the place for you.

THE ARMSTRONG ATHLETIC DEPARTMENT WISHES TO THANK THE FOLLOWING FOR THEIR SUPPORT OF PIRATE ATHLETICS !





2013 Armstrong Volleyball Schedule

DATE	D AY	OPPONENT	Тіме			
Sept. 6-7	FriSat.	2013 Pirate Volleyball Classic presented by Optim Orthopedics				
Sept. 6	Fri.	Erskine	1:00 p.m.			
G (F	G (Lincoln Memorial	7:00 p.m.			
Sept. 7	Sat.	North Alabama	10:00 a.m.			
6 . 12 14		Shorter	4:00 p.m.			
Sept. 13-14	FriSat.	at 2013 Mount Olive College Invitational				
Sept. 13	Fri.	vs. Mary	6:00 p.m.			
Sept. 14	Sat.	vs. Alabama-Huntsville	10:00 a.m.			
		at Mount Olive	2:00 p.m.			
Sept. 18	Wed.	GRU Augusta *	7:00 p.m.			
Sept. 21	Sat.	Georgia College *	2:00 p.m.			
Sept. 27	Fri.	at Columbus State *	7:00 p.m.			
Sept. 28	Sat.	at Montevallo *	2:00 p.m.			
Oct. 2	Wed.	Flagler *	7:00 p.m.			
Oct. 5	Sat.	at Newberry	1:00 p.m.			
Oct. 8	Tues.	at UNC Pembroke *	6:00 p.m.			
Oct. 11	Fri.	at USC Aiken *	7:00 p.m.			
Oct. 12	Sat.	at Lander *	2:00 p.m.			
Oct. 18	Fri.	UNC Pembroke *	7:00 p.m.			
Oct. 19	Sat.	Francis Marion *	2:00 p.m.			
Oct. 25	Fri.	at Georgia College *	7:00 p.m.			
Oct. 26	Sat.	at GRU Augusta *	2:00 p.m.			
Nov. 1	Fri.	Montevallo *	7:00 p.m.			
Nov. 2	Sat.	Columbus State *	2:00 p.m.			
Nov. 8	Fri.	at Flagler *	7:00 p.m.			
Nov. 9	Sat.	vs. Florida Southern (@ St. Augustine)	11:00 a.m.			
		vs. Palm Beach Atlantic (@ St. Augustine)	5:00 p.m.			
Nov. 12	Tues.	at Francis Marion *	7:00 p.m.			
Nov. 15	Fri.	Lander *	7:00 p.m.			
Nov. 16	Sat.	USC Aiken *	2:00 p.m.			
Nov. 22-24	FriSun.	2013 Peach Belt Conference Championships (Florence, S.C.)				
Dec. 5-8	ThursSun.	at NCAA Division II South Regional (Site TBA)				
Dec. 12-14	FriSun.	at NCAA DII Elite Eight (Cedar Rapids, Iowa)				
* denetes Deach Delt Conference metab						

* denotes Peach Belt Conference match

Bold denotes home match