The Jackson Laboratory The Mouseion at the JAXlibrary

Faculty Research 2020

Faculty Research

9-2020

Term Matrix: a novel Gene Ontology annotation quality control system based on ontology term co-annotation patterns.

Valerie Wood

Seth Carbon

Midori A Harris

Antonia Lock

Stacia R Engel

See next page for additional authors

Follow this and additional works at: https://mouseion.jax.org/stfb2020

Part of the Life Sciences Commons, and the Medicine and Health Sciences Commons

Authors

Valerie Wood, Seth Carbon, Midori A Harris, Antonia Lock, Stacia R Engel, David P. Hill, Kimberly Van Auken, Helen Attrill, Marc Feuermann, Pascale Gaudet, Ruth C Lovering, Sylvain Poux, Kim M Rutherford, and Christopher J Mungall

OPEN BIOLOGY

royalsocietypublishing.org/journal/rsob

Methods and techniques



Cite this article: Wood V et al. 2020 Term Matrix: a novel Gene Ontology annotation quality control system based on ontology term co-annotation patterns. Open Biol. 10: 200149. http://dx.doi.org/10.1098/rsob.200149

Received: 22 June 2020 Accepted: 6 August 2020

Subject Area:

bioinformatics

Keywords:

gene ontology, quality control, annotation, biocuration

Author for correspondence:

Valerie Wood e-mail: vw253@cam.ac.uk

[†]Present address: European Molecular Biology Laboratory, European Bioinformatics Institute (EMBL-EBI), Wellcome Trust Genome Campus, Hinxton, Cambridge CB10 1SD, UK.

Electronic supplementary material is available online at https://doi.org/10.6084/m9.figshare. c.5110142.



Term Matrix: a novel Gene Ontology annotation quality control system based on ontology term co-annotation patterns

Valerie Wood^{1,2}, Seth Carbon³, Midori A. Harris^{1,2}, Antonia Lock^{4,†}, Stacia R. Engel⁵, David P. Hill⁶, Kimberly Van Auken⁷, Helen Attrill⁸, Marc Feuermann⁹, Pascale Gaudet⁹, Ruth C. Lovering¹⁰, Sylvain Poux⁹, Kim M. Rutherford^{1,2} and Christopher J. Mungall³

¹Cambridge Systems Biology Centre, and ²Department of Biochemistry, University of Cambridge, 80 Tennis Court Road, Cambridge CB2 1GA, UK ³Division of Environmental Genomics and Systems Biology, Lawrence Berkeley National Laboratory, Berkeley, CA 94720, USA ⁴Department of Genetics, Evolution and Environment, University College London, London WC1E 6B, UK ⁵Department of Genetics, Stanford University, Palo Alto, CA 94304-5477, USA ⁶Mouse Genome Informatics, The Jackson Laboratory, Bar Harbor, ME 04609, USA 7 Division of Biology and Biological Engineering, California Institute of Technology, 1200 East California Boulevard, Pasadena, CA 91125, USA ⁸Department of Physiology, Development and Neuroscience, University of Cambridge, Downing Street, Cambridge CB2 3DY, UK ⁹Swiss Institute of Bioinformatics, 1 Michel-Servet, 1204 Geneva, Switzerland ¹⁰Functional Gene Annotation, Preclinical and Fundamental Science, Institute of Cardiovascular Science, University College London, London WC1E 6JF, UK (D) VW, 0000-0001-6330-7526; SC, 0000-0001-8244-1536; MAH, 0000-0003-4148-4606; AL, 0000-0003-1179-5999; SRE, 0000-0001-5472-917X; DPH, 0000-0001-7476-6306; KVA, 0000-0002-1706-4196; HA, 0000-0003-3212-6364; MF, 0000-0002-4187-2863; PG, 0000-0003-1813-6857; RCL, 0000-0002-9791-0064; SP, 0000-0001-7299-6685; KMR, 0000-0001-6277-726X; CJM, 0000-0002-6601-2165 Biological processes are accomplished by the coordinated action of gene products. Gene products often participate in multiple processes, and can therefore be annotated to multiple Gene Ontology (GO) terms. Nevertheless, processes that are functionally, temporally and/or spatially distant may have few gene products in common, and co-annotation to unrelated processes

probably reflects errors in literature curation, ontology structure or automated annotation pipelines. We have developed an annotation quality control workflow that uses rules based on mutually exclusive processes to detect annotation errors, based on and validated by case studies including the three we present here: fission yeast protein-coding gene annotations over time; annotations for cohesin complex subunits in human and model species; and annotations using a selected set of GO biological process terms in human and five model species. For each case study, we reviewed available GO annotations, identified pairs of biological processes which are unlikely to be correctly co-annotated to the same gene products (e.g. amino acid metabolism and cytokinesis), and traced erroneous annotations to their sources. To date we have generated 107 quality control rules, and corrected 289 manual annotations in eukaryotes and over 52700 automatically propagated annotations across all taxa.

1. Introduction

The Gene Ontology (GO; http://geneontology.org) is the most widely adopted resource for systematic representation of gene product functions [1-3]. The core of the GO resource consists of two components: the Gene

© 2020 The Authors. Published by the Royal Society under the terms of the Creative Commons Attribution License http://creativecommons.org/licenses/by/4.0/, which permits unrestricted use, provided the original author and source are credited.

Ontology itself, and a set of annotations that use the ontology to describe gene products.

The ontology is a structured vocabulary that defines 'terms' that represent biological structures or events, and the relations between them, in three interconnected branches: molecular function (MF; molecular-level activities of gene products), biological process (BP; larger-scale biological 'programs' accomplished by multiple molecular activities) and cellular component (CC; the cellular locations in which a gene product performs a function). The ontology is structured as a graph, with class-subclass (is_a) relationships within each branch, and relationships of additional types (part_of, regulates, occurs_in, etc.) [4] within and between the three branches. Every GO term has a human-readable text definition, and a growing number have logical definitions that explicitly refer to terms in GO and other Open Biomedical Ontology (OBO) ontologies [2,3,5,6]. (More formally, logical definitions use equivalence axioms expressed in OWL, the Web Ontology Language [7], to 'specify necessary and sufficient conditions for class membership' for an ontology term.) Such definitions facilitate ontology structure maintenance and quality control.

GO annotations associate gene products with GO terms, with supporting evidence, a citation, additional metadata and optional annotation extensions [8,9]. (Note: annotations may use identifiers for genes as proxies for their products, and we use 'genes' for simplicity in the remainder of this report.) The GO annotation corpus is widely used for a variety of genome-scale analyses, including broad characterization of whole genomes, interpretation of high-throughput transcriptomic and proteomic experiments, network analysis, and more [10–14]. In many cases, functional studies use subsets of the ontology (sometimes known as 'GO slims'), that exclude highly specific terms and take advantage of the fact that annotations are propagated over transitive relations (e.g. is_a , $part_of$) in the ontology.

Manual curation of primary literature describing experimental results supplies the most precise annotations. Experiment-based annotations are then propagated to genes from additional species by methods that include manual phylogeny-based transfer as well as computational methods using sequence models, orthology inferences or keyword mappings [2,15–17].

As a human endeavour, manual literature curation is imperfect, prone to errors in interpreting published experimental results or in choosing applicable ontology terms. In particular, the language used in publications is often less specific, or more prone to multiple interpretations, than the precisely defined ontology terms used in annotations. Furthermore, because manually curated annotations are widely propagated to support computed annotations, any inaccuracy in core manual annotation risks being transferred and amplified. Efficient ways to identify and correct errors are therefore highly valuable.

GO and model organism database (MOD) curators have developed a set of best practices to guide manual annotation, encompassing recommendations for interpreting various experimental results, selecting appropriate GO terms, applying evidence, and using annotation extensions [8,18,19]. Once created, annotations are subject to a series of automated quality control (QC) checks that flag errors for correction, such as incorrect term–evidence combinations, missing metadata or file format problems [3]. Nevertheless, there is still ample scope for additional QC measures to improve the accuracy of the GO annotation corpus. Accordingly, we have developed a novel approach to annotation QC based on our observations of patterns of co-occurrence of different biological process terms used to annotate the same genes.

In biology, each gene may be involved in a wide variety of processes, and some have multiple functions; these are represented in GO as multiple annotations for a single gene. Owing to spatial, functional or temporal constraints, however, certain combinations of functions or processes are not likely to be carried out by the same genes. We can therefore identify pairs of GO terms that are unlikely to be correctly annotated to the same genes, and thus provide a flag for potential misannotation. This work describes the development and initial implementation of a protocol that generates co-annotation QC rules from the identified pairs of GO terms to which the same gene should not be annotated, and then applies the rules in QC procedures to detect and correct annotation errors, and to prevent new occurrences of similar errors, thus yielding a higher quality annotation corpus.

2. Methods

2.1. Term Matrix annotation query tool

For each pair of GO terms analysed, annotations were retrieved from the GO database by querying for gene products annotated to 'Term1 AND Term2' directly or by transitivity (i.e. inferred over transitive relations in the ontology; by default, *is_a* and *part_of* are included). We developed a new tool, Term Matrix, which queries all pairwise combinations of a specified set of GO terms. Users can filter annotations by organism or annotated entity type (gene, protein, ncRNA, etc.) and can opt to include or exclude the regulates relations (regulates, positively_regulates, negatively_regulates) when traversing the GO graph to retrieve annotations inferred by transitivity. Results are displayed in a grid-based view (the 'matrix') that shows the number of gene products annotated to each pair of GO terms. Clicking the annotation count retrieves the annotation details for manual inspection.

Term Matrix uses the JavaScript D3 library. The code is released under the BSD 3-Clause 'New' or 'Revised' License, the same as the parent AmiGO application [20]. The tool works by querying the AmiGO Solr index, which uses precomputed graph closures that enable fast calculation of intersection counts for any term pair. Term Matrix is available directly [21], and accessible from the GO tools menu on the GO website [22].

2.2. Annotation and ontology review

For pairs of GO terms with few co-annotated gene products—defined operationally as cases where shared gene products represent only a small fraction of the total annotated to either single term—annotations and the cited sources were manually inspected to identify errors in manual literature curation or in mappings used to generate automated annotation. Where specific annotations appeared correct, the ontology was inspected for erroneous relationships.

We conducted several case studies, described below, to assess the effectiveness of our annotation validation process; the outcomes of the studies are discussed in the Results section.

Table 1. Rule file format. (Two mandatory columns contain the GO identifiers (IDs) for the pair of mutually exclusive terms, and remaining columns allow optional identifiers for exceptions to the rule (see 'Allowable annotation overlaps' in the main text). For example, line 1 consists only of 'G0:0006399 G0:0006457' in columns 1 and 2, and states that the GO terms 'tRNA metabolic process' (G0:0006399) and 'protein folding' (G0:0006457) should not both be associated with a single gene. Column 3 may contain one or more pipe-separated IDs for GO terms that allow correct use of an otherwise mutually exclusive pair. In line 2, 'G0:0006399 G0:0006310 G0:0045190' states that genes may be annotated to both 'tRNA metabolic process' (G0:0006310) only if they are annotated to 'isotype switching' (G0:0045190). Similarly, column 4 allows identifiers for individual gene products or for specific PANTHER families that cover entire orthologous groups, where annotation to both terms in a pair has been confirmed as accurate. In line 3, 'G0:0002181 G0:0006605 WB:WBGene00006946' states that *C. elegans prx-10*, but not other genes, may be annotated to both 'cytoplasmic translation' (G0:0002181) and 'protein targeting' (G0:0006605) owing to a tandem gene fusion in *C. elegans*.)

Term1	Term2	excepted GO term	excepted gene
G0:0006399	G0:0006457		
G0:0006399	G0:0006310	G0:0045190	
G0:0002181	G0:0006605		WB:WBGene00006946

2.3. Fission yeast genome-wide annotation evaluation

Schizosaccharomyces pombe (fission yeast) annotations were evaluated at intervals (approximately biannually) over nine years. At each point, annotations to the then-current fission yeast GO slim [23]—a subset of GO BP terms (usually about 40– 50) selected to optimize coverage of informative cellular-level processes—were retrieved and assessed as described above. Before the Term Matrix tool became available, annotations to Term1 AND Term2' combinations were retrieved by querying fission yeast annotations locally in PomBase [24] (or its predecessor, GeneDB). Queries included annotations propagated over the *is_a, part_of* and *regulates* relations in the go-basic version of the ontology [25]. Annotations were corrected, and queries re-run, iteratively.

2.4. Cohesin complex annotation case study

We retrieved annotations to the GO CC term 'cohesin complex' (GO:0008278), a complex required for chromosome cohesion, combined with each of 35 GO BP terms, for all species in the GO database. Queries included the *is_a*, *part_of* and *regulates* relations for BP ontology traversal.

2.5. Cross-species Gene Ontology subset case study

For cross-species analysis, we combined each of five selected terms ('amino acid metabolism' (GO:0006520), 'cytoplasmic translation' (GO:0002181), 'ribosome biogenesis' (GO:0042254), 'tRNA metabolism' (GO:0006399) and 'DNA replication' (GO:0006260)) with each term in a subset of 40 of the fission yeast GO slim BP terms. For six species (*S. pombe, Saccharomyces cerevisiae, Caenorhabditis elegans, Drosophila melanogaster, Mus musculus* and *Homo sapiens*), we retrieved annotations in Term Matrix for each GO term combination, as described for fission yeast annotations. To avoid inclusion of genes involved in processes that have indirect effects, the *regulates* relations were not used for ontology traversal in this case study.

2.6. Rule generation for annotation validation

Co-annotation QC rules were generated using the annotations retrieved in Term Matrix for the cross-species case study described above. After the correction of annotation errors, term pairs with no annotated gene products in common (mutually exclusive processes) were used to establish a set of rules capturing 'Term1 is not usually coannotated with Term2' statements. Rules are expressed in a simple tab-delimited text format, as described in table 1. The set of rules that have been incorporated into GO's annotation validation pipeline [3] is available at GO's GitHub site [26], which also includes the runner code and additional tests and documentation [27]. Reports for the currently deployed GO release are available from 9 August 2018 onwards.

3. Results

3.1. Fission yeast genome-wide annotation evaluation

Schizosaccharomyces pombe has 5067 protein-coding genes, of which 4337 have annotation to a GO BP term more specific than the 'root' term ('biological process', GO:0008150) [28]. The depth and breadth of fission yeast annotation make it an excellent system for studying co-occurrence of BP annotations. PomBase, the *S. pombe* MOD, maintains the fission yeast GO slim, a BP GO subset that classifies 99% of fission yeast protein-coding genes of known biological process into broad categories. Pairs of terms from the fission yeast GO slim with co-annotations were evaluated over time and visualized as described in the Methods. We thus identified term pairs that are rarely used to annotate genes in common, and then inspected the annotations individually.

We observed that the number of annotated genes shared by GO term pairs reflected biology: whereas large intersections between gene sets such as those annotated to 'transcription' (GO:0006351) and 'chromatin organization' (GO:0006325) are readily explained, biologically unrelated processes such as 'tRNA metabolic process' (GO:0006399) and 'protein folding' (GO:0006457) tended to yield few or no shared genes. Figure 1 illustrates the scale of annotation changes over time using annotation matrix 'snapshots' based on data from 2012 and 2020 for 21 of the term pairs studied (before 2012, individual annotation error corrections were not systematically recorded). Individual annotation corrections derived from this analysis since 2012 are included in the electronic supplementary material, table S1. membrane organization cytokinesis transcription DNA templated DNA metabolic process carbohydrate metabolic process cellular amino acid metabolic process chromatin organization mitotic sister chromatid segregation cofactor metabolic process cytoplasmic translation cytoskeleton organization lipid metabolic process mRNA metabolic process mitochondrion organization nucleocytoplasmic transport protein catabolic process ribosome biogenesis signalling tRNA metabolic process transmembrane transport vesicle-mediated transport




Figure 1. Annotation matrices showing fission yeast annotations for 21 selected G0 term pairs in 2012 and 2020. Each row-column intersection off the diagonal shows the number of genes annotated to two different terms. Cells are colour-coded by number of co-annotated genes. Disputed phylogenetically-inferred annotations have been removed from the 2020 dataset.

3.2. Annotation error types

Our work correcting fission yeast annotation errors led us to identify several classes of systematic error.

(1) Annotation of indirect effects: in manual curation, incorrect annotations often arise when a phenotype is taken to mean that a missing/altered gene product normally participates directly in the process assessed, or measured, by the analysis, but is later shown to reflect a downstream effect of the mutation. For example, fission yeast Brr6 was originally thought to be involved in nucleocytoplasmic transport on the basis of the phenotype of the S. cerevisiae gene. Subsequent work showed that Brr6 in fact acts directly in nuclear envelope organization, and effects on nuclear transport lie downstream [28,29]. In light of the most up-to-date knowledge, annotating Brr6 to 'nucleocytoplasmic transport' (GO:0006913) would be misleading. Likewise, perturbed DNA replication (GO:0006260) can indirectly lead to problems with chromosome segregation (GO:0007059), owing to the presence of DNA structures that cannot be separated (e.g. [30]). A chromosome segregation phenotype alone therefore does not suffice to confidently annotate a gene product as involved in chromosome segregation. In more extreme cases, downstream effects of mutations can sometimes lead to erroneous annotation of genes that do not normally influence a process, even indirectly. Cell cycle arrest phenotypes often give rise to this type of error, because the arrest may result from mutations that cause problems that a functioning checkpoint can detect but not correct. For example, decreased expression of the ribosome processing protein SLBP results in slowed cell growth and an accumulation of cells in S phase. From these phenotypes, SLBP was erroneously annotated to terms 'DNA replication' (GO:0006260) and 'cell cycle phase transition' (GO:0044770), despite playing no role

in either process in a normally functioning cell. Indirect effects are frequently seen, and most at risk of misinterpretation, in high-throughput datasets where candidate genes may be annotated without data from follow-up validation experiments.

- (2) Term interpretation and usage: errors in manual curation can arise from misinterpretation of experimental results or the meaning of a GO term. For example, we found 12 examples of genes annotated to 'transmembrane transport' (GO:0055085) where 'nucleocytoplasmic transport' (GO:0006913) would instead be correct, because during nucleocytoplasmic transport the lipid bilayer is not traversed. Occasionally enzyme activities are misinterpreted; e.g. S. cerevisiae KTI1, an oxidoreductase involved in tRNA wobble uridine modification, was annotated to 'electron transfer activity' (GO:0009055). This MF term specifically represents the action of an electron acceptor and electron donor in an electron transport chain, and is linked directly to the biological process 'electron transport chain' (GO:0022900); it is more specific than the oxidoreductase activity of KTI1.
- (3) Mappings: because manually assigned experimental annotations provide the main source of data to create automated annotations, all types of annotation error described above can result in the incorrect association of GO terms to InterPro signatures (InterPro2GO mapping) [2,31] or UniProt keywords [2,32]. In addition, other error types specifically affect annotation derived from automated mappings. First, irrelevant terms can be propagated, either via matches to domains found in proteins from species in which a process, activity, or cellular location does not exist, or via transfer of a very specific GO term instead of a less precise, but more broadly applicable, GO term (in our study, 13 families had mappings which were only true for a subset of entries; these were excluded from the annotation error count). Second, mappings derived from protein family

membership can be affected by false positive family assignments.

- (4) Ontology structure: incorrect paths in the ontology can cause erroneous inferences to 'ancestor' terms from correct annotations to 'descendant' terms. For example, the parent 'citrulline biosynthetic process' (GO:0019240) has been removed from 'protein citrullination' (GO:0018101), because protein citrullination describes the conversion of an amino acid residue in a protein into citrulline, not the synthesis of free citrulline.
- (5) Advances in biology: older findings can be supplanted by new knowledge, especially paradigm shifts in biology. For example, the Elongator complex was long thought to act as a histone acetyltransferase (GO:0004402), based on assays that have since been shown to be artefacts (e.g. [33]). Instead, the Elongator complex is actually involved in tRNA modification (GO:0006400), and all observed phenotypes can be attributed to this role [34,35]. Annotations need to be adjusted to reflect this new knowledge.

For errors affecting automated annotations based on mappings (InterPro and SPKW), we report two counts. One represents errors found in the entire set of 800 million annotations provided by the Gene Ontology Annotation (GOA) project at EBI (hereafter the 'Gene Ontology Consortium (GOC) database'). The second refers to a filtered set of roughly 8 million annotations (the 'GOC database') with narrower taxonomic coverage used by the GO Consortium's tools, including AmiGO (the GOA database has annotations for 150 million gene products from almost 1.2 million species, whereas the GOC database covers 1.5 million gene products from 4600 species).

3.3. Allowable annotation overlaps

After correcting errors in manual annotations, mappings used for automated annotation, and ontology relationships, many GO term pairs had no annotated gene products in common. The exceptions all fall into one or more of the following types:

- (i) annotation to a term that is a descendant of both assessed terms. For example, 'pentose-phosphate shunt' (GO:0006098) has paths to both 'nucleotide metabolism' (GO:0009117) and 'carbohydrate derivative metabolism' (GO:1901135);
- (ii) gene products involved in regulatory pathways upstream of both processes, usually signalling pathways (GO:0007165), gene expression (GO:0010467) or protein catabolism (GO:0030163); and
- (iii) multifunctional gene products, tandem fusions and moonlighting proteins. For example, *S. pombe* Noc3 functions in both DNA replication (GO:0006260) and rRNA processing (GO:0006364).

3.4. Interspecies case studies

3.4.1. Cohesin complex

We next conducted two case studies to investigate whether the use of co-annotation analysis for annotation QC would hold for species other than the well-annotated fission yeast. In the first, we examined co-annotations to the GO CC term 'cohesin complex' (GO:0008278) with each of 35 selected GO BP terms.

Erroneous annotations fell into the same categories identified for fission yeast annotations. Figure 2 shows

co-annotation counts before and after corrections, and a breakdown of annotation errors by type and database. Across multiple MODs plus UniProt, 35 experimental annotations were deleted (listed in the electronic supplementary material, table S2). Finally, one InterPro2GO mapping affecting over 7000 computationally inferred annotations was removed (see electronic supplementary material, table S3).

3.4.2. Gene Ontology biological process subset


In the second cross-species study, we narrowed the number of species to six (fission yeast, budding yeast, worm, fly, mouse and human; see Methods), but broadened GO coverage to pairwise combinations of five core cellular level biological processes ('amino acid metabolism' (GO:0006520), 'cytoplasmic translation' (GO:0002181), 'ribosome biogenesis' (GO:0042254), 'tRNA metabolism' (GO:0006399) and 'DNA replication' (GO:0006260)) against a set of 40 core cellular level biological process GO terms (electronic supplementary material, table S4). As a result, 182 manual annotations were corrected or removed directly. Correcting 19 ontology paths affected over 45000 annotations in the GOC database and over two million annotations in the GOA database. Fifty-four InterPro2GO mappings were corrected, affecting over 5900 annotations in the GOC database and over 380 000 inferred annotations across all species in the GOA dataset (calculated from family size in Inter-Pro version 77). Over 1800 annotations present in both the GOC and GOA sets that are phylogenetically inferred for key GO species using the PAINT annotation transfer system [16] from 14 PANTHER protein families were corrected (see the electronic supplementary material, table S3 for InterPro2GO and PANTHER mapping corrections). Finally, two UniRule [36] and 41 UniProt keyword mappings were revised or deleted (electronic supplementary material, table S5). As for the fission yeast study, manual annotation corrections made for the BP slim analysis are included in the electronic supplementary material, table S1. Electronic supplementary material, table S6 lists ontology corrections and numbers of affected annotations.

3.5. A workflow for annotation quality control

Following successful detection and correction of annotation errors in our case studies, we have developed shared coannotation rules that form the basis of a pipeline for annotation QC. The 'Matrix QC' workflow is a multi-step, ongoing, and iterative process, summarized in figure 3.

(1) A set of GO term identifiers is used as input for the Term Matrix tool to provide visualization and access to genes with annotations shared between pairs of GO terms (annotation intersections). Early iterations use selected GO terms, and use the Term Matrix option that excludes regulates relations when traversing ontology paths (i.e. gene products annotated to a term that is connected to one or both queries via the regulates relation will not appear in the intersection set). Annotation outliers, defined as intersecting sets with low numbers of annotated gene products, are critically inspected for validity. Annotation errors are identified and corrected, usually by assessing the original experimental data. Table 2 summarizes the corrections we made to manual annotations, mappings and ontology paths as part of establishing the Matrix QC workflow. Annotation intersections which yield empty sets can





(b)

Figure 2. (a) For each of 35 G0 BP subset terms, the cumulative number of genes in all organisms annotated to both the BP term and the CC term 'cohesin complex' (G0:0008278) is shown for May 2016 and August 2019. (b) For each database, the table shows the number of annotation errors of each type identified and corrected.

be used to generate co-annotation QC rules of the form 'genes annotated to process A are not usually annotated to process B'.

- (2) New and existing annotations that violate annotation co-annotation QC rules are reported to contributing databases via standard GO Consortium QC pipelines.
- (3) Upon reviewing reported errors, the contributing database may either make corrections or provide evidence that validates annotations. For valid annotations in intersections, the co-annotation QC rules are extended to include additional specifications that will allow only valid annotations to pass (exceptions may be specified at the level of species, protein families or individual gene products). Rules can also be modified to account for new biological knowledge, for example by allowing co-annotation of specific sub-processes, or where the annotated gene product matches additional criteria such as being annotated to a particular molecular function or cellular component.

4. Discussion

4.1. Using co-annotation for quality control

Biological data can sometimes be subject to variable interpretation, and the state of biological knowledge is constantly changing, posing challenges for the accurate and up-to-date characterization and curation of genes and their products. We have developed a QC pipeline for GO BP annotation based on observed patterns of co-occurrence of GO terms used to annotate the same genes. Annotation to both of a selected pair of GO terms, designated 'annotation intersection', should occur only where the processes actually overlap, genes are shown to have multiple functions, or the same function is used in more than one process. We have corrected numerous errors in annotations and ontology relationships, generated rules describing annotation intersections expected to be null, and incorporated the rules into an iterative QC pipeline. The new system provides for the detection and correction of existing annotation errors, as well as prevention of similar errors entering the GO annotation corpus.

Our work demonstrates that the inspection of annotations co-annotated to multiple processes can identify annotation outliers, systematic mapping errors, and ontology problems for validation or correction. The incremental creation of coannotation QC rules covering all annotation space will create a robust mechanism for the validation and improvement of the annotation corpus over time, because potential errors will be identified, and the flagged annotations validated or corrected upon submission.

4.2. Propagating error correction

Errors in ontology relationships and in mappings between ontology terms and other classification systems such as Inter-Pro can introduce systematic errors in annotation datasets, as

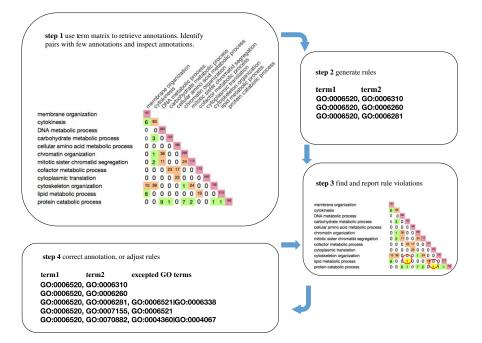


Figure 3. Intersection-based annotation quality control workflow. Step 1: Term Matrix retrieves annotations shared between pairs of GO terms. For term pairs with few annotations, both annotations and ontology are inspected, and errors corrected. Step 2: based on known biology, create co-annotation QC rules that disallow simultaneous annotation to term pairs ('NO OVERLAP' between annotation sets for the indicated terms). Step 3: re-run Term Matrix to find annotations that violate the rules; report to contributing databases for validation. Step 4: correct annotation errors, or amend rules to allow specific biologically valid exceptions.

Table 2. Error types. (Number of different errors of each type found in annotations and the ontology structure, and the number of annotations affected. ND, not determined.)

correction type	occurrences	entries affected
UniProt keyword to GO mapping	41	ND
UniPathway to GO mapping	2	ND
InterPro to GO mapping	55	>380 000
PAINT annotation	14	1818
ontology corrections (incorrect parent)		
affecting all annotations	19	>2 000 000
non-systematic manual annotation error		289

often every gene product annotated to a misplaced term, or associated with a particular domain or keyword, is affected. Systematic errors may also originate from experimentally supported annotations produced by curators, because these manually curated data are then used to develop mappings between GO and protein families, and in phylogenetic propagation. For example, experimental annotations assigned by MOD and UniProt curators are used to establish InterPro2GO mappings, and routinely propagated to orthologues across thousands of species by Ensembl Compara pipelines [37] and PAINT. Furthermore, widely propagated annotation errors affect common uses of GO data. For example, it has been demonstrated that new annotations can produce more informative results in enrichment analyses [12,38,39], so we expect that the removal of many incorrect annotations to a given term will similarly improve enrichments. Correcting widely propagated annotations thus results in improvements throughout the GO annotation corpus—affecting hundreds or even thousands of annotations—and correcting ontology errors also benefits analyses that use annotation datasets.

4.3. Future directions

In the present study, we created co-annotation QC rules for pairwise term combinations involving five GO BP terms that already had low numbers of annotations in intersections. We aim to extend the rules to cover more GO term pairs, and to accommodate all experimentally verified annotations found in intersections using increasingly specific rule exceptions. Although rule construction and the accompanying error correction procedure is time-consuming—because large numbers of potential violations need to be traced back to the original publication and evaluated, and the reasons for the apparent violation are often obscure—maintenance overhead is low once rules are established. Adapting co-annotation QC rules and exceptions to accommodate new biology takes comparatively little effort, and provides annotation quality benefits indefinitely.

Next, we will extend co-annotation QC rules to the MF and CC branches of GO, adding rules for pairwise combinations of terms within the MF and CC branches, and for pairs of terms from different branches. For example, a rule could identify cytosolic (CC) proteins that are annotated to DNA recombination (BP), or that a DNA-binding transcription factor activity (MF) is not a general transcription initiation factor activity (MF). We will also explore applications of co-annotation QC rules beyond error detection in existing annotations. For example, machine learning function prediction exercises may use our QC rules to constrain

predictions such that annotations that would violate rules are excluded.

We also anticipate that combining Term Matrix-based QC with novel GO annotation protocols will yield synergistic benefits. Our results to date indicate that, owing to downstream or pleiotropic effects, it is difficult to assign a direct role in a biological process to a gene product from a mutant phenotype without additional information. Additionally, it can often be challenging to discern when a gene product is directly involved in a biological process as opposed to having an impact on a process by perturbing an upstream process. Two recent innovations in GO annotation show great promise for minimizing such errors. First, the introduction of new relations to describe how a gene product is connected to a term (involved_in, acts_upstream_of, etc.), will allow curators to capture indirect annotations explicitly, and simultaneously provide a mechanism to filter when a set of direct annotations is desired. Second, the new gene product-GO term relations form part of the Gene Ontology Causal Activity Modelling (GO-CAM) [40] system, which uses OWL to represent how the molecular activities of gene products interconnect to carry out, and regulate, biological processes.

4.4. Conclusion

We envisage that the co-annotation rule-based QC procedure will help direct researchers to outstanding questions in molecular or cellular biology: annotations that appear to violate rules may indicate areas where available experimental results are inconsistent, requiring further experiments to resolve discrepancies, but some may identify interesting areas of biology where evolution has co-opted a single gene product for more than one task. Our work has built a co-annotation QC system into GO procedures that can readily be more widely implemented, thereby enabling curators and researchers to distinguish between new annotations that provide additional support for known biology and those that reflect novel, previously unreported connections between divergent processes. The co-annotation QC pipeline thus enhances GO not only by detecting and preventing annotation errors, but by highlighting advances in our understanding of biology.

Data accessibility. The GO ontology and annotation datasets are freely available from the Gene Ontology website (see the main downloads page [41]). All other data supporting this article have been uploaded as part of the electronic supplementary material.

Authors' contributions. V.W. conceived the project, generated annotation rules and wrote the initial draft; S.C. and C.J.M. developed Term Matrix; K.M.R. provided bioinformatic support for the fission yeast case study; V.W., A.L., S.R.E., D.P.H., K.V.A., H.A. and R.C.L. corrected annotation errors identified in the study; M.A.H. made extensive text revisions, and prepared the manuscript for submission; D.P.H., K.V.A. and P.G. corrected ontology errors; S.P. and M.F. provided SPKW mapping updates; M.F. and P.G. provided PAINT propagation updates. All authors contributed to the discussion of ideas and manuscript revisions, and read and approved the final manuscript.

Competing interests. The authors declare no competing interests.

Funding. V.W., A.L., M.A.H. and K.M.R. are supported by the Wellcome Trust via the PomBase project (grant no. 104967/Z/14/Z). S.C., S.R.E., D.P.H., K.V.A., P.G. and C.J.M. are funded via the GO resource, which is supported by the National Human Genome Research Institute (NHGRI) (grant no. U41 HG002273). S.R.E. is also funded by the NHGRI via the Saccharomyces Genome Database (grant no. U41 HG001315) and the Alliance of Genome Resources (grant no. U24 HG010859). K.V.A. is also funded via WormBase, which is supported by the NHGRI (grant no. U24 HG002223), the UK Medical Research Council (grant no. MR/S000453/1) and the UK Biotechnology and Biological Sciences Research Council (grant no. BB/P024602/1). H.A. is funded by the UK Medical Research Council (grant no. MR/N030117/1). R.C.L. is supported by Alzheimer's Research UK (grant no. ARUK-NAS2017A-1) and by the National Institute for Health Research UCL Hospitals Biomedical Research Centre. The GO Consortium, FlyBase (HA), Mouse Genome Informatics (DPH), the Saccharomyces Genome Database (SRE), and WormBase (KVA) are members of the Alliance of Genome Resources.

Acknowledgements. We thank Peter D'Eustachio for Reactome updates and the InterPro group for InterPro2GO mapping updates. We thank Nomi Harris for constructive comments on the manuscript. We also thank the many biocurators, editors and other members of the GO Consortium who have contributed to GO annotations and to the development of the Gene Ontology, and PomBase principal investigator Stephen G. Oliver for ongoing guidance and support of all PomBase activities.

Reference

- The Gene Ontology Consortium. 2000 Gene Ontology: tool for the unification of biology. *Nat. Genet.* 25, 25–29. (doi:10.1038/75556)
- The Gene Ontology Consortium. 2017 Expansion of the Gene Ontology knowledgebase and resources. *Nucleic Acids Res.* 45, D331–D338. (doi:10.1093/ nar/gkw1108)
- The Gene Ontology Consortium. 2019 The Gene Ontology resource: 20 years and still GOing strong. *Nucleic Acids Res.* 47, D330–D338. (doi:10.1093/ nar/qky1055)
- Smith B et al. 2005 Relations in biomedical ontologies. Genome Biol. 6, R46. (doi:10.1186/gb-2005-6-5-r46)
- Mungall C, Dietze H, Osumi-Sutherland D. 2014 Use of OWL within the Gene Ontology. *CEUR Workshop Proceedings* 1265, 25–36.
- Osumi-Sutherland D, Courtot M, Balhoff JP, Mungall CJ. 2017 Dead simple OWL design patterns. J.

Biomed. Semantics **8**, 18. (doi:10.1186/s13326-017-0126-0)

- W3C. 2020. Web ontology language (OWL). See https://www.w3.org/owl/.
- Huntley RP *et al.* 2014 A method for increasing expressivity of Gene Ontology annotations using a compositional approach. *BMC Bioinformatics* 15, 155. (doi:10.1186/1471-2105-15-155)
- Giglio M et al. 2019 ECO, the Evidence & Conclusion Ontology: community standard for evidence information. *Nucleic Acids Res.* 47, D1186–D1194. (doi:10.1093/nar/gky1036)
- Kunkle BW *et al.* 2019 Genetic meta-analysis of diagnosed Alzheimer's disease identifies new risk loci and implicates A, tau, immunity and lipid processing. *Nat. Genet.* 51, 414–430. (doi:10.1038/ s41588-019-0358-2)

- Kang M-G, Byun K, Kim JH, Park NH, Heinsen H, Ravid R, Steinbusch HW, Lee B, Park YM. 2015 Proteogenomics of the human hippocampus: the road ahead. *Biochim. Biophys. Acta* **1854**, 788–797. (doi:10.1016/j.bbapap. 2015.02.010)
- Lovering RC *et al.* 2018 Improving interpretation of cardiac phenotypes and enhancing discovery with expanded knowledge in the Gene Ontology. *Circ. Genom. Precis. Med.* **11**, e001813. (doi:10.1161/ CIRCGEN.117.001813)
- Stables MJ, Shah S, Camon EB, Lovering RC, Newson J, Bystrom J, Farrow S, Gilroy DW. 2011 Transcriptomic analyses of murine resolution-phase macrophages. *Blood* **118**, e192–e208. (doi:10.1182/ blood-2011-04-345330)
- 14. Hayles J, Wood V, Jeffery L, Hoe K-L, Kim D-U, Park H-O, Salas-Pino S, Heichinger C, Nurse P. 2013

A genome-wide resource of cell cycle and cell shape genes of fission yeast. *Open Biol.* **3**, 130053. (doi:10. 1098/rsob.130053)

- Burge S, Kelly E, Lonsdale D, Mutowo-Muellenet P, McAnulla C, Mitchell A, Sangrador-Vegas A, Yong S-Y, Mulder N, Hunter S. 2012 Manual GO annotation of predictive protein signatures: the InterPro approach to GO curation. *Database (Oxford)* 2012, bar068.
- Gaudet P, Livstone MS, Lewis SE, Thomas PD. 2011 Phylogenetic-based propagation of functional annotations within the Gene Ontology consortium. *Brief. Bioinform.* 12, 449–462. (doi:10.1093/bib/ bbr042)
- Skunca N, Altenhoff A, Dessimoz C. 2012 Quality of computationally inferred Gene Ontology annotations. *PLoS Comput. Biol.* 8, e1002533. (doi:10.1371/journal. pcbi.1002533)
- Balakrishnan R, Harris MA, Huntley R, Van Auken K, Cherry JM. 2013 A guide to best practices for Gene Ontology (GO) manual annotation. *Database* (*Oxford*) 2013, bat054. (doi:10.1093/database/ bat054)
- Poux S, Gaudet P. 2017 Best practices in manual annotation with the Gene Ontology. *Methods Mol. Biol.* 1446, 41–54.
- Carbon S, Ireland A, Mungall CJ, Shu S, Marshall B, Lewis S, AmiGO Hub, and Web Presence Working Group. 2009 AmiGO: online access to ontology and annotation data. *Bioinformatics* 25, 288–289. (doi:10.1093/ bioinformatics/btn615)
- 21. Gene Ontology. 2020 Term Matrix. See http://amigo. geneontology.org/matrix.
- Gene Ontoogy. 2020 Tools to browse, search, visualize and curate GO. See http://geneontology. org/docs/tools-overview/.

- PomBase. 2020 Fission yeast G0 biological process slim. See https://www.pombase.org/browsecuration/fission-yeast-bp-go-slim-terms.
- Lock A, Rutherford K, Harris MA, Hayles J, Oliver SG, Bähler J, Wood V. 2018 PomBase 2018: user-driven reimplementation of the fission yeast database provides rapid and intuitive access to diverse, interconnected information. *Nucleic Acids Res.* 47, D821–D827. (doi:10.1093/nar/gky961)
- 25. Gene Ontology. 2020 Download the ontology 2020. See http://geneontology.org/docs/download-ontology/.
- Gene Ontology. 2020 Shared annotation check rules 2020. See https://github.com/geneontology/sharedannotation-check/blob/master/rules.txt.
- Gene Ontology. 2020 Shared annotation check repository 2020. See https://github.com/ geneontology/shared-annotation-check.
- Wood V, Lock A, Harris MA, Rutherford K, Bähler J, Oliver SG. 2019 Hidden in plain sight: what remains to be discovered in the eukaryotic proteome? *Open Biol.* 9, 180241. (doi:10.1098/rsob.180241)
- Hodge CA, Choudhary V, Wolyniak MJ, Scarcelli JJ, Schneiter R, Cole CN. 2010 Integral membrane proteins Brr6 and Apq12 link assembly of the nuclear pore complex to lipid homeostasis in the endoplasmic reticulum. *J. Cell Sci.* **123**, 141–151. (doi:10.1242/jcs.055046)
- Escorcia W, Forsburg SL. 2017 Destabilization of the replication fork protection complex disrupts meiotic chromosome segregation. *Mol. Biol. Cell* 28, 2978–2997. (doi:10.1091/mbc. e17-02-0101)
- Mitchell A *et al.* 2015 The InterPro protein families database: the classification resource after 15 years. *Nucleic Acids Res.* 43, D213–D221. (doi:10.1093/ nar/gku1243)
- 32. The UniProt Consortium. 2017 UniProt: the universal protein knowledgebase. *Nucleic*

Acids Res. 45, D158–D169. (doi:10.1093/nar/ gkw1099)

- Wittschieben BO, Fellows J, Du W, Stillman DJ, Svejstrup JQ. 2000 Overlapping roles for the histone acetyltransferase activities of SAGA and Elongator *in vivo*. *EMBO J.* **19**, 3060–3068. (doi:10.1093/ emboj/19.12.3060)
- Huang B, Johansson MJO, Byström AS. 2005 An early step in wobble uridine tRNA modification requires the Elongator complex. *RNA* **11**, 424–436. (doi:10.1261/rna.7247705)
- Bauer F, Matsuyama A, Candiracci J, Dieu M, Scheliga J, Wolf DA, Yoshida M, Hermand D. 2012 Translational control of cell division by Elongator. *Cell Rep.* 1, 424–433. (doi:10.1016/j. celrep.2012.04.001)
- The UniProt Consortium. 2019 UniProt: a worldwide hub of protein knowledge. *Nucleic Acids Res.* 47, D506–D515. (doi:10.1093/nar/gky1049)
- Herrero J *et al.* 2016 Ensembl comparative genomics resources. *Database (Oxford)* 2016, baw053. (doi:10. 1093/database/baw053)
- Alam-Faruque Y *et al.* 2011 The impact of focused Gene Ontology curation of specific mammalian systems. *PLoS ONE* 6, e27541. (doi:10.1371/journal. pone.0027541)
- Kramarz B *et al.* 2020 Gene Ontology curation of neuroinflammation biology improves the interpretation of Alzheimer's disease gene expression data. *J. Alzheimers Dis.* **75**, 1417–1435. (doi:10.3233/JAD-200207)
- Thomas PD *et al.* 2019 Gene Ontology Causal Activity Modeling (GO-CAM) moves beyond GO annotations to structured descriptions of biological functions and systems. *Nat. Genet.* **51**, 1429–1433. (doi:10.1038/s41588-019-0500-1)
- 41. Gene Ontology. 2020 Downloads overview 2020. See http://geneontology.org/docs/downloads/.