

Edinburgh Research Explorer

Impact of the first COVID-19 pandemic wave on the Scottish Multiple Sclerosis Register population

Citation for published version:

Fernandes, PM, O'neill, M, Kearns, PKA, Pizzo, S, Watters, C, Baird, S, Macdougall, NJJ & Hunt, DPJ 2021, 'Impact of the first COVID-19 pandemic wave on the Scottish Multiple Sclerosis Register population', *Wellcome Open Research*, vol. 5, pp. 276. https://doi.org/10.12688/wellcomeopenres.16349.1

Digital Object Identifier (DOI):

10.12688/wellcomeopenres.16349.1

Link:

Link to publication record in Edinburgh Research Explorer

Document Version:

Publisher's PDF, also known as Version of record

Published In:

Wellcome Open Research

General rights

Copyright for the publications made accessible via the Edinburgh Research Explorer is retained by the author(s) and / or other copyright owners and it is a condition of accessing these publications that users recognise and abide by the legal requirements associated with these rights.

Take down policy

The University of Edinburgh has made every reasonable effort to ensure that Edinburgh Research Explorer content complies with UK legislation. If you believe that the public display of this file breaches copyright please contact openaccess@ed.ac.uk providing details, and we will remove access to the work immediately and investigate your claim.





RESEARCH ARTICLE

Impact of the first COVID-19 pandemic wave on the Scottish Multiple Sclerosis Register population [version 1; peer review: 3 approved]

Peter M. Fernandes ¹, Martin O'Neill², Patrick K.A. Kearns^{1,3}, Sinforosa Pizzo², Chrissie Watters², Stuart Baird², Niall J.J. MacDougall^{2,4}, David P.J. Hunt^{1,5}

⁵UK Dementia Research Institute, University of Edinburgh, Edinburgh, UK



First published: 25 Nov 2020, 5:276

https://doi.org/10.12688/wellcomeopenres.16349.1

Latest published: 25 Nov 2020, 5:276

https://doi.org/10.12688/wellcomeopenres.16349.1

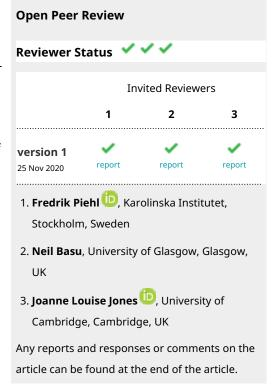
Abstract

Background: The impact of the coronavirus disease 2019 (COVID-19) pandemic on people with multiple sclerosis (MS) is a major current concern, in particular the risk of death. Here we describe the impact of the first wave of COVID-19 infections (Mar 2020-July 2020) on the Scottish MS Register (SMSR) population, a cohort of 4702 individuals with MS, all newly diagnosed in the past decade.

Methods: We established a clinician alert system, linking the SMSR with the Electronic Communication of Surveillance in Scotland (ECOSS). This allows identification of patients within this cohort who had a positive SARS-CoV-2 PCR test. The SMSR was also linked to death records from National Records Scotland.

Results: Of 4702 people with MS, 246 severe acute respiratory syndrome coronavirus 2 (SARS-CoV-2) PCR tests were performed, of which 17 were positive. The proportion of positive tests were similar to the general Scotland population (Observed PCR confirmed cases = 17, expected = 17.5, O/E = 0.97, 95% CI: 0.60 – 1.56, p=.90). Between 1 st March – 31st July 2020 12 individuals on the SMSR died, 5 of which were linked to COVID-19 (1 PCR confirmed, 4 clinical diagnoses without PCR confirmation). This number of COVID-19-related deaths was higher than expected (observed deaths = 5, expected deaths = 1.2, O/E = 4.03, 95% CI = 1.48 – 8.94, p=.01). All COVID-19-related deaths in the SMSR occurred in individuals with advanced disability (Expanded Disability Status Scale ≥7), and no deaths occurred in patients receiving disease modifying therapy (DMT) therapies.

Conclusion: In this nationally comprehensive cohort of MS patients diagnosed in Scotland within the past 10 years, we observed similar rates of PCR-confirmed SARS-CoV-2 infection compared to the general



¹Anne Rowling Clinic, Centre for Clinical Brain Sciences, University of Edinburgh, Edinburgh, UK

²Clinical & Protecting Health Directorate, Public Health Scotland, Edinburgh, UK

³Institute of Genetics and Molecular Medicine, University of Edinburgh, Edinburgh, UK

⁴Institute of Neurological Sciences, NHS Greater Glasgow and Clyde, Glasgow, UK

Scottish population, but a small number of excess COVID-19 related deaths. These deaths occurred in individuals with advanced disability who were not receiving DMTs.

Keywords

COVID-19, multiple sclerosis, MS, Scotland, SARS-CoV-2, mortality



This article is included in the Coronavirus (COVID-19) collection.

Corresponding author: David P.J. Hunt (david.hunt@igmm.ed.ac.uk)

Author roles: Fernandes PM: Conceptualization, Data Curation, Formal Analysis, Investigation, Methodology, Project Administration, Writing – Original Draft Preparation, Writing – Review & Editing; O'Neill M: Data Curation, Resources, Writing – Review & Editing; Kearns PKA: Formal Analysis, Software, Writing – Review & Editing; Pizzo S: Data Curation, Resources, Writing – Review & Editing; Watters C: Data Curation, Resources, Writing – Review & Editing; Baird S: Data Curation, Resources, Writing – Review & Editing; MacDougall NJJ: Conceptualization, Data Curation, Formal Analysis, Investigation, Methodology, Project Administration, Resources, Writing – Review & Editing; Hunt DPJ: Conceptualization, Data Curation, Formal Analysis, Funding Acquisition, Investigation, Methodology, Project Administration, Supervision, Writing – Original Draft Preparation, Writing – Review & Editing

Competing interests: No competing interests were disclosed.

Grant information: This work was supported by the Wellcome Trust through a Senior Research Fellowship to DPJH [215621, https://doi.org/10.35802/215621] and a PhD Training Fellowship for Clinicians to PMF [106359]. The funders had no role in study design, data collection and analysis, decision to publish, or preparation of the manuscript.

Copyright: © 2020 Fernandes PM *et al.* This is an open access article distributed under the terms of the Creative Commons Attribution License, which permits unrestricted use, distribution, and reproduction in any medium, provided the original work is properly cited.

How to cite this article: Fernandes PM, O'Neill M, Kearns PKA *et al.* Impact of the first COVID-19 pandemic wave on the Scottish Multiple Sclerosis Register population [version 1; peer review: 3 approved] Wellcome Open Research 2020, 5:276 https://doi.org/10.12688/wellcomeopenres.16349.1

First published: 25 Nov 2020, 5:276 https://doi.org/10.12688/wellcomeopenres.16349.1

Introduction

Coronavirus disease 2019 (COVID-19), caused by the severe acute respiratory syndrome coronavirus 2 (SARS-CoV-2), emerged in China in late 2019 and was declared a pandemic by the WHO in mid-March 2020^{1,2}. An important aspect of the public health response to COVID-19 has been the accurate identification of individuals at risk of severe COVID-19 outcomes, particularly those at high risk of death.

Multiple sclerosis (MS) affects over two million people worldwide and the impact and mortality of COVID-19 on people with MS is a source of major current concern. People with multiple sclerosis are potentially at risk of severe COVID-19 because they are receiving immunosuppressants, may develop significant disability and commonly have comorbidities. Equally, many individuals with MS are of working age and severe COVID-19 avoidance measures may cause social, mental and financial harm.

During the first wave of the COVID-19 pandemic guidelines were drawn up by national and international neurological and MS societies to advise people with MS of their risk of severe COVID-19 based on theoretical risks posed by immunotherapy, and evidence of respiratory and bulbar failure^{3,4}.

As the first wave of the pandemic has emerged, case series and registries of patient-reported and physician-reported COVID-19 in people with MS have enabled the identification of risk factors for severe COVID-19 outcomes⁵⁻⁸. These studies suggest that age, Expanded Disease Severity Score (EDSS) and comorbidities are risk factors for severe COVID-19⁵⁻⁸. These studies also suggest that some immunotherapies such as ocrelizumab may confer modest risk for severe COVID-19 outcomes, but most immunotherapies do not⁷. Such studies are important for identifying characteristics of affected individuals but rely on spontaneous reporting. There is a need to understand the impact of the pandemic in a representative cohort where cases are ascertained in an unbiased manner, with a focus on severe outcomes and death.

The Scottish MS Register (SMSR) is an NHS Scotland audit tool which has collected data on over 4500 newly diagnosed individuals with MS in Scotland since 2010. MS is a lifelong disease, with a clinical course typically lasting over 30 years. Therefore, the Scottish MS register is a nationally comprehensive, incident cohort of people with relatively early MS, in the first decade of disease. The SMSR can be linked to other healthcare databases across Scotland including infections and deaths.

In light of the recent COVID-19 pandemic, we linked data from the Scottish Multiple Sclerosis Register with the Electronic Communication of Surveillance in Scotland (ECOSS), a Scotland-wide surveillance tool for monitoring infections that are of clinical or public health importance. This flagging system allows neurologists across Scotland to be informed when people with MS under their care develop COVID-19, based

on a positive nasopharyngeal PCR test. In addition, linkage to Scottish death records from National Records Scotland was also performed during the period of the pandemic first

In this manuscript we report the findings from this surveillance system during the first wave of the COVID-19 pandemic in Scotland over the period 1st March – 31st July 2020.

Methods

Scottish MS Register: ethics and data governance

The research and governance framework of the SMSR has been previously described^{9,10}. The Scottish MS Register is an established Scottish national NHS audit, and as such does not require research ethics approval. The aim of the register, which was established in 2010, is to improve the NHS care of people with MS in Scotland. The aims, objectives, permissions and data governance of the SMSR are available from the Register site.

Patient information about how the data is collected and used is provided in the Patient Information Sheet.

Linkage to ECOSS and mortality databases

Following internal governance review, the ECOSS and SMSR databases were electronically linked in real-time, permitting patients appearing on both databases to be identified weekly using the Scottish national patient unique identifier system (the Community Health Identification number) starting March 1st 2020. Local neurologists were informed by the SMSR when a patient under their care had developed PCR confirmed SARS-CoV-2 infection, or had died. This information was used in the routine clinical care of the patient and neurologists fed back deidentified data to the SMSR. Deaths in the absence of a positive COVID-19 PCR results were determined to be COVID-19 related in the clinical judgement of the local clinical neurologist. Collated data was reviewed periodically during the pandemic.

Comparison of SMSR data with general Scottish population

The population structure of the SMSR was taken from https://www.msr.scot.nhs.uk/Reports/Dashboard-2020.html and was cross-referenced with national death records to exclude individuals who died prior to 1st March 2020.

National background rates of COVID-19, including mortality data, were identified from published PHS datasets. These age and sex-specific rates were used to estimate expected number of positive tests and deaths within the SMSR. COVID-19 test data were taken from the Public Health Scotland Weekly COVID-19 report dated August 2 and included the period 1st March – 31st July 2020¹¹. This contains information on all positive and negative nasopharyngeal COVID-19 tests carried through NHS Scotland laboratories and includes results from hospitals, GP practices, drive-through centres, mobile units, and home testing kits. Data on COVID-19 related deaths from

1st March to 31st July 2020 were obtained from the National Records of Scotland, defined as deaths occurring in any location where COVID-19 was recorded on the death certificate¹².

Statistical analyses

Statistical analyses were performed in R version 3.6.3 using package epiR version 1.0-15. Confidence intervals were approximated using the method of Rothman and Greenland assuming observed events to be Poisson variates and expected events invariate. Under the same assumptions, p values (H0: ratio of observed to expected = 1), were calculated by chi-squared test. Exact confidence intervals and hypothesis testing, where expected counts were low (\leq 5), were calculated using the mid-P exact method. For reporting statistical significance, the threshold (α) was set at 0.05.

Results

(i) PCR-confirmed SARS-CoV-2 cases within the SMSR Of the 4702 people diagnosed with MS since 2010 on the SMSR, 246 (5.2%) underwent SARS-CoV-2 PCR testing during the first wave. Over the same period, 6.7% of the Scottish

population underwent testing. Of the 246 SARS-CoV-2 PCR tests carried out in the SMSR population, 17 (6.9%) were positive (Figure 1). The number of SARS-CoV-2 PCR-confirmed tests we observed in the SMSR was similar to the number expected, based on Scotland-wide testing data. (Table 1, observed =17, expected = 17.5 (O/E = 0.97, 95% CI: 0.60 - 1.56), X^2 (d.f. = 1) = 0.014, p=0.90).

(ii) COVID-19-associated deaths within the SMSR

Given that the proportion of PCR-confirmed cases were similar between the SMSR and the general population, we next asked whether there were differences in COVID-19 related mortality. During the first pandemic wave 12 deaths of individuals on the SMSR were recorded, 5 of which were identified to be COVID-19 related. This observed number of COVID-19-related deaths in the SMSR cohort is higher than expected, based on COVID-19 related death rate in the general Scottish population over the same time period. (Table 2, observed COVID-19 related deaths = 5, expected COVID-19 related deaths 1.2, O/E = 4.03, 95% CI = 1.48 - 8.94, p=0.01 (mid-P exact)). One individual died after positive PCR-confirmation, and

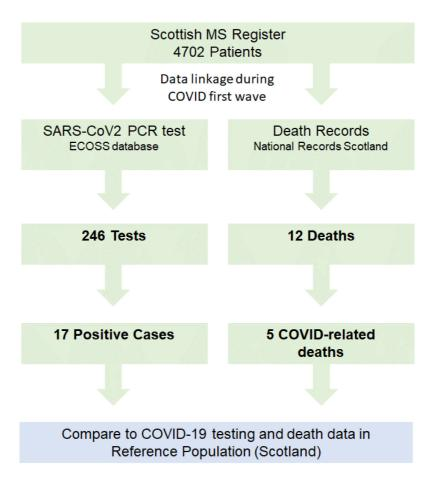


Figure 1. Overview of Scottish Multiple Sclerosis (MS) Register coronavirus disease 2019 (COVID-19) surveillance system. SARS-CoV2: severe acute respiratory syndrome coronavirus disease 2019, ECOSS: Electronic Communication of Surveillance in Scotland.

Table 1. Number of PCR-confirmed SARS-CoV2 positive cases in Scottish MS Register March 1st 2020 – 31st July 2020, compared to Scotland-wide SARS-CoV-2 positive PCR test results.

Sex	Age	SMSR population	Positive COVID-19 tests in Scotland (per 1000 population)	Expected positive COVID-19 tests in SMSR	Observed positive COVID-19 tests in SMSR	O/E (95% CI)
Female	15-44	1524	3.54	13.8	13	
	45-64	1494	4.89			
	65-84	261	4.25			
Male	15-44	647	1.59	3.7	4	
	45-64	659	3.14			
	65-84	116	5.06			
Total				17.5	17	0.97 (0.60 - 1.56) p=0.90

MS: Multiple Sclerosis, SARS-COV-2: Severe acute respiratory syndrome coronavirus 2, SMSR: Scottish MS Register, COVID-19: coronavirus disease 2019, O/E: observed/expected

Table 2. Number of COVID-19 related deaths in Scottish MS Register March 1st 2020 – 31st July 2020, compared to Scotland-wide results.

Sex	Age	SMSR population	COVID-19 deaths in Scotland (per 1000 population)	Expected COVID-19 deaths in SMSR [†]	Observed COVID-19 related deaths in SMSR	O/E (95% CI)
Female	15-44	1524	0.01	0.71	2	
	45-64	1494	0.16			
	65-84	261	1.76			
Male	15-44	647	0.01	0.52	3	
	45-64	659	0.31			
	65-84	116	2.70			
Total				1.24	5	4.03 (1.48 – 8.94) p=0.01

[†]Unrounded values sum to total.

 $MS: Multiple \ Sclerosis, SMSR: Scottish \ MS \ Register, COVID-19: coronavirus \ disease \ 2019, O/E: observed/expected$

4 died of clinically suspected COVID-19 but were not tested. The timings of these deaths relative to the wave of COVID-19 attributable deaths in Scotland are shown in Figure 2.

In light of the observed excess of COVID-19-related deaths over and above the general population we collated clinical information fed back to the SMSR about COVID-19 attributable deaths. Within the SMSR cohort, all five patients who died due to COVID-19 had advanced disability (EDSS≥7) and none were receiving disease modifying therapies.

Discussion

Using the Scottish MS Register COVID-19 surveillance system, we found that the proportion of SMSR with PCR-confirmed SARS-CoV2 infection was similar to that of the general

Scottish population. However, we observed 5 deaths linked to COVID-19, when ~1 death was expected, based on the Scottish reference population. These deaths all occurred in patients with advanced disability and no patients receiving immunotherapy died.

The SMSR was established in 2010 to capture all incident MS cases in Scotland. The register therefore has the advantage of being nationally comprehensive and captures data from individuals who are in the first decade of the disease, who will have lower disability scores, and higher immunotherapy treatment rates than the prevalent population¹³.

Our data provide particular insight into the impact of COVID-19 on mortality within the SMSR and suggest that

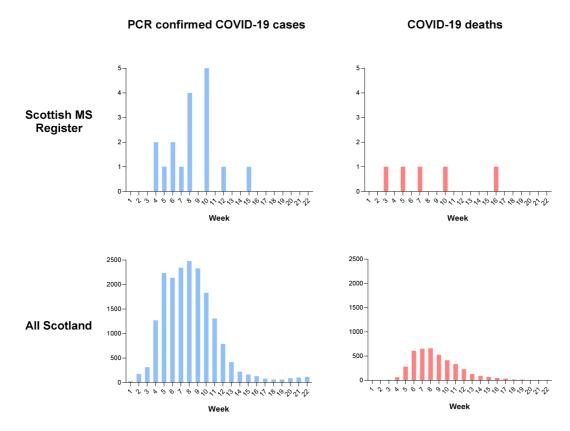


Figure 2. PCR-confirmed severe acute respiratory syndrome coronavirus 2 (SARS-CoV-2) cases and coronavirus disease 2019 (COVID-19) related deaths during the first pandemic wave. PCR-confirmed SARS-CoV2 cases (blue) and COVID-19-related deaths (red) within the Scottish Multiple Sclerosis (MS) Register (top) and Scottish population (bottom). Cases are described in weeks, beginning 1st March 2020 (week 1) and ending the week 26th July 2020.

this burden is falling upon patients with advanced disability. However, our analysis has a number of important limitations. Firstly, during the majority of the time period covered by this analysis, SARS-CoV2 PCR swab testing was restricted to a hospital setting or healthcare workers. Throughout the first wave of COVID-19 infection the availability of SARS-CoV2 PCR nasopharyngeal swab tests changed, as did the threshold for testing: initially only hospitalised patients were eligible for tests, followed by healthcare professionals, and finally widespread community testing was introduced. Therefore, many mild cases occurred in the community without PCR confirmation and would not be identified using this surveillance system. Secondly, while the ECOSS database is comprehensive, we cannot be sure that all cases are captured through record linkage, such as those having privately organised tests or not being tested at all. Thirdly, the data linkage described occurs within Scotland only and will not capture COVID-19 diagnoses or deaths outside Scotland. Finally, since the SMSR is primarily an audit tool, detailed clinical data such as severity scores and immunotherapy details are not currently collected across the SMSR.

Caution is also needed in interpretation of our observed versus expected analyses for COVID-19-related deaths because

of slight differences in ascertainment between SMSR and National Records Scotland. In the general Scottish population, a COVID-19-related death is defined by National Records of Scotland as a death which records COVID-19 on the death certificate. In the SMSR population, a death was recorded as COVID-19-related by the neurologist.

These results are consistent with an emerging body of evidence derived from other cohort and registry studies which suggest that the burden of severe COVID-19 is falling on individuals with advanced disability rather than those receiving immunotherapies^{5,6}. Our data do not permit quantification of the risk of death with individual immunotherapies since the SMSR holds only very limited data on the current DMT usage of the population, although over 60% of newly diagnosed patients in the SMSR are offered a DMT at the point of diagnosis⁹. While it is reassuring that no patients on DMTs in the SMSR cohort died of COVID-19 it is important to bear in mind that UK Government and Scottish Government advice was for all patients with MS to perform stringent social distancing during much of the period captured here.

These results may be relevant to informing the optimisation of COVID-19 avoidance measures for people with MS in

the event of future pandemic waves. In Scotland during the first wave of the pandemic, all patients with MS were advised to perform particularly stringent social distancing. In addition, people with MS who (i) had recently received treatment with alemtuzumab or cladribine or (ii) experienced bulbar or respiratory dysfunction, were advised to adopt even more stringent "shielding" measures. Our analysis is not intended to evaluate the complex risk-benefits outcomes of such interventions. However, it is clear that, within the SMSR cohort, those with advanced neurological disability are a particularly vulnerable population.

Conclusion

The number of confirmed SARS-CoV-2 infections in the SMSR were observed at a similar frequency to the general population. However, we observed a small number of excess deaths due to COVID-19 in people with MS compared to the general population. These deaths occurred in individuals with advanced disability who were not receiving immunotherapy. These results may help identify people with MS who are vulnerable to severe/fatal COVID-19.

Data availability

Source data

COVID-19 data

Scotland-wide COVID-19 PCR test data are available online from Public Health Scotland (https://publichealthscotland.scot/). The specific dataset used is the "Public Health Scotland Weekly Covid-19 Report August 9" (Supplementary Excel File, Tab = Positive AgeSexSIMD); https://beta.isdscotland.org/find-publications-and-data/population-health/Covid-19/Covid-19-statistical-report/. [Accessed: 16-Aug-2020]).

Scotland-wide COVID-19 related mortality data are available online from the National Records of Scotland (https://www.nrscotland.gov.uk/). The specific dataset used is the "Deaths

involving coronavirus (COVID-19) in Scotland Week 31"; https://www.nrscotland.gov.uk/files/statistics/covid19/covid-deaths-report-week-31.pdf. [Accessed: 16-Aug-2020].

Scottish MS Register

This dataset is held within Public Health Scotland (PHS). All personal details on the register are stored in accordance with Information Services Division (ISD) Guidelines. The most recent Scottish MS Register report and publicly available data are available from: https://www.msr.scot.nhs.uk/Reports/Dashboard-2020.html. Full details of data governance can be found here: https://www.msr.scot.nhs.uk/data.html

The information is collected by the hospital and is collated by the Information Services Division (ISD) at NHS Scotland. ISD has well established systems to protect the privacy of data held on patients and staff. The General Data Protection Regulation (GDPR), the Data Protection Act 2018 and Public Benefit and Privacy Panel for Health & Social Care (PBPP) Guidelines. Application for access to data from the SMSR can be made to nss.isdscottishmsregister@nhs.net. No identifiable information will be passed to any individual or organisation outwith the National Health Service.

Acknowledgements

We wish to thank consultant neurologist representatives of each health board in Scotland: Govind Chavada (NHS Ayrshire and Arran), David Hunt (NHS Lothian), David Simpson (NHS Borders), Tim Soane, Katy Murray (NHS Forth Valley), Uwe Spelmeyer (NHS Fife), Elizabeth Visser (NHS Grampian), Paul Gallagher (NHS Greater Glasgow and Clyde), Ondrej Dolezal (NHS Dumfries and Galloway) and Briony Waddell (NHS Tayside). The SMSR was originally led by Dr Belinda Weller.

References

- World Health Organization: Statement on the second meeting of the International Health Regulations (2005) Emergency Committee regarding the outbreak of novel coronavirus (2019-nCoV). 2020. Reference Source
- World Health Organization: World Health Organization COVID-19 Timeline.
 [Accessed: 15-Sep-2020].
 Reference Source
- Coles A; MS Advisory Group: ABN guidance on the use of disease-modifying therapies in Multiple Sclerosis in response to the COVID19 pandemic. 2020. [Accessed: 03-Aug-2020]. Reference Source
- MS International Federation: The coronavirus and MS updated global advice. 2020. [Accessed: 15-Sep-2020]. Reference Source
- Louapre C, Collongues N, Stankoff B, et al.: Clinical Characteristics and Outcomes in Patients With Coronavirus Disease 2019 and Multiple Sclerosis. JAMA Neurol. 2020; 77(9): 1079–1088.
 PubMed Abstract | Publisher Full Text | Free Full Text
- Sormani MP; Italian Study Group on COVID-19 infection in multiple sclerosis: An Italian programme for COVID-19 infection in multiple sclerosis. Lancet Neurol. 2020; 19(6): 481–482. PubMed Abstract | Publisher Full Text | Free Full Text
- 7. Sormani MP, De Rossi N, Schiavetti I, et al.: Disease Modifying Therapies and

- COVID-19 Severity in Multiple Sclerosis. 2020. Publisher Full Text
- Evangelou N, Garjani A, dasNair R, et al.: Self-diagnosed COVID-19 in people with multiple sclerosis: a community-based cohort of the UK MS Register. J Neurol Neurosurg Psychiatry. 2020; jnnp-2020-324449.
 PubMed Abstract | Publisher Full Text
- Public Health Scotland: Scottish Multiple Sclerosis Register National Report 2020. 2020.
 Reference Source
- Kearns PKA, Paton M, O'Neill M, et al.: Regional variation in the incidence rate and sex ratio of multiple sclerosis in Scotland 2010-2017: findings from the Scottish Multiple Sclerosis Register. J Neurol. 2019; 266(10): 2376-2386. PubMed Abstract | Publisher Full Text | Free Full Text
- Public Health Scotland: Public Health Scotland Weekly Covid-19 Report
 August 9 (Supplementary Excel File, Tab = Positive AgeSexSIMD). [Accessed: 16-Aug-2020].
 Reference Source
- National Records of Scotland: Deaths involving coronavirus (COVID-19) in Scotland Week 31. 2020; [Accessed: 16-Aug-2020].
 Reference Source
- Mackenzie IS, Morant SV, Bloomfield GA, et al.: Incidence and prevalence of multiple sclerosis in the UK 1990-2010: A descriptive study in the General Practice Research Database. J Neurol Neurosurg Psychiatry. 2014; 85(1): 79–84.
 PubMed Abstract | Publisher Full Text | Free Full Text

Open Peer Review

Current Peer Review Status:







Version 1

Reviewer Report 04 February 2021

https://doi.org/10.21956/wellcomeopenres.17978.r41940

© 2021 Jones J. This is an open access peer review report distributed under the terms of the Creative Commons Attribution License, which permits unrestricted use, distribution, and reproduction in any medium, provided the original work is properly cited.



Joanne Louise Jones 匝



Department of Clinical Neurosciences, University of Cambridge, Cambridge, UK

This very clearly written report describes rates of Covid infection, and Covid-related mortality, in individuals with multiple sclerosis (MS) on the Scottish MS Register (SMSR) during the first wave of Covid infections (March 2020-July 2020).

The study concludes that individuals on the SMSR had similar rates of PCR-confirmed SARS-CoV2 infections as the general population. But that there was a small number of excess Covid-related deaths (n=5), all of which occurred in individuals with advanced disease and high levels of disability (EDSS >7.0), who were not receiving DMTs. These findings agree well with other reports. The main strength of this study is the unique SMSR resource, and how this was linked by the research team to an electronic surveillance system for SARS-CoV2 testing results, as well as deaths reported to the National records registry.

As pointed out by the authors, the study has a number of limitations (most of which are beyond the control of the research team), including:

- 1. Limited PCR testing during the first wave (meaning that mild community cases would not have been identified) and the fact that 4 out of the 5 Covid-related deaths were diagnosed clinically. It is also unclear to me why Covid-relatedness for the SMSR cohort was determined by a neurologist rather than by the death certificate (as would be the case for the general population). This may have introduced bias.
- 2. Limited clinical details held by the SMSR (which is primarily an audit tool) for example regarding use of DMTs, co-morbidities and level of disability. Given this, some caution must be applied when extrapolating these data to other clinical groups.
- 3. It would also have been interesting for the authors to speculate on how these data may have been influenced by the initial shielding guidance given to individuals with MS. For example, I am unsure if the authors have access to information regarding what proportion of the SMSR cohort would have been advised to shield. But if significant, the risks calculated in this manuscript may be an underestimate. It would also be interesting to know what proportion of patients with advanced disease were living in a care-home setting.

In conclusion, this is a very interesting paper that makes excellent use of a unique clinical resource (SMSR). It adds further weight to the argument that for further waves/future pandemics greater emphasis should be placed on protecting individuals with advanced MS and higher levels of disability.

Is the work clearly and accurately presented and does it cite the current literature? Yes

Is the study design appropriate and is the work technically sound? Yes

Are sufficient details of methods and analysis provided to allow replication by others? Yes

If applicable, is the statistical analysis and its interpretation appropriate?

Are all the source data underlying the results available to ensure full reproducibility? Yes

Are the conclusions drawn adequately supported by the results? $\forall \mathsf{es}$

Competing Interests: No competing interests were disclosed.

Reviewer Expertise: Immunology, T-regulatory cell biology, Tissue Immunity, Multiple Sclerosis, Autoimmunity, Clinical Trials.

I confirm that I have read this submission and believe that I have an appropriate level of expertise to confirm that it is of an acceptable scientific standard.

Reviewer Report 29 January 2021

https://doi.org/10.21956/wellcomeopenres.17978.r42356

© **2021 Basu N.** This is an open access peer review report distributed under the terms of the Creative Commons Attribution License, which permits unrestricted use, distribution, and reproduction in any medium, provided the original work is properly cited.



Neil Basu

Institute of Infection, Immunity & Inflammation, University of Glasgow, Glasgow, UK

A national epidemiological survey which aims to estimate the risk of COVID susceptibility and death in Multiple Sclerosis (MS) employing a national registry of early MS as its population frame.

Scotland enjoys, almost internationally, unique health care system data linkage capacities. The

joined up nature of their health care system and almost complete population coverage enables rapid comprehensive studies such as this. Its also heartening to see how these facilities can be used to immediately inform patient care as evidenced by the flagging system documented in this manuscript.

The analysis is a useful contribution which provides data which aligns with earlier, less comprehensive reports in this space.

With the rapid evolution of discovery in this space, it would be helpful for these finding to be contextualized with the most up-to-date extant literature.

More details regrading the clinical characteristics of the MS registry would be helpful to understand the prevalence of known COVID risk factors. Further, details of what proportion of patients fall into the UK government's extreme social isolation category would help assess whether the calculated risk is an underestimate.

Finally, given the known geographical risk factors for both MS and COVID (which conceivably could conflict), a future effort to match controls according to post code (a feasible undertaking) would enhance confidence around the risk estimates.

Is the work clearly and accurately presented and does it cite the current literature? Partly

Is the study design appropriate and is the work technically sound? Yes

Are sufficient details of methods and analysis provided to allow replication by others? Yes

If applicable, is the statistical analysis and its interpretation appropriate? $\ensuremath{\text{Yes}}$

Are all the source data underlying the results available to ensure full reproducibility? No

Are the conclusions drawn adequately supported by the results? Yes

Competing Interests: No competing interests were disclosed.

Reviewer Expertise: Epidemiology

I confirm that I have read this submission and believe that I have an appropriate level of expertise to confirm that it is of an acceptable scientific standard.

Reviewer Report 18 December 2020

https://doi.org/10.21956/wellcomeopenres.17978.r41595

© **2020 Piehl F.** This is an open access peer review report distributed under the terms of the Creative Commons Attribution License, which permits unrestricted use, distribution, and reproduction in any medium, provided the original work is properly cited.



Fredrik Piehl 🗓

Department of Clinical Neuroscience, Karolinska Institutet, Stockholm, Sweden

In this paper, Fernandes and co-workers report outcomes with Covid-19 in a Scottish MS population. A great deal of attention has been given to the possible impact of disease-modulatory treatments (DMT) for MS on COVID-19 outcomes. However, most existing data comes from spontaneous reports, constituting a limitation for extrapolating results on a population level. In this study, the Scottish MS registry (SMSR) was linked to an electronic surveillance system for Sars-CoV2 testing results, as well as deaths reported to the National Records registry. Top line results comprise a similar rate of positive Sars-CoV2 testing results as the general population, but increased mortality compared to age and sex matched controls. All five deaths reported occurred in individuals with a high disability level who were not currently treated with DMT. The authors correctly mention certain limitations with the study, such as that a relatively small proportion of individuals were tested for Sars-CoV2 with PCR, the reporting system for test results not covering testing in private clinics, the fact that four out of five deaths connected to Covid-19 were clinically diagnosed and that the SMSR does not include details on DMT and severity scores. In particular, without knowledge about disability levels and DMT status, caution must be exerted before extrapolating results to other populations that may be structured in a different way. In addition, the SMSR includes individuals being diagnosed with MS in the last decade. It is unclear to this reviewer if the coverage has been validated by some means. Also, the age structure of the reported population is quite high given the disease duration, likely reflecting a delay between disease onset and diagnosis. Only age and sex are reported for the five identified deaths, and other factors, such as co-morbidity and other concomitant treatments apart from DMTs, may also have been of relevance. Nevertheless, population-based studies, such as this, are still rare and the presentation of results, statistical methods and resulting conclusions are relevant given the available data.

Is the work clearly and accurately presented and does it cite the current literature? Yes

Is the study design appropriate and is the work technically sound?

Are sufficient details of methods and analysis provided to allow replication by others?

If applicable, is the statistical analysis and its interpretation appropriate? Yes

Are all the source data underlying the results available to ensure full reproducibility? $\mbox{\em Yes}$

Are the conclusions drawn adequately supported by the results?

Yes

Competing Interests: No competing interests were disclosed.

Reviewer Expertise: multiple sclerosis, clinical and experimental aspects, including treatments

I confirm that I have read this submission and believe that I have an appropriate level of expertise to confirm that it is of an acceptable scientific standard.