

# Herpetofauna of the Reserva Extrativista do Rio Gregório, Juruá Basin, southwest Amazonia, Brazil

Davi Lima Pantoja<sup>1\*</sup> and Rafael de Fraga<sup>2</sup>

- 1 Universidade de Brasília, Programa de Pós-Graduação em Ecologia. CEP 70910-900. Brasília, DF, Brazil.
- 2 Instituto Nacional de Pesquisas da Amazônia, Coordenação de Pesquisas em Ecologia. Av. Efigênio Salles, 2235. CEP 69060-020, Manaus, AM, Brazil.
- \* Corresponding author. E-mail: pantoja.davi@gmail.com

**ABSTRACT:** We present a checklist for reptiles and amphibians of the Reserva Extrativista do Rio Gregório, at the upper Juruá River basin, in the southwest Brazilian Amazonia. Using time-constrained searches, pitfall traps, vocalization, and accidental sightings, we recorded 84 species: 46 amphibians and 38 reptiles. Although analyses suggest still higher diversity, considering the short sampling time, relatively high species richness was documented, which reveals the relevance of this region for conservation. Species richness did not differ between upland and floodplain habitats. Species compositions were significant different between these habitat categories for amphibians and snakes, but not for lizards, suggesting some habitat preferences. Additionally, we found threatened and vulnerable species. We did not assess impacts of human activities on natural populations in RESEX do Rio Gregório, but since resident people have directly used natural resources (e.g. consuming turtles and modifying natural habitats), we recommend monitoring biodiversity to avoid negative impacts.

## INTRODUCTION

Species richness and composition are the most basic parameters used in describing biological communities, and important ecological theories have been developed based mainly on the number of species (*e.g.* MacArthur and Wilson 1963). Moreover, most diversity indices are richness-dependent and generally interrelated; therefore, although observed richness is not completely bias free (Beck and Schwanghart 2010) species richness is a convenient measure to contrast diversity among areas (Schluter and Ricklefs 1993). Therefore, accessing these attributes of biological communities helps guide decisionmaking for conservation initiatives and supports the construction of management plans for protected areas.

The Amazonia is the largest tropical rainforest in the world, extremely species rich (Mittermeier et al. 2003). The Brazilian Amazonia houses about 232 amphibian species, 94 lizards, 10 amphisbaenians, 149 snakes, 16 turtles, and four alligators (Avila-Pires et al. 2007). However, the known species richness is clearly underestimated, because new species are continuously described throughout the Amazon basin (e.g., Elmer and Cannatella 2008; Guayasamin et al. 2006; Miralles et al. 2006; Prudente and Passos 2010; Santos et al. 2008; Sturaro and Avila-Pires 2011). Likewise, we have limited knowledge about local and regional richness. For most species, geographical ranges are poorly known (see da Silva and Sites 1995; Vogt et al. 2001; Avila-Pires et al. 2009). Although some Amazonian regions have received attention (e.g. Central Amazonas, see Martins and Oliveira 1998; Lima et al. 2006; Vitt et al. 2008; Ilha and Dixo 2010), many others remain unsurveyed (Azevedo-Ramos and Galatti 2001), especially in the most remote areas such as western Brazilian Amazonia (Azevedo-Ramos and Galatti 2002; França and Venâncio 2010). Nevertheless, large areas are under an accelerated process of deforestation (Fearnside and Barbosa 2004; Fearnside 2005), which contributes enormously to species extinctions (Wilson 1997). Habitat loss through conversion of natural environments appears to be among the highest threats to biodiversity (Bruner *et al.* 2001).

Former studies have sought to map areas with the largest knowledge gaps and under the greatest threats, suggesting priority areas for conservation of Amazonian herpetofauna (Azevedo-Ramos and Galatti 2001; Vogt et al. 2001). Currently, creating protected areas is the most common emergency strategy for species and ecosystems conservation (Bruner et al. 2001; Balmford et al. 2002; Rodrigues et al. 2004; Garda et al. 2010), with great potential to protect the herpetofauna (da Silva and Sites 1995; Rodrigues 2005). Thus, overlapping those areas and listed priorities, coupled with efforts to survey unknown areas, have been stressed by experts as essential strategic actions in the implementation of conservation policies (Azevedo-Ramos and Galatti 2002). Compilation of accurate species lists and associated biogeographical data are the starting points for effective conservation planning (Nogueira et al. 2009b). In this context, we studied the species richness and composition of reptiles and amphibians in different physiognomies and environments of the Reserva Extrativista do Rio Gregório (RESEX do Rio Gregório), a protected area for sustainable use at the Juruá River Basin, a remote and poorly known region in Amazonia. As part of a larger study with reports for other biological groups, this research seeks to record baseline information on local biodiversity, in order to act as a framework for the management plan and to guide decision making in RESEX do Rio Gregório.

#### MATERIALS AND METHODS

## Study site

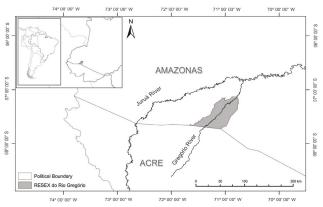
Extractive reserves, as defined by Brazilian law,

are protected areas whose rationale is to sustainably match direct anthropogenic use of natural resources and biodiversity conservation, so that biodiversity will not be lost for future generations. The use of this sustainable approach is a fundamental practice for natural environment protection, as well as the livelihood and culture of traditional residents (riverine people), who remain extractive as collectors, fishermen and hunters (AMAZONAS 2007).

The RESEX do Rio Gregório is an extractive reserve located in the municipalities of Eirunepé and Ipixuna, southwest Amazonas state (AM), northern Brazil (Figure 1). It has a central position in the Gregório River Basin, a right-bank tributary of the upper Juruá River, with 3,052.68 km<sup>2</sup>. To the north, the Coatá Stream and the Kulina indigenous land delimit the reserve. The southern edge is bounded by the political border of Acre state (AC), demarcated by two other protected areas: the Floresta Estadual do Mogno and the Floresta Estadual do Rio Gregório, also included in the direct/sustainableuse categories of protected areas by the Brazilian legislation. The watershed between the basins of the Gregório River and Eirú River delimits the eastern border, and finally, the western border is defined by the watershed between the basins of the Gregório River and other smaller tributaries of the Juruá River.

The general topography of the region is typical of Amazon lowlands, with lowland covered by dark redpodzolic soils (53.6%), cambisols (36.6%) and alluvial soils (9.8%). The reserve climate varies in a southeastnorthwest direction: in the southeast, there is at least a two-month dry season, and in the northwest, it rains throughout the year (AMAZONAS, 2010). Rainfall is quite high, 2,250 to 2,750 mm per year. Average temperature (24 to 26°C) and relative humidity (90 to 95%) vary little throughout the year. The predominant vegetation is open lowland rainforest, but there is also upland rainforest (Terra Firme), dense lowland rainforest, flooded forest with palm trees (buritizais), and secondary forest near riverine communities (for detailed information, see the management plan of RESEX do Rio Gregório, available in http://www.ceuc.sds.am.gov.br).

Large portions of the upper Juruá River are well preserved but poorly understood; the area also houses many riverine communities and indigenous residents. Experts signaled the lower Gregório River as one of the priorities for Amazonian herpetofauna conservation



**FIGURE 1.** Study site, Reserva Extrativista do Rio Gregório, a protected area in Amazonas state, southwest Amazonia, Brazil.

(Capobianco *et al.* 2001), classifying it as "area of extreme importance". In addition, the western region has been recognized as one of the richest Amazonian regions, supported by a region-wide edaphic mosaic, primarily as a consequence of the Andean uplift and its substrate supplies (Hoorn *et al.* 2010). This mega-diverse region has become rapidly colonized by humans but remains poorly understood scientifically. The RESEX do Rio Gregório was legally created by the state decree number 26,586 of April 25, 2007 as part of the Amazonas state system of protected areas (SEUC) and is managed by the Centro Estadual de Unidades de Conservação, a governmental agency.

## Data collection

Sampling was carried out during the transition between the wet and dry seasons, from 07 to 21 April 2009 using the following methods:

A) Pitfall traps with drift fences, PT (*sensu* Cechin and Martins 2000) – We used eight 10-bucket lines, equally divided between two sampling points. In each sampling point the buckets were buried eight meters apart from each other, arranged in approximately straight lines; distance between the lines ranged from 300 to 350 m, with two lines composed of 18-liter buckets and two lines alternating 18 and 60-liter buckets. We placed half of the lines in upland forest (*Terra Firme*) and half in lowland/floodplain forests (*Várzea*). In addition, a 0.5 m high plastic drift fence connected the buckets in each line. Data collection from these traps took place four consecutive days at each point. Our sampling effort was 40 buckets and 288 m of drift fences per day, during eight days (or [320 buckets + 2,304 m]•day).

B) Time-constrained search, TCS (*sensu* Crump and Scott - Jr. 1994) – We devoted three hours daily to this method, and different vegetation types (upland forest, lowland/floodplain, *igapó* (black water flooded forest), bamboo lowland-forest, margins of streams, *capoeira* (secondary forest), and anthropic/disturbed areas) were sampled. We used existing trails usually utilized by native hunters and rubber tappers, totaling 72 hours•person. We conducted these active-searches during day and night, but mainly at night, and mostly on foot, but also by boat when in flooded areas.

C) Vocalizations – This complementary method allowed for species records based on frog calls.

D) Accidental sightings – We also collected specimens randomly found.

E) Cooperation – Some specimens were collected by members of other thematic teams, working out their samples in the study area independently, but simultaneously.

We collected specimens under official license (Instituto Brasileiro do Meio Ambiente e dos Recursos Naturais Renováveis – IBAMA) / Sistema de Autorização e Informação em Biodiversidade – SISBIO permit nº 14032/518309) and deposited them in the herpetological collection of Instituto Nacional de Pesquisas da Amazônia – INPA (Manaus, AM, Brazil).

#### Data analysis

Sample-based accumulation curves were constructed for amphibians and reptiles, by rarefaction using the Mao

Tau index (Colwell *et al.* 2004), applied on abundance per species data, using records in time-constrained search sessions plus pitfall traps. Analyses were performed in the freeware EstimateS 8.20 (Colwell 2009).

We ran ANOVA two-factor models separately for amphibians, lizards, and snakes to test difference in species richness between upland and floodplain habitats. Because anthropic-disturbed areas were small, very close to the edges of forest and not seasonally flooded, species recorded in this habitat were included in the "upland" category. We then considered two habitat categories: floodplain habitats (flooded forest, *igapó* forest, margin of river, margin of stream, and river channel), and upland habitats (anthropogenic areas, and upland forest).

Dissimilarities were calculated using Bray-Curtis index to determine the variation in species composition between habitats (upland and floodplain). Dimensionalities were reduced by Nonmetric Multidimensional Scaling (NMDS) models independently for amphibians, lizards, and snakes based on a matrix of species abundance. Contrasts in species composition were displayed in two-dimensional graphics (Legendre and Legendre 1998), with points designated by habitat type where each species was found. These models were run only for those species recorded in time-constrained searches and pitfall traps, because collecting efforts using other methods were not standardized. Multivariate analysis was performed using R v2.13.0 (R Development Core Team 2010).

We considered scores produced by the first NMDS axis as factors to quantify the variation in species composition (Bray-Curtis applied on abundance per species matrices), and we tested differences between upland and floodplain habitats using ANOVA two-factor models, separately for amphibians, lizards and snakes. Boids *Boa constrictor* and *Eunectes murinus* were not included in these models, because they were recorded only through cooperation, and we have no accurate data on the habitats in which they were found.

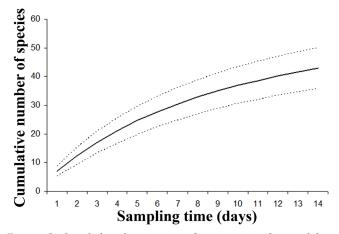
## **RESULTS AND DISCUSSION**

### Sampling

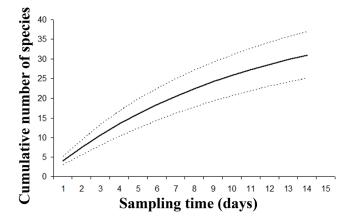
We recorded 84 species: 45 frogs (Anura), and one caecilian (Gymnophiona); one amphisbaenia (Amphisbaenidae), 15 lizards, and 18 snakes (Squamata); two alligators (Crocodylia); and two turtles (Testudines) (Table 1; Appendix 1-4). Rarefaction curves did not stabilize for neither amphibians (Figure 2) nor reptiles (Figure 3), which indicates that additional sampling efforts will add significant number of species for all groups surveyed. Anura had the highest observed species richness, followed by snakes and lizards. This is expected for amphibians since they are usually abundant, relatively easy to find, and because the Juruá Basin is known to house a rich and diverse frog fauna (Azevedo-Ramos and Galatti 2002; Souza 2009; Bernarde et al. 2011a). Moreover, considering the short sampling time, we recorded a relatively high number of snake species. However, rapid surveys like ours are usually not sufficient to adequately estimate species richness, especially for cryptic or low-detectable organisms, such as snakes.

Among amphibians, not surprisingly the most representative family was Hylidae (21 species), followed by





**FIGURE 2.** Sample-based species rarefaction curves for amphibian records in the Reserva Extrativista do Rio Gregório. Line represents the rarefied number of species per day, and dots are the correspondent standard errors.



**FIGURE 3.** Sample-based species rarefaction curves for reptile records in the Reserva Extrativista do Rio Gregório. Line represents the rarefied number of species per day, and dots are the correspondent standard errors.

Leptodactylidae and Strabomantidae (five species each), Bufonidae, Dendrobatidae, and Microhylidae (three), Leiuperidae (two), Aromobatidae, Ceratophryidae, and Pipidae (one). Hylidae, consisting mostly of treefrogs, is the most diversified amphibian family in Brazil (SBH 2010). The most representative lizard families were Polychrotidae and Gymnophthalmidae (four), followed by Sphaerodactylidae (three), Teiidae (two), Iguanidae, and Tropiduridae (one). The most representative family of snakes was Dipsadidae (seven), followed by Boidae, Elapidae, and Viperidae (three), and Colubridae (two).

The number of species recorded exclusively by pitfall traps accounted for 19% of total sample (N=16, Appendix 4), mainly represented by small leaf-litter frogs (e.g. Allobates sp., Edalorhina perezi, Engystomops freibergi, Leptodactylus hylaedactylus, Chiasmocleis bassleri, C. ventrimaculata, and Hamptoprhyne boliviana), and terrestrial lizards (e.g. Alopoglossus angulatus, Arthrosaura reticulata, Bachia peruana, B. flavescens, and Pseudogonatodes sp.). Most of these species have secretive habits, and their high camouflage capacity makes them less detectable by active search on a regular basis. Thus, the use of this method increases access to species composition (qualitative feature), and should be used even in rapid assessments and inventories. Although pitfall traps are not used to focus on aquatic species, we recorded Pipa pipa (an aquatic frog) using this method, which was possible by

flooding caused by rain during sampling. The genus *Pipa* has been recorded before in a similar situation (Garda *et al.* 2006).

# Species richness

Based on the short-term sampling, our results indicate high alpha-diversity in the Reserva Extrativista do Rio Gregório. This is especially true for amphibians, since we recorded 46 species versus 35 in Santarém, 41 in the Floresta Nacional de Caxiuanã, and 47 in Carajás, Pará (PA), 45 in Roraima (RR), 53 species along Madeira River, and 56 in Guajará-Mirim, Rondônia (RO) (Gordo 2003, and its citations), 43 for lower Purus / Solimões Rivers, 50 in Reserva Adolpho Ducke (Lima et al. 2006). The RESEX do Rio Gregório's high amphibian species diversity is even more noticeable considering our 14-day sampling effort, whereas sampling at the Reserva Adolpho Ducke, in Manaus, AM, occurred over a period of 20-plus years (Lima et al. 2006). França and Venâncio (2010) also used rapid sampling and recorded 59 species of amphibians in Boca do Acre, southwest of Amazonas state, but they conducted surveys during both dry and rainy seasons. Thus, greater sampling efforts may place the Gregório River basin among the areas of highest richness of amphibians in the Brazilian Amazonia. The high richness pattern at western Amazonia has already been stressed in evolutionary/ historical approaches considering the whole Neotropical region (Hoorn et al. 2010; Santos et al. 2009).

The richness of lizards (15 species) is probably undersampled in this study, especially considering local richness levels reported by previous studies. For instance, in southwest Amazonia 19 species were surveyed in Boca do Acre, AM (França and Venâncio 2010); 28 in Espigão do Oeste, RO (Macedo et al. 2008); 29 in Reserva Extrativista Riozinho da Liberdade, AC (Bernarde et al. 2011); 29 in Porto Walter, AC (Avila-Pires et al. 2009). In central Amazonia 35 species are known to live in the Reserva Adolpho Ducke (Vitt et al. 2008). In this study we did not record some expected genera probably due to insufficient trapping time, including Gymnophthalmidae cryptozoic lizards (e.g. Leposoma and Iphisa), usually caught only in pitfall traps. Likewise, Tupinambis (Teiidae) and Plica plica (Tropiduridae) occur in several Amazonian localities, but were not recorded. Therefore, further inventories are needed to access lizard richness in the RESEX do Rio Gregório.

Snakes are a very species-rich group within Amazonian Squamata. However, rapid sampling methods are often inefficient means of access to snake fauna. All of the Amazonian studies showing high local richness were conducted over the long term, involved large research teams, and included supplemental data supported by scientific collections. Some examples are: 56 species for Espigão do Oeste, RO (Bernarde and Abe 2006), 66 species for the region of Manaus, AM (Martins and Oliveira 1998), 69 in Floresta Nacional de Caxiuanã, PA (Prudente and Santos-Costa 2005), and 86 for eastern PA (Cunha and Nascimento 1993). Regardless, the relationship between sampling effort and species richness obtained for Gregório River is remarkable. Eighteen species in 14 days comprises a sampling rate of 1.23 species per day, which can be considered high, especially because snakes are cryptic animals, many species are hardly detected by visual search, and most adult specimens can avoid or escape pitfalls.

Unsurprisingly, alligators, turtles, amphisbaenians, and caecilians had the lowest species richness, as in most inventories in Amazonia. Turtles and alligators are eventually more abundant than other Amazonian herps, but both are actually the least diverse groups in the Brazilian Amazonia (Vogt et al. 2001). Only four species of alligators are currently known in the Brazilian Amazonia, two of them (Paleosuchus palpebrosus and P. trigonatus) are small sized and restricted to smaller streams (Rueda-Almonacid et al. 2007). Amphisbaenians and Caecilians have secretive habits, spending most of their lives in underground tunnels and in the litter interface. These features are major obstacles in surveying these groups, which require specific methods that we did not implement (e.g. excavation, specialized traps for turtles, etc.). Therefore, the sampling method partially explains the low diversity found for these groups, most of them still undersampled.

## Habitats

Considering only records based on standard methods (TCS + PT), we recorded twenty-six species in each category of habitat. Species richness did not differ between upland and floodplain habitats, for amphibians (ANOVA  $F_{126}$  = 1.483, P = 0.23), lizards (ANOVA  $F_{1,26}$  = 1.44, P = 0.24) and snakes (ANOVA  $F_{1,26}$  = 1.56, P = 0.23). Upland habitats have been pointed as usually richer in species of amphibians, as compared to flooded-lowland habitats (Gordo 2003). For reptiles, however, information on patterns of species richness is very scarce. Availability of information about Amazonian floodplain's herps is quite limited. Finer scales, such as ecological gradients, are better suited to determine patterns of habitat use because they contain more information about the local landscape factors that may affect species (Fraga et al. 2011). However, this approach demands time and funds that were not available for this study. Therefore, we chose a discrete scale, useful for a quick sampling approach.

Although species richness did not differ significantly between upland and floodplain habitats, we found some significant differences in species composition between these habitat categories. Twenty species of amphibians, four lizards and two snakes were recorded exclusively in upland habitats, whereas 15 amphibians, three lizards and eight snakes were recorded exclusively in floodplain habitats. On the other hand, four amphibians, six lizards and one snake shared both habitats (Table 1 and Figure 4). Additionally, we used the variation between scores produced by the first NMDS axis, and we found significant differences in species composition between upland and floodplain habitats for amphibians (ANOVA  $F_{1,33}$  = 16.52, P = 0.0002), and snakes (ANOVA  $F_{1.8} = 11.12$ , P = 0.01), but not for lizards (ANOVA  $F_{1.5} = 0.192$ , P = 0.68). The number of exclusive species and significant differences in species composition suggest some habitat preferences among herps in the RESEX do Rio Gregório, although less evident among lizards. Upland and floodplain forests are quite different considering physical structure, especially due to vegetation types and influence of water bodies. Spatial organization of herpetofauna communities may be

correlated with local features of the landscape, as has been demonstrated for amphibians (Menin et al. 2007), lizards (Nogueira et al. 2009a; Vitt et al. 2007) and snakes (Fraga et al. 2011). Although the two NMDS axes captured 42% of variation in species composition for amphibians (Figure 4A), 54% for lizards (Figure 4B) and 66% for snakes (Figure 4C), the spatial distribution of species along two NMDS axis (Bray-Curtis matrix) showed no clear species clusters based on habitat categories. The absence of clear clusters, and significant differences for lizards suggest random distribution of species across the landscape, or predominance of habitat-generalist species in the studied assemblage. The short sampling time or rough habitats categorization used prevents us from drawing strong conclusions on species use of habitats. Possibly, the scale at which we defined habitat is not compatible with the scale at which species use the available habitats. Indeed, habitat preference responds to a combination of contemporary/ local factors and historical/evolutionary constraints acting on species ecology (Losos 1996).

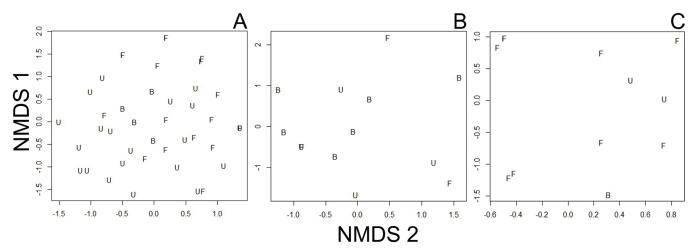
The relatively high number of species recorded near human habitation (22) may reflect sampling effort bias, but also suggests the presence of resilient species for both reptiles and amphibians. Some species potentially have adaptations that enable them to resist some anthropogenic environmental changes, although they are expected to occupy clearings and edges of undisturbed not seasonally flooded forests (*e.g. Leptodactylus hylaedactylus* and *Scinax ruber*). Typical examples are species that benefited from the increase of solar radiation coming from deforestation and human presence (Vitt and Colli 1994), like heliothermic lizard *Ameiva ameiva*, commonly observed in anthropic areas (Sartorius *et al.* 1999; Avila-Pires 2005).

## General comments

A high number of species is expected in southwest Amazonia, which also has a high potential to present undescribed species. Six species were identified to the level of genus only. Further studies should reveal their precise identification, potentially recognizing undescribed species. For instance, the South American leaf-toads *Rhinella margaritifera* belong to a species complex for which currently there are no morphological parameters

for safe taxonomic identification. Most species we found are assumed to have wide distribution in Amazonia, however some species are rarely recorded, and their range and ecology are barely known. The arboreal pitviper Bothriopsis bilineata is usually rare in samples, and few studies have reported records (e.g. Bernarde et al. 2011b), possibly because it occurs in low densities over a large area. However, it was considered relatively abundant in the Moa River, Cruzeiro do Sul, AC (Turci et al. 2009). In addition, we present the first records of Ameerega macero (Dendrobatidae) and *Liophis dorsocorallinus* (Dipsadidae) for the Amazonas state. Recent occurrences of these species in Brazil were restricted to the Acre state (e.g. Bernarde et al. 2011; França and Venâncio 2010). Our records supply complementary data to understand habitat use and geographical distribution of several species of Amazonian amphibians and reptiles.

We did not record any species listed in the Brazilian list of species threatened by extinction (Machado et al. 2008). However, the black caiman Melanosuchus niger and the yellow-spotted river turtle Podocnemis unifilis are regionally threatened throughout Amazonia (Rueda-Almonacid et al. 2007). Both species are listed in the IUCN Red List of Threatened Species (version 2.3) as lower risk and vulnerable, respectively (IUCN 2011). Among our records, all Testudines (Chelonoidis sp., and Podocnemis unifilis), Crocodylia (Caiman crocodilus, and Melanosuchus niger), Boidae snakes (Boa constrictor, Corallus hortulanus, and Eunectes murinus), and the Iguanidae lizard (Iguana *iguana*) are listed in the CITES Appendix II (CITES 2011). This Appendix makes reference to those species that could be threatened with extinction soon if trade is not closely controlled. In addition, different species occurred in upland and flooded forests, highlighting the importance to preserve different habitats, which should be considered when zoning the reserve. We did not assess impacts of hunting or any other human activities on biological populations in RESEX do Rio Gregório, however resident people directly use the natural resources in several ways. They promote conversion of natural habitats, and regularly consume turtles and their eggs. Monitoring biodiversity and the use of natural resources within this protected area should avoid negative impacts on its herpetofauna.



**FIGURE 4.** Dissimilarities in species composition in different habitats at the RESEX do Rio Gregório summarized in two Nonmetric Multidimensional Scaling (NMDS) axes for A – amphibians, B – lizards and C – snakes. F = flooded habitats; U = upland habitats; and B = both habitats.

**TABLE 1.** Species Checklist. Herpetofauna of Reserva Extrativista do Rio Gregório, southwest Amazonia, Brazil. Habitats: A= anthropogenic; FF= flooded forest; IG= igapó forest; MR= margin of river; MS = margin of stream; RC = river channel; UF = upland forest. Methods: AS = accidental sighting; CO = cooperation; PT = pitfall trap; TCS = time-constrained search; VO = vocalization.

	TAXON	HABITAT	METHOD	N
	Amphibia			
	Anura			
	Aromobatidae			
1-	Allobates sp.	UF	РТ	6
	Bufonidae			
2-	Rhaebo guttatus Schneider, 1799	А	CO	1
3-	Rhinella margaritifera (Laurenti, 1768)	A / FF / MS / UF	CO / PT / TCS / VO	34
4-	Rhinella marina (Linnaeus, 1758)	А	CO / TCS /VO	4
	Ceratophryidae			
5-	Ceratophrys cornuta (Linnaeus, 1758)	FF / UF	CO / TCS	3
	Dendrobatidae			
6-	Ameerega hahneli (Boulenger, 1884)	FF	AS / PT	5
7-	Ameerega macero (Rodriguez and Myers, 1993)	UF	CO	-
3-	Ameerega trivittata (Spix, 1824)	UF	AS	1
	Hylidae			
9-	Dendropsophus brevifrons (Duellman and Crump, 1974)	FF	TCS	2
10-	Dendropsophus leucophyllatus (Beireis, 1783)	А	TCS / VO	2
11-	Dendropsophus parviceps (Boulenger, 1882)	FF	TCS / VO	2
12-	Dendropsophus pin viceps (Boarenger, 1002)	FF	TCS / VO	5
13-	Hypsiboas boans (Linnaeus, 1758)	FF	TCS	2
14-	<i>Hypsibous bouns</i> (Infiniteus, 1730) <i>Hypsibous calcaratus</i> (Troschel, 1848)	FF	TCS / VO	2
15-	<i>Hypsibous curcur utus</i> (Hoschel, 1848) <i>Hypsibous cinereascens</i> (Boulenger, 1882)	FF	V0	-
15- 16-	Hypsibous cinereuscens (Boulenger, 1882) Hypsibous fasciatus (Günther, 1859)	FF	TCS	- 4
17-		FF		6
	Hypsiboas geographicus (Spix, 1824)		TCS / VO	
18-	Hypsiboas lanciformis (Cope, 1871)	A	TCS / VO	4
19-	Hypsiboas punctatus (Schneider, 1799)	A	TCS / VO	1
20-	Hypsiboas wavrini (Parker, 1936)	FF	TCS / VO	4
21-	Osteocephalus castaneicola Moravec et al., 2009	UF	TCS	1
22-	Osteocephalus taurinus Steindachner, 1862	FF	TCS	2
23-	Phyllomedusa bicolor (Boddaert, 1772)	FF / UF	VO	-
24-	Phyllomedusa palliata Peters, 1873	UF	TCS	1
25-	Scarthyla goinorum (Bokermann, 1962)	FF	TCS	3
26-	Scinax boesemani (Goin, 1966)	А	TCS	1
27-	Scinax garbei (Miranda-Ribeiro, 1926)	FF	TCS	2
28-	Scinax cf. nebulosus (Spix, 1824)	UF	TCS	1
29-	Scinax ruber (Laurenti, 1768)	А	AS / TCS / VO	4
	Leiuperidae			
30-	Edalorhina perezi Jiménez de la Espada, 1871	A / UF	РТ	3
31-	Engystomops freibergi (Donoso-Barros, 1969)	A / UF	РТ	4
	Leptodactylidae			
32-	Leptodactylus andreae (Müller, 1923)	А	TCS / PT	3
33-	Leptodactylus hylaedactylus (Boulenger, 1882)	UF	PT	1
34-	Leptodactylus pentadactylus (Laurenti, 1768)	UF	СО	1
35-	Leptodactylus petersii (Steindachner, 1864)	A / IG	TCS / PT	8
36-	Leptodactylus rhodomystax Boulenger, 1884	UF	TCS / PT	7
	Microhylidae		,	
37-	Chiasmocleis bassleri Dunn, 1949	UF	РТ	6
38-	Chiasmocleis ventrimaculata (Andersson, 1945)	UF	PT	1
39-	Hamptophryne boliviana (Parker, 1927)	UF	PT	2
	Pipidae	UI.	1 1	2
10	-	FF	PT	1
40-	Pipa pipa (Linnaeus, 1758)	11	۲I	1
	Strabomantidae	4 ( 77	maa / 5m	
41-	Oreobates quixensis (Jiménez de la Espada, 1872)	A / FF	TCS / PT	4
42-	Pristimantis fenestratus (Steindachner, 1864)	MS / FF	AS / TCS	5
43-	Pristimantis ockendeni (Boulenger, 1912)	UF	TCS	3
44-	Pristimantis sp. 1	UF	РТ	2
45-	Pristimantis sp. 2	FF	PT	1

TABLE 1. CONTINUED.

	TAXON	HABITAT	METHOD	N
	Gymnophiona			
	Caeciliidae			
46-	Caecilia sp.	UF	AS	1
10	Reptilia	01	115	1
	Squamata			
	Amphisbaenidae			
47-	Amphisbaena fuliginosa Linnaeus, 1758	А	AS	1
4/-	Gymnophthalmidae	А	AS	1
48-	Alopoglossus angulatus (Linnaeus, 1758)	FF / UF	РТ	6
40-				2
	Arthrosaura reticulata (O'Shaughnessy, 1881)	FF / UF	PT	
50-	Bachia flavescens (Bonnaterre, 1789)	FF / UF	PT	1
51-	Bachia peruana (Werner, 1901)	FF / UF	РТ	2
50	Iguanidae	A / MG	A.G. ( 1900	0
52-	Iguana iguana (Linnaeus, 1758)	A / MS	AS / TCS	2
	Polychrotidae		-	
53-	Anolis fuscoauratus D'Orbigny, 1837	FF	TCS	1
54-	Anolis nitens nitens (Wagler, 1830)	UF	TCS	1
55-	Anolis nitens tandai Avila-Pires, 1995	UF	CO	1
56-	Anolis trachyderma Cope, 1876	FF / UF	TCS	8
	Tropiduridae			
57-	Plica umbra (Linnaeus, 1758)	UF	PT	1
	Sphaerodactylidae			
58-	Gonatodes humeralis (Guichenot, 1855)	MS / MR / FF	AS	4
59-	Gonatodes hasemani Griffin, 1917	А	TCS / PT	3
60-	Pseudogonatodes sp.	FF	PT	
	Teiidae			
61-	Ameiva ameiva (Linnaeus, 1758)	А	TCS / CO	4
62-	Kentropyx altamazonica (Cope, 1876)	A / MS	TCS / CO	4
	Boidae			
63-	Boa constrictor (Linnaeus, 1758)	-	CO	1
64-	Corallus hortulanus (Linnaeus, 1758)	A / FF	CO / AS / TCS	3
65-	Eunectes murinus (Linnaeus, 1758)	-	CO	-
	Colubridae			
66-	Chironius multiventris Schmidt and Walker, 1943	A / UF	CO / TCS	2
67-	Drymoluber dichrous (Peters, 1863)	MS	TCS	1
	Dipsadidae			
68-	Dipsas catesbyi (Sentzen, 1796)	FF	TCS	1
69-	Helicops angulatus (Linnaeus, 1758)	MR	AS	1
70-	Imantodes cenchoa (Linnaeus, 1758)	FF	CO / TCS	2
71-	Liophis dorsocorallinus Esqueda, Natera, La Marca and Ilija-Fistar, 2005	A / FF	CO / TCS	2
72-	Philodryas argentea (Daudin, 1803)	, UF	CO	1
73-	Siphlophis compressus (Daudin, 1803)	FF	TCS	1
74-	Thamnodynastes pallidus (Linnaeus, 1758)	A	TCS	1
	Elapidae			
75-	Micrurus lemniscatus (Linnaeus, 1758)	FF	TCS / PT	2
76-	Micrurus spixii Wagler, 1824	RC	AS	1
77-	Micrurus surinamensis (Cuvier, 1817)	FF	TCS	1
	Viperidae		100	1
78-	Bothriopsis bilineata (Wied, 1825)	FF	TCS	1
79-	Bothrops atrox (Linnaeus, 1758)	A	AS / CO	3
80-	Lachesis muta (Linnaeus, 1756)	UF	CO	5 1
50-	Crocodylia	01	60	T
01	Alligatoridae	IC	TCC	
81-	Caiman crocodilus (Linnaeus, 1758)	IG	TCS	-
82-	Melanosuchus niger (Spix, 1825)	RC	CO	-
0.0	Testudines			
	Podocnemididae	20	20	
83-	Podocnemis unifilis Troschel, 1848	RC	CO	-
00	Testudinidae			

**ACKNOWLEDGMENTS:** We are very thankful to the Secretaria de Estado do Meio Ambiente e Desenvolvimento Sustentável do Amazonas (SDS), and Centro Estadual de Unidades de Conservação (CEUC) for logistical and financial support. Thanks to the riverine communities of Gregório River, who are the most directly affected by the Reserve's conservation and whose support proved essential for this study. They received us in their homes, assisted with the fieldwork, and supplied relevant, local information about the study sites. We also thank Frederico G.R. França, Paulo S. Bernarde, Fernanda P. Werneck, and one anonymous referee, for reviews and comments on the manuscript, Andrea A. Cavalcante for making the map of the study area, and Pamela K. Sertzen for reviewing the English.

#### LITERATURE CITED

- AMAZONAS. 2007. Unidades de Conservação do Estado do Amazonas. Manaus, AM: Secretaria de Estado do Meio Ambiente e Desenvolvimento Sustentável: SDS/SEAPE. 88 p.
- AMAZONAS. 2010. Plano de Gestão da Reserva Extrativista do Rio Gregório. Manaus, AM. Secretaria de Estado do Meio Ambiente e Desenvolvimento Sustentável. 285 p. Available in http://www.ceuc. sds.am.gov.br.
- Avila-Pires, T.C.S. 1995. Lizards of Brazilian Amazonia (Reptilia: Squamata). Zoologische Verhandelingen 299: 1-706.
- Avila-Pires, T.C., M.S. Hoogmoed and L.J. Vitt. 2007. Parte I: Herpetofauna da Amazônia; p. 14-43 In L.B. Nascimento and M.E. Oliveira (ed.). *Herpetologia no Brasil II*, Sociedade Brasileira de Herpetologia.
- Avila-Pires, T.C.S., L.J. Vitt, S.S. Sartorius and P.A. Zani. 2009. Squamata (Reptilia) from four sites in southern Amazonia, with a biogeographic analysis of Amazonian lizards. *Boletim do Museu Paraense Emílio Goeldi. Ciencias Naturais* 4(2): 99-118.
- Azevedo-Ramos, C. and U. Galatti. 2001. Relatório técnico sobre a diversidade de anfíbios na Amazônia brasileira; p. 79-88 *In* J.P.R. Capobianco, A. Veríssimo, A. Moreira, D. Sawyer, I. Santos and L.P. Pinto (ed.). *Biodiversidade na Amazônia Brasileira: Avaliação e Ações Prioritárias para Conservação, Uso Sustentável e Repartição de Beneficios*. São Paulo, SP: Estação Liberdade / Instituto Socioambiental.
- Azevedo-Ramos, C. and U. Galatti. 2002. Patterns of amphibian diversity in Brazilian Amazonia: conservation implications. *Biological Conservation* 103(1): 103-111.
- Balmford, A., A. Bruner, P. Cooper, R. Costanza, S. Farber, R.E. Green, M. Jenkins, P. Jefferiss, V. Jessamy, J. Madden, K. Munro, N. Myers, S. Naeem, J. Paavola, M. Rayment, S. Rosendo, J. Roughgarden, K. Trumper and R.K. Turner. 2002. Ecology - Economic reasons for conserving wild nature. *Science* 297(5583): 950-953.
- Beck, J. and W. Schwanghart. 2010. Comparing measures of species diversity from incomplete inventories: an update. *Methods in Ecology* and Evolution 1(1): 38-44.
- Bernarde, P.S. and A.S. Abe. 2006. A snake community at Espigão do Oeste, Rondônia, southwestern Amazon, Brazil. South American Journal of Herpetology 1(2): 102-113.
- Bernarde, P.S., R.A. Machado and L.C.B Turci. 2011a. Herpetofauna da área do Igarapé Esperança na Reserva Extrativista Riozinho da Liberdade, Acre – Brasil. *Biota Neotropica* 11(3):1-28.
- Bernarde, P.S., H.C. Costa, R.A. Machado and V.A. São-Pedro. 2011b. Bothriopsis bilineata bilineata (Wied, 1821) (Serpentes: Viperidae): new records in the states of Amazonas, Mato Grosso and Rondônia, northern Brazil. Check List 7(3): 343-347.
- Bérnils, R.S. 2010. (org.). Brazilian reptiles List of species. Electronic Database accessible at http://www.sbherpetologia.org.br/. Captured on February 21st, 2011.
- Bruner, A.G., R.E. Gullison, R.E. Rice and G.A.B. da Fonseca. 2001. Effectiveness of parks in protecting tropical biodiversity. *Science* 291(5501): 125-128.
- Capobianco, J.P.R., A. Veríssimo, A. Moreira, D. Sawyer, I. Santos and L.P. Pinto. 2001. Biodiversidade na Amazônia Brasileira: Avaliação e Ações Prioritárias para Conservação, Uso Sustentável e Repartição de Benefícios. São Paulo, SP: Estação Liberdade / Instituto Socioambiental. 540 p.
- Cechin, S.Z. and M. Martins. 2000. Eficiência de armadilhas de queda (pitfall traps) em amostragens de anfíbios e répteis no Brasil. *Revista Brasileira de Zoologia* 17729-740.
- CITES 2011. Convention on international trade in endangered species of wild fauna and flora: Appendices I, II and III. Electronic Database accessible at http://www.cites.org/eng/app/appendices.shtml. Captured on 29 August 2011.
- Colwell, R.K. 2009. EstimateS, Version 8.2: Statistical Estimation of Species Richness and Shared Species from Samples (Software and User's Guide). Software accessible at http://viceroy.eeb.uconn.edu/ EstimateS.
- Colwell, R.K., C.X. Mao and J. Chang. 2004. Interpolating, extrapolating, and comparing incidence-based species accumulation curves.

Ecology 85(10): 2717-2727.

- Crump, M.L. and N.J. Scott Jr. 1994. Visual encounter surveys; p. 84-92 In W.R. Heyer, M.A. Donnelly, R.W. McDiarmid, L.A.C. Hayer and M.S. Foster (ed.). Measuring and Monitoring Biological Diversity: Standard Methods for Amphibians. Washington: Smithsonian Institution Press.
- Cunha, O.R. and F.P. Nascimento. 1993. Ofídios da Amazônia: as cobras da região leste do Pará. Boletins do Museu Paraense Emílio Goeldi Série Zoologia 91-191.
- da Silva, N.J. and J.W. Sites. 1995. Patterns of diversity of Neotropical Squamate reptile species with emphasis on the Brazilian Amazon and the conservation potential of indigenous reserves. *Conservation Biology* 9(4): 873-901.
- Elmer, K.R. and D.C. Cannatella. 2008. Three new species of leaflitter frogs from the upper Amazon forests: cryptic diversity within *Pristimantis* "ockendeni" (Anura: Strabomantidae) in Ecuador. Zootaxa (1784): 11-38.
- Fearnside, P.M. 2005. Deforestation in Brazilian Amazonia: History, rates, and consequences. *Conservation Biology* 19(3): 680-688.
- Fearnside, P.M. and K.I. Barbosa. 2004. Accelerating deforestation in Brazilian Amazonia: towards answering open questions. *Environmental Conservation* 31(1): 7-10.
- Fraga, R., A.P. Lima and W.E. Magnusson. 2011. Mesoscale spatial ecology of a tropical snake assemblages: the width of riparian corridors in central Amazonia. *Herpetological Journal* 2151-57.
- França, F.G.R. and N.M. Venâncio. 2010. Reptiles and amphibians of a poorly known region in southwest Amazonia. *Biotemas* 23(3): 71-84.
- Garda, A.A., G.M. Biavati and G.C. Costa. 2006. Sexual dimorphism, female fertility, and diet of *Pipa arrabali* (Anura, Pipidae) in Serra do Cachimbo, Pará, Brazil. *South American Journal of Herpetology* 1(1): 20-24.
- Garda, A.A., J.M.C. Silva and P.C. Baião. 2010. Biodiversity conservation and sustainable development in the Amazon. Systematics and Biodiversity 8(2): 169-175.
- Gordo, M. 2003. Os anfíbios anuros do Baixo Rio Purus/Solimões; p. 243-256 In C.P. Deus, R. Da Silveira and L.H.R. Py-Daniel (ed.). Piagaçu-Purus: Bases Científicas para a Criação de uma Reserva de Desenvolvimento Sustentável. Manaus, AM: Instituto de Desenvolvimento Sustentável Mamirauá.
- Guayasamin, J.M., S.R. Ron, D.F. Cisneros-Heredia, W. Lamar and S.F. McCracken. 2006. A new species of frog of the *Eleutherodactylus lacrimosus* assemblage (Leptodactylidae) from the western Amazon Basin, with comments on the utility of canopy surveys in lowland rainforest. *Herpetologica* 62(2): 191-202.
- Hoorn, C., F.P. Wesselingh, H. ter Steege, M.A. Bermudez, A. Mora, J. Sevink, I. Sanmartin, A. Sanchez-Meseguer, C.L. Anderson, J.P. Figueiredo, C. Jaramillo, D. Riff, F.R. Negri, H. Hooghiemstra, J. Lundberg, T. Stadler, T. Sarkinen and A. Antonelli. 2010. Amazonia through time: Andean uplift, climate change, landscape evolution, and biodiversity. *Science* 330: 927-931.
- Ilha, P. and M. Dixo. 2010. Anurans and lizards, Rio Preto da Eva, Amazonas, Brazil. Check List 6(1): 17-21.
- IUCN 2011. *IUCN Red List of Threatened Species. Version 2011.1*. Electronic Database accessible at http://www.iucnredlist.org/. Captured on 30 August 2011.
- Legendre, P. and L. Legendre. 1998. *Numerical Ecology*. Amsterdam: Elsevier. 853 p.
- Lima, A.P., W.E. Magnusson, M. Menin, L.K. Erdtmann, D.J. Rodrigues, C. Keller and W. Hödl. 2006. Guia de Sapos da Reserva Adolpho Ducke, Amazônia Central = Guide to the Frogs of Reserva Adolpho Ducke, Central Amazônia. Manaus, AM: Áttema Design Editorial. 168 p.
- Losos, J.B. 1996. Phylogenetic perspectives on community ecology. *Ecology* 77(5): 1344-1354.
- MacArthur, R.H. and E.O. Wilson. 1963. An equilibrium theory of insular zoogeography. Evolution 17(4): 373-387.
- Macedo, L.M., P.S. Bernarde and A.S. Abe. 2008. Lizard community (Squamata: Lacertilia) in forest and pasture areas at Espigão do Oeste, Rondônia, southwestern Amazon, Brazil. *Biota Neotropica* 8(1): 133-139.
- Machado, A.B.M., G.M. Drummond and A.P. Paglia (ed.). 2008. Livro Vermelho da Fauna Brasileira Ameaçada de Extinção: Brasília, DF: MMA; Belo Horizonte, MG: Fundação Biodiversitas.
- Martins, M. and M.E. Oliveira. 1998. Natural history of snakes in tropical forests of the Manaus region, Central Amazônia, Brazil. *Herpetological Natural History* 6(2): 78-150.
- Menin, M., A.P. Lima, W.E. Magnusson and F. Waldez. 2007. Topographic and edaphic effects on the distribution of terrestrially reproducing anurans in Central Amazonia: mesoscale spatial patterns. *Journal of Tropical Ecology* (23): 539-547.
- Miralles, A., C.L. Barrio-Amoros, G. Rivas and J.C. Chaparro-Auza. 2006. Speciation in the "Varzea" flooded forest: a new *Mabuya* (Squamata, Scincidae) from Western Amazonia. *Zootaxa* (1188): 1-22.

- Mittermeier, R.A., C.G. Mittermeier, T.M. Brooks, J.D. Pilgrim, W.R. Konstant, G.A.B. da Fonseca and C. Kormos. 2003. Wilderness and biodiversity conservation. *Proceedings of the National Academy of Sciences of the United States of America* 100(18): 10309-10313.
- Nogueira, C., G.R. Colli and M. Martins. 2009a. Local richness and distribution of the lizard fauna in natural habitat mosaics of the Brazilian Cerrado. *Austral Ecology* 3483-96.
- Nogueira, C., P.H. Valdujo, A. Paese, M.B. Ramos-Neto and R.B. Machado. 2009b. Desafios para a identificação de áreas para conservação da biodiversidade. *Megadiversidade* 5(1-2): 43-53.
- Prudente, A.L.C. and P. Passos. 2010. New cryptic species of *Atractus* (Serpentes: Dipsadidae) from Brazilian Amazonia. *Copeia* (3): 397-404.
- Prudente, A.L.C. and M.C. Santos-Costa. 2005. Checklist of snakes from "Estação Científica Ferreira Penna", eastern Amazonia, Pará state, Brazil. Boletim do Museu Paraense Emílio Goeldi, Série Ciências Naturais 1(2): 153-180.
- R Development Core Team 2010. R: a language and environment for statistical computing. Software accessible at <a href="http://www.R-project.org">http://www.R-project.org</a>.
- Rodrigues, M.T. 2005. The conservation of Brazilian reptiles: challenges for a megadiverse country. *Conservation Biology* 19(3): 659-664.
- Rodrigues, A.S.L., H.R. Akcakaya, S.J. Andelman, M.I. Bakarr, L. Boitani, T.M. Brooks, J.S. Chanson, L.D.C. Fishpool, G.A.B. Da Fonseca, K.J. Gaston, M. Hoffmann, P.A. Marquet, J.D. Pilgrim, R.L. Pressey, J. Schipper, W. Sechrest, S.N. Stuart, L.G. Underhill, R.W. Waller, M.E.J. Watts and X. Yan. 2004. Global gap analysis: Priority regions for expanding the global protected-area network. *Bioscience* 54(12): 1092-1100.
- Rueda-Almonacid, J.V., J.L. Carr, R.A. Mittermeier, J.V. Rodríguez-Mahecha, R.B. Mast, R.C. Vogt, A.G.J. Rhodin, J. de la Ossa-Velásquez, J.N. Rueda and C.G. Mittermeier. 2007. Las Tortugas y los Cocodrilianos de los Países Andinos del Trópico. Bogotá, Colombia: Conservación Internacional. 538 p.
- Santos, A.P., M. Di-Bernardo and T. De Lema. 2008. New species of the *Taeniophallus occipitalis* group (Serpentes, Colubridae) from eastern Amazonia, Brazil. *Journal of Herpetology* 42(3): 419-426.
- Santos, J.C., L.A. Coloma, K. Summers, J.P. Caldwell, R. Ree and D.C. Cannatella. 2009. Amazonian amphibian diversity is primarily derived from Late Miocene Andean lineages. *PLoS Biology* 7(3): 448-461.
- Sartorius, S.S., L.J. Vitt and G.R. Colli. 1999. Use of naturally and anthropogenically disturbed habitats in Amazonian rainforest by the teiid lizard *Ameiva ameiva*. *Biological Conservation* 90(2): 91-101.
- SBH 2010. Brazilian amphibians List of species. Electronic Database accessible at http://www.sbherpetologia.org.br. Captured on Feb. 21/ 2011.

- Schluter, D. and R.E. Ricklefs. 1993. Species Diversity: an introduction to the problem; p. 1-10 *In* R.E. Ricklefs and D. Schluter (ed.). *Species Diversity in Ecological Communities, Historical and Geographical Perspectives*. Chicago: University of Chicago Press.
- Souza, M.B. 2009. Anfíbios Reserva Extrativista do Alto Juruá e Parque Nacional da Serra do Divisor, Acre. Série Pesquisa e Monitoramento Participativo em Áreas de Conservação Gerenciadas por Populações Tradicionais. Volume 2. Campinas, SP: Instituto de Filosofia e Ciências Humanas (IFCH) - Unicamp. 77 p.
- Sturaro, M.J. and T.C.S. Avila-Pires. 2011. Taxonomic revision of the geckos of the *Gonatodes concinnatus* complex (Squamata: Sphaerodactylidae), with description of two new species. *Zootaxa* (2869): 1-36.
- Turci, L.C.B., S. Albuquerque, P.S. Bernarde and D.B. Miranda. 2009. Activity, habitat use, and behavior of the *Bothriopsis bilineatus* and of the *Bothrops atrox* (Serpentes: Viperidae) in Moa river forest, Acre – Brazil. *Biota Neotropica* 9(3): 197-206.
- Vitt, L.J. and G.R. Colli. 1994. Geographical ecology of a Neotropical lizard: Ameiva ameiva (Teiidae) in Brazil. Canadian Journal of Zoology-Revue Canadienne De Zoologie 72(11): 1986-2008.
- Vitt, L.J., W.E. Magnusson, T.C. Avila-Pires and A.P. Lima. 2008. Guia de Lagartos da Reserva Adolpho Ducke, Amazônia Central = Guide to the Lizards of Reserva Adolpho Ducke, Central Amazonia. Manaus, AM: Áttema Design Editorial. 168 p.
- Vitt, L.J., G.R. Colli, J.P. Caldwell, D.O. Mesquita, A.A. Garda and F.G.R. França. 2007. Detecting variation in microhabitat use in low-diversity lizard assemblages across small-scale habitat gradients. *Journal of Herpetology* 41(4): 654-663.
- Vogt, R.C., G.M. Moreira and A.C.O.C. Duarte. 2001. Biodiversidade de répteis do bioma floresta amazônica e ações prioritárias para sua conservação; p. 89-96 In J.P.R. Capobianco, A. Veríssimo, A. Moreira, D. Sawyer, I. Santos and L.P. Pinto (ed.). Biodiversidade na Amazônia Brasileira: Avaliação e Ações Prioritárias para Conservação, Uso Sustentável e Repartição de Benefícios. São Paulo, SP: Estação Liberdade / Instituto Socioambiental.
- Wilson, E.O. 1997. A situação atual da diversidade biológica; p. 3-24 *In* E.O. Wilson and F.M. Peter (ed.). *Biodiversidade*. Rio de Janeiro: Nova Fronteira.

RECEIVED: October 2011 Accepted: April 2012 PUBLISHED ONLINE: June 2012 EDITORIAL RESPONSIBILITY: Fernanda P. Werneck **APPENDIX 1A.** Some amphibians recorded at RESEX do Rio Gregório, municipalities of Eirunepé and Ipixuna, state of Amazonas, Brazil. A) *Rhinella margaritifera*, B) *Pristimantis ockendeni*, C) *Ameerega trivittata*, D) *Leptodactylus petersii*, E) *Rhinella marina*, F) *Rhaebo guttatus*, G) *Ameerega hahneli*, and H) *Leptodactylus rhodomystax*. Credits: Davi L. Pantoja.



**APPENDIX 1B.** Some amphibians recorded at RESEX do Rio Gregório, municipalities of Eirunepé and Ipixuna, state of Amazonas, Brazil. A) *Hypsiboas fasciatus*, B) *Scinax boesemani*, C) *Phyllomedusa palliata*, D) *Hypsiboas wavrini*, E) *Hypsiboas punctatus*, F) *Scarthyla goinorum*, G) *Scinax garbei*, and H) *Hypsiboas lanciformis*. Credits: Davi L. Pantoja.



**APPENDIX 2.** Some lizards recorded at RESEX do Rio Gregório, municipalities of Eirunepé and Ipixuna, state of Amazonas, Brazil. A) *Kentropyx altamazonica*, B) *Anolis trachyderma*, C) *Gonatodes humeralis*, D) *Iguana iguana*, E) *Ameiva ameiva*, F) *Anolis nitens tandai*, G) *Anolis nitens nitens*, and H) *Plica umbra*. Credits: Davi L. Pantoja.



**APPENDIX 3A.** Some snakes recorded at RESEX do Rio Gregório, municipalities of Eirunepé and Ipixuna, state of Amazonas, Brazil. A) *Bothriopsis bilineata*, B) *Micrurus spixii*, C) *Micrurus lemniscatus*, D) *Philodryas argentea*, E) *Bothrops atrox*, F) *Micrurus surinamensis*, G) *Liophis dorsocorallinus*, and H) *Helicops angulatus*. Credits: Davi L. Pantoja.



APPENDIX 3B. Some snakes recorded at RESEX do Rio Gregório, municipalities of Eirunepé and Ipixuna, state of Amazonas, Brazil. A) Thamnodynastes pallidus, B) Chironius multiventris, C) Corallus hortulanus, D) Dipsas catesbyi, E) Drymoluber dichrous, and F) Corallus hortulanus. Credits: Davi L. Pantoja.



**APPENDIX 4.** Some herps recorded exclusively by pitfall traps at RESEX do Rio Gregório, municipalities of Eirunepé and Ipixuna, state of Amazonas, Brazil. A) *Alopoglossus angulatus*, B) *Pseudogonatodes* sp., C) *Chiasmocleis bassleri*, D) *Engystomops freibergi*, E) *Bachia peruana*, F) *Allobates* sp., G) *Leptodactylus hylaedactylus*, and H) *Hamptophryne boliviana*. Credits: Davi L. Pantoja.

