J. Korean Math. Soc.  ${\bf 57}$  (2020), No. 5, pp. 1167–1186 https://doi.org/10.4134/JKMS.j190616 pISSN: 0304-9914 / eISSN: 2234-3008

# THE VALUATION OF VARIANCE SWAPS UNDER STOCHASTIC VOLATILITY, STOCHASTIC INTEREST RATE AND FULL CORRELATION STRUCTURE

#### JILING CAO, TEH RAIHANA NAZIRAH ROSLAN, AND WENJUN ZHANG

ABSTRACT. This paper considers the case of pricing discretely-sampled variance swaps under the class of equity-interest rate hybridization. Our modeling framework consists of the equity which follows the dynamics of the Heston stochastic volatility model, and the stochastic interest rate is driven by the Cox-Ingersoll-Ross (CIR) process with full correlation structure imposed among the state variables. This full correlation structure possesses the limitation to have fully analytical pricing formula for hybrid models of variance swaps, due to the non-affinity property embedded in the model itself. We address this issue by obtaining an efficient semi-closed form pricing formula of variance swaps for an approximation of the hybrid model via the derivation of characteristic functions. Subsequently, we implement numerical experiments to evaluate the accuracy of our pricing formula. Our findings confirm that the impact of the correlation between the underlying and the interest rate is significant for pricing discretely-sampled variance swaps.

#### 1. Introduction

The study of finance largely concerns about the trade-off between risk and expected return. A significant source of risk in financial market is the uncertainty of the volatility of equity indices, where volatility is understood as the standard deviation of a financial instrument's returns with a specific time horizon. In late 1990s, Wall Street firms started trading volatility derivatives such as variance swaps. Since then, these derivatives have become a preferred route for many hedge fund managers to trade on market volatility. Due to the crucial role that volatility plays in investment decision-making, it is important for financial practitioners to understand the nature of the volatility variations. Research on volatility derivatives has been an active pursued topic in quantitative finance.

O2020Korean Mathematical Society

Received September 6, 2019; Revised February 20, 2020; Accepted June 2, 2020. 2010 Mathematics Subject Classification. 91G30, 91G20, 91B70.

Key words and phrases. Heston-CIR hybrid model, realized variance, stochastic interest rate, stochastic volatility, variance swap, generalized Fourier transform.

Researchers working in the field concerning volatility derivatives have been focusing on developing suitable methods for evaluating variance swaps. Carr and Madan [5] combined static replication using options with dynamic trading in futures to price and hedge certain volatility contracts without specifying the volatility process. The principal assumptions were continuous trading and continuous semi-martingale price processes for the future prices. Demeterfi et al. [8] worked in the same area by proving that a variance swap could be reproduced via a portfolio of standard options. The requirements were continuity of exercise prices for the options and continuous sampling time for the variance swaps. One common feature shared among these researches was the assumption of continuous sampling time which was actually an simplification of the discrete sampling reality in financial markets. In fact, options of discretelysampled variance swaps were mis-valued when the continuous sampling was used as approximation, and large inaccuracies occurred in certain sampling periods, as discussed in [1], [10], [17], [21].

In addition to the above mentioned analytical approaches, some other authors also conducted researches using numerical approaches. Little and Pant [17] explored the finite-difference method via dimension-reduction approach and obtained high efficiency and accuracy for discretely-sampled variance swaps. Windcliff et al. [20] investigated the effects of employing partial-integro differential equations on constant volatility, local volatility and jump diffusionbased volatility products. An extension of the approach in [17] was made by Zhu and Lian in [21] through incorporating Heston two-factor stochastic volatility for pricing discretely-sampled variance swaps. Another recent study was conducted by Bernard and Cui [1] on analytical and asymptotic results for discrete sampling variance swaps with three different stochastic volatility models. Their Cholesky decomposition technique exhibited significant simplification. However, the constant interest rate assumption by the authors did not reflect the real market phenomena.

One of the contemporary developments in the financial research was the emergence of hybrid models, which describe interactions between different asset classes such as stock, interest rate and volatility. The main aim of these models was to provide customized alternatives for market practitioners and financial institutions, as well as reducing the associated risks of the underlying assets. Hybrid models could be generally categorized into two different types, namely hybrid models with full correlation and hybrid models with partial correlation among engaged underlyings. Literature concerning hybrid models with partial correlation among asset classes appears to dominate the field due to less complexity involved. Majority of the researchers focused on either inducing correlation between the stock and interest rate, or between the stock and the volatility. Grunbichler and Longstaff [11] developed pricing model for options on variance based on the Heston stochastic volatility model. In [6] and [13], it is stressed that correlation between equity and interest rate was crucial

to ensure that the pricing activities were precise, especially for industrial practice. According to these authors, the correlation effects between equity and interest rate were more distinct compared to the correlation effects between interest rate and volatility. The hybrid models with full correlation among underlyings started to attract attention for their improved model capability. In [14] and [19], the authors compared their Heston-Hull-White hybrid model with the SZHW hybridization for pricing inflation dependent options and European options, respectively.

In this article we develop a modeling framework that extends the Heston stochastic volatility model by including the stochastic interest rate which follows the CIR process. Note that Cao et al. [4] derived a semi-analytical pricing formula for partially correlated Heston-CIR hybrid model of discretely-sampled variance swaps. Their suggestion of imposing full correlation among state variables is considered in this work. Our focus is on the pricing of discrete sampling variance swaps with full correlation among equity, interest rate as well as volatility. Since the Heston-CIR model hybridization is not affine, we approach the pricing problem via the hybrid model approximation which fits in the class of affine diffusion models [9, 12]. The key ingredient involves the derivation of characteristic functions for two phases of partial differential equations and we obtain a semi-closed form pricing formula for variance swaps. Numerical experiments are performed to evaluate the accuracy of the pricing formula.

#### 2. Specification of the variance swaps pricing model

In this section we present a hybrid model which combines the Heston stochastic volatility model with the one-factor CIR stochastic interest rate model. Our model extends the one in [4] by imposing full correlation among the underling asset, volatility and interest rate. Recently, Kim et al. [16] proposed a model which was a combination of the multi-scale stochastic volatility model and the Hull-White interest rate model and showed that incorporation of the stochastic interest rate process into the stochastic volatility model gave better results compared with the constant interest rate case in any maturity.

### 2.1. The Heston-CIR hybrid model

Given T > 0, let  $\{S(t) : 0 \le t \le T\}$  be the stochastic process of some asset price with the time horizon [0, T]. The Heston-CIR hybrid model under the real world measure  $\mathbb{P}$  is as follows

(1) 
$$\begin{cases} dS(t) = \mu S(t)dt + \sqrt{\nu(t)}S(t)dW_1(t), & 0 \le t \le T, \\ d\nu(t) = \kappa(\theta - \nu(t))dt + \sigma\sqrt{\nu(t)}dW_2(t), & 0 \le t \le T, \\ dr(t) = \alpha(\beta - r(t))dt + \eta\sqrt{r(t)}dW_3(t), & 0 \le t \le T, \end{cases}$$

where  $\{\nu(t) : 0 \le t \le T\}$  and  $\{r(t) : 0 \le t \le T\}$  are the stochastic instantaneous variance process and the stochastic instantaneous interest rate process, respectively. In the stochastic instantaneous variance process  $\nu(t)$ , the parameter  $\theta$  is its long-term mean,  $\kappa$  governs the speed of mean reversion and  $\sigma$  is the volatility of the volatility. Similarly in the stochastic instantaneous variance process r(t),  $\beta$  is the interest rate term structure,  $\alpha$  controls the mean-reverting speed and  $\eta$  determines the volatility of the interest rate. In order to ensure that the square root processes in  $\nu(t)$  and r(t) are always positive, it is required that  $2\kappa\theta \geq \sigma^2$  and  $2\alpha\beta \geq \eta^2$  respectively, refer to [7,15].  $\{W_i(t): 0 \leq t \leq T\}$   $(1 \leq i \leq 3)$  are the Brownian motions under  $\mathbb{P}$  with filtration  $\{F(t)\}_{0 \leq t \leq T}$ , and let  $(\zeta_1(t), \zeta_2(t), \zeta_3(t))$  be an adapted process. The correlation involved are given by  $(dW_1(t), dW_2(t)) = \rho_{12}dt = \rho_{21}dt$ ,  $(dW_1(t), dW_3(t)) = \rho_{13}dt = \rho_{31}dt$ , and  $(dW_2(t), dW_3(t)) = \rho_{23}dt = \rho_{32}dt$ , where  $-1 \leq \rho_{ij} \leq 1$  for all i, j = 1, 2, 3.

Let  $\widetilde{W}_{i}(t) = W_{i}(t) + \int_{0}^{t} \zeta_{i}(s)ds$  and  $L(t) = \exp(-1/2\sum_{i=1}^{3}\int_{0}^{t}(\zeta_{i}(s))^{2}ds - \sum_{i=1}^{3}\int_{0}^{t}(\zeta_{i}(s)dW_{i}(s)))$ . We assume that the Novikov condition holds where  $\mathbb{E}[\exp(1/2\sum_{i=1}^{3}\int_{0}^{T}(\zeta_{i}(t))^{2}dt)] < \infty$ . Then L(t) is a martingale and hence  $\mathbb{E}[L(t)] = \mathbb{E}[L(0)] = 1$  for  $t \geq 0$ . Define a probability measure  $\mathbb{Q}$  by  $d\mathbb{Q} = L(T)d\mathbb{P}$ . According to the Girsanov theorem,  $(\widetilde{W}_{1}(t), \widetilde{W}_{2}(t), \widetilde{W}_{3}(t)), 0 \leq t \leq T$  is a 3-dimensional Brownian motion with respect to the risk-neutral measure  $\mathbb{Q}$ .

Under  $\mathbbm{Q}$  the Heston-CIR model can be described as

(2) 
$$\begin{cases} dS(t) = r(t)S(t)dt + \sqrt{\nu(t)}S(t)d\widetilde{W}_{1}(t), & 0 \le t \le T, \\ d\nu(t) = \kappa^{*}(\theta^{*} - \nu(t))dt + \sigma\sqrt{\nu(t)}d\widetilde{W}_{2}(t), & 0 \le t \le T, \\ dr(t) = \alpha^{*}(\beta^{*} - r(t))dt + \eta\sqrt{r(t)}d\widetilde{W}_{3}(t), & 0 \le t \le T, \end{cases}$$

where the risk-neutral parameters are given as  $\kappa^* = \kappa + \lambda_1$ ,  $\theta^* = \frac{\kappa \theta}{\kappa + \lambda_1}$ ,  $\alpha^* = \alpha + \lambda_2$  and  $\beta^* = \frac{\alpha \beta}{\alpha + \lambda_2}$ , and the parameters  $\lambda_1$  and  $\lambda_2$  represent the premium prices of volatility and interest rate risk, respectively. The Brownian motion under  $\mathbb{Q}$  is denoted by  $\{\widetilde{W}_i(t): 0 \leq t \leq T\}$   $(1 \leq i \leq 3)$ .

Using the Cholesky decomposition, we can re-write SDEs (2) in terms of independent Brownian motions as

(3) 
$$\begin{pmatrix} \frac{dS(t)}{S(t)} \\ d\nu(t) \\ dr(t) \end{pmatrix} = \mu^{\mathbb{Q}} dt + \Sigma \times L \times \begin{pmatrix} dW_1^*(t) \\ dW_2^*(t) \\ dW_3^*(t) \end{pmatrix}, \quad 0 \le t \le T,$$

where

$$\mu^{\mathbb{Q}} = \begin{pmatrix} r(t) \\ \kappa^*(\theta^* - \nu(t)) \\ \alpha^*(\beta^* - r(t)) \end{pmatrix}, \quad \Sigma = \begin{pmatrix} \sqrt{\nu(t)} & 0 & 0 \\ 0 & \sigma\sqrt{\nu(t)} & 0 \\ 0 & 0 & \eta\sqrt{r(t)} \end{pmatrix},$$

and

$$L = \begin{pmatrix} 1 & 0 & 0 \\ \rho_{12} & \sqrt{1 - \rho_{12}^2} & 0 \\ \rho_{13} & \frac{\rho_{23} - \rho_{13}\rho_{12}}{\sqrt{1 - \rho_{12}^2}} & \sqrt{1 - \rho_{13}^2 - \left(\frac{\rho_{23} - \rho_{13}\rho_{12}}{\sqrt{1 - \rho_{12}^2}}\right)^2} \end{pmatrix}$$

such that

$$LL^{\top} = \begin{pmatrix} 1 & \rho_{12} & \rho_{13} \\ \rho_{21} & 1 & \rho_{23} \\ \rho_{31} & \rho_{32} & 1 \end{pmatrix}.$$

Here,  $W_1^*(t)$ ,  $W_2^*(t)$  and  $W_3^*(t)$  are three Brownian motions under  $\mathbb{Q}$  such that  $dW_1^*(t)$ ,  $dW_2^*(t)$  and  $dW_3^*(t)$  are mutually independent and satisfy the following relation

$$\begin{pmatrix} dW_1(t) \\ d\widetilde{W}_2(t) \\ d\widetilde{W}_3(t) \end{pmatrix} = L \times \begin{pmatrix} dW_1^*(t) \\ dW_2^*(t) \\ dW_3^*(t) \end{pmatrix}, \quad 0 \le t \le T.$$

### 2.2. Valuation of variance swaps

Variance swaps were first launched in 1990s due to the breakthrough of volatility derivatives in the market. Since the payment of a variance swap is only made in a single payment at maturity, it is defined as a forward contract on the future realized variance of the returns of the underlying asset. Suppose that the underlying asset S(t) is observed N times during the contract period and  $t_j$  denotes the j-th observation time, then a typical formula for the measure of realized variance, denoted as RV, is given by

(4) 
$$RV = \frac{AF}{N} \sum_{j=1}^{N} \left( \frac{S(t_j) - S(t_{j-1})}{S(t_{j-1})} \right)^2 \times 100^2,$$

where AF is the annualized factor which converts the above expression to annualized variance points depending on the sampling frequency. The measure of realized variance requires sampling the underlying price path discretely, usually at the end of each business day, so AF is 252 in this case. If the sampling frequency is every month or every week, then AF will be 12 or 52 respectively.

At maturity time T, a variance swap rate is  $V(T) = (RV - K) \times L$ , where K is the annualized delivery price for the variance swap and L is the notional amount of the swap in dollars. In the risk-neutral world, the value of a variance swap with stochastic interest rate at time t is the expected present value of its future payoff amount, that is,  $V(t) = \mathbb{E}_t^{\mathbb{Q}} \left[ e^{-\int_t^T r(s)ds} (RV - K) \times L \right]$ . This value should be zero at t = 0, since it is defined in the class of forward contracts. The above expectation calculation involves the joint distribution of the interest rate and the future payoff, so it is complicated to evaluate. Thus, it would be

more convenient to use the bond price as the numeraire, since the price of a T-maturity zero-coupon bond at t = 0 is given by  $\mathbb{E}_0^{\mathbb{Q}}\left[e^{-\int_0^T r(s)ds}\right]$ . We can determine the value of K by changing  $\mathbb{Q}$  to the T-forward measure  $\mathbb{Q}^T$ . It follows that

(5) 
$$\mathbb{E}_0^{\mathbb{Q}}\left[e^{-\int_0^T r(s)ds}(RV-K) \times L\right] = \mathbb{E}_0^{\mathbb{Q}}\left[e^{-\int_0^T r(s)ds}\right]\mathbb{E}_0^T(RV-K) \times L,$$

where  $\mathbb{E}_0^T(\cdot)$  denotes the expectation with respect to  $\mathbb{Q}^T$  at t = 0. Thus, the fair delivery price of the variance swap is given by  $K = \mathbb{E}_0^T[RV]$ .

### 2.3. Variance swaps dynamics under the T-forward measure

Under the T-forward measure, the valuation of the fair delivery price for a variance swap is reduced to calculating the N expectations expressed in the form of

(6) 
$$\mathbb{E}_0^T \left[ \left( \frac{S(t_j) - S(t_{j-1})}{S(t_{j-1})} \right)^2 \right]$$

for  $t_0 = 0$ , some fixed equal time period  $\Delta t$  and N different tenors  $t_j = j\Delta t$  $(j = 1, \ldots, N)$ . It is important to note that we have to consider two cases j = 1and j > 1 separately. For the case j = 1, we have  $t_{j-1} = 0$  and  $S(t_{j-1}) = S(0)$ is a known value, instead of an unknown value of  $S(t_{j-1})$  for any other cases with j > 1. In the process of finding this expectation, j, unless otherwise stated, is regarded as a constant. Hence both  $t_j$  and  $t_{j-1}$  are regarded as known constants.

Based on the tower property of conditional expectations, the calculation of expectation (6) can be separated into two phases in the following form

(7) 
$$\mathbb{E}_0^T \left[ \left( \frac{S(t_j)}{S(t_{j-1})} - 1 \right)^2 \right] = \mathbb{E}_0^T \left[ \mathbb{E}_{t_{j-1}}^T \left[ \left( \frac{S(t_j)}{S(t_{j-1})} - 1 \right)^2 \right] \right].$$

We denote the term  $\mathbb{E}_{t_{j-1}}^T \left[ \left( \frac{S(t_j)}{S(t_{j-1})} - 1 \right)^2 \right]$  by  $G_j(\nu(t_{j-1}), r(t_{j-1}))$  for notational convenience. Then, in the first phase, the computation involved is to find  $G_j(\nu(t_{j-1}), r(t_{j-1}))$ , and in the second phase, we need to compute

(8) 
$$\mathbb{E}_0^T \left[ G_j(\nu(t_{j-1}), r(t_{j-1})) \right]$$

To this purpose, we implement the measure change from risk neutral measure  $\mathbb{Q}$  to the *T*-forward measure  $\mathbb{Q}^T$ . Note that the numeraire under  $\mathbb{Q}$  is  $N_{1,t} = e^{\int_0^t r(s)ds}$ , whereas the numeraire under  $\mathbb{Q}^T$  is  $N_{2,t} = A(t,T)e^{-B(t,T)r(t)}$ , refer to [3]. Implementation of the Radon-Nikodym derivative for these two numeraires gives the dynamics for (3) under  $\mathbb{Q}^T$  as follows

(9) 
$$\begin{pmatrix} \frac{dS(t)}{S(t)}\\ d\nu(t)\\ dr(t) \end{pmatrix} = \Sigma \times L \times \begin{pmatrix} dW_1^*(t)\\ dW_2^*(t)\\ dW_3^*(t) \end{pmatrix}$$

THE VALUATION OF VARIANCE SWAPS

$$+ \left(\begin{array}{c} r(t) - \rho_{13}B(t,T)\eta\sqrt{r(t)}\sqrt{\nu(t)} \\ \kappa^*(\theta^* - \nu(t)) - \rho_{23}\sigma B(t,T)\eta\sqrt{r(t)}\sqrt{\nu(t)} \\ \alpha^*\beta^* - (\alpha^* + B(t,T)\eta^2)r(t) \end{array}\right) dt,$$

where

$$B(t,T) = \frac{2\left(e^{(T-t)\sqrt{(\alpha^*)^2 + 2\eta^2}} - 1\right)}{2\sqrt{(\alpha^*)^2 + 2\eta^2} + \left(\alpha^* + \sqrt{(\alpha^*)^2 + 2\eta^2}\right)\left(e^{(T-t)\sqrt{(\alpha^*)^2 + 2\eta^2}} - 1\right)}.$$

We present further details regarding the change of measure in Appendix A.

### 3. Solution techniques for pricing variance swaps

### 3.1. Solution for the first phase

In order to find the term  $G_j(\nu(t_{j-1}), r(t_{j-1}))$ , we consider a contingent claim denoted by  $U_j(S(t), \nu(t), r(t), t)$  for  $t \in [t_{j-1}, t_j]$ . The contingent claim has a European-style payoff function at expiry  $t_j$  denoted by

(10) 
$$H_j(S) = \left(\frac{S}{S(t_{j-1})} - 1\right)^2.$$

Applying standard techniques in the general asset valuation theory, the PDE for  $U_j$  over  $[t_{j-1}, t_j]$  can be obtained as (11)

$$\begin{split} &\frac{\partial U_j}{\partial t} + \frac{1}{2}\nu S^2 \frac{\partial^2 U_j}{\partial S^2} + \frac{1}{2}\sigma^2 \nu \frac{\partial^2 U_j}{\partial \nu^2} + \frac{1}{2}\eta^2 r \frac{\partial^2 U_j}{\partial r^2} + \rho_{12}\sigma \nu S \frac{\partial^2 U_j}{\partial S \partial \nu} \\ &+ \left(rS - \rho_{13}B(t,T)\eta \sqrt{r(t)}\sqrt{\nu(t)}S\right) \frac{\partial U_j}{\partial S} + \left(\alpha^*\beta^* - (\alpha^* + B(t,T)\eta^2)r\right) \frac{\partial U_j}{\partial r} \\ &+ \left(\kappa^*(\theta^* - \nu) - \rho_{23}\sigma B(t,T)\eta \sqrt{r(t)}\sqrt{\nu(t)}\right) \frac{\partial U_j}{\partial \nu} + \rho_{23}\sigma \eta \sqrt{\nu(t)}\sqrt{r(t)} \frac{\partial^2 U_j}{\partial \nu \partial r} \\ &+ \rho_{13}\eta \sqrt{\nu(t)}\sqrt{r(t)}S \frac{\partial^2 U_j}{\partial S \partial r} = 0 \end{split}$$

with the terminal condition

$$U_j(S,\nu,r,t_j) = H_j(S).$$

For notational convenience, we omit the subscript j, replace the expiry  $t_j$  as T and let  $\tau = T - t$  and  $x = \ln S$ , then (11) is transformed into

$$(12) \begin{cases} \frac{\partial U}{\partial \tau} = \frac{1}{2}\nu \frac{\partial^2 U}{\partial x^2} + \frac{1}{2}\sigma^2 \nu \frac{\partial^2 U}{\partial \nu^2} + \frac{1}{2}\eta^2 r \frac{\partial^2 U}{\partial r^2} + \rho_{12}\sigma \nu \frac{\partial^2 U}{\partial x \partial \nu} \\ + \left(r - \rho_{13}B(T - \tau, T)\eta \sqrt{\nu(T - \tau)} \sqrt{r(T - \tau)} - \frac{1}{2}\nu\right) \frac{\partial U}{\partial x} \\ + \left(\kappa^* \left(\theta^* - \nu\right) - \rho_{23}\sigma B(T - \tau, T)\eta \sqrt{\nu(T - \tau)} \sqrt{r(T - \tau)}\right) \frac{\partial U}{\partial \nu} \\ + \left(\alpha^* \beta^* - \left(\alpha^* + B(T - \tau, T)\eta^2\right)r\right) \frac{\partial U}{\partial r} + \rho_{13}\eta \sqrt{\nu(T - \tau)} \sqrt{r(T - \tau)} \frac{\partial^2 U}{\partial x \partial r} \\ + \rho_{23}\sigma \eta \sqrt{\nu(T - \tau)} \sqrt{r(T - \tau)} \frac{\partial^2 U}{\partial \nu \partial r}. \\ U(x, \nu, r, 0) = H(e^x). \end{cases}$$

Next, we perform the generalized Fourier transform with respect to x to find the solution of this PDE (refer to [18]). As a result, the transformed PDE system of  $\widetilde{U}(\omega, \nu, r, \tau) = \mathcal{F}[U(x, \nu, r, \tau)]$  is

$$(13) \begin{cases} \frac{\partial \widetilde{U}}{\partial \tau} = \frac{1}{2} \sigma^2 \nu \frac{\partial^2 \widetilde{U}}{\partial \nu^2} + \frac{1}{2} \eta^2 r \frac{\partial^2 \widetilde{U}}{\partial r^2} \\ + \left( \kappa^* \theta^* + (\rho_{12} \sigma \omega i - \kappa^*) \nu - \rho_{23} \sigma B(T - \tau, T) \eta \sqrt{\nu(T - \tau)} \sqrt{r(T - \tau)} \right) \frac{\partial \widetilde{U}}{\partial \nu} \\ + \left( \alpha^* \beta^* - (\alpha^* + B(T - \tau, T) \eta^2) r + \rho_{13} \eta \sqrt{\nu(T - \tau)} \sqrt{r(T - \tau)} \omega i \right) \frac{\partial \widetilde{U}}{\partial r} \\ + \rho_{23} \sigma \eta \sqrt{\nu(T - \tau)} \sqrt{r(T - \tau)} \frac{\partial^2 \widetilde{U}}{\partial \nu \partial r} \\ + \left( -\frac{1}{2} (\omega i + \omega^2) \nu + r \omega i - \rho_{13} B(T - \tau, T) \eta \sqrt{\nu(T - \tau)} \sqrt{r(T - \tau)} \omega i \right) \widetilde{U}, \\ \widetilde{U}(\omega, \nu, r, 0) = \mathcal{F}[H(e^x)], \end{cases}$$

where  $i = \sqrt{-1}$  and  $\omega$  is the Fourier transform variable. In order to solve the above PDE system, we adopt Heston's assumption in [15] that the PDE solution has an affine form as follows

(14) 
$$\widetilde{U}(\omega,\nu,r,\tau) = e^{C(\omega,\tau) + D(\omega,\tau)\nu + E(\omega,\tau)r} \widetilde{U}(\omega,\nu,r,0).$$

We can then obtain three ordinary differential equations by substituting the above function form (14) into the PDE system (13) as

(15) 
$$\begin{cases} \frac{dD}{d\tau} = \frac{1}{2}\sigma^{2}D^{2} + (\rho_{12}\omega\sigma i - \kappa^{*})D - \frac{1}{2}(\omega^{2} + \omega i), \\ \frac{dE}{d\tau} = \frac{1}{2}\eta^{2}E^{2} - (\alpha^{*} + B(T - \tau, T)\eta^{2})E + \omega i, \\ \frac{dC}{d\tau} = \kappa^{*}\theta^{*}D + \alpha^{*}\beta^{*}E - \rho_{13}\eta\sqrt{\nu(T - \tau)}\sqrt{r(T - \tau)}\omega iB(T - \tau, T) \\ + \rho_{13}\eta\sqrt{\nu(T - \tau)}\sqrt{r(T - \tau)}\omega iE \\ - \rho_{23}\sigma\eta\sqrt{\nu(T - \tau)}\sqrt{r(T - \tau)}DB(T - \tau, T) \\ + \rho_{23}\eta\sigma\sqrt{\nu(T - \tau)}\sqrt{r(T - \tau)}DE, \end{cases}$$

with the initial conditions

$$C(\omega, 0) = 0, \quad D(\omega, 0) = 0, \quad E(\omega, 0) = 0.$$

Note that only the function D has analytical form as

$$D(\tau) = \frac{a+b}{\sigma^2} \frac{1-e^{b\tau}}{1-ge^{b\tau}}, \quad a = \kappa^* - \rho_{12}\sigma\omega i,$$
  
$$b = \sqrt{a^2 + \sigma^2(\omega^2 + \omega i)}, \quad g = \frac{a+b}{a-b}.$$

The approximate solutions of the functions E and C can be found by numerical integrations using standard mathematical software package, e.g., Matlab. The algorithm of evaluating the functions E and C is given in Appendix B.

Since the Fourier transform variable  $\omega$  appears as a parameter in functions D, C and E, the inverse Fourier transform is conducted to retrieve the solution as in its initial setup

$$\begin{split} U(x,\nu,r,\tau) &= \mathcal{F}^{-1} \left[ \widetilde{U}(\omega,\nu,r,\tau) \right] \\ &= \mathcal{F}^{-1} \left[ e^{C(\omega,\tau) + D(\omega,\tau)\nu + E(\omega,\tau)r} \mathcal{F}[H(e^x)] \right]. \end{split}$$

In [2] the generalized Fourier transform  $\hat{f}$  of a function f is defined to be

$$\hat{f}(\omega) = \mathcal{F}[f(x)] = \int_{-\infty}^{\infty} f(x)e^{-i\omega x}dx.$$

The function f can be derived from  $\hat{f}$  via the generalized inverse Fourier transform

$$f(x) = \mathcal{F}^{-1}[\hat{f}(\omega)] = \frac{1}{2\pi} \int_{-\infty}^{\infty} \hat{f}(\omega) e^{i\omega x} d\omega.$$

Note that the Fourier transformation of the function  $e^{i\xi x}$  is

$$\mathcal{F}[e^{i\xi x}] = 2\pi\delta_{\xi}(\omega)$$

where  $\xi$  is any complex number and  $\delta_{\xi}(\omega)$  is the generalized delta function satisfying

$$\int_{-\infty}^{\infty} \delta_{\xi}(x) \Phi(x) dx = \Phi(\xi)$$

For notational convenience, let  $I = S(t_{j-1})$ . Conducting the generalized Fourier transform for the payoff  $H(e^x) = (\frac{e^x}{I} - 1)^2$  with respect to x gives

(16) 
$$\mathcal{F}\left[\left(\frac{e^x}{I}-1\right)^2\right] = 2\pi \left(\frac{\delta_{-2i}(\omega)}{I^2}-2\frac{\delta_{-i}(\omega)}{I}+\delta_0(\omega)\right)$$

As a result, the solution of the PDE (11) is derived as follows

$$U_{j}(S,\nu,r,\tau) = \mathcal{F}^{-1} \left[ e^{C(\omega,\tau) + D(\omega,\tau)\nu + E(\omega,\tau)r} 2\pi \left( \frac{\delta_{-2i}(\omega)}{I^{2}} - 2\frac{\delta_{-i}(\omega)}{I} + \delta_{0}(\omega) \right) \right]$$
  
(17) 
$$= \frac{e^{2x}}{I^{2}} e^{\widetilde{C}(\tau) + \widetilde{D}(\tau)\nu + \widetilde{E}(\tau)r} - \frac{2e^{x}}{I} e^{\widehat{C}(\tau) + \widehat{E}(\tau)r} + 1$$

$$=\frac{S^2}{I^2}e^{\widetilde{C}(\tau)+\widetilde{D}(\tau)\nu+\widetilde{E}(\tau)r}-\frac{2S}{I}e^{\widehat{C}(\tau)+\widehat{E}(\tau)r}+1$$

where  $t_{j-1} \leq t \leq t_j$  and  $\tau = t_j - t$ . We denote  $\widetilde{C}(\tau)$ ,  $\widetilde{D}(\tau)$  and  $\widetilde{E}(\tau)$  as  $C(-2i, \tau)$ ,  $D(-2i, \tau)$  and  $E(-2i, \tau)$  respectively. In addition,  $\widehat{C}(\tau)$  and  $\widehat{E}(\tau)$  are the notations for  $C(-i, \tau)$  and  $E(-i, \tau)$  respectively. Note that  $D(-i, \tau) = 0$ .

### 3.2. Solution for the second phase

In this subsection, we continue to carry out the second phase in finding out the expectation  $\mathbb{E}_0^T[G_j(\nu(t_{j-1}), r(t_{j-1}))]$ . Following (17) and letting  $\tau = \Delta t$  in  $U_j(S, \nu, r, \tau)$ , we obtain the inner expectation  $G_j(\nu(t_{j-1}), r(t_{j-1}))$  as

$$G_{j}(\nu(t_{j-1}), r(t_{j-1}))$$
(18) 
$$= U_{j}(S, \nu, r, \Delta t)$$

$$= e^{\widetilde{C}(\Delta t) + \widetilde{D}(\Delta t)\nu(t_{j-1}) + \widetilde{E}(\Delta t)r(t_{j-1})} - 2e^{\widehat{C}(\Delta t) + \widehat{E}(\Delta t)r(t_{j-1})} + 1.$$

The outer expectation,  $\mathbb{E}_0^T[G_j(\nu(t_{j-1}), r(t_{j-1}))]$ , is represented by (19)

$$\begin{aligned} &G_{j}(\nu(0), r(0)) \\ &= \mathbb{E}_{0}^{T} [G_{j}(\nu(t_{j-1}), r(t_{j-1}))] \\ &= \mathbb{E}_{0}^{T} \left[ e^{\widetilde{C}(\Delta t) + \widetilde{D}(\Delta t)\nu(t_{j-1}) + \widetilde{E}(\Delta t)r(t_{j-1})} - 2e^{\widehat{C}(\Delta t) + \widehat{E}(\Delta t)r(t_{j-1})} + 1 \right] \\ &= \mathbb{E}_{0}^{T} \left[ e^{\widetilde{C}(\Delta t) + \widetilde{D}(\Delta t)\nu(t_{j-1}) + \widetilde{E}(\Delta t)r(t_{j-1})} \right] - 2\mathbb{E}_{0}^{T} \left[ e^{\widehat{C}(\Delta t) + \widehat{E}(\Delta t)r(t_{j-1})} \right] + 1 \\ &= e^{\widetilde{C}(\Delta t)} \cdot \mathbb{E}_{0}^{T} \left[ e^{\widetilde{D}(\Delta t)\nu(t_{j-1}) + \widetilde{E}(\Delta t)r(t_{j-1})} \right] - 2e^{\widehat{C}(\Delta t)} \cdot \mathbb{E}_{0}^{T} \left[ e^{\widehat{E}(\Delta t)r(t_{j-1})} \right] + 1 \end{aligned}$$

In Appendix C, we show in more details how to derive approximate solutions for  $\mathbb{E}_0^T \left[ e^{\tilde{D}(\Delta t)\nu(t_{j-1}) + \tilde{E}(\Delta t)r(t_{j-1})} \right]$  and  $\mathbb{E}_0^T \left[ e^{\hat{E}(\Delta t)r(t_{j-1})} \right]$  by using approximations of normally distributed random variable and its characteristic function.

### 3.3. Delivery price of a variance swap

In the previous two subsections, we demonstrate our solution techniques for pricing variance swaps by separating them into phases. However, as mentioned in Section 2.3, we have to consider two cases j = 1 and j > 1 separately. The case j > 1 follows directly the expression in (19). For the case of j = 1, we use the method described in Section 3.1 to obtain

$$G(\nu(0), r(0)) = \mathbb{E}_0^T \left[ \left( \frac{S(t_1)}{S(0)} - 1 \right)^2 \right]$$
  
=  $e^{\tilde{C}(\Delta t) + \tilde{D}(\Delta t)\nu(0) + \tilde{E}(\Delta t)r(0)} - 2e^{\hat{C}(\Delta t) + \hat{E}(\Delta t)r(0)} + 1$ 

The summation for the whole period from j = 1 to j = N gives the fair delivery price of a variance swap as

(20) 
$$K = \mathbb{E}_0^T[RV] = \frac{100^2}{T} \left( G(\nu(0), r(0)) + \sum_{j=2}^N G_j(\nu(0), r(0)) \right).$$

### 4. Numerical results

In order to analyze the performance of our approximation formula (20) for evaluating prices of variance swaps as described in the previous section, we conduct some numerical simulations. Comparisons are made with the Monte Carlo (MC) simulation which resembles the real market. In addition, we also investigate the impact of full correlation setting among the state variables in our model.

Table 1 shows the set of parameters that we use for all the numerical experiments, unless otherwise stated. This set of parameters was adopted from [12].

TABLE 1. Model parameters of the Heston-CIR hybrid model.

$\overline{S_0}$	$\rho_{12}$	$\rho_{13}$	$\rho_{23}$	$V_0$	$ heta^*$	$\kappa^*$	$\sigma$	$r_0$	$\alpha^*$	$\beta^*$	$\eta$	T
1	-0.4	0.5	0.5	0.05	0.05	2	0.1	0.05	1.2	0.05	0.01	1

### 4.1. Comparison with MC simulation

The MC simulation is a widely utilized numerical tool for the basis of conducting computations involving random variables. We perform our MC simulation in this paper using the Euler-Maruyama scheme with 200,000 sample paths.

TABLE 2. Comparison of the variance swaps prices and respective relative error between pricing formula and MC simulation.

Frequency	Formula result	MC simulation	Relative error	MC simulation	Relative error	
		(100,000  sample)	between pricing	(200,000  sample)	between pricing	
		paths)	formula and	paths)	formula and	
			MC simulations		MC simulations	
			(100,000  paths)		(200,000  paths)	
N=4	542.06	541.38	0.125%	541.73	0.061%	
N=12	529.84	529.03	0.153%	530.27	0.081%	
N=26	526.47	527.05	0.110%	526.30	0.032%	
N=52	525.03	525.88	0.162%	525.43	0.076%	
N=252	523.89	524.42	0.101%	524.10	0.040%	

We present the comparison results between numerical implementation of the formula (20) with the MC simulation in Figure 1 and in Table 2. All

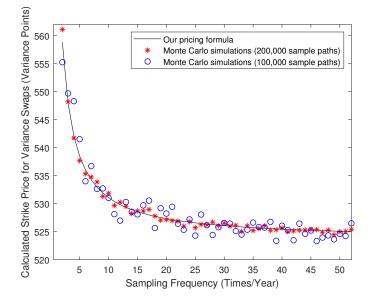


FIGURE 1. Comparison of the fair delivery prices of variance swaps between the formula (20) and the MC simulation.

values for the fair delivery prices are measured in variance points. It could be seen in Figure 1 that our approximation formula matches the MC simulation very well. To gain some insight of the relative difference between our formula and the MC simulation, we compare their relative percentage error. By taking N = 52 which is the weekly sampling frequency and 200,000 paths, we discover that the error is 0.07%, with further reduction of the error as path numbers increase to 500,000. Furthermore, even for small sampling frequency such as the quarterly sampling frequency when N = 4, our formula can be executed in just 0.49 seconds compared to 27.7 seconds needed by the MC simulation. These findings verify the accuracy and efficiency of our formula.

### 4.2. Impact of correlation among asset classes

Next, we investigate the impact of the correlation coefficient between the interest rate and the underlying  $\rho_{13}$  and the correlation coefficient between the interest rate and the volatility  $\rho_{23}$ , on the fair delivery prices of variance swaps respectively. The impact of the correlation between the interest rate and the underlying is shown in Figure 2.

In Figure 2 we can see that the values of variance swaps are increasing corresponding to the increase in the correlation values of  $\rho_{13}$ . The difference of the variance swap rates goes up to 5 variance points for largely different correlation coefficient values of  $\rho_{13}$ . This is very crucial since a relative difference of 2%

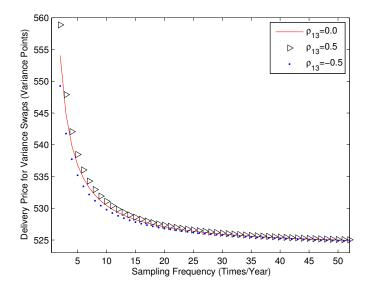


FIGURE 2. Impact of different  $\rho_{13}$  values on the fair delivery prices of variance swaps in the Heston-CIR hybrid model.

might produce considerable error. However, it is also observed that the impact of the correlation coefficient  $\rho_{13}$  becomes less apparent as the sampling times increase.

The effects of the correlation coefficient between the interest rate and the volatility on the fair delivery prices of variance swaps are displayed in Figure 3. In contrast to the significant correlation effects of  $\rho_{13}$  in Figure 2, smaller impact of  $\rho_{23}$  is observed. In fact, the variance swap rates for three different values of  $\rho_{23}$  are almost the same. For example, for N = 12 which is the monthly sampling frequency, the delivery price is 529.834 for  $\rho_{23} = 0$ , with only a slight increase to 529.836 for  $\rho_{23} = 0.5$ , and a slight decrease to 529.833 for  $\rho_{23} = -0.5$ . Figure 3 also displays the same trend of diminishing impact of the correlation as the number of sampling periods increases.

#### 5. Conclusion

This paper studies the evaluation of discretely-sampled variance swap rates in the Heston-CIR hybrid model of stochastic volatility and stochastic interest rate. This work extends the model framework considered in [4] by imposing the full correlation structure among the state variables. The proposed hybrid model is not affine, and we derive a semi-closed form approximation formula

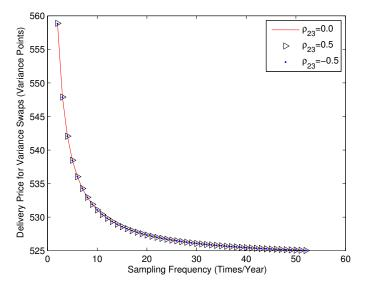


FIGURE 3. Impact of different  $\rho_{23}$  values on the fair delivery prices of variance swaps in the Heston-CIR hybrid model.

for the fair delivery price of variance swaps. We consider the numerical implementation of our pricing formula which is validated to be fast and accurate via comparisons with the Monte Carlo simulation. This pricing formula could be a useful tool for the purpose of model calibration to market quotation prices. Our pricing model which offers the flexibility to correlate the underlying with both the volatility and the interest rate is a more realistic model with practical importance for pricing and hedging. In fact, our numerical experiments confirm that the impact of the correlation coefficient between the underlying and interest rates on the fair delivery prices of variance swaps is very crucial, as it becomes more apparent for larger correlation values. The pricing approach in our paper can be applied to other stochastic interest rate and stochastic volatility models, such as the Heston-Hull-White hybrid model.

## 6. Appendices

### Appendix A.

In order to obtain the dynamics for the SDEs in (3) under  $\mathbb{Q}^T$ , we need to find the volatilities for both numeraires, respectively (refer to [3]). Denote the numeraire under  $\mathbb{Q}$  as  $N_{1,t} = e^{\int_0^t r(s)ds}$  and the numeraire under  $\mathbb{Q}^T$  as  $N_{2,t} = A(t,T)e^{-B(t,T)r(t)}$ . Differentiating  $\ln N_{1,t}$  yields

$$d\ln N_{1,t} = r(t)dt = \left(\int_0^t \alpha^*(\beta^* - r(s))\right)dt + \left(\int_0^t \eta \sqrt{r(s)}d\widetilde{W}_3(s)\right)dt,$$

whereas the differentiation of  $\ln N_{2,t}$  gives

$$d\ln N_{2,t} = \left(\frac{A'(t,T)}{A(t,T)} - B'(t,T)r(t) - B(t,T)\alpha^*(\beta^* - r(t))\right) dt - B(t,T)\eta\sqrt{r(t)}d\widetilde{W}_3(t).$$

Now we have obtained the volatilities for both numeraires as

(21) 
$$\Sigma^{\mathbb{Q}} = \begin{pmatrix} 0\\0\\0 \end{pmatrix} \text{ and } \Sigma^{T} = \begin{pmatrix} 0\\0\\-B(t,T)\eta\sqrt{r(t)} \end{pmatrix}.$$

Next, the drift term  $\mu^T$  for the SDEs under  $\mathbb{Q}^T$  is found by utilizing the formula below

$$\mu^{T} = \mu^{\mathbb{Q}} - \left( \Sigma \times L \times L^{T} \times (\Sigma^{\mathbb{Q}} - \Sigma^{T}) \right),$$

with  $\Sigma^{\mathbb{Q}}$  and  $\Sigma^{T}$  in (21) and the terms  $\mu^{\mathbb{Q}}$ ,  $\Sigma$  and  $LL^{T}$  as defined in (3). This results in the transformation of (3) under  $\mathbb{Q}$  to the following system under the forward measure  $\mathbb{Q}^{T}$ 

(22) 
$$\begin{pmatrix} \frac{dS(t)}{S(t)} \\ d\nu(t) \\ dr(t) \end{pmatrix} = \Sigma \times L \times \begin{pmatrix} dW_1^*(t) \\ dW_2^*(t) \\ dW_3^*(t) \end{pmatrix}$$

$$\begin{pmatrix} dr(t) \end{pmatrix} \begin{pmatrix} dW_3^*(t) \end{pmatrix} \\ + \begin{pmatrix} r(t) - \rho_{13}B(t,T)\eta\sqrt{r(t)}\sqrt{\nu(t)} \\ \kappa^*(\theta^* - \nu(t)) - \rho_{23}\sigma B(t,T)\eta\sqrt{r(t)}\sqrt{\nu(t)} \\ \alpha^*\beta^* - (\alpha^* + B(t,T)\eta^2)r(t) \end{pmatrix} dt,$$

where

$$B(t,T) = \frac{2\left(e^{(T-t)\sqrt{(\alpha^*)^2 + 2\eta^2}} - 1\right)}{2\sqrt{(\alpha^*)^2 + 2\eta^2} + \left(\alpha^* + \sqrt{(\alpha^*)^2 + 2\eta^2}\right)\left(e^{(T-t)\sqrt{(\alpha^*)^2 + 2\eta^2}} - 1\right)}.$$

## Appendix B.

The approximate solutions of the functions E and C can be found from the following differential equations which are obtained using the deterministic approximation technique discussed in [12]

$$\begin{cases} \frac{dE}{d\tau} = \frac{1}{2}\eta^2 E^2 - (\alpha^* + B(T - \tau, T)\eta^2)E + \omega i, \\ \frac{dC}{d\tau} = \kappa^* \theta^* D + \alpha^* \beta^* E - \rho_{13} \eta \mathbb{E}^T \left[ \sqrt{\nu(T - \tau)} \sqrt{r(T - \tau)} \right] \omega i B(T - \tau, T) \\ + \rho_{13} \eta \mathbb{E}^T \left[ \sqrt{\nu(T - \tau)} \sqrt{r(T - \tau)} \right] \omega i E b \\ - \rho_{23} \sigma \eta \mathbb{E}^T \left[ \sqrt{\nu(T - \tau)} \sqrt{r(T - \tau)} \right] DB(T - \tau, T) \\ + \rho_{23} \eta \sigma \mathbb{E}^T \left[ \sqrt{\nu(T - \tau)} \sqrt{r(T - \tau)} \right] DE, \end{cases}$$

with the initial conditions

$$E(\omega, 0) = 0, \quad C(\omega, 0) = 0.$$

The differential equation related to C contains terms of  $\sqrt{\nu(t)}\sqrt{r(t)}$  which are non-affine. Note that standard techniques to find characteristic functions as in [9] could not be applied in this case, thus we need to find approximations for these non-affine terms. The expectation  $\mathbb{E}^T\left[\sqrt{\nu(t)}\right]$  with the CIR-type process can be approximated by, see [12]:

(23) 
$$\mathbb{E}^{T}\left[\sqrt{\nu(t)}\right] \approx \sqrt{q_{1}(t)(\varphi_{1}(t)-1)+q_{1}(t)l_{1}+\frac{q_{1}(t)l_{1}}{2(l_{1}+\varphi_{1}(t))}} =: \Lambda_{1}(t),$$

with

(24) 
$$q_1(t) = \frac{\sigma^2(1 - e^{-\kappa^* t})}{4\kappa^*}, \quad l_1 = \frac{4\kappa^*\theta^*}{\sigma^2}, \quad \varphi_1(t) = \frac{4\kappa^*\nu(0)e^{-\kappa^* t}}{\sigma^2(1 - e^{-\kappa^* t})}.$$

In order to avoid further complications during the derivation of the characteristic function and present a more efficient computation, the above approximation is further simplified as

(25) 
$$\mathbb{E}^{T}\left[\sqrt{\nu(t)}\right] \approx m_{1} + p_{1}e^{-Q_{1}t} =: \widetilde{\Lambda_{1}}(t),$$

where

(26) 
$$m_1 = \sqrt{\theta^* - \frac{\sigma^2}{8\kappa^*}}, \qquad p_1 = \sqrt{\nu(0)} - m_1, \quad Q_1 = -\ln(p_1^{-1}(\Lambda_1(1) - m_1)).$$

The same procedure can be applied to find the expectation of  $\mathbb{E}^T \left[ \sqrt{r(t)} \right]$  as follows:

(27) 
$$\mathbb{E}^T\left[\sqrt{r(t)}\right] \approx \sqrt{q_2(t)(\varphi_2(t)-1) + q_2(t)l_2 + \frac{q_2(t)l_2}{2(l_2+\varphi_2(t))}} =: \Lambda_2(t),$$

with

(28) 
$$q_2(t) = \frac{\eta^2 (1 - e^{-\alpha^* t})}{4\alpha^*}, \quad l_2 = \frac{4\alpha^* \beta^*}{\eta^2}, \quad \varphi_2(t) = \frac{4\alpha^* r(0) e^{-\alpha^* t}}{\eta^2 (1 - e^{-\alpha^* t})},$$

and simplify further as

(29) 
$$\mathbb{E}^T\left[\sqrt{r(t)}\right] \approx m_2 + p_2 e^{-Q_2 t} =: \widetilde{\Lambda_2}(t),$$

where

(30) 
$$m_2 = \sqrt{\beta^* - \frac{\eta^2}{8\alpha^*}}, \quad p_2 = \sqrt{r(0)} - m_2, \quad Q_2 = -\ln(p_2^{-1}(\Lambda_2(1) - m_2)).$$

Utilizing the above expectations of both stochastic processes, we are able to obtain  $\mathbb{E}^T \left[ \sqrt{\nu(t)} \sqrt{r(t)} \right]$  by employing the following relation of dependent random variables and instantaneous correlation:

$$\mathbb{E}^{T}\left[\sqrt{\nu(t)}\sqrt{r(t)}\right] = \mathbb{C}ov^{T}\left[\sqrt{\nu(t)}, \sqrt{r(t)}\right] + \mathbb{E}^{T}\left[\sqrt{\nu(t)}\right]\mathbb{E}^{T}\left[\sqrt{r(t)}\right]$$

In order to figure out  $\mathbb{C}ov^T \left\lfloor \sqrt{\nu(t)}, \sqrt{r(t)} \right\rfloor$ , we utilize the definition of instantaneous correlations:

(31) 
$$\rho_{\sqrt{\nu(t)}\sqrt{r(t)}} = \frac{\mathbb{C}ov^T \left[\sqrt{\nu(t)}, \sqrt{r(t)}\right]}{\sqrt{\mathbb{V}ar^T \left[\sqrt{\nu(t)}\right] \mathbb{V}ar^T \left[\sqrt{r(t)}\right]}}$$

Substitution of the following

$$\mathbb{V}ar^{T}\left[\sqrt{\nu(t)}\right] \approx \frac{\mathbb{V}ar^{T}\left[\nu(t)\right]}{4\mathbb{E}^{T}\left[\nu(t)\right]} \approx q_{1}(t) - \frac{q_{1}(t)l_{1}}{2(l_{1} + \varphi_{1}(t))}$$

and

$$\mathbb{V}ar^{T}\left[\sqrt{r(t)}\right] \approx \frac{\mathbb{V}ar^{T}\left[r(t)\right]}{4\mathbb{E}^{T}\left[r(t)\right]} \approx q_{2}(t) - \frac{q_{2}(t)l_{2}}{2(l_{2} + \varphi_{2}(t))}$$

into (31) gives us

$$\begin{split} &\mathbb{C}ov^{T}\left[\sqrt{\nu(t)},\sqrt{r(t)}\right]\\ &\approx \rho_{\sqrt{\nu(t)}\sqrt{r(t)}}\left(\sqrt{\left(q_{1}(t)-\frac{q_{1}(t)l_{1}}{2(l_{1}+\varphi_{1}(t))}\right)\left(q_{2}(t)-\frac{q_{2}(t)l_{2}}{2(l_{2}+\varphi_{2}(t))}\right)}\right). \end{split}$$

### Appendix C.

In this appendix, we derive approximate expressions of the expectations  $\mathbb{E}_0^T \left[ e^{\widetilde{D}(\Delta t)\nu(t_{j-1}) + \widetilde{E}(\Delta t)r(t_{j-1})} \right]$  and  $\mathbb{E}_0^T \left[ e^{\widehat{E}(\Delta t)r(t_{j-1})} \right]$ . Then, we can obtain an approximation for  $G_j(\nu(0), r(0))$ .

The variables  $\nu(t_{j-1})$  and  $r(t_{j-1})$  can be approximated by normally distributed random variables [12] as follows:

$$\nu(t) \approx \mathcal{N}\left(q_1(t)(l_1 + \varphi_1(t)), q_1(t)^2(2l_1 + 4\varphi_1(t))\right),$$

and

$$r(t) \approx \mathcal{N}\left(q_2(t)(l_2 + \varphi_2(t)), q_2(t)^2(2l_2 + 4\varphi_2(t))\right),$$

where  $q_1(t)$ ,  $l_1$ ,  $\varphi_1(t)$  are defined in (24) and  $q_2(t)$ ,  $l_2$ ,  $\varphi_2(t)$  are defined in (28). Since both approximations of  $\nu(t)$  and r(t) are normally distributed, we can find the characteristic function of their sum which is also normally distributed. Let  $Y(0, t_{j-1}) = \tilde{D}(\Delta t)\nu(t_{j-1}) + \tilde{E}(\Delta t)r(t_{j-1})$ , then

$$\mathbb{E}_{0}^{T}\left[e^{Y(0, t_{j-1})}\right] \approx \exp\left(\mathbb{E}_{0}^{T}\left[Y(0, t_{j-1})\right] + \frac{1}{2}\mathbb{V}ar^{T}\left[Y(0, t_{j-1})\right]\right),$$

where

$$\mathbb{E}_{0}^{T} [Y(0, t_{j-1})] \approx \widetilde{D}(\Delta t)(q_{1}(t_{j-1})(l_{1} + \varphi_{1}(t_{j-1}))) + \widetilde{E}(\Delta t)(q_{2}(t_{j-1})(l_{2} + \varphi_{2}(t_{j-1})))),$$

and

$$\begin{split} &\mathbb{V}ar^{T}\left[Y(0,t_{j-1})\right] \\ &\approx 2\widetilde{D}(\Delta t)\widetilde{E}(\Delta t)\rho_{23}\sqrt{q_{1}(t_{j-1})^{2}(2l_{1}+4\varphi_{1}(t_{j-1})))}\sqrt{q_{2}(t_{j-1})^{2}(2l_{2}+4\varphi_{2}(t_{j-1})))} \\ &\quad + \widetilde{D}(\Delta t)^{2}(q_{1}(t_{j-1})^{2}(2l_{1}+4\varphi_{1}(t_{j-1})))) \\ &\quad + \widetilde{E}(\Delta t)^{2}(q_{2}(t_{j-1})^{2}(2l_{2}+4\varphi_{2}(t_{j-1})))). \end{split}$$

We can apply the same procedure to find the expression of  $\mathbb{E}_0^T \left[ e^{\widehat{E}(\Delta t)r(t_{j-1})} \right]$ , which is given as follows:

$$\begin{split} \mathbb{E}_0^T \left[ e^{\widehat{E}(\Delta t)r(t_{j-1})} \right] &\approx \exp\left( \mathbb{E}_0^T \left[ \widehat{E}(\Delta t)r(t_{j-1}) \right] + \frac{1}{2} \mathbb{V}ar^T \left[ \widehat{E}(\Delta t)r(t_{j-1}) \right] \right) \\ &\approx \exp\left( \widehat{E}(\Delta t)(q_2(t_{j-1})(l_2 + \varphi_2(t_{j-1}))) \right) \\ &\qquad + \frac{\widehat{E}(\Delta t)^2}{2}(q_2(t_{j-1})^2(2l_2 + 4\varphi_2(t_{j-1}))) \right). \end{split}$$

Therefore, an approximation of  $G_j(\nu(0), r(0))$  is given as follows

$$\begin{split} &G_{j}(\nu(0), r(0)) \\ \approx e^{\widetilde{C}(\Delta t)} \cdot \exp\left(\widetilde{D}(\Delta t)(q_{1}(t_{j-1})(l_{1}+\varphi_{1}(t_{j-1}))) + \widetilde{E}(\Delta t)(q_{2}(t_{j-1})(l_{2}+\varphi_{2}(t_{j-1})))\right) \\ &+ \frac{\widetilde{E}(\Delta t)^{2}}{2}(q_{2}(t_{j-1})^{2}(2l_{2}+4\varphi_{2}(t_{j-1}))) + \frac{\widetilde{D}(\Delta t)^{2}}{2}(q_{1}(t_{j-1})^{2}(2l_{1}+4\varphi_{1}(t_{j-1}))) \\ &+ \widetilde{D}(\Delta t)\widetilde{E}(\Delta t)\rho_{23}\sqrt{q_{1}(t_{j-1})^{2}(2l_{1}+4\varphi_{1}(t_{j-1}))}\sqrt{q_{2}(t_{j-1})^{2}(2l_{2}+4\varphi_{2}(t_{j-1}))}) \\ &- 2e^{\widehat{C}(\Delta t)} \cdot \exp\left(\widehat{E}(\Delta t)(q_{2}(t_{j-1})(l_{2}+\varphi_{2}(t_{j-1}))) \\ &+ \frac{\widehat{E}(\Delta t)^{2}}{2}(q_{2}(t_{j-1})^{2}(2l_{2}+4\varphi_{2}(t_{j-1})))\right) + 1. \end{split}$$

#### References

- C. Bernard and Z. Cui, Prices and asymptotics for discrete variance swaps, Appl. Math. Finance 21 (2014), no. 2, 140–173.
- [2] R. N. Bracewell, *The Fourier Transform and Its Applications*, third edition, McGraw-Hill Series in Electrical Engineering. Circuits and Systems, McGraw-Hill Book Co., New York, 1986.
- [3] D. Brigo and F. Mercurio, Interest Rate Models—Theory and Practice, second edition, Springer Finance, Springer-Verlag, Berlin, 2006.
- [4] J. Cao, G. Lian, and T. R. N. Roslan, Pricing variance swaps under stochastic volatility and stochastic interest rate, Appl. Math. Comput. 277 (2016), 72-81. https://doi. org/10.1016/j.amc.2015.12.027
- [5] P. Carr and D. Madan, Towards a theory of volatility trading, In R. Jarrow (editor). Volatility: New Estimation Techniques for Pricing Derivatives, 417–427, London: Risk Publications, 1998.
- [6] B. Chen, L. A. Grzelak, and C. W. Oosterlee, Calibration and Monte Carlo pricing of the SABR-Hull-White model for long-maturity equity derivatives, J. Comput. Finance 15 (2012), 79–113.
- [7] J. C. Cox, J. E. Ingersoll, Jr., and S. A. Ross, A theory of the term structure of interest rates, Econometrica 53 (1985), no. 2, 385–407. https://doi.org/10.2307/1911242
- [8] K. Demeterfi, E. Derman, M. Kamal, and J. Zou, More than you ever wanted to know about volatility swaps, Goldman Sachs Quantitative Strategies Research Notes, 1999.
- D. Duffie, J. Pan, and K. Singleton, Transform analysis and asset pricing for affine jump-diffusions, Econometrica 68 (2000), no. 6, 1343–1376. https://doi.org/10.1111/ 1468-0262.00164
- [10] R. J. Elliott and G.-H. Lian, Pricing variance and volatility swaps in a stochastic volatility model with regime switching: discrete observations case, Quant. Finance 13 (2013), no. 5, 687–698. https://doi.org/10.1080/14697688.2012.676208
- [11] A. Grünbichler and F. A. Longstaff, Valuing futures and options on volatility, J. Banking and Finance 20 (1996), 985–1001. https://doi.org/10.1016/0378-4266(95)00034-8
- [12] L. A. Grzelak and C. W. Oosterlee, On the Heston model with stochastic interest rates, SIAM J. Financial Math. 2 (2011), no. 1, 255–286. https://doi.org/10.1137/ 090756119
- [13] L. A. Grzelak, C. W. Oosterlee, and S. Van Weeren, The affine Heston model with correlated Gaussian interest rates for pricing hybrid derivatives, Quant. Finance 11 (2011), no. 11, 1647–1663. https://doi.org/10.1080/14697688.2011.615216
- [14] \_\_\_\_\_, Extension of stochastic volatility equity models with the Hull-White interest rate process, Quant. Finance 12 (2012), no. 1, 89–105. https://doi.org/10.1080/ 14697680903170809
- [15] S. L. Heston, A closed-form solution for options with stochastic volatility with applications to bond and currency options, Rev. Financ. Stud. 6 (1993), no. 2, 327-343. https://doi.org/10.1093/rfs/6.2.327
- [16] J. H. Kim, J. H. Yoon, and S. H. Yu, Multiscale stochastic volatility with the Hull-White rate of interest, J. Futures Markets 34 (2014), 819–837.
- [17] T. Little T and V. Pant, A finite-difference method for the valuation of variance swaps, J. Comput. Finance 5 (2001), 81–101.
- [18] A. D. Poularikas, Transforms and Applications Handbook, The Electrical Engineering Handbook Series, CRC Press, Boca Raton, FL, 2010. https://doi.org/10.1201/ 9781420066531
- [19] S. N. Singor, L. A. Grzelak, D. D. B. van Bragt, and C. W. Oosterlee, *Pricing inflation products with stochastic volatility and stochastic interest rates*, Insurance Math. Econom. 52 (2013), no. 2, 286-299. https://doi.org/10.1016/j.insmatheco.2013.01.003

- [20] H. Windcliff, P. Forsyth, and K. Vetzal, Pricing methods and hedging strategies for volatility derivatives, J. Banking and Finance 30 (2011), 409–431.
- S.-P. Zhu and G.-H. Lian, On the valuation of variance swaps with stochastic volatility, Appl. Math. Comput. 219 (2012), no. 4, 1654–1669. https://doi.org/10.1016/j.amc. 2012.08.006

JILING CAO SCHOOL OF ENGINEERING COMPUTER AND MATHEMATICAL SCIENCES AUCKLAND UNIVERSITY OF TECHNOLOGY AUCKLAND, NEW ZEALAND *Email address*: j.cao@aut.ac.nz

TEH RAIHANA NAZIRAH ROSLAN SCHOOL OF QUANTITATIVE SCIENCES UNIVERSITI UTARA MALAYSIA SINTOK, KEDAH, MALAYSIA Email address: raihana@uum.edu.my

WENJUN ZHANG SCHOOL OF ENGINEERING COMPUTER AND MATHEMATICAL SCIENCES AUCKLAND UNIVERSITY OF TECHNOLOGY AUCKLAND, NEW ZEALAND Email address: w.zhang@aut.ac.nz