# Features and flaws of a contact interaction treatment of the kaon

Chen Chen,<sup>1,2,3</sup> Lei Chang,<sup>4</sup> Craig D. Roberts,<sup>2,3</sup> Sebastian M. Schmidt,<sup>5</sup> Shaolong Wan,<sup>1</sup> and David J. Wilson<sup>6</sup>

<sup>1</sup>Institute for Theoretical Physics and Department of Modern Physics, University of Science and Technology of China,

Hefei 230026, P. R. China

<sup>2</sup>*Physics Division, Argonne National Laboratory, Argonne, Illinois 60439, USA* 

<sup>3</sup>Department of Physics, Illinois Institute of Technology, Chicago, Illinois 60616-3793, USA

<sup>4</sup>Institut für Kernphysik, Forschungszentrum Jülich, D-52425 Jülich, Germany

<sup>5</sup>Institute for Advanced Simulation, Forschungszentrum Jülich and JARA, D-52425 Jülich, Germany

<sup>6</sup>Department of Physics, Old Dominion University, Norfolk, Virginia 23529, USA

(Received 10 December 2012; published 25 April 2013)

Elastic and semileptonic transition form factors for the kaon and pion are calculated using the leading order in a global-symmetry-preserving truncation of the Dyson-Schwinger equations and a momentum-independent form for the associated kernels in the gap and Bethe-Salpeter equations. The computed form factors are compared both with those obtained using the same truncation but an interaction that preserves the one-loop renormalization-group behavior of QCD and with data. The comparisons show that in connection with observables revealed by probes with  $|Q^2| \leq M^2$ , where  $M \approx 0.4 \,\text{GeV}$  is an infrared value of the dressed-quark mass, results obtained using a symmetry-preserving regularization of the contact interaction are not realistically distinguishable from those produced by more sophisticated kernels, and available data on kaon form factors do not extend into the domain whereupon one could distinguish among the interactions. The situation differs if one includes the domain  $Q^2 > M^2$ . Thereupon, a fully consistent treatment of the contact interaction produces form factors that are typically harder than those obtained with QCD renormalization-group-improved kernels. Among other things also described are a Ward identity for the inhomogeneous scalar vertex, similarity between the charge distribution of a dressed u quark in the  $K^+$  and that of the dressed u quark in the  $\pi^+$ , and reflections upon the point whereat one might begin to see perturbative behavior in the pion form factor. Interpolations of the form factors are provided, which should assist in working to chart the interaction between light quarks by explicating the impact on hadron properties of differing assumptions about the behavior of the Bethe-Salpeter kernel.

DOI: 10.1103/PhysRevC.87.045207

PACS number(s): 12.38.Aw, 12.38.Lg, 11.10.St, 14.40.Df

# I. INTRODUCTION

The concept and definition of strangeness emerged over a roughly 20-year period, following discovery of the (neutral) kaon [1]. Like the charged pions, all kaons are stable against strong and electromagnetic decays. Hence, to the first observers they appeared to survive a strangely long time. As a strong interaction bound state, whose decay is mediated only by the weak interaction (thus, the relatively long lifetime), kaons have been instrumental in establishing the foundation and properties of the standard model, most notably, perhaps, the notions of charge-parity (CP) violation and weak-interaction mixing between quark flavors. Simple phenomena involving kaons continue to provide a valuable means by which to make precision tests of the standard model [2].

The association of strangeness with a distinct quark flavor was complete with the advent of the constituent quark model [3,4]. As a scheme for systematically classifying hadrons according to their quark content, the quark model is adequate for pions and kaons. However, it early became clear [5,6] that quantum mechanical models cannot veraciously describe the masses and interactions of pions and kaons because they are (pseudo-) Goldstone bosons associated with dynamical chiral symmetry breaking (DCSB).

Owing to the existence of nonzero current-quark masses [7], pions and kaons are not consummate Goldstone modes. Comparison between their properties can expose the differences in magnitudes between both the current- and constituent-like masses of u and d quarks and the s quark and the wider impact of these differences. This window on SU(3) flavor symmetry breaking therefore provides direct access to both explicit and dynamical effects in a wide variety of domains. For example, the mass formulas for pseudo-Goldstone bosons involve both current-quark masses and order parameters for DCSB [8,9], and the ratio of kaon and pion valence-u-quark distribution functions provides access to a renormalization scale-invariant ratio of DCSB order parameters [10,11].

Herein we analyze kaon and pion elastic and semileptonic transition form factors with the framework of QCD's Dyson-Schwinger equations [12–14]. This study is an integral part of a larger programme, aimed at charting the interaction between light quarks by explicating the impact of differing assumptions about the behavior of the Bethe-Salpeter kernel on the spectrum of hadrons and on their elastic and transition form factors on a large domain of momentum transfer. Material progress has been made in connection with u- and d-quark systems [15–19], and a spectrum of mesons and baryons with one or more s quarks was recently computed [20]. In order to extend the latter to predictions for elastic and transition form factors of baryons containing s quarks, it is necessary to compute such form factors for mesons containing s quarks.

This need is readily explained [18]. Many properties of baryons are successfully described via a Poincaré covariant Faddeev equation that expresses the presence of non-point-like diquark correlations [21], evidence for the existence of which is accumulating [19,22–24]. There is a fundamental mathematical similarity between diquark correlations and uniquely identified meson analogs [25]. Hence, computing the properties of these analogs is principally equivalent to producing results for the diquark correlations [18], and form factors for diquark correlations are a necessary piece in the computation of baryon form factors [19].

In addition, as indicated above, these meson form factors are interesting in their own right. The pion elastic form factor is much studied theoretically and, on a modest domain, constrained well experimentally [26–28]. However, there are fewer single-framework analyses of the pion transition and kaon form factors in which quark-gluon dynamics is discernible (e.g., Refs. [29–35]), and the data are typically old and imprecise [36–39]. We thus focus primarily on the kaon elastic and transition ( $K_{\ell 3}$ ) form factors and the pion transition ( $\pi_{e3}$ ). (N.B. Except in connection with the pion transition form factor, we assume isospin symmetry.)

As a Poincaré-covariant framework, capable of simultaneously implementing light-quark confinement and expressing DCSB, and admitting a symmetry-preserving truncation scheme, the Dyson-Schwinger equations (DSEs) are an excellent tool for analysis of these form factors involving the pion and kaon pseudo-Goldstone bosons. Our study will exploit a symmetry-preserving treatment of a vector×vector contact interaction. In contrasting the behavior produced by such an interaction with that obtained using a momentumdependent interaction, which preserves the one-loop renormalization group behavior of QCD, we will achieve comparisons that expose those observables which are most sensitive to the infrared evolution of the strong interaction's running coupling and masses or might become so in future with additional experimental effort. Moreover, from careful interpretation of the contact-interaction results, one can draw additional valuable insights. To express this differently, we take a global perspective centered on the strong interaction and make no effort to fine tune interaction parameters. Plainly, then, we do not intend that this study should make a material contribution to precision tests of the Standard Model. Rather, we seek to identify those aspects of kaon and pion physics that can serve to discriminate between conjectures about strong interaction dynamics.

In Sec. II we introduce the matrix elements that must be computed, present the associated kinematics, provide some background material on the nature of SU(3) flavor symmetry breaking, and present the formulas we use to calculate the matrix elements. We also detail the impact of symmetries and dynamics on the vector part of the dressed-quark-Wboson vertex: An informed understanding of this vertex is crucial in any analysis of hadron form factors. This section is complemented by three appendices. They detail our symmetrypreserving treatment of the vector × vector contact interaction, including some information about the gap and Bethe-Salpeter equations and current conservation, and list a formula for the kaon elastic form factor, which is readily mapped into an expression for the analogous pion form factor. In Secs. III and IV we present our results along with a detailed comparative analysis in the context of experiment and kindred theoretical studies. We recapitulate and conclude in Sec. V.

#### **II. FORM FACTORS**

# A. Definitions

We are interested in the following matrix elements:

$$\begin{aligned} M^K_\mu(P,Q) &= \langle K^+(p) | \sum_{f=u,\bar{s}} e_f \bar{q}_f i \gamma_\mu q_f | K^+(k) \rangle \\ &= 2 P_\mu F_K(Q^2), \end{aligned}$$
(1)

$$M^{\pi}_{\mu}(P,Q) = \langle \pi^+(p) | \sum_{f=u,\bar{d}} e_f \bar{q}_f i \gamma_{\mu} q_f | \pi^+(k) \rangle$$

$$= 2P_{\mu}F_{\pi}(Q^{2}), \qquad (2)$$
$$M_{\mu}^{K_{\ell 3}}(P, Q) = \langle \pi^{0}(p)|\bar{s}i\gamma_{\mu}u|K^{+}(k)\rangle$$

$$= \frac{1}{\sqrt{2}} [f_{+}^{K}(Q^{2}) 2P_{\mu} - f_{-}^{K}(Q^{2})Q_{\mu}], \quad (3)$$

$$\begin{aligned} \mathcal{M}^{\pi_{e3}}_{\mu}(P,\,Q) &= \langle \pi^{0}(p) | \bar{d}i \gamma_{\mu} u | \pi^{+}(k) \rangle \\ &= \frac{1}{\sqrt{2}} [f^{\pi}_{+}(Q^{2}) 2P_{\mu} - f^{\pi}_{-}(Q^{2})Q_{\mu}], \end{aligned}$$
(4)

where  $e_u = 2/3$ ,  $e_{\bar{d}} = 1/3 = e_{\bar{s}}$ ; 2P = k + p, Q = p - k, with  $k^2 = -m_K^2$ ,  $-m_\pi^2$  and  $p^2 = -m_K^2$ ,  $-m_\pi^2$ , depending on the initial and final state, and the squared-momentum-transfer is  $t = -Q^2$ .<sup>1</sup>

In connection with the elastic form factors

2

$$P \cdot Q = 0$$
 and  $P^2 = -m_H^2 - \frac{1}{4}Q^2$ , (5)

with H = K,  $\pi$  as appropriate. For the  $K_{\ell 3}$  transitions, on the other hand,

$$P \cdot Q = m_K^2 - m_\pi^2 =: \Delta_{K\pi},$$
 (6a)

$$2P^{2} = -(m_{K}^{2} + m_{\pi}^{2}) - \frac{1}{2}Q^{2} =: -\Sigma_{K\pi} - \frac{1}{2}Q^{2}, \quad (6b)$$

and  $t_m = (m_K - m_\pi)^2 < \Delta_{K\pi}$  is the largest value of the squared-momentum transfer in the physical decay process. The kinematic constraints for the  $\pi_{e3}$  transition are obtained from Eqs. (6) by the replacements  $K \to \pi^+, \pi \to \pi^0$ .

We note that in the isospin symmetric limit,  $f_{-}^{\pi} \equiv -F_{\pi}$  and  $f_{-}^{\pi} \equiv 0$ . Moreover, in the limit of exact SU(3) flavor symmetry,  $f_{+}^{\pi,K} \equiv -F_{\pi}$  and  $f_{-}^{\pi,K} \equiv 0$ . Consequently,  $f_{-}^{K}$  should be a sensitive gauge of SU(3) breaking. It is notable, too, that away from the SU(3) flavor symmetry limit the Ademollo-Gatto theorem ensures  $[f_{+}^{K}(0)]^{2} \approx 1$  [40]. A consideration of contemporary theoretical estimates [2] indicates

$$|f_{+}^{K}(0)| = 0.97 \pm 0.01.$$
<sup>(7)</sup>

An experimental estimate can be inferred using values of the Cabibbo-Kobayashi-Maskawa matrix element  $V_{us}$  in Ref. [39]:

$$|f_{\pm}^{K}(0)| = 0.9605 \pm 0.0061.$$
(8)

As a measure of the divergence  $Q_{\mu}M_{\mu}^{K_{\ell 3}}(P,Q)$ , the function

$$f_0^K(Q^2) = f_+^K(Q^2) - \frac{Q^2}{m_K^2 - m_\pi^2} f_-^K(Q^2)$$
(9)

<sup>&</sup>lt;sup>1</sup>We use a Euclidean metric:  $\{\gamma_{\mu}, \gamma_{\nu}\} = 2\delta_{\mu\nu}; \ \gamma_{\mu}^{\dagger} = \gamma_{\mu}; \ \gamma_{5} = \gamma_{4}\gamma_{1}\gamma_{2}\gamma_{3}, \ \text{tr}[\gamma_{5}\gamma_{\mu}\gamma_{\nu}\gamma_{\rho}\gamma_{\sigma}] = -4\epsilon_{\mu\nu\rho\sigma}; \ \sigma_{\mu\nu} = (i/2)[\gamma_{\mu}, \gamma_{\nu}]; \ a \cdot b = \sum_{i=1}^{4} a_{i}b_{i}; \ \text{and} \ Q_{\mu} \ \text{spacelike} \Rightarrow Q^{2} > 0.$ 

is also useful in characterizing the transitions. According to Ref. [41], current algebra predicts

$$f_0^K(Q^2 = -\Delta_{K\pi}) = \frac{f_K}{f_\pi} + \Delta_{\rm CT} = 1.20 + \Delta_{\rm CT}, \qquad (10)$$

where  $\Delta_{K\pi}$ , defined in Eq. (6a), is an albeit unphysical momentum transfer,  $f_K$  and  $f_{\pi}$  are the mesons' leptonic decay constants [39], and  $\Delta_{\text{CT}} = O(m_u, m_d)$ . The correction  $\Delta_{\text{CT}}$  is generally found to be small [42] (namely of a magnitude similar to the error in  $f_K/f_{\pi}$ ) and is, therefore, neglected hereafter.

## B. Semileptonic decays

In any study of hadron physics observables it is critical to preserve symmetries. For example, if one does not ensure satisfaction of the vector Ward-Green-Takahashi identity [43–45] throughout a computation of the pion's elastic form factor, i.e., in the gap and Bethe-Salpeter equations, and in the expression for the matrix element in Eq. (2), one cannot even guarantee the pion will have unit charge [46]. The DSE framework is distinguished by the existence of at least two nonperturbative, symmetry-preserving truncation schemes [47–49]. Herein we use a truncation that may be described as leading-order in the scheme of Refs. [47,48], namely the rainbow-ladder approximation, because it is a quantitatively reliable tool for computation of the properties of pions and kaons, for reasons that are well understood [50,51].

In the rainbow-ladder treatment of a vector  $\times$  vector contact interaction, the matrix element in Eq. (3) is

$$M_{\mu}^{K_{\ell^{3}}}(P,Q) = \sqrt{2} N_{c} \operatorname{tr}_{D} \int \frac{d^{4}t}{(2\pi)^{4}} \Gamma_{\pi}(-p) S_{u}(t) \Gamma_{K}(k) \\ \times S_{s}(t+k) i \mathcal{V}_{\mu}^{su}(Q) S_{u}(t+p).$$
(11)

In Eq. (11),  $S_{u,s}$  are dressed-quark propagators and  $\Gamma_{\pi,K}$  are meson Bethe-Salpeter amplitudes. In the context of the rainbow-ladder truncation of the contact interaction, their forms are described in Appendix A.

## 1. Weak vector vertex

The remaining element in Eq. (11) is the vector piece of the dressed-quark–W-boson vertex,  $\mathcal{V}^{su}_{\mu}(Q)$ , which satisfies a Ward-Green-Takahashi identity:

$$Q_{\mu}i\mathcal{V}_{\mu}^{su}(Q) = S_{s}^{-1}(q+Q) - S_{u}^{-1}(q) - (m_{s} - m_{u})\Gamma_{I}^{su}(Q),$$
(12)

where  $\Gamma_I^{su}$  is an analogous Dirac scalar vertex. (The axial-vector piece of the quark–W-boson coupling cannot contribute to a  $0^- \rightarrow 0^-$  transition in the Standard Model.) In order to highlight the symmetry-preserving nature of our treatment of the contact interaction, it is worth detailing the computation of  $\Psi_{\mu}^{su}$ .

Using the interaction kernels in Appendix A, the inhomogeneous Bethe-Salpeter equation for the dressed-quark–W-boson vertex is

$$\Psi^{su}_{\mu}(Q) = \gamma_{\mu} - \frac{16\pi\alpha_{\rm IR}}{3m_G^2} \int \frac{d^4t}{(2\pi)^4} \gamma_{\alpha} S_s(t+Q) \Gamma^{su}_{\mu}(Q) S_u(t) \gamma_{\alpha}$$
(13)

and that for its scalar counterpart is

$$\Gamma_I^{su}(Q) = I_{\rm D} - \frac{16\pi\alpha_{\rm IR}}{3m_G^2} \int \frac{d^4t}{(2\pi)^4} \gamma_\alpha S_s(t+Q)\Gamma_I^{su}(Q)S_u(t)\gamma_\alpha.$$
(14)

With a symmetry-preserving treatment of the contact interaction, the vector vertex has the general form

$$\mathcal{V}^{su}_{\mu}(Q) = \gamma^{T}_{\mu} P^{su}_{T}(Q^{2}) + \gamma^{L}_{\mu} P^{su}_{1L}(Q^{2}) - i Q_{\mu} I_{\rm D} P^{su}_{2L}(Q^{2}),$$
(15)

where  $Q_{\mu}\gamma_{\mu}^{T} = 0$ ,  $\gamma_{\mu}^{T} + \gamma_{\mu}^{L} = \gamma_{\mu}$ , and the scalar vertex may be written

$$\Gamma_I^{su}(Q) = I_{\rm D} \, \mathcal{E}_I^{su}(Q^2). \tag{16}$$

These expressions are simple, in part because a momentumindependent interaction cannot support a dependence on relative momentum.

With these things in mind, consider Eq. (14), which may be written

$$I_{\rm D} \mathcal{E}_I^{su}(Q^2) = I_{\rm D} - \mathcal{E}_I^{su}(Q^2) \frac{16\pi\alpha_{\rm IR}}{3m_G^2} \\ \times \int \frac{d^4t}{(2\pi)^4} \gamma_\alpha S_s(t+Q) S_u(t) \gamma_\alpha.$$
(17)

It is straightforward to evaluate the expression on the second line: compute the Dirac contraction; introduce a Feynman parametrization, characterized by the parameter  $\alpha$ ; shift the integration variable  $t \rightarrow t - \alpha Q$ ; and thereby arrive at

$$K_{\mathcal{E}}^{su}(Q^{2}) = \frac{16\pi\alpha_{\rm IR}}{3m_{G}^{2}} \int \frac{d^{4}t}{(2\pi)^{4}} \gamma_{\alpha} S_{s}(t+Q) S_{u}(t) \gamma_{\alpha}$$
(18)  
$$= -\frac{4\alpha_{\rm IR}}{3\pi m_{G}^{2}} \int_{0}^{1} d\alpha \int_{0}^{\infty} dy \, y \frac{y - \alpha \hat{\alpha} Q^{2} - M_{u} M_{s}}{[y + w_{u\bar{s}}]^{2}},$$
(19)

where  $w_{u\bar{s}} = \omega_{u\bar{s}}(\alpha, Q^2)$ , with the latter defined in Eq. (A13). At this point, Eqs. (A9) and (A14) may be used to obtain

$$K_{\mathcal{E}}^{su}(Q^{2}) = -\frac{4\alpha_{\rm IR}}{3\pi m_{G}^{2}} \int_{0}^{1} d\alpha \Big[ C^{\rm iu}(w_{u\bar{s}}) - C_{1}^{\rm iu}(w_{u\bar{s}}) - (M_{u}M_{s} + \alpha\hat{\alpha}Q^{2})\overline{C}_{1}^{\rm iu}(w_{u\bar{s}}) \Big],$$
(20)

and, hence, the scalar vertex is Eq. (16) with

$$\mathcal{E}_{I}^{su}(Q^{2}) = \frac{1}{1 + K_{\mathcal{E}}^{su}(Q^{2})}.$$
(21)

Comparison with Eq. (B15) in Ref. [20] shows that, as it should, the rainbow-ladder scalar vertex exhibits a pole at  $Q^2 = -m_{\kappa}^2$ ; i.e., at the mass of the lightest  $u\bar{s}$ -scalar excitation.

We return now to the vector vertex. Substituting Eq. (15) into Eq. (13) and drawing on Eq. (16), one finds

$$P_{1L}^{su}(Q^2) \equiv 1.$$
 (22)

One may determine  $P_T^{su}(Q^2)$  by first contracting Eq. (13) with the transverse projection operator  $T_{\mu\nu}(Q) = \delta_{\mu\nu} - Q_{\mu}Q_{\nu}/Q^2$ , then proceeding as with the derivation of Eq. (21)

$$P_T^{su}(Q^2) = \frac{1}{1 + K_V^{su}(Q^2)},$$
(23)

$$K_V^{su}(Q^2) = -\frac{2\alpha_{\rm IR}}{3\pi m_G^2} \int_0^1 d\alpha \Big[ M_u M_s - M_u^2 \hat{\alpha} - M_s^2 \alpha - 2\alpha \hat{\alpha} Q^2 \Big] \overline{C}_1^{\rm iu}(w_{u\bar{s}}).$$
(24)

Comparison with Eq. (19) in Ref. [20] shows that, naturally, the transverse part of the rainbow-ladder vector vertex exhibits a pole at  $Q^2 = -m_{K^*}^2$ , i.e., at the mass of the lightest  $u\bar{s}$ -vector excitation.

Only the computation of  $P_{2L}^{su}(Q^2)$  remains. This may be accomplished by, first, contracting Eq. (13) with  $iQ_{\mu}$  and then using the identity

$$i\gamma \cdot Q = S_s^{-1}(t+Q) - S_u^{-1}(t) - M_s + M_u$$
 (25)

and, subsequently, the gap equations for the s and u quarks, Eq. (A3), and, finally, Eq. (18), so one arrives at

$$Q^{2}P_{2L}^{su}(Q^{2}) = (m_{u} - m_{s})\mathcal{F}_{I}^{su}(Q^{2}) - M_{u} + M_{s}.$$
 (26)

It is straightforward now to verify the Ward-Green-Takahashi identity, Eq. (12), by direct substitution.

It is worth noting that  $\mathcal{V}_{\mu}^{su}$  does not exhibit a pole at  $Q^2 = 0$ . This is so because

$$(m_s - m_u)\mathcal{E}_I^{su}(Q^2 = 0) = M_s - M_u, \qquad (27)$$

as may readily be verified using the u- and s-quark gap equations, Eq. (A3), and Eqs. (16) and (18).

Equation (27) is a particular example of a general identity that is true irrespective of the interaction. In a renormalizable relativistic quantum gauge field theory the scalar vertex at zero total momentum, Q = 0, takes the form

$$\Gamma_I^{su}(k; Q=0; \zeta) = I_{\rm D} \mathcal{I}_I^{su}(k^2; \zeta) + i\gamma \cdot k \mathcal{G}_I(k^2; \zeta), \quad (28)$$

where *k* is the relative momentum and  $\zeta$  is the renormalization point. The scalar functions in this expression satisfy

$$\left(m_{s}^{\zeta} - m_{u}^{\zeta}\right) \mathcal{E}_{I}^{su}(k^{2};\zeta) = B_{s}(k^{2};\zeta) - B_{u}(k^{2};\zeta), \quad (29a)$$

$$(m_{s}^{\zeta} - m_{u}^{\zeta})G_{I}^{su}(k^{2};\zeta) = A_{s}(k^{2};\zeta) - A_{u}(k^{2};\zeta), \quad (29b)$$

where the general form of the dressed propagator for a fermion with flavor f is given by

$$S_f^{-1}(k;\zeta) = i\gamma \cdot kA_f(k^2;\zeta) + I_{\rm D} B_f(k^2;\zeta).$$
(30)

Equations (29) will be recognized as finite-difference generalizations of better-known scalar Ward identities [52],

$$\mathcal{E}_{I}^{ff}(k^{2};\zeta) = \frac{\partial}{\partial m_{f}^{\zeta}} B_{f}(k^{2};\zeta), \qquad (31a)$$

$$\mathcal{G}_{I}^{ff}(k^{2};\zeta) = \frac{\partial}{\partial m_{f}^{\zeta}} A_{f}(k^{2};\zeta). \tag{31b}$$

### 2. Vertex nonanalyticities

We have explained that, when computed in rainbow-ladder truncation, the vector vertex exhibits poles at the location of various bound states. For the  $K_{\ell 3}$  transition form factors, this translates into the appearance of a pole in  $f_+^K(Q^2)$  at  $Q^2 = -m_{K^*}^2$ , where  $m_{K^*}$  is the mass of the  $K^*$  meson, and a pole in  $f_0^K(Q^2)$  at  $Q^2 = -m_{\kappa}^2$ , where  $m_{\kappa}$  is the rainbow-ladder mass of the  $u\bar{s}$  scalar meson.

When one proceeds beyond rainbow-ladder truncation, these poles in the form factors are smeared by widths. The same class of corrections to the rainbow-ladder truncation contains those diagrams whose point-meson analog is  $K\pi$  rescattering for the  $K_{\ell 3}$  transition and KK and  $\pi\pi$  rescattering for the respective elastic form factors. Such effects are modest in the neighbourhood of  $Q^2 = 0$ . For example,  $\pi\pi$  rescattering increases the pion's charge radius by  $\leq 10\%$ , beyond that obtained in a complete rainbow-ladder treatment (which necessarily includes a simple-pole associated with the  $\rho$  meson) [12,16,53,54]. Furthermore, the impact of such corrections diminishes rapidly with increasing spacelike momenta because hard probes expose the structure of a hadron's dressed-quark core.

On the other hand, rescattering effects on form factors increase as the squared-momentum transfer moves toward a timelike value associated with a nonanalytic feature in the *S* matrix, such as a production threshold. This might be particularly important for the  $K_{\ell 3}$  transitions because  $t_m \approx (1/3)t_p$ ,  $t_p = (m_K + m_\pi)^2$ . In Ref. [30] such considerations led to exploration of the impact of a beyond-rainbow-ladder correction to the weak vector vertex, which in our context corresponds to the following ansatz:

$$\mathcal{V}^{su}_{\mu}(Q) \to \mathcal{V}^{su}_{\mu}(Q) + c_l \gamma_{\mu} \mathrm{e}^{t/t_p} \mathcal{L}^{su}(Q^2), \qquad (32)$$

with  $c_l$  a parameter (see Table II) and

$$\mathcal{L}^{su}(t = -Q^2) = 2 + \left[\frac{\Delta_{K\pi}}{t} - \frac{\Sigma_{K\pi}}{\Delta_{K\pi}}\right] \ln \frac{m_{\pi}^2}{m_K^2} - \frac{\nu(t)}{t} \ln \frac{[t + \nu(t)]^2 - \Delta_{K\pi}^2}{[t - \nu(t)]^2 - \Delta_{K\pi}^2}, \quad (33)$$

where  $v(t)^2 = (t - t_p)(t - t_m)$ . It was shown in Ref. [30] that the precise form of  $\mathcal{L}(t)$  is unimportant—only its analytic structure matters. [N.B.  $\mathcal{L}^{su}(t)$  is regular in the neighborhood of t = 0.]

#### 3. Kaon leptonic transition form factors

All elements necessary for the computation of  $f_{\pm}^{K}(Q^{2})$  are now in hand. They may be obtained from M(P, Q) in Eq. (11) as follows:

$$f_{+}^{K}(Q^{2}) = \frac{1}{\sqrt{2}} \frac{Q^{2} P \cdot M - P \cdot Q \ Q \cdot M}{P^{2} Q^{2} - (P \cdot Q)^{2}}, \qquad (34a)$$

$$f_{-}^{K}(Q^{2}) = \sqrt{2} \frac{P \cdot Q P \cdot M - P^{2} Q \cdot M}{P^{2} Q^{2} - (P \cdot Q)^{2}}.$$
 (34b)

Formulae for the quantities  $P \cdot M$  and  $Q \cdot M$  are straightforward to compute but the expressions are lengthy and we choose not to reproduce them herein.

### 4. Pion leptonic transition form factors

The form factors associated with the  $\pi_{e3}$  decay may be obtained by following the pattern described above: one must merely change  $\bar{s} \rightarrow \bar{d}$ .

## C. Elastic

#### 1. Kaon

The matrix element in Eq. (1) can be decomposed thusly:

$$M_{\mu}(P,Q) = e_{u}M_{\mu}^{uu\bar{s}}(P,Q) + e_{\bar{s}}M_{\mu}^{u\bar{s}\bar{s}}(P,Q), \quad (35)$$

where the expressions

$$M^{uus}_{\mu}(P,Q) = 2P_{\mu}F^{u}_{K^{+}}(Q^{2}), \qquad (36a)$$

$$M_{\mu}^{u\bar{s}\bar{s}}(P,Q) = 2P_{\mu}F_{K^{+}}^{\bar{s}}(Q^{2})$$
(36b)

define the flavor-separated charged-kaon form factors such that

$$F_{K^+}(Q^2) = e_u F_{K^+}^u(Q^2) + e_{\bar{s}} F_{K^+}^{\bar{s}}(Q^2).$$
(37)

It is noteworthy that the canonical normalization condition for the kaon Bethe-Salpeter amplitude ensures  $F_{K^+}^u(Q^2 = 0) = 1 = F_{K^+}^{\bar{s}}(Q^2 = 0)$ . (See Appendix C for additional comments.)

In rainbow-ladder truncation,

$$M^{uu\bar{s}}_{\mu}(P,Q) = 2N_c \operatorname{tr}_{\mathrm{D}} \int \frac{d^4t}{(2\pi)^4} i\Gamma_K(-p)S_u(t+p) \\ \times i\mathcal{V}^{uu}_{\mu}(Q)S_u(t+k)i\Gamma_K(k)S_s(t), \quad (38a)$$

$$M_{\mu}^{u\bar{s}\bar{s}}(P,Q) = 2N_{c} \operatorname{tr}_{D} \int \frac{d^{4}t}{(2\pi)^{4}} i \Gamma_{K}(-p) S_{u}(t) i \Gamma_{K}(k)$$
$$\times S_{s}(t-k) i \mathcal{V}_{\mu}^{ss}(Q) S_{s}(t-p). \tag{38b}$$

All elements in these expressions are already known. In particular, the vertices  $\mathcal{V}_{\mu}^{ff}(Q)$  are natural specializations of Eq. (15). From this it is plain that, in rainbow-ladder truncation, the kaon electromagnetic form factor possesses poles at the masses of  $\rho$ - and  $\phi$ -like mesons. The pole at the ground-state  $\rho$ -meson mass is naturally not kinematically accessible since  $m_{\rho} < 2m_K$ .

The neutral kaon is not an eigenstate of the charge conjugation operation and, hence, this particle has a nonzero elastic form factor,

$$F_{K^0}(Q^2) = e_d F_{K^0}^d(Q^2) + e_{\bar{s}} F_{K^0}^{\bar{s}}(Q^2),$$
(39)

where

$$2P_{\mu}F^{d}_{K^{0}}(Q^{2}) = M^{dd\bar{s}}_{\mu}(P,Q), \qquad (40a)$$

$$2P_{\mu}F_{K^{0}}^{\bar{s}}(Q^{2}) = M_{\mu}^{d\bar{s}\bar{s}}(P,Q), \qquad (40b)$$

with these last two expressions obtained by analogy with Eqs. (38). In the isospin symmetry limit, which we usually employ herein,

$$F_{K^0}^d(Q^2) = F_{K^+}^u(Q^2), \quad F_{K^0}^{\bar{s}}(Q^2) = F_{K^+}^{\bar{s}}(Q^2).$$
 (41)

Analysis of the expression in Eq. (36a) yields

$$F_{K^{+}}^{u}(Q^{2}) = P_{T}^{uu}(Q^{2}) \Big[ T_{K,EE}^{u}(Q^{2}) E_{u\bar{s}}^{2} + T_{K,EF}^{u}(Q^{2}) E_{u\bar{s}} F_{u\bar{s}} + T_{K,FF}^{u}(Q^{2}) F_{u\bar{s}}^{2} \Big],$$
(42)

where the functions  $T_K^u(Q^2)$  are given in Appendix B,  $E_{u\bar{s}}$ ,  $F_{u\bar{s}}$  are elements in the kaon's Bethe-Salpeter amplitude [Eq. (A11)], and  $P_T^{uu}(Q^2)$  is plain from Eq. (23).

It will be observed that Eq. (38a) is mapped into Eq. (38b) under the interchanges  $\bar{s} \leftrightarrow u$ ,  $k \leftrightarrow -p$ . The latter changes none of the kinematic relations. Hence,

$$F_{K^{+}}^{\bar{s}}(Q^{2}) = P_{T}^{ss}(Q^{2}) \left[ T_{K,EE}^{s}(Q^{2}) E_{u\bar{s}}^{2} + T_{K,EF}^{s}(Q^{2}) E_{u\bar{s}} F_{u\bar{s}} \right. \\ \left. + T_{K,FF}^{s}(Q^{2}) F_{u\bar{s}}^{2} \right],$$
(43)

with the functions  $T_K^s(Q^2)$  obtained from the expressions in Eq. (B1) by the interchange  $\bar{s} \leftrightarrow u$ .

#### 2. Pion

The expression for the charged-pion elastic form factor is obtained by setting  $\bar{s} \rightarrow \bar{d}$  in the formulas described above. Since we assume isospin symmetry, this process yields

$$F_{\pi^+}(Q^2) = (e_u + e_{\bar{d}}) F_{\pi^+}^u(Q^2) = F_{\pi^+}^u(Q^2).$$
(44)

It may also be read from Eq. (A1) in Ref. [18].

# **III. RESULTS: ELASTIC**

All information necessary for computation of the form factors is now available.

# A. Charged kaon

We begin with the  $K^+$  elastic form factor. In the upper panel of Fig. 1 we depict the contact-interaction result for  $F_K(Q^2)$ , computed with the model parameters specified in Table III and Eq. (C2). On the domain  $x \in (-1, 10]$ , the function

$$F_K(x) \stackrel{\text{interpolation}}{=} \frac{1 + 1.112x + 0.228x^2}{1 + 1.778x + 0.780x^2},$$
 (45)

with  $x = Q^2/m_{\rho}^2$ , provides an accurate interpolation. The figure also presents a comparison with both the DSE computation that successfully predicted the pion electromagnetic form factor [32] and extant data [37].

Two things are immediately apparent. First, as also observed elsewhere [15–20], in connection with observables determined by probes with  $|Q^2| \leq M^2$ , results obtained using a symmetry-preserving regularization of the contact interaction are not realistically distinguishable from those produced by the most sophisticated QCD renormalization-group-improved kernels currently available. In addition, available data on the charged-kaon form factor do not extend into the domain whereupon one could distinguish between contact-interaction results and those obtained with QCD-like kernels.

As the lower panel in Fig. 1 shows, the picture changes completely if one includes the domain  $Q^2 > M^2$ . It was demonstrated in Ref. [55] that pseudoscalar meson Bethe-Salpeter amplitudes necessarily possess components that may be described as pseudovector in character. These components impact materially on a vast array of quantities involving pseudoscalar mesons and, of particular relevance herein, the large- $Q^2$  behavior of their form factors [15,56]. Namely if

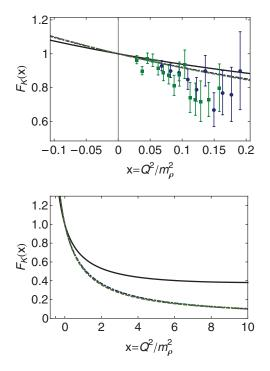


FIG. 1. (Color online) Upper panel: Computed charged-kaon elastic form factor (solid curve), cf. the prediction in Ref. [32] (dashed curve) and extant data: circles [37] and squares [38]. Lower panel: Comparison of the contact interaction result with the monopole fit to the charged-kaon form factor in Ref. [32]. The dot-dashed curve in both panels is our computed result if one (erroneously) neglects the pseudovector component of the kaon; i.e., sets  $F_{u\bar{s}} \equiv 0$  in Eq. (A11). In all cases the results are rescaled with the appropriate value of  $m_{\rho}$ , namely, for the curves, that computed with the interaction, and, for the data, the empirical value.

the meson is bound by an interaction whose behavior at large relative momentum is  $(1/k^2)^n$ , then

$$F_M(Q^2) \stackrel{Q^2 \gg M^2}{\simeq} \left[\frac{1}{Q^2}\right]^n,\tag{46}$$

up to  $\ln Q^2/M^2$  corrections, where *M* is the infrared value of the dressed-quark mass. This explains the divergence between the solid and dashed curves in the lower panel of Fig. 1: The former is obtained with our symmetry-preserving treatment of a contact interaction,  $(1/k^2)^{n=0}$ , and the latter with the like treatment of a QCD renormalization-group-improved

 $(1/k^2)^{n=1}$  interaction. The marked discrepancy highlights the potential for empirical data to chart the pointwise behavior of the strong interaction between light quarks.

In order to complete the illustration of these points, the dot-dashed curve in Fig. 1 depicts the result obtained with a contact interaction if the pseudovector component of the kaon's Bethe-Salpeter amplitude is erroneously omitted, i.e., one sets  $F_{u\bar{s}} \equiv 0$  in Eq. (A11). Plainly, if this error is made, as was formerly typical [57,58], then there is no realistic means by which to distinguish between  $(1/k^2)^{n=0}$  and  $(1/k^2)^{n=1}$  interactions, if the latter does not also make the mistake of ignoring the pseudoscalar meson's pseudovector components [46]. The dot-dashed curve in Fig. 1 may be interpolated using

$$F_K^{F\equiv0}(x) \stackrel{\text{interp.}}{=} \frac{1 - 0.237x - 0.749x^2}{1 + 0.643x - 0.984x^2 - 0.632x^3}.$$
 (47)

Significantly, the nearly identical behavior of the dashed and dot-dashed curves was not achieved by fine-tuning any parameters in our contact interaction: The same values were used for  $F_{u\bar{s}} \neq 0$  as for  $F_{u\bar{s}} \equiv 0$ . The curves are strikingly similar because the few parameters in both our interaction and that in Ref. [32] were fixed through fitting the same small set of static pion and kaon properties with equivalent accuracy.

In Table I we list our calculated radii in comparison with both those computed in Ref. [32] and experiment [39]. The QCD renormalization-group-improved interaction produces results in better agreement with empirical values. However, analyses that (mistakenly) omit a pseudoscalar meson's pseudovector component are again seen to produce deceptively good results, something which explains, in part, the allure of such mistreatment of a contact interaction.

On the other hand, a more positive view might reasonably be advocated. Bearing in mind that the veracious treatment of a contact interaction is readily distinguishable from QCD, a  $F_{f\bar{g}} \rightarrow 0$  ansatz may be used judiciously to produce a useful model of phenomena in hadron physics, so long as neither agreement nor disagreement with experiment is interpreted as a challenge to QCD. Contemporary examples of this approach can be found in, e.g., Refs. [59,60], and we exploit it in Sec. III D.

## B. Flavor-separated kaon elastic

In Fig. 2 we depict the charged kaon's flavor-separated form factors:  $F_{K^+}^u$  and  $F_{K^+}^{\bar{s}}$  in Eq. (37). The curves are accurately

TABLE I. Row 1: Calculated radii, quoted in units of the computed value of  $1/m_{\rho}$  (see Table III). The " $F \equiv 0$ " superscript indicates a result obtained by (erroneously) omitting the pseudovector components of the pseudoscalar mesons. [N.B. We quote the magnitude of the neutral kaon radius because  $(r_K^0)^2 = -6F'_{K^0}(0) < 0$ .] Row 2: Results from Refs. [32,34], expressed in units of that study's computed value of  $1/m_{\rho}$ . Row 3: Experimental values [39], quoted in terms of the empirical value of  $1/m_{\rho}$ . These values span two columns since experiment cannot suppress a meson's pseudovector component. [N.B.  $r_{K\pi}^2 = -6f_+^{K'}(0)/f_+^{K}(0)$  and the empirical value is determined from the quadratic fit to the  $K_{e3}^{\pm}$  form factor.]

	$r_{K^+}$	$r_{K^+}^{F\equiv 0}$	$ r_{K^0} $	$ r_{K^0}^{F\equiv 0} $	$r_{\pi}+$	$r_{\pi^+}^{F\equiv 0}$	$r_{K\pi}$	$r_{K\pi}^{F\equiv0}$
Computed	2.00	2.30	0.78	0.85	2.12	2.40	1.79	2.10
Refs. [32,34]	2.32		1.10		2.52		2.44	
Empirical	$2.20\pm0.12$		$1.09\pm0.07$		$2.64\pm0.03$		$2.14\pm0.07$	

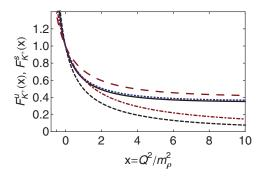


FIG. 2. (Color online) Flavor-separated form factors for the  $K^+$ , defined in Eq. (37). The solid curve denotes the fully consistent contact interaction result for  $F_{K^+}^u$ ; the short-dashed curve denotes the  $F_{u\bar{s}} \equiv 0$  result for  $F_{K^+}^u$ ; the long-dashed curve denotes the fully consistent contact interaction result for  $F_{K^+}^{\bar{s}}$ ; and the dot-dashed curve denotes the  $F_{u\bar{s}} \equiv 0$  result for  $F_{K^+}^{\bar{s}}$ . For comparison, the dotted curve is  $F_{\pi^+}^u = F_{\pi^+}^{\bar{d}}$  in Eq. (44).

interpolated using

$$F_{K^+}^u(x) \stackrel{\text{interp.}}{=} \frac{1 + 0.270x + 0.0226x^2}{1 + 1.050x + 0.0541x^2},$$
 (48a)

$$F_{K^+}^{\tilde{s}}(x) \stackrel{\text{interp.}}{=} \frac{1 + 0.221x + 0.00893x^2}{1 + 0.704x + 0.0166x^2},$$
(48b)

$$F_{K_{F_{u\bar{s}}\equiv0}^{u}}^{u}(x) \stackrel{\text{interp.}}{=} \frac{1 - 0.133x + 0.0138x^{2}}{1 + 0.859x - 0.120x^{2} + 0.0160x^{3}}, \quad (48c)$$

$$F_{K_{F_{us}\equiv0}}^{\bar{s}}(x) \stackrel{\text{interp.}}{=} \frac{1 + 0.227x - 0.00538x^2}{1 + 0.868x + 0.121x^2 - 0.00325x^3}.$$
 (48d)

One may readily compute radii from the interpolation formulas: in units of  $1/m_{\rho}$ , they are

$$\frac{|F_{u\bar{s}} \neq 0 \ F_{u\bar{s}} \equiv 0|}{r_{K^+}^u + 2.16 - 2.44}.$$

$$r_{K^+}^{\bar{u}} = 1.70 - 1.96$$
(49)

For comparison, using Eq. (44), one reads from Table I that  $r_{\pi^+}^u = 2.12$  or 2.40. This single measure highlights the picture painted in the figure; namely, identical to results obtained using a sophisticated interaction [32], the dressed-*u*-quark charge distribution within the  $K^+$  is almost indistinguishable from the dressed-*u*-quark charge distribution in the  $\pi^+$ . In contrast, the result  $r_{K^+}^{\bar{s}}/r_{K^+}^u \approx 0.8$  indicates, as one might have anticipated, that the heavier  $\bar{s}$  quark is constrained to remain closer to the collective center of mass within the charged kaon than the light *u* quark. It follows that the  $K^0$  elastic form factor, defined in Eq. (39), should be positive on  $Q^2 > 0$ .

# C. Neutral kaon

In Fig. 3 we depict the neutral kaon form factor. In this case there is little difference on the displayed domain between the  $F_{u\bar{s}} \neq 0$  and  $F_{u\bar{s}} \equiv 0$  curves because that change has a nearly identical effect on both  $F_{K^0}^d(Q^2)$  and  $F_{K^0}^{\bar{s}}(Q^2)$ , as apparent from Fig. 2, and, hence, almost cancels in Eq. (39). The solid curve in these figures is accurately interpolated

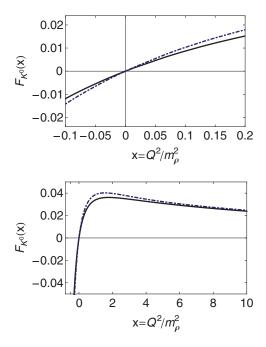


FIG. 3. (Color online) Neutral kaon elastic form factor: The solid curve denotes complete Bethe-Salpeter amplitude; the dot-dashed curve denotes the result if one (erroneously) neglects the pseudovector component, i.e., sets  $F_{u\bar{s}} \equiv 0$  in Eq. (A11).

using

$$F_{K^0}^{F\equiv0}(x) \stackrel{\text{interp.}}{=} \frac{x}{100} \frac{9.812 + 1.148x + 0.0149x^2 - 0.00346x^3}{1 + 1.667x + 0.669x^2}.$$
(50)

#### D. Charged pion

The fully consistent contact-interaction result for the charged pion's electromagnetic form factor is reported in Refs. [15,18]: naturally, one obtains [see Eq. (46)]

$$F_{\pi^+}(Q^2) \stackrel{Q^2 \gg M^2}{\simeq} \text{constant.}$$
 (51)

We return to this topic here, however, in order to provide an illustration of the remarks at the end of Sec. III A.

In Fig. 4 we present the result for  $F_{\pi^+}(Q^2)$  obtained if the pseudovector component of the pion is deliberately suppressed. In this case [57],

$$F_{\pi^{+}}^{F_{u\bar{d}}\equiv 0}(Q^{2}) \overset{Q^{2}\gg M^{2}}{\propto} \frac{\ln Q^{2}/M^{2}}{Q^{2}}.$$
 (52)

The power law is the same as that predicted by QCD but the ln dependence differs [61–63]. Notwithstanding this, the mere presence of the ln term is useful for the illustration we wish to draw.

It is apparent from the upper panel of Fig. 4 that the  $F_{u\bar{d}} \equiv 0$  ansatz could readily be tuned to produce results in accord with contemporary data: There is little difference between this result and the calculation often cited in connection with the data [32]. Moreover, some might argue that the data appear to be approaching a plateau but at a value above that one might simply infer from perturbative QCD.

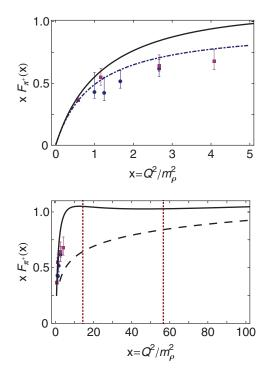


FIG. 4. (Color online) Momentum-square weighted charged pion elastic form factor. Upper panel: The solid curve denotes contact interaction result with  $F_{ud} \equiv 0$ ; the dot-dashed curve denotes monopole interpolation of result in Ref. [32]. The data, included to illustrate the scale, are from Ref. [27]. Lower panel: The solid curve denotes contact interaction result with  $F_{ud} \equiv 0$ ; the long-dashed curve denotes asymptotic form of the that result. The vertical dotted lines at x = 14and x = 57 mark, respectively, the points at which the asymptotic form is 60% and 80% of the full result.

The lower panel shows that the latter conclusion would probably be premature. The solid curve is an interpolation of the  $F_{u\bar{d}} \equiv 0$  result, accurate on  $x \in (1, 100]$ , viz.,

$$F_{\pi^+}^{F_{u\bar{d}}\equiv0}(x) \stackrel{x>1}{=} \ln\left[x\frac{m_{\rho}^2}{M^2}\right]\frac{1+0.0443x}{1+2.506x+0.309x^2},$$
 (53)

and the dashed curve is the asymptotic limit of this formula,

$$x F_{\pi^+}^{F_{u\bar{d}} \equiv 0}(x) \stackrel{\text{asymp.}}{=} 0.143 \ln \left[ x \frac{m_{\rho}^2}{M^2} \right].$$
 (54)

The upper panel depicts the limit of available reliable data. It covers a small domain, on which calculations are evolving slowly. It is evident in the lower panel that the  $F_{u\bar{d}} \equiv 0$  ansatz result does not truly flatten until  $x \gtrsim 10$ , at which point the asymptotic limit of the formula is responsible for only half the magnitude. The full curve is not even reasonably well approximated by Eq. (54) until  $x \gtrsim 50$ . (Empirically, this is  $Q^2 \gtrsim 30 \text{ GeV}^2$ .) It is at approximately x = 50 that the curve exhibits a local minimum, a feature which marks the beginning of the domain whereupon the  $\ln x$  growth is actually visible. (In QCD, that would be a  $\ln x$  suppression, which could be even harder to distinguish.)

We do not pretend that these observations amount to a statement about the domain on which one might finally expect to discover perturbative QCD behavior of the charged pion

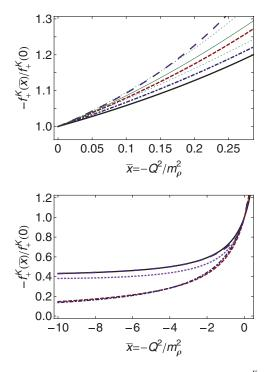


FIG. 5. (Color online)  $K_{\ell 3}$  transition form factor  $f_+^K$ . Upper panel: The solid curve denotes contact interaction; the dashed curve denotes contact interaction with elimination of the pseudovector component in both pseudoscalar mesons ( $F_{0^-} \rightarrow 0$ ); the longdashed curve denotes contact interaction, obtained with vertex in Eq. (32); the thin curve bracketed by dotted curves denotes quadratic fit to empirical data, drawn from Ref. [39]; and the dot-dashed curve denotes the result from Ref. [34]. Lower panel: The solid curve denotes contact interaction; the dashed curve denotes contact interaction with elimination of the pseudovector component in both pseudoscalar mesons ( $F_{0^-} \rightarrow 0$ ); the long-dashed curve denotes contact interaction, obtained with vertex in Eq. (32); the dot-dashed curve denotes monopole interpolation of the result from Ref. [34]; and the dotted curve denotes elastic kaon form factor, which is the solid curve in the lower panel of Fig. 1.

form factor. (Note, on the other hand, that they are consistent with the conclusions drawn using a momentum-dependent dressed-quark mass [55].) It does, however, demonstrate concretely that the approach to an asymptotic limit which involves logarithmic evolution can be very slow, and a plateau that seems to appear on a small domain can easily be misleading.

## **IV. RESULTS: TRANSITION**

We turn now to the  $K_{\ell 3}$  transition form factors, the physical domain for which is  $t \in [m_{\ell}^2, t_m]$ .

# A. Primary kaon transition form factor

Our result for  $f_+^K$ , depicted in Fig. 5, is accurately interpolated by

$$f_{+}^{K}(x) \stackrel{\text{interp.}}{=} f_{+}^{K}(0) \frac{1 - 4.492x + 1.131x^{2} - 0.00966x^{3}}{1 - 5.029x + 3.397x^{2}},$$
(55)

TABLE II. A range of quantities that are typically used to characterize the semileptonic decays of pseudoscalar mesons. Column 1: Results computed using vertex obtained as solution of Eq. (13). Column 2: Results computed with solution of Eq. (13) augmented by the ansatz in Eq. (32). The parameter  $c_l = 0.095$  was chosen in order to produce  $f_0^K(-\Delta) = 1.20$  [see Eq. (10)]. Column 3: Results computed using vertex obtained as solution of Eq. (13) and replacement  $F_{u\bar{s}} \rightarrow 0$ . Column 4: Results for comparable quantities reported in Ref. [34]. Column 5: Some empirical values inferred using Refs. [2,39,42]: The widths correspond to  $7.926 \pm 0.032 \times 10^6$ /s and  $5.285 \pm 0.022 \times 10^6$ /s. The  $\lambda$  parameters are defined in Eqs. (65) and (66).

	(13)	(13),(32)	$F_{f\bar{g}}\equiv 0$	Ref. [34]	Emp. [2,39,42]
$-f_+^K(-t_m)$	1.07	1.13	1.11	1.13	1.161 ± 0.031
$-f_{+}^{K}(0)$	0.98	0.98	0.98	0.96	$0.961\pm0.006$
$f_{-}^{K}(-t_{m})$	0.096	0.10	0.13	0.11	
$f_{-}^{K}(0)$	0.087	0.088	0.12	0.10	$0.120\pm0.023$
$-f_0^K(-\Delta)$	1.06		1.08	1.18	
$100 \lambda'_{K_{e3}^{\pm}}$	1.21	1.78	1.66	2.23	$2.485\pm0.167$
$100 \lambda''_{K_{e3}^{\pm}}$	0.044	0.12	0.060	0.10	$0.192\pm0.094$
$10  \tilde{\lambda}'_{K^{\pm}_{e3}}$	5.37	7.88	7.33	6.33	$7.667\pm0.513$
$\tilde{\lambda}_{K_{e3}^{\pm}}^{\prime\prime}$	0.87	2.43	1.17	0.80	$1.825\pm0.896$
$10^{18}\Gamma_{Ke3}/m_{\rho}$	5.53	5.66	5.62	6.54	$6.721\pm0.027$
$\frac{10^{18}\Gamma_{K\mu3}/m_{\rho}}{}$	3.61	3.76	3.68	4.34	4.482 ± 0.018

with  $f_+^K(0)$  listed in Table II. As seen with the elastic form factors and evident in the lower panel of Fig. 5, the contact interaction result for  $f_+^K$  (solid curve) is hard.

Omitting (erroneously) the pseudovector components in both pseudoscalar mesons, a much softer result is obtained. This is the dashed curve in Fig. 5, which is interpolated by

$$f_{+}^{K_{F\equiv0}}(x) \stackrel{\text{interp.}}{=} f_{+}^{K_{F\equiv0}}(0) \frac{1 + 0.763x - 0.203x^2}{1 + 0.0299x - 0.808x^2 + 0.105x^3}.$$
(56)

The long-dashed curve in Fig. 5, which exhibits the steepest ascent, is produced by augmenting the contact-interaction vertex with the ansatz in Eq. (33) that models a nonanalyticity associated with the  $K\pi$  production threshold. The parameter value  $c_l = 0.095$  was chosen in order to satisfy Eq. (10). The lower panel shows that such nonanalyticities rapidly become immaterial when considering the evolution of form factors into the domain  $Q^2 > 0$  [53]. A valid interpolation of the long-dashed curve is provided by

$$f_{+}^{K_{Eq.(32)}}(x) \stackrel{\text{interp.}}{=} f_{+}^{K_{Eq.(32)}}(0) \\ \times \frac{1 - 0.428x + 0.450x^2 - 0.264x^3}{1 - 1.216x + 0.196x^2 - 0.699x^3}.$$
 (57)

The final calculation depicted in the upper panel of Fig. 5 is that from Ref. [34] (dot-dashed curve), which employed one-loop QCD renormalization-group-improved kernels for the gap and Bethe-Salpeter equations. The vertex computed therein possesses a pole at  $t = (m_K^*)^2$  but no other nonanalyticities, and that is the origin of the difference between this result and the long-dashed curve. The lower panel

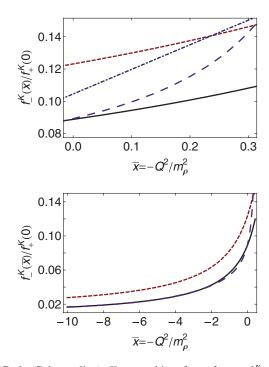


FIG. 6. (Color online)  $K_{\ell3}$  transition form factor  $f_{-}^{K}$ . Upper panel: The solid curve denotes the contact interaction; the dashed curve denotes contact interaction with elimination of the pseudovector component in both pseudoscalar mesons ( $F_{0^-} \rightarrow 0$ ); the long-dashed curve denotes contact interaction, obtained with vertex in Eq. (32); and the dot-dashed curve denotes the result extracted from Ref. [34] on the domain within which it is valid. Lower panel: Legend unchanged but the domain is extended.

highlights features we have already seen with the elastic form factor. The dot-dashed and dashed curves are nearly identical in the spacelike region, and, hence, we see again that a deliberate mistreatment of the contact interaction, by neglecting pseudovector components of pseudoscalar mesons, produces results that are not practically distinguishable from those obtained with more sophisticated interactions.

Curiously, the best agreement with the quadratic fit to empirical data (drawn from Ref. [39]) is obtained via mistreating the contact interaction by neglecting the pseudovector components of the pseudoscalar mesons. Realistically, though, the data are incapable of distinguishing among the models. On the other hand, much more care would be needed in formulating the model interactions before they could be useful in precision kaon physics.

In the lower panel of Fig. 5, the charged-kaon elastic form factor is plotted as the dotted curve. The difference between this and the solid curve is one measure of the magnitude of SU(3) flavor symmetry breaking in our symmetry-preserving treatment of the contact interaction. The breaking is observable but not dramatic.

## B. Secondary kaon transition form factor

We plot  $f_{-}^{K}$  in Fig. 6. This form factor may be interpolated using

$$f_{-}^{K}(x) \stackrel{\text{interp.}}{=} f_{-}^{K}(0) \frac{1 - 0.914x + 0.0328x^{2}}{1 - 10.879x + 6.403x^{2}}.$$
 (58)

For comparison, we depict a result extracted from Ref. [34] (dot-dashed curve) on the domain within which it is valid: The scale and evolution rate are similar to those of our results obtained in the absence of the  $K\pi$  threshold correction to the vertex, Eq. (32).

With respect to the other curves, there is one novelty in the pattern of comparison, evident in the lower panel: For this subdominant form factor the result obtained by neglecting the pseudovector components of the pseudoscalar mesons is not noticeably softer than that produced by a consistent treatment of the contact interaction. This is readily understood on careful consideration of Eqs. (6), (15), (20), (21), (34). The  $P \cdot M$ term in Eq. (34) is sensitive to the presence or absence of  $F_{u\bar{s}}$ , whereas  $Q \cdot M$  is not because it is dominated by the scalar vertex and, owing to kinematics, Eqs. (6),  $Q \cdot M$  dominates  $f_-$  at large  $Q^2$ .

The dashed curve in Fig. 6 may be interpolated using

$$f_{-}^{K_{F\equiv0}}(x) \stackrel{\text{interp.}}{=} f_{-}^{K_{F\equiv0}}(0) \frac{1 + 0.763x - 0.203x^2}{1 + 0.0299x - 0.808x^2 + 0.105x^3}$$
(59)

and the long-dashed curve with

$$f_{-}^{K_{\text{Eq.}(32)}}(x) \stackrel{\text{interp.}}{=} f_{-}^{K_{\text{Eq.}(32)}}(0) \\ \times \frac{1 - 0.428x + 0.450x^2 - 0.264x^3}{1 - 1.216x + 0.196x^2 - 0.699x^3}.$$
(60)

We recall now the observation made before Eq. (7), namely that  $f_{-}^{K}$  should be a sensitive gauge of SU(3) flavor symmetry breaking. Observe, therefore, that

$$f_{-}^{K}(0) \approx 0.1 \approx 0.6 \frac{m_s - m_u}{\Lambda_{\rm uv}} \approx 0.6 \frac{M_s - M_u}{\Lambda_{\rm uv}}$$
(61)

and so the t = 0 value of this form factor is truly a direct measure of the symmetry breaking. It is noteworthy that the magnitude found here is similar to the amount of SU(3) flavor symmetry breaking observed in the difference between  $\rho K K$  and  $\rho \pi \pi$  couplings [64].

#### C. Kaon longitudinal transition form factor

In Fig. 7 we plot the  $K_{\ell 3}$  scalar form factor, defined in Eq. (9). The solid curve may be interpolated using

$$f_0^K(x) \stackrel{\text{interp.}}{=} f_0^K(0) \frac{1 - 0.784x + 0.0178x^2 + 0.00113x^3}{1 - 0.987x - 0.0184x^2}.$$
(62)

The pattern of comparison between the results should now be familiar. An interpolation of the dashed curve is provided by

$$f_0^{K_{F\equiv0}}(x) \stackrel{\text{interp.}}{=} f_0^{K_{F\equiv0}}(0) \frac{1 - 2.290x + 1.181x^2 - 0.0647x^3}{1 + 2.553x + 1.554x^2}$$
(63)

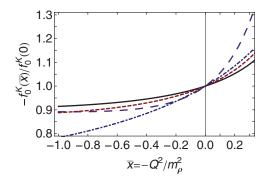


FIG. 7. (Color online)  $K_{\ell 3}$  transition form factor  $f_0^K$ . The solid curve denotes contact interaction; the dashed curve denotes contact interaction with elimination of the pseudovector component in both pseudoscalar mesons ( $F_{0^-} \rightarrow 0$ ); the long-dashed curve denotes the contact interaction, obtained with vertex in Eq. (32); and the dot-dashed curve denotes the result from Ref. [34].

and, of the long-dashed curve, by

$$f_0^{K_{\text{Eq.}(32)}}(x) \stackrel{\text{interp.}}{=} f_0^{K_{\text{Eq.}(32)}}(0) \\ \times \frac{1 - 1.372x + 0.984x^2 + 0.0261x^3}{1 - 1.825x - 0.909x^2}.$$
 (64)

In Table II we list a few quantities that are typically used to characterize the semileptonic decays of pseudoscalar mesons. In this table, the usual slope parameters are defined via

$$\lambda'_{K_{e3}^{\pm}} = m_{\pi^{+}}^{2} \frac{d}{dt} f_{+}^{K_{e3}}(t) \bigg|_{t=0},$$
(65a)

$$\lambda_{K_{e3}^{\pm}}^{\prime\prime} = m_{\pi^{+}}^{4} \frac{d^{2}}{dt^{2}} f_{+}^{K_{e3}}(t) \Big|_{t=0}.$$
 (65b)

In comparing them with the figures, it is important to recall that the x axis for each curve is rescaled by the appropriate value of  $m_{\rho}$ . The following slope parameters account for this:

$$\tilde{\lambda}'_{K^{\pm}_{e3}} = \frac{m^2_{\rho}}{m^2_{\pi}} \lambda'_{K^{\pm}_{e3}}, \quad \tilde{\lambda}''_{K^{\pm}_{e3}} = \frac{m^4_{\rho}}{m^4_{\pi}} \lambda''_{K^{\pm}_{e3}}.$$
(66)

The table includes widths for the neutral-kaon leptonic decays, computed using Eq. (11) in Ref. [65], which corrects a typographical error in Eq. (14) of Ref. [34]. As usual, the results are scaled by the appropriate value of the  $\rho$ -meson mass.

#### **D.** Pion transition

We depict  $f_{+}^{\pi}$  in Fig. 8:  $f_{+}^{\pi}(0) = 1.00$ . This form factor is almost identical to the pion elastic form factor, as ought to be the case, and deviates by a measurable but modest amount from  $f_{+}^{K}$ .

In Fig. 9 we plot  $f_{-}^{\pi}$  and compare it with  $(1/5)f_{-}^{K}/f_{+}^{K}$ . It is plain and understandable [see Eq. (21)] that  $f_{-}^{\pi}$  exhibits a pole at the mass of a  $u\bar{u} + d\bar{d}$ -scalar meson, which is lighter than that at which the  $u\bar{s}$ -scalar pole appears in  $f_{-}^{K}$ .

We note that

$$f_{-}^{\pi}(0) = 0.019 \approx 2 \frac{M_d - M_u}{\Lambda_{\rm uv}} \approx 2 \frac{m_d - m_u}{\Lambda_{\rm uv}}.$$
 (67)

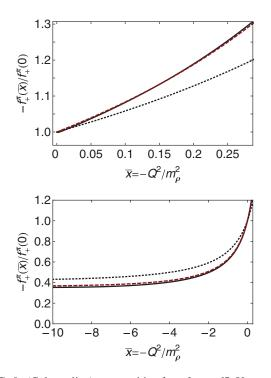


FIG. 8. (Color online)  $\pi_{e3}$  transition form factor  $f_+^{\pi}$ . Upper panel: The solid curve denotes the contact interaction; the dashed curve denotes interpolation of the pion elastic form factor from Ref. [18]; and the dotted curve denotes  $f_+^K$  from Fig. 5. Lower panel: Legend unchanged but the domain is extended.

Comparison with Eq. (61) and  $f_{-}^{B\to K}(0) = 0.28$ ,  $f_{-}^{B\to \pi}(0) = 0.29$ , from Ref. [66], shows that while  $f_{-}(0)$  is a gauge of flavor symmetry breaking, it is also sensitive to the difference between explicit and dynamically generated mass, viz., the rate at which  $f_{-}(0)$  increases is damped as one moves away from the chiral limit and by the difference  $M_f - m_f$ .

Owing to their definition via the ratios in Eqs. (34) and the kinematic constraints of the  $\pi_{e3}$  decay, in computing  $f_{\pm}^{\pi}$ one must exercise particular care with numerical analysis, especially in calculating the contribution to  $P \cdot M^{\pi_{e3}}$  from the  $P_{1L}(Q^2)$  term in Eq. (15). In order to mitigate the difficulty when evaluating the  $\pi_{e3}$  analog of the integral in Eq. (11), in

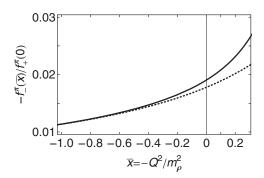


FIG. 9.  $\pi_{e3}$  transition form factor  $f_{-}^{\pi}$ . The solid curve denotes our contact interaction result; and the dotted curve donotes  $(1/5)f_{-}^{K}/f_{+}^{K}$  from Fig. 6.

the  $P_{1L}^{du}(Q^2)$  term alone we employ isospin-averaged dressedquark and pion masses.

# **V. EPILOGUE**

Using the leading-order in a global-symmetry-preserving truncation of QCD's Dyson-Schwinger equations, we calculated elastic and semileptonic transition form factors for the kaon and pion. In these computations we employed a momentum-independent form for the leading-order kernel in the gap- and Bethe-Salpeter equations. Among our results, we provide interpolations of the form factors. They should be useful in working toward the broader aim of charting the interaction between light quarks by explicating the impact of differing assumptions about the behavior of the Bethe-Salpeter kernel on the spectrum of hadrons and on their elastic and transition form factors on a large domain of momentum transfer.

To provide a context for our results and to assist in understanding them, we compared our form factors with those obtained using the same truncation but an interaction that preserves the one-loop renormalization group behavior of QCD. The comparison showed that in connection with experimental observables revealed by probes with  $|Q^2| \leq M^2$ , where  $M \approx$ 0.4 GeV is an infrared value of the dressed-quark mass, results obtained using a symmetry-preserving regularization of the contact interaction are not realistically distinguishable from those produced by more sophisticated kernels. It is notable, too, that available data on the kaon form factors do not extend into the domain whereupon one could distinguish between contact-interaction results and those obtained with QCD-like kernels. These remarks may be quantified by the following observation: Considering a collection of eleven  $|Q^2| \lesssim M^2$ quantities, the contact interaction produces a rms-error relative to experiment of 25%, whereas this error is 19% for the more sophisticated interaction. [Expressed differently, the mean absolute value of the relative error (mmre) is  $21 \pm 10\%$  cf.  $11 \pm 11\%$ .]

The picture differs if one includes the domain  $Q^2 > M^2$ , whereupon a consistent treatment of the contact interaction yields harder form factors than those obtained with one-loop QCD renormalization-group-improved kernels. This owes to the necessary presence in pseudoscalar meson Bethe-Salpeter amplitudes of terms that may be described as pseudovector in character.

In this context, an inconsistent treatment of the contact interaction is possible, namely through deliberate omission of the pseudoscalar mesons' pseudovector components. Results obtained thereby are just as soft as those produced by a fully consistent treatment of a momentum-dependent kernel that behaves as  $1/k^2$  in the ultraviolet.

In the past, this omission was mere negligence, and results obtained were often misinterpreted as questioning the need for QCD. From a modern perspective, however, the omission might be used judiciously in order to build efficacious models for hadron physics phenomena that cannot readily be studied using more elaborate means, so long as neither agreement nor disagreement with experiment is interpreted as a challenge to QCD. For the phenomena studied herein, such an artifice is quite fruitful, e.g., it produces a rms error of 15% (or mmre =  $10 \pm 9\%$ ) over the basket of eleven  $|Q^2| \leq M^2$  quantities mentioned above and a  $Q^2$  dependence of form factors that is typically almost indistinguishable from that obtained with the fully consistent treatment of a sophisticated interaction. In addition, it enables one to develop a perspective on the point at which perturbative-QCD behavior might become apparent in meson form factors.

In stepping toward these conclusions, we were able to make a number of other observations. For example, it was necessary to detail the properties of the inhomogeneous vector and scalar vertices, a process which led us to a novel Ward identity for the scalar vertex. In addition, we found that the charge distribution of a dressed *u* quark in the  $K^+$  is very similar to that of the dressed *u* quark in the  $\pi^+$ , whereas the charge distribution of the dressed *s* quark in the  $K^+$  is noticeably harder than that of its *u*-quark partner. This explains the positive slope of the  $K^0$  form factor at  $Q^2 = 0$ . Finally, while the  $Q^2 = 0$ value of the subleading transition form factor,  $f_-$ , is a gauge of flavor symmetry breaking, it is also sensitive to the difference between the explicit current-quark mass and the interactiongenerated dynamical mass.

This study lays a foundation for the contact-interaction computation of elastic and transition form factors involving baryons with strangeness. It also emphasizes that studies employing a symmetry-preserving regularization of the contact interaction can usefully serve as a surrogate, enabling the exploration of domains which analyses using interactions that more closely follow the pointwise behavior anticipated of QCD are not yet able to enter. At present, prudent studies of this type are critical in attempts to use experimental data as a tool for charting the nature of the quark-quark interaction at long range i.e., for identifying distinct signals of the running of couplings and masses in QCD.

## ACKNOWLEDGMENTS

We are grateful for valuable input from A. Bashir, I. C. Cloët, J. Segovia Gonzáles, and P. C. Tandy. C. Chen acknowledges the support of the China Scholarship Council (File No. 2010634019). This work was otherwise supported by Forschungszentrum Jülich GmbH and the U.S. Department of Energy, Office of Nuclear Physics, Contracts No. DE-AC02-06CH11357 and No. DE-SC0006765.

## **APPENDIX A: CONTACT INTERACTION**

The key elements in our analysis are the dressed-quark propagators, the meson Bethe-Salpeter amplitudes, and the quark–gauge-boson vertices. All are completely determined once the quark-quark interaction kernel is specified. We use

$$g^2 D_{\mu\nu}(p-q) = \delta_{\mu\nu} \frac{4\pi \alpha_{\rm IR}}{m_G^2},\tag{A1}$$

where  $m_G = 0.8$  GeV is a gluon mass-scale typical of the one-loop renormalization-group-improved interaction detailed in Ref. [67], and the fitted parameter  $\alpha_{IR} = 0.93\pi$  is commensurate with contemporary estimates of the zero-momentum

value of a running coupling in QCD [68–73]. We embed Eq. (A1) in a rainbow-ladder truncation of the DSEs. This means

$$\Gamma_{\nu}(p,q) = \gamma_{\nu} \tag{A2}$$

in the gap equation and in the subsequent construction of the Bethe-Salpeter kernels.

The interaction in Eq. (A1) may be viewed as being inspired by models of the Nambu–Jona-Lasinio type [74]. Our treatment is atypical, however. Used to build a rainbow-ladder truncation of the DSEs, Eqs. (A1) and (A2) produce results for low-momentum-transfer observables that are directly comparable with those produced by more sophisticated interactions, as illustrated in Refs. [15,16,18–20].

These observations emphasize, in addition, the distinction between our framework and constituent-quark-like models, a question which might be raised, given that we will obtain a momentum-independent dressed-quark mass from Eq. (A1). Our quantum field theory approach is symmetry preserving and treats mesons and baryons on an equal footing. It makes concrete statements about the kernels of the DSEs (n-point Schwinger functions) and rigorous connections between them, whose fidelity can be checked directly. As noted above, such checks verify, e.g., that the interaction kernel for the Bethe-Salpeter equation can truly be represented as momentum independent on a small but measurable domain. From this foundation follows our predictions for observables. In contrast, constituent-quark-like models do not, e.g., permit the definition of a current-quark. Therefore, inter alia, the meaning of a chiral limit, the possibility of describing and explaining DCSB, and the capacity to describe mesons and baryons equally are lost.

## 1. Gap equation

The dressed-quark propagators in Eq. (11) are obtained from the gap equation,

$$S_{f}^{-1}(p) = i\gamma \cdot p + m_{f} + \frac{16\pi}{3} \frac{\alpha_{\text{IR}}}{m_{G}^{2}} \int \frac{d^{4}q}{(2\pi)^{4}} \gamma_{\mu} S_{f}(q) \gamma_{\mu},$$
(A3)

where  $m_f$  is the quark's current-mass. When the divergence is regularized in a Poincaré covariant manner, the solution is

$$S_f(p)^{-1} = i\gamma \cdot p + M_f, \tag{A4}$$

where  $M_f$  is momentum independent and determined by

$$M_f = m_f + M_f \frac{4\alpha_{\rm IR}}{3\pi m_G^2} \int_0^\infty ds \, s \, \frac{1}{s + M_f^2}.$$
 (A5)

In regularizing, we write [75]

$$\frac{1}{s+M^2} = \int_0^\infty d\tau \ e^{-\tau(s+M^2)} \to \int_{\tau_{\rm uv}}^{\tau_{\rm ur}^2} d\tau \ e^{-\tau(s+M^2)} \qquad (A6)$$
$$= \frac{e^{-(s+M^2)\tau_{\rm uv}^2} - e^{-(s+M^2)\tau_{\rm tr}^2}}{s+M^2}, \qquad (A7)$$

where  $\tau_{ir,uv}$  are, respectively, infrared and ultraviolet regulators. It is apparent from the rightmost expression in Eq. (A7)

TABLE III. Dressed-quark properties at T = 0, computed from the gap equation and required as input for the Bethe-Salpeter equations. All results obtained with  $\alpha_{\rm IR} = 0.93\pi$  and (in GeV)  $\Lambda_{\rm ir} = 0.24$ ,  $\Lambda_{\rm uv} = 0.905$ . (These parameters take the values determined in the spectrum calculation of Ref. [17], which produces  $m_{\rho} = 0.928$  GeV; isospin symmetry is assumed, and all dimensioned quantities are listed in GeV.)

$m_u$	$m_s$	$m_s/m_u$	$M_0$	$M_u$	$M_s$	$M_s/M_u$
0.007	0.17	24.3	0.36	0.37	0.53	1.43

that a finite value of  $\tau_{ir} =: 1/\Lambda_{ir}$  implements confinement by ensuring the absence of quark production thresholds [13,14]. Since Eq. (A1) does not define a renormalizable theory, then  $\Lambda_{uv} := 1/\tau_{uv}$  cannot be removed but instead plays a dynamical role, setting the scale of all dimensioned quantities. Using Eq. (A7), the gap equation becomes

$$M_f = m_f + M_f \frac{4\alpha_{\rm IR}}{3\pi m_G^2} \ C^{\rm iu} (M_f^2), \tag{A8}$$

where

$$C^{\mathrm{iu}}(\sigma) = \int_0^\infty ds \, s \int_{\tau_{\mathrm{uv}}^2}^{\tau_{\mathrm{tr}}^2} d\tau \, e^{-\tau(s+\sigma)}$$
$$= \sigma \Big[ \Gamma \big( -1, \sigma \tau_{\mathrm{uv}}^2 \big) - \Gamma \big( -1, \sigma \tau_{\mathrm{tr}}^2 \big) \Big], \quad (A9)$$

with  $\Gamma(\alpha, y)$  being the incomplete gamma-function. It is convenient to define  $\overline{C}^{iu}(\sigma) = C^{iu}(\sigma)/\sigma$ .

In Table III we report values of *u*- and *s*-quark properties, computed from Eq. (A8), that will subsequently be used herein. The input ratio  $m_s/\bar{m}$ , where  $\bar{m} = (m_u + m_d)/2$ , is consistent with contemporary estimates [7]. The result  $M_s - m_s \approx M_0$  is typical [8,76] and indicates that the additive impact of DCSB is nearly as great for the *s* quark as it is for *u* and *d* quarks. In general, however,  $M_f - m_f$  is a monotonically decreasing function of  $m_f$ , bounded below by zero as  $m_f \rightarrow \infty$  [76,77].

It is perhaps worth reiterating and highlighting here that our regularization scheme is symmetry preserving and implements confinement in a straightforward manner. In satisfying these two criteria we are guaranteed that our treatment of Eq. (A1) is compatible with the DSE treatment of more sophisticated interactions and, hence, preserves the known connection between the momentum dependence of an interaction and that of observables, such as meson electromagnetic form factors [see Eq. (46)] and the large-x behavior of parton distribution amplitudes and functions [16,78]. We can thus be certain that our treatment of both infrared and ultraviolet phenomena is valid. The question of regularization-scheme ambiguities is, thus, moot: Any scheme that does not meet the criteria stipulated above is unacceptable, and any other which does will produce equivalent results.

#### 2. Bethe-Salpeter equations

In rainbow-ladder truncation and with the interaction in Eq. (A1), the homogeneous Bethe-Salpeter equation (BSE)

for a meson composed of quarks with flavors  $f, \bar{g}$  is

$$\Gamma_{f\bar{g}}(Q) = -\frac{16\pi}{3} \frac{\alpha_{\rm IR}}{m_G^2} \int \frac{d^4t}{(2\pi)^4} \gamma_\mu S_f(t+Q) \Gamma_{f\bar{g}}(Q) S_g(t) \gamma_\mu,$$
(A10)

where Q is the total momentum of the bound state. This equation has a solution for  $Q^2 = -m_{f\bar{g}}^2$ , where  $m_{f\bar{g}}$  is the bound state's mass.

The contact interaction supports a Bethe-Salpeter amplitude of the form

$$\Gamma_{f\bar{g}}(P) = i\gamma_5 E_{f\bar{g}}(P) + \frac{1}{2M_{f\bar{g}}}\gamma_5\gamma \cdot P F_{f\bar{g}}(P), \quad (A11)$$

where<sup>2</sup>  $M_{f\bar{g}} = M_f M_{\bar{g}} / [M_f + M_{\bar{g}}]$ . If one inserts Eq. (A11) into Eq. (A10) and employs the symmetry-preserving regularization of the contact interaction explained, e.g., in Ref. [19], which requires

$$0 = \int_0^1 d\alpha \Big[ C^{iu}(\omega_{f\bar{g}}(\alpha, Q^2)) + C_1^{iu}(\omega_{f\bar{g}}(\alpha, Q^2)) \Big], \quad (A12)$$

where  $(\hat{\alpha} = 1 - \alpha)$ 

$$\omega_{f\bar{g}}(\alpha, Q^2) = M_f^2 \hat{\alpha} + \alpha M_{\bar{g}}^2 + \alpha \hat{\alpha} Q^2 \qquad (A13)$$

and

$$C_{1}^{iu}(z) = -z(d/dz)C^{iu}(z) = z \Big[ \Gamma \big( 0, M^{2} \tau_{uv}^{2} \big) - \Gamma (0, M^{2} \tau_{ir}^{2} \big) \Big],$$
(A14)

then one arrives at the following explicit form of the Bethe-Salpeter equation,

$$\begin{bmatrix} E_{f\bar{g}}(Q) \\ F_{f\bar{g}}(Q) \end{bmatrix} = \frac{4\alpha_{\rm IR}}{3\pi m_G^2} \begin{bmatrix} \mathcal{K}_{EE}^{f\bar{g}} & \mathcal{K}_{EF}^{f\bar{g}} \\ \mathcal{K}_{FE}^{f\bar{g}} & \mathcal{K}_{FF}^{f\bar{g}} \end{bmatrix} \begin{bmatrix} E_{f\bar{g}}(Q) \\ F_{f\bar{g}}(Q) \end{bmatrix}, \quad (A15)$$

with

$$\mathcal{K}_{EE}^{f\bar{g}} = \int_0^1 d\alpha \left\{ C^{\mathrm{iu}}(\omega_{f\bar{g}}(\alpha, Q^2)) + [M_f M_{\bar{g}} - \alpha \hat{\alpha} Q^2 - \omega_{f\bar{g}}(\alpha, Q^2)] \overline{C}_1^{\mathrm{iu}}(\omega_{f\bar{g}}(\alpha, Q^2)) \right\},$$
(A16a)

$$\mathcal{K}_{EF}^{f\bar{g}} = \frac{Q^2}{2M_{f\bar{g}}} \int_0^1 d\alpha [\hat{\alpha}M_f + \alpha M_{\bar{g}}] \overline{C}_1^{\text{iu}}(\omega_{f\bar{g}}(\alpha, Q^2)),$$
(A16b)

$$\mathcal{K}_{FE}^{f\bar{g}} = \frac{2M_{f\bar{g}}^2}{Q^2}\mathcal{K}_{EF}^{f\bar{g}},\tag{A16c}$$

$$\mathcal{K}_{FF}^{f\bar{g}} = -\frac{1}{2} \int_0^1 d\alpha \left[ M_f M_{\bar{g}} + \hat{\alpha} M_f^2 + \alpha M_{\bar{g}}^2 \right] \overline{C}_1^{\mathrm{iu}}(\omega_{f\bar{g}}(\alpha, Q^2)).$$
(A16d)

Equation (A15) is an eigenvalue problem, which has a solution for  $Q^2 = -m_{f\bar{g}}^2$ , at which point the eigenvector is the meson's Bethe-Salpeter amplitude. In the computation

<sup>&</sup>lt;sup>2</sup>The choice one makes for the mass-dimensioned constant  $M_{f\bar{g}}$  has no effect on any result.

TABLE IV. Selected meson properties, including the canonically normalized Bethe-Salpeter amplitudes, computed using the formulas described herein. The row labeled "chiral" is obtained with  $m_u = m_d = m_s = 0$ , and to compute that labeled  $\pi^0$ , we used  $m_u = 0.0029$ ,  $m_d = 0.011$ , which produces  $M_u = 0.36$ ,  $M_d = 0.37$ . Note that  $\bar{m} = (m_u + m_d)/2 = 0.007$ , deliberately consistent with Table III. (All dimensioned quantities are listed in GeV.)

	$E_{far{g}}$	$F_{far{g}}$	$m_{f\bar{g}}$	$f_{far{g}}$	$\kappa_{far{g}}^{1/3}$
Chiral	3.57	0.46	0	0.10	0.24
$\pi^+$	3.64	0.48	0.14	0.10	0.24
$\pi^0$	3.60	0.48	0.139		0.24
$K^+$	3.82	0.59	0.50	0.11	0.25

of observables one must employ the canonically normalized amplitude, viz., the amplitude rescaled such that

$$1 = \frac{d}{dQ^2} \Pi_{f\bar{g}}(Z, Q) \bigg|_{Z=Q},$$
 (A17)

where

$$\Pi_{f\bar{g}}(Z, Q) = 6 \text{tr}_{\text{D}} \int \frac{d^4 t}{(2\pi)^4} \Gamma_{f\bar{g}}(-Z) S_s(t+Q) \Gamma_{f\bar{g}}(Z) S_u(t).$$
(A18)

With the amplitudes and propagators in hand, one may compute all properties of the pions and kaons in rainbowladder truncation. For example, the leptonic decay constants of the charged mesons and the in-meson condensates [8,9] are respectively expressed:

$$f_{f\bar{g}} = \frac{N_c}{4\pi^2} \frac{1}{M_{f\bar{g}}} \left[ E_{f\bar{g}} \mathcal{K}_{FE}^{f\bar{g}} + F_{f\bar{g}} \mathcal{K}_{FF}^{f\bar{g}} \right], \quad (A19)$$

$$\kappa_{f\bar{g}} = f_{f\bar{g}} \frac{N_c}{4\pi^2} \Big[ E_{f\bar{g}} \mathcal{K}_{EE}^{f\bar{g}} + F_{f\bar{g}} \mathcal{K}_{EF}^{f\bar{g}} \Big], \qquad (A20)$$

wherein each quantity is computed at that  $Q^2$  for which Eq. (A15) is satisfied for the meson under consideration. In Table IV we record computed values of all canonically normalized Bethe-Salpeter amplitudes relevant herein and results from Eqs. (A19) and (A20). (N.B. It is typical that the  $\pi^+ - \pi^0$  mass difference is small when electromagnetic contributions are neglected [76,79].)

## **APPENDIX B: FORM-FACTOR FORMULAE**

Equation (42) decomposes the u-quark contribution to the charged-kaon's form factor into a sum of three pieces, each associated with a different pairing of the terms in the kaon's Bethe-Salpeter amplitude,

$$T_{K,EE}^{u} = \frac{N_c}{4\pi^2} \bigg[ \int_0^1 d\alpha \, \overline{C}_1^{iu}(\omega_{uu}) + 2 \int_0^1 d\alpha d\beta \, \alpha \, \big( 2M_s [M_u - M_s] + \alpha \big[ (M_u - M_s)^2 + m_K^2 \big] \big) \overline{C}_2^{iu}(\omega_{1u\bar{s}}) \bigg], \quad (B1a)$$

$$T_{K,EF}^{u} = \frac{N_{c}}{4\pi^{2}} \frac{1}{M_{u\bar{s}}^{2}} \left[ \int_{0}^{1} d\alpha d\beta \,\alpha \left( \mathcal{A}_{uu\bar{s}}^{EF} \,\overline{C}_{1}^{iu}(\omega_{1u\bar{s}}) \right. \right. \\ \left. + \left[ \mathcal{B}_{uu\bar{s}}^{EF} - \mathcal{A}_{uu\bar{s}}^{EF} \,\omega_{1u\bar{s}} \right] \overline{C}_{2}^{iu}(\omega_{1u\bar{s}}) \right] \right], \qquad (B1b)$$

$$T_{K,FF}^{u} = \frac{N_{c}}{4\pi^{2}} \frac{1}{M_{u\bar{s}}^{2}} \left[ \int_{0}^{1} d\alpha d\beta \, \alpha \left( \mathcal{A}_{uu\bar{s}}^{FF} \overline{C}_{1}^{iu}(\omega_{1u\bar{s}}) + \left[ \frac{1}{2} \mathcal{B}_{uu\bar{s}}^{FF} - \mathcal{A}_{uu\bar{s}}^{FF} \omega_{1u\bar{s}} \right] \overline{C}_{2}^{iu}(\omega_{1u\bar{s}}) \right], \quad (B1c)$$

where  $\omega_{uu} = \omega_{uu}(\alpha, Q^2)$ , with the latter defined in Eq. (A13)  $(\hat{\beta} = 1 - \beta)$ ,

$$\omega_{1u\bar{s}} = \alpha M_u^2 + \hat{\alpha} M_s^2 + \alpha^2 \beta \hat{\beta} Q^2 - \alpha \hat{\alpha} m_K^2, \quad (B2)$$

$$C_{2}^{\text{iu}}(\sigma) = \frac{\sigma^{2}}{2} \frac{d^{2}}{d\sigma^{2}} C^{\text{ir}}(\sigma) = \frac{\sigma}{2} [e^{-\sigma r_{\text{uv}}^{2}} - e^{-\sigma r_{\text{ir}}^{2}}], \quad (B3)$$

with  $\overline{C}_2^{\text{iu}}(\sigma) = C_2^{\text{iu}}(\sigma)/\sigma^2$  and  $\mathcal{A}_{uu\bar{s}}^{EF} = -4M_{u\bar{s}}[\theta M_u - (1/2 - \theta)M_s]$ 

$$\mathcal{A}_{uu\bar{s}}^{FF} = [1/2 - \theta] [(\alpha - 2\hat{\alpha})m_K^2 + \alpha Q^2], \qquad (B4b)$$

 $(\mathbf{R4a})$ 

$$\mathcal{B}_{uu\bar{s}}^{EF} = -M_{u\bar{s}} \left( 2 \left[ M_s M_u^2 + m_K^2 \hat{\alpha} (M_s \hat{\alpha} + 2\alpha M_u) \right] - \alpha \left[ \alpha M_u + M_s (\hat{\alpha} + 2\alpha \beta \hat{\beta}) \right] Q^2 \right)$$
(B4c)

$$\mathcal{B}_{uu\bar{s}}^{EF} = m_K^2 \left[ 2M_s M_u \hat{\alpha} + \alpha \left( M_u^2 + m_K^2 \hat{\alpha}^2 \right) \right] - \alpha Q^2 \left[ M_u M_s + \alpha m_K^2 (\hat{\alpha} + \beta \hat{\beta} [\alpha - 2\hat{\alpha}]) \right].$$
(B4d)

The parameter  $\theta$  is explained in Appendix C.

# APPENDIX C: CURRENT CONSERVATION

In deriving the formulas in Sec. B we followed the methods detailed in Refs. [15,18] and indicated in Sec. II B1 herein. They rely in part on O(4) invariance and the assumption of a translationally invariant regularization of the integrals. The latter is always formally true but, in the presence of pseudovector components in the pseudoscalar meson, it is practically broken with the contact interaction once Eq. (A6) is used. The effect is to produce a small nonzero result for  $[T_{K,EF}^u(Q^2 = 0) - T_{K,EF}^s(Q^2 = 0)]$ , typically a relative error of  $\lesssim 1\%$ , whereas this difference should always vanish.

The weakness can be traced to the quadratic divergences that arise through integrals such as

$$\int \frac{d^4t}{(2\pi)^4} \frac{1}{[t^2 + \omega]^2} \{ (P \cdot t)^2, (Q \cdot t)^2, (P \cdot t)(Q \cdot t) \}$$
  
=  $\int \frac{d^4t}{(2\pi)^4} \frac{t^2}{[t^2 + \omega]^2} \frac{1}{4} \{ P^2, Q^2, P \cdot Q \},$  (C1)

which also affect the value of  $f_+^K(0)$ . It can be ameliorated via a simple expedient: In Eq. (C1), replace

$$1/4 \to \theta = 1.456(1/4).$$
 (C2)

This is the origin and value of  $\theta$  in Eqs. (B4a) and (B4b). We employ the same improvisation in connection with the  $K_{\ell 3}$  form factors.

# FEATURES AND FLAWS OF A CONTACT INTERACTION ...

- [1] G. Rochester and C. Butler, Nature 160, 855 (1947).
- [2] B. Sciascia, Nucl. Phys. Proc. Suppl. 181-182, 83 (2008).
- [3] M. Gell-Mann, Phys. Lett. 8, 214 (1964).
- [4] G. Zweig, CERN Reports No. 8182/TH. 401 and No. 8419/TH. 412, 1964.
- [5] M. Gell-Mann, R. J. Oakes, and B. Renner, Phys. Rev. 175, 2195 (1968).
- [6] S. Weinberg, Phys. Rev. Lett. 17, 616 (1966).
- [7] H. Leutwyler, PoS CD09, 005 (2009).
- [8] P. Maris and C. D. Roberts, Phys. Rev. C 56, 3369 (1997).
- [9] S. J. Brodsky, C. D. Roberts, R. Shrock, and P. C. Tandy, Phys. Rev. C 85, 065202 (2012).
- [10] R. J. Holt and C. D. Roberts, Rev. Mod. Phys. 82, 2991 (2010).
- [11] T. Nguyen, A. Bashir, C. D. Roberts, and P. C. Tandy, Phys. Rev. C 83, 062201(R) (2011).
- [12] C. D. Roberts and S. M. Schmidt, Prog. Part. Nucl. Phys. 45, S1 (2000).
- [13] L. Chang, C. D. Roberts, and P. C. Tandy, Chin. J. Phys. 49, 955 (2011).
- [14] A. Bashir et al., Commun. Theor. Phys. 58, 79 (2012).
- [15] L. X. Gutiérrez-Guerrero, A. Bashir, I. C. Cloët, and C. D. Roberts, Phys. Rev. C 81, 065202 (2010).
- [16] H. L. L. Roberts, C. D. Roberts, A. Bashir, L. X. Gutiérrez-Guerrero, and P. C. Tandy, Phys. Rev. C 82, 065202 (2010).
- [17] H. L. L. Roberts, L. Chang, I. C. Cloët, and C. D. Roberts, Few Body Syst. 51, 1 (2011).
- [18] H. L. L. Roberts, A. Bashir, L. X. Gutiérrez-Guerrero, C. D. Roberts, and D. J. Wilson, Phys. Rev. C 83, 065206 (2011).
- [19] D. J. Wilson, I. C. Cloët, L. Chang, and C. D. Roberts, Phys. Rev. C 85, 025205 (2012).
- [20] C. Chen, L. Chang, C. D. Roberts, S. Wan, and D. J. Wilson, Few Body Syst. 53, 293 (2012).
- [21] R. T. Cahill, C. D. Roberts, and J. Praschifka, Austral. J. Phys. 42, 129 (1989).
- [22] I. C. Cloët, G. Eichmann, B. El-Bennich, T. Klähn, and C. D. Roberts, Few Body Syst. 46, 1 (2009).
- [23] I. C. Cloët, C. D. Roberts, and D. J. Wilson, AIP Conf. Proc. 1388, 121 (2011).
- [24] G. D. Cates, C. W. de Jager, S. Riordan, and B. Wojtsekhowski, Phys. Rev. Lett. **106**, 252003 (2011).
- [25] R. T. Cahill, C. D. Roberts, and J. Praschifka, Phys. Rev. D 36, 2804 (1987).
- [26] J. Volmer et al., Phys. Rev. Lett. 86, 1713 (2001).
- [27] G. Huber et al., Phys. Rev. C 78, 045203 (2008).
- [28] R. Holt and R. Gilman, Rept. Prog. Phys. 75, 086301 (2012).
- [29] C. J. Burden, C. D. Roberts, and M. J. Thomson, Phys. Lett. B 371, 163 (1996).
- [30] Y. Kalinovsky, K. Mitchell, and C. D. Roberts, Phys. Lett. B 399, 22 (1997).
- [31] H.-M. Choi and C.-R. Ji, Phys. Rev. D 59, 034001 (1998).
- [32] P. Maris and P. C. Tandy, Phys. Rev. C 62, 055204 (2000).
- [33] C.-R. Ji and H.-M. Choi, Phys. Lett. B **513**, 330 (2001).
- [34] C.-R. Ji and P. Maris, Phys. Rev. D 64, 014032 (2001).
- [35] G. Colangelo *et al.*, Eur. Phys. J. C 71, 1695 (2011).
- [36] W. Molzon *et al.*, Phys. Rev. Lett. **41**, 1213 (1978).
- [37] E. Dally *et al.*, Phys. Rev. Lett. **45**, 232 (1980).
- [38] S. Amendolia et al., Phys. Lett. B 178, 435 (1986).
- [39] J. Beringer *et al.* (Particle Data Group), Phys. Rev. D 86, 010001 (2012).
- [40] M. Ademollo and R. Gatto, Phys. Rev. Lett. 13, 264 (1964).

- [41] C. Callan and S. Treiman, Phys. Rev. Lett. 16, 153 (1966).
- [42] V. Cirigliano, G. Ecker, H. Neufeld, A. Pich, and J. Portoles, Rev. Mod. Phys. 84, 399 (2012).
- [43] J. C. Ward, Phys. Rev. 78, 182 (1950).
- [44] H. Green, Proc. Phys. Soc. A 66, 873 (1953).
- [45] Y. Takahashi, Nuovo Cim. 6, 371 (1957).
- [46] C. D. Roberts, Nucl. Phys. A 605, 475 (1996).
- [47] H. J. Munczek, Phys. Rev. D 52, 4736 (1995).
- [48] A. Bender, C. D. Roberts, and L. von Smekal, Phys. Lett. B 380, 7 (1996).
- [49] L. Chang and C. D. Roberts, Phys. Rev. Lett. 103, 081601 (2009).
- [50] S.-x. Qin, L. Chang, Y.-x. Liu, C. D. Roberts and D. J. Wilson, Phys. Rev. C 85, 035202 (2012).
- [51] L. Chang, C. D. Roberts, and S. M. Schmidt, Phys. Rev. C 87, 015203 (2013).
- [52] L. Chang, Y. X. Liu, C. D. Roberts, Y. M. Shi, W. M. Sun, and H. S. Zong, Phys. Rev. C 79, 035209 (2009).
- [53] R. Alkofer, A. Bender, and C. D. Roberts, Int. J. Mod. Phys. A 10, 3319 (1995).
- [54] P. Maris and P. C. Tandy, Phys. Rev. C 61, 045202 (2000).
- [55] P. Maris, C. D. Roberts, and P. C. Tandy, Phys. Lett. B 420, 267 (1998).
- [56] P. Maris and C. D. Roberts, Phys. Rev. C 58, 3659 (1998).
- [57] A. H. Blin, B. Hiller, and M. Schaden, Z. Phys. A **331**, 75 (1988).
- [58] S. Klevansky, Rev. Mod. Phys. 64, 649 (1992).
- [59] T. Ito, W. Bentz, I. C. Cloët, A. W. Thomas, and K. Yazaki, Phys. Rev. D 80, 074008 (2009).
- [60] I. C. Cloët, W. Bentz, and A. W. Thomas, Phys. Rev. Lett. 109, 182301 (2012).
- [61] G. R. Farrar and D. R. Jackson, Phys. Rev. Lett. 43, 246 (1979).
- [62] A. V. Efremov and A. V. Radyushkin, Phys. Lett. B 94, 245 (1980).
- [63] G. P. Lepage and S. J. Brodsky, Phys. Rev. D 22, 2157 (1980).
- [64] B. El-Bennich, G. Krein, L. Chang, C. D. Roberts, and D. J. Wilson, Phys. Rev. D 85, 031502(R) (2012).
- [65] S.-i. Nam and H.-C. Kim, Phys. Rev. D 75, 094011 (2007).
- [66] M. A. Ivanov, J. G. Körner, S. G. Kovalenko, and C. D. Roberts, Phys. Rev. D 76, 034018 (2007).
- [67] S.-x. Qin, L. Chang, Y.-x. Liu, C. D. Roberts, and D. J. Wilson, Phys. Rev. C 84, 042202(R) (2011).
- [68] A. C. Aguilar, D. Binosi, J. Papavassiliou, and J. Rodríguez-Quintero, Phys. Rev. D 80, 085018 (2009).
- [69] O. Oliveira and P. Bicudo, J. Phys. G 38, 045003 (2011).
- [70] A. C. Aguilar, D. Binosi, and J. Papavassiliou, J. High Energy Phys. 07 (2010) 002.
- [71] P. Boucaud, M. E. Gomez, J. P. Leroy, A. LeYaouanc, J. Micheli, O. Pène, and J. Rodríguez-Quintero, Phys. Rev. D 82, 054007 (2010).
- [72] M. R. Pennington and D. J. Wilson, Phys. Rev. D 84, 119901(E) (2011).
- [73] D. J. Wilson and M. R. Pennington, PoS QCD-TNT-II, 052 (2011).
- [74] Y. Nambu and G. Jona-Lasinio, Phys. Rev. 122, 345 (1961).
- [75] D. Ebert, T. Feldmann, and H. Reinhardt, Phys. Lett. B 388, 154 (1996).
- [76] M. S. Bhagwat, L. Chang, Y.-X. Liu, C. D. Roberts, and P. C. Tandy, Phys. Rev. C 76, 045203 (2007).
- [77] A. Höll, P. Maris, C. D. Roberts, and S. V. Wright, Nucl. Phys. Proc. Suppl. 161, 87 (2006).
- [78] L. Chang et al., arXiv:1301.0324 [nucl-th].
- [79] J. Gasser and H. Leutwyler, Phys. Rep. 87, 77 (1982).