Exploring Success Factor for Mobile based Smart Regency Service using TRUTAUT Model Approach

Aang Kisnu Darmawan Department of Information System Universitas Islam Madura Pamekasan, Indonesia ak.darmawan@gmail.com

Hoiriyah Hoiriyah Department of Information System Universitas Islam Madura Pamekasan, Indonesia hoiriyah.file.uim@gmail.com Daniel Siahaan Department of Informatics Institut Teknologi Sepuluh Nopember Surabaya, Indonesia daniel@if.its.ac.id

Busro Umam Department of Information Technology Universitas Islam Madura Pamekasan, Indonesia busro.umam@gmail.com Tony Dwi Susanto Department of Information System Institut Teknologi Sepuluh Nopember Surabaya, Indonesia tonydwisusanto@is.its.ac.id

Anwari Anwari Department of Information System Universitas Islam Madura Pamekasan, Indonesia anwari.uim@gmail.com

Abstract- Currently, almost every country struggles to apply city management to the concept of intelligent cities. Several previous studies have modelled the success, maturity, and success of information systems to use smart city principles. However, there are significant differences between city and district definition in terms of governance frameworks, regional size, livelihood differences, population, socio-economic, and socio-cultural dimensions. Therefore, work on the Smart District IT assessment requires new and unique studies that can differ substantially from smart cities. This study aims to explore the determinants of the success of Smart Regency services with mobile technology. The model and approach are the TRUTAUT model, which combines the concepts for the TRI and the UTAUT model. Two hundred eighty-nine participants could collect data with a smart cellular district service system - data processing using the SmartPLS v.3.2.8 software. Recent findings indicate that the variables proposed in the TRUTAUT model are a positive and essential relation. This study helps to determine the success of the application of intelligent mobile regional services applications. This study confirms that policymakers pay more considerable attention to critical questions that affect the district's smart cellular services' success.

Keywords-smart city, smart regency, TRUTAUT, success factor, mobile-based application

I. INTRODUCTION

The Smart City architecture is an integrated ICT-based urban planning and management system. This system should respond to an ever more diverse range of urban problems by efficiently exploiting community capital[1],[2],[3],[4]. Smart City promotes the management of human wealth, economic growth, prosperity, and sustainability of society in the city's life and progress [5]. The principles of intelligent cities are widely applied to civil government in many cities worldwide and Indonesia, including Madura Island[6], [7].

An assessment of the smart city framework information system's quality is an essential and essential factor in the development of smart cities. Several previous studies have carried out models and frameworks to determine the efficiency of intelligent cities. Krisna Adiyarta et all(2020) are among those trying to summarize smart cities' performance indicators through the prism process[8]. Bonar et al. (2020) studied the implementation of intelligent cities in Asahan[9] and E-government assessment of end-user machine satisfaction strategies in smart cities by Sorongan et all (2020)[10]. The concept of Smart City is outlined in several studies[11]–[13], Intelligent city design[6], [7], and UTAUT model implementation in the smart city [14]–[16].

There are major significant problems in applying the Smart Sustainable City concept, including lack of a suitable framework[17], a simple structure and not complex city issues and needs[18], Sporadically done[19], and lack of awareness and learning to boost rational, the sustainable city thought[20]. Other major issues include the lack of participation and coordination of intelligent city stakeholders[21] and lack of engagement by the society[22]

However, there are significant differences between cities and districts in Broad aspects of the area, Population aspects, Aspects of people's livelihood, Aspects of government structure, Socio-cultural aspects, Economic aspects, Regulations, Typology of geographical conditions, Based on function, Settlement problems and Environmental problems[23],[24], [25]. Consequently, the Smart District IT evaluation requires new and unique studies that are significantly different from smart cities.

Within the past, the fourth regency was prepared to develop intelligent cities, particularly in Madura, Pamekasan, and Sumenep. One study aims to create smart reconstruction for mobile applications. This framework provides a detailed overview of the communities and stakeholders essential to the implementation of smart regency programs. Some earlier studies explored key functional factors[7] and Intelligent urban planning[6].

This study aims to explore the critical success factors of Smart Regency services with mobile technology. The model and approach is the TRUTAUT model, a model that combines concepts for TRI and UTAUT models. This model was developed by Darmawan Napitupulu to assess the adoption of technology for LAPOR applications by combining constructs in the Technology Readiness Index and UTAUT models[26]. This study contributes to the successful deployment of practical regional mobile services applications. This study confirms that policymakers pay more attention to critical issues affecting smart mobile services in the district.

II. LITERATURE REVIEW

A. The framework of Smart City

A smart city's philosophy is to establish civil authority through an integrated, interconnected, and well-integrated ICT-based resource management model. Every town on the world stage is currently competing to incorporate a smart and sustainable city. The Internet of Things (IoT) approach is used by sensors to collect efficiently, control, investigate, and retrieve data using extensive data technology. The data collected is then managed and analyzed to become valuable in the critical decision-making process. This knowledge is gathered from equipment and the public and explained to control modes of transportation, crime, waste management, housing, provision of clean water supplies, libraries, power generation, and transmission, education, and school infrastructure information systems, clinics and hospitals, and other public services[27][28].

Using an IoT network, synchronization, and functional connections between ICT and physical equipment in Smart Sustainable City can be linked to practical and operational services in the city, connected to civil and community members[29]. Several primary and essential factors affect smart cities' successful implementation, including technology, organization, governance, government policy, economy, work climate, and infrastructure. Smart city management must consider six essential and central explicit government, creative economy, dimensions: intelligent life, intelligent citizens, and smart mobility[30]. The Garuda Smart City model is between the famous smart city[31][32][4], the Boyd Cohen Wheel[20][33][34][35], and Telkom Smart City Framework Model. The six key points of view and smart cities' measures include intelligent government, intelligent infrastructure, brilliant economy, bright citizens, a smart climate, and intelligent mobility.



Fig. 1. Telkom Smart City Framework Model[36]

B. TRUTAUT Model Approach

The TRUTAUT model and approach evaluate the readiness and adoption of information systems proposed by Darmawan Napitupulu[26]. This model combines concepts and best practices from the TRI (Technology Readiness Index) model and the UTAUT Model. Based on previous studies, there are 13 hypotheses and ten constructs of the proposed combination model. All constructs are optimism, innovation, discomfort, insecurity, performance expectations, expectations, social influence, facilitation business conditions, behavioural intentions, and usage behaviour. In the TRUTAUT combination model, aspects of TRI personality traits become antecedents from the cognitive aspects of the UTAUT model. This research implies that government institutions can better understand what factors influence the use of technology.

The TRUTAUT model is a comprehensive model for evaluating the success of a system consisting of 10 constructor variables and 13 hypotheses, which are presented in the table below:

 TABLE I.
 INSTRUMENT
 OF
 VARIABLES
 AND
 INDICATORS
 OF

 TRUTAUT MODEL[26][37], [38][39], [40]

 <

No	Variables	Descriptions & References	Indicators	Symbols
1	Optimism (O)	Positive technology view and belief that it offers people greater control, flexibility, and efficiency in their lives[39], [40]	Technology gives more power over their daily lives Technology gives you more mobility	01 02
			Technology makes the work more effective	03
2	Innovativenes s (In)	A desire to be a leader and thinker in technology[39], [40]	Others come for advice on emerging technology	In1
			You track the latest technical advances in your areas of interest	In2
			You have fewer problems than others in making technology work for you	In3
3	Discomfort (D)	a perceived loss of power and a feeling of being overwhelmed by technology[39], [40]	Technical support lines aren't helpful because they don't explain things to you	D1
			Often you think development systems aren't built for ordinary people.	D2
			There's no manual for a high-tech product or service written in plain language	D3
4	Insecurity (I)	Distrust of technology, based on scepticism about its ability to function correctly	Giving a credit card number over a computer is not considered safe.	I1
		and its possible damaging consequences[39], [40]	You don't think it's safe to do financial business online	12
			You are not comfortable with a position that can only be reached online	13
5	Social Influence (SI)	the extent to which a person perceives essential others that he or she should use the new	People who control my conduct think I should use the program	SII
		system[37], [38], [41]	I think people who are important to me	SI2

9 Behavioural (FC) the expertent by endorsed performance gains[37], [38], [41] the expertent by program use prosno believes that using the system gains[37], [38], [41] The system achieve job performance gains[37], [38], [41] PE1 device useful in my work PE2 allows me to accomplish tasks faster 7 Effort Expectancy (EE) the level of facility associated with achieve job performance gains[37], [38], [41] My system interaction would be clear aduated by the extent to which an individual believes that the system ser has organizational and technical infrastructure[37], [38], [41] I have the system is not supported by other methods I use the system interaction mouth, are the system ser has organizational atter the system interaction would be clear advide signed infrastructure[37], [38], [41] I have the system is not supported by other methods I use the system interaction mouth, are the system ser has organizational atter be system infrastructure[37], [38], [41] I have the system is not supported by other methods I use the system is not supported by other methods I use the system in the following mouth, I mend to use the device system in the following mouth, I mend to use the device in the following mouth, I mend to use the device in the following mouth, I mend to use the program B11 use the system 9 Behavioural Intention (BI) the degree of the consumer to use as consumer to use as in (H1] The degree of the consumer to use as in the following mouth, I mind to use the program B13 mouth, I mend to use the program 10 Use Behavior The degree of the consumer to use as in [41] I was the program B13 mouth					
9 Behavioural Intention (FC) the extent owned associated with associated and and and and and associated with associated associated and associated associated and associated associated and associated associated and associated associated and associated associated and associated associated and and associated associated and associated associated and associated associated and associated associated and and and and and and and and and an				should use the	
6 Performance (PE) To what extent a person believes that allows me to secomplish associated with performance gains[37], [38], [41] To what extent a person believes that allows me to accomplish allows me to accomplish associated with masks faster PE1 associated allows me to accomplish associated will help him allows me to accomplish associated with the system PE2 accomplish allows me to accomplish allows me method allows me method allows allows metho accomplish allows metho accomplish allows metho accomplish allows metho accomplish allows method allows metho accomplish allows metho accomplish allows metho accomplish allows metho accomplish allows metho accomplish allows metho accomplish allows metho accomplish allows acomplish allows accomplish al					SI3
Performance Expectancy (PE) To what extent a person believes that using the system achieve job performance gains[37], [38], [41] I'd find the device useful in my work. PE1 device useful in my work. 7 Effort Expectancy (EE) To even to accomplish achieve job performance gains[37], [38], [41] My system interaction would be clear and understandable PE2 accomplish				senior	
8 Facilitating Condition (FC) the extent operation with performance gains[37], [38], [41] the extent a person believes that using the system in the system gains[37], [38], [41] In the system allows me to accomplish tasks faster PE2 allows me to accomplish tasks faster 7 Effort Expectancy (EE) the level of facility associated with machine use[37], [38], [41] My system interaction would be clear and moderstandable EE1 interaction would be clear and moderstandable 8 Facilitating Condition (FC) the extent to which an finitiation (SC) the extent to which an individual believes that the system user has an organizational and technical infrastructure[37], [38], [41] I have the expertise to use the system EE4 operation (BI) 9 Behavioural Intention (BI) the degree of which the user intends to use the system[37], [38], [41] Imperparing to system ser has an organizational and technical infrastructure[37], [38], [41] Imperparing to use the system problems B11 use the device in the following month, 1 intend to use the system 9 Behavioural Intention (UB) the degree of which the user infends to use the system[37], [38], [41] Imperparing to use the device in the following month, 1 intend to use the program B11 use the system					
Overall, the company endorsed program use person believes that using the system will help him achieve job performance gains[37], [38], [41] Overall, the company endorsed program use person believes that using the system is accomplish gains[37], [38], [41] PE1 7 Effort Expectancy (EE) the level of facility associated with machine use[37], [38], [41] My system is nuderstandable PE2 8 Facilitating Condition (FC) the extent to which an individual believes that the system is not supertex the following month. I intend to use the device in the following individual (or group) may help with is system is not supertex the system i				-	
6 Performance (PE) To what extent a person believes that using the system will help him achieve job performance gains[37], [38], [41] I'd find the device useful in my work PE1 7 Effort The system achieve job performance gains[37], [38], [41] The system allows me to accomplish tasks faster PE2 7 Effort the level of facility associated with machine use[37], [38], [41] My system interaction would be clear and understandable EE1 8 Facilitating Condition (FC) the extent to which an individual believes that the system user has an organizational infrastructure[37], [38], [41] I have the means to use the system infrastructure[37], [38], [41] EE4 9 Behavioural Intention (BI) the degree to which the user intends to use the system] I have the means to use the system infrastructure[37], [38], [41] FC4 individual findividual to system user has an organizational infrastructure[37], [38], [41] BI1 9 Behavioural Intention (BI) the degree to which the user intends to use the system] In the following month, 1 intend to use the device in the following month, 1 intend to use the system BI1 10 Use Behavior (UB) The degree of the consumer to use as conduct[37], [38], I will make it as use behaviour UB1					SI4
6 Performance Expectancy (PE) To what extent a person believes that using the system will help him achieve job performance gains[37], [38], [41] In find the device useful in my work PE1 7 Effort the level of facility associated with machine use[37], [38], [41] In rerease my vehances PE4 7 Effort the level of facility associated with machine use[37], [38], [41] W system understandable EE1 8 Facilitating Condition (FC) the extent to which an individual believes that the system user has an organizational infrastructure[37], [38], [41] I have the system EE4 9 Behavioural Intention (BI) the degree to which the use the system is the system FC1 FC3 9 Behavioural (UB) the degree to which the use the system is the following infrastructure[37], [38], [41] Im preparing to use the system FC4 10 Use Behavior The degree of the consumer to use as conduct[37], [38], If means to use the system B13 10 Use Behavior The degree of the consumer to use as conduct[37], [38], I will make it as use behaviour UB1				,	514
6 Performance Expectancy (PE) To what extent a person believes that using the system gains[37], [38], [41] I'd find the device useful in machine by promote allows me to accomplish tasks faster PE1 7 Effort Expectancy (EE) the level of facility associated with machine use[37], [38], [41] My system understandable PE4 7 Effort Expectancy (EE) the level of facility associated with machine use[37], [38], [41] My system understandable EE1 8 Facilitating Condition (FC) the extent to which an individual believes that the system user has an organizational technical infrastructure[37], [38], [41] I have the system FC1 9 Behavioural Intention (BI) the degree to which the use the system[38], [41] I'n ave the column the following use the system] FC2 9 Behavioural Intention (BI) the degree to which the use the system[38], [41] I'n ave the conduction (BI) FC4 month. I predict that in the following month. I intend to use the system 10 Use Behavior (UB) The degree of the consumer to use as conduct[37], [38], The degree of the consumer to use as conduct[37], [38], BI3					
Expectancy (PE) person believes that using the system achieve job performance gains[37], [38], [41] device useful in my work PE2 7 Effort Expectancy (EE) the level of facility associated with machine use[37], [38], [41] Increase my productivity with the system PE3 7 Effort Expectancy (EE) the level of facility associated with machine use[37], [38], [41] My system and understandable EE1 8 Facilitating Condition (FC) the extent to which an individual believes that an organizational and technical infrastructure[37], [38], [41] Inave the system EE4 9 Behavioural Intention (BI) the degree to which the user intends to use the system Inave the expertise to use the system FC3 not supported by other methods I use FC4 individual for system 9 Behavioural Intention (BI) the degree of the consumer to use at the system BI1 use the system BI2 the following month, I intend to use the program 10 Use Behavior The degree of the consumer to use as conduct[37], [38], The degree of the consumer to use as conduct[37], [38], Will make it as use behaviour UB1				program use	
(PÉ) using the system will help him achieve job performance gains[37], [38], [41] my work PE2 The system gains[37], [38], [41] The system accomplish tasks faster PE3 7 Effort Expectancy (EE) the level of facility associated with machine use[37], [38], [41] My system and the system interaction PE4 8 Facilitating Condition (FC) the extent to which an individual believes that the system user has an organizational and trafficatructe[37], [38], [41] I have the means to use the system FC1 9 Behavioural Intention (BI) the degree to which an understandapt believes that the believes that the system user has an organizational and the dusce to system infrastructure[37], [38], [41] I have the means to use the system is not supported by other methods I use FC4 9 Behavioural Intention (BI) the degree to which the user intensito tuse the system problems Im preparing to use the device in the following month, I intend to use the system BI1 10 Use Behavior (UB) The degree of the consumer to use as conduct[37], [38], I will make it as use behaviour UB1	6	Performance			PE1
8 Facilitating Condition (FC) the extent to which an individual believes that the system and the extent to which an individual believes that the system infrastructure[37], [38], [41] the extent to which and the extent to which an individual believes that the system infrastructure[37], [38], [41] the avent to which and the extent to which an individual believes that the system infrastructure[37], [38], [41] the avent to which an individual believes that the system infrastructure[37], [38], [41] the avent to which an individual believes that the system is not supported by other methods I use the system is not supported by other method I use the system is not supported by other method I poleman the following month, I intend to use the system is			1		
9 Behavioural Intention (BI) the degree of which with system (BI) the extent to which system, 1 will increase my productivity with the system interaction would be clear and understandable EE1 8 Facilitating (FC) the extent to which system, 1 will increase (BI) the extent to which system, 1 will increase (BI) My system interaction would be clear and understandable EE1 8 Facilitating (FC) the extent to which system user has an organizational and technical infrastructure[37], [38], [41] I have the system EE4 9 Behavioural Intention (BI) the degree of the use the system interaction The degree of the use the system infrastructure[37], [38], [41] I' have the system FC3 not supported by other methods I use 9 Behavioural Intention (BI) the degree of which the user intends to use the system [38], [41] I'' more sprease the program BI1 use the device in the following month, 1 with use the following month, 1 intend to use the program 10 Use Behaviour (UB) The degree of the consumer to use as conduct[37], [38], [41] I will make it as use behaviour UB1		(PE)			DE2
9 Behavioural Intention (BI) the degree to which the user intends to use the system] 1 accomplish tasks faster I increase my voluctivity with the system PE3 7 Effort Expectancy (EE) the level of facility associated with machine use[37], [38], [41] My system interaction would be clear and understandable EE1 8 Facilitating Condition (FC) the extent to which an individual believes that the system user has an organizational and technical infrastructure[37], [38], [41] I have the means to use the system EE4 9 Behavioural Intention (BI) the degree to which the user intends to use the system] The system is stem system] FC3 not supported by other methods I use FC4 individual (or group) may help with system B11 use the device in the following month, I intend to use the system] 9 Behavioural Intention (BI) the degree of the consumer to use as conduct[37], [38], [41] The following month, I intend to use the system] B12 10 Use Behavior (UB) The degree of the consumer to use as conduct[37], [38],			1		PE2
9 Behavioural Intention (BI) the degree of the system the adgree of the system I increase my productivity with the system PE3 productivity with the system 7 Effort Expectancy (EE) the level of facility associated with machine use[37], [38], [41] My system interaction would be clear and understandable PE4 system 8 Facilitating Condition (FC) the extent to which an individual believes that the system user has an infrastructure[37], [38], [41] I have the system FC1 means to use the system 9 Behavioural Intention (BI) the degree to which the user intends to use the system I have the system FC3 not supported by other methods I use FC4 not supported by other methods I use 9 Behavioural Intention (BI) the degree of which the user intends to use the system If use the device the following month, I intend to use the system BI1 use the device in the following month, I intend to use the system 10 Use Behaviour (UB) The degree of the consumer to use as conduct[37], [38], I will make it as use behaviour UB1			J		
Image: Participant state[41]I increase my productivity with the systemPE3 productivity my with the system7Effort Expectancy (EE)the level of facility associated with machine use[37], [38], [41]My system interaction would be clear and understandableEE17Effort Expectancy (EE)the level of facility associated with my would be clear and understandableMy systemEE18Facilitating Condition (FC)the extent to which an individual believes that the systemI have the systemEE38Facilitating Condition (FC)the extent to which an individual believes that the systemI have the systemFC19Behavioural Infrastructure[37], [38], [41]The system is not supported by other methods I useFC49Behavioural Intention (BI)the degree to which the user intends to use the system use the systemFC49Behavioural Intention (BI)the degree of the user intends to use the evice in the following month, I with user intends to use the evice in the following month, I with user the systemB1110Use Behavior (UB)The degree of the consumer to use as conduct[37], [38], [31], [31], [31]I will make it as use behaviour			1		
9 Behavioural Intention (BI) the degree to which the user intends to use the system [38], [41] I have the system [4] FC1 method (1) 9 Behavioural Intention (BI) the degree to which (BI) the degree to which (BI) the degree to which (BI) FC2 method (2) 10 Use Behavior the degree of the use the system (BI) The degree of the use the device system (BI) FC3 mothod (2) 10 Use Behavior The degree of the use the system (BI) The degree of the use the system (BI) BI1 10 Use Behaviour The degree of the use the system (BI) The degree of the use the system (BI) BI3 10 Use Behaviour The degree of the use the system (BI) The degree of the use the system (BI) BI3			[41]		PE3
7 Effort Expectancy (EE) the level of facility associated with machine use[37], [38], [41] My system interaction would be clear and understandable EE1 7 Effort Expectancy (EE) the level of facility associated with machine use[37], [38], [41] My system interaction EE1 8 Facilitating Condition (FC) the extent to which an individual believes that the system user has an organizational and technical infrastructure[37], [38], [41] I have the system FC1 9 Behavioural Intention (BI) the degree to which the user intends to use the system FC3 FC4 9 Behavioural Intention (BI) the degree to which the user intends to use the system I'm preparing to use the device in the following month, I intend to use the system BI1 9 Behavioural Intention (BI) the degree to which the user intends to use the system[37], [38], [41] I'm preparing to use the device in the following month, I intend to use the system BI1 10 Use Behavior (UB) The degree of the consumer to use a conduct[37], [38], I'will make it as use behaviour UB1					
7 Effort Expectancy (EE) the level of facility associated with machine usc[37], [38], [41] My system interaction would be clear and understandable EE1 7 Effort Expectancy (EE) the level of facility machine usc[37], [38], [41] My system interaction would be clear and EE1 8 Facilitating Condition (FC) the extent to which an individual believes that the system user has an organizational and technical infrastructure[37], [38], [41] I have the expertise to use the system FC1 9 Behavioural Intention (BI) the degree to which the user intends to use the system[37], [38], [41] The degree to which the user intends to use the system FC3 9 Behavioural Intention (BI) the degree to which the user intends to use the system[37], [38], [41] The preparing to use the system[37], [38], [41] BI1 10 Use Behavior (UB) The degree of the consumer to use as conduct[37], [38], I will make it as use behaviour UB1					DE 4
7 Effort Expectancy (EE) the level of facility associated with machine use[37], [38], [41] My system interaction would be clear and understandable EE1 1 12 for the expectancy (EE) Facilitating Condition EE2 EE3 8 Facilitating Condition (FC) the extent to which an individual believes that the system user has an organizational and technical infrastructure[37], [38], [41] I have the expertise to use the system FC2 9 Behavioural (BI) the degree to which the user intends to use the system] I'm preparing to expertise to use the system B11 9 Behavioural (BI) the degree to which function (BI) the degree to which the user intends to use the system[37], [38], [41] Tim preparing to use the system[37], [38], [41] B11 10 Use Behavior The degree of the consumer to use as conduct[37], [38], Will make it as use behaviour B13					PE4
PEffort Expectancy (EE)the level of facility associated with machine use[37], [38], [41]My system interaction would be clear and understandableEE17Effort Expectancy (EE)141My system interactionEE2 me to use the device skillfully8Facilitating (FC)the extent to which an individual believes that the system user has an organizational and technical infrastructure[37], [38], [41]I have the means to use the systemFC1 means to use the system9Behavioural (B1)the degree to which (B1)the degree to which use the system[37], [38], [41]The system is not supported by other methods I useFC3 not supported by other month9Behavioural (B1)the degree to which (B1)the degree to which use the system[37], [38], [41]The program to use the systemB11 use the system10Use Behavior (UB)The degree of the consumer to use as conduct[37], [38], [38], [43]I will make it as use behaviourUB1					
7 Effort Expectancy (EE) the level of facility associated with machine use[37], [38], [41] My system interaction would be clear and understandable EE1 8 Facilitating Condition (FC) the extent to which an individual believes that the system user has an organizational and technical infrastructure[37], [38], [41] I have the means to use the system EE4 9 Behavioural Intention (BI) the degree to which infrastructure[37], [38], [41] If degree to which an individual believes that the system user has an organizational and technical infrastructure[37], [38], [41] B11 9 Behavioural Intention (BI) the degree to which internetion (BI) the degree to which internetion (BI) The degree of the consumer to use as conduct[37], [38], B11 10 Use Behavior (UB) The degree of the consumer to use as conduct[37], [38], The we he system B13				2	
Expectancy (EE)associated with machine use[37], [38], [41]interaction would be clear and understandableI'd be quick for me to use the device skillfullyEE2 me to use the device skillfully8Facilitating Condition (FC)the extent to which an individual believes that the system user has an organizational and technical infrastructure[37], [38], [41]I have the means to use the system9Behavioural Intention (BI)the degree to which an individual believes that the system user has an organizational and technical infrastructure[37], [38], [41]I'h have the means to use the system I have the expertise to use the system is not supported by other methods I useFC2 methods I use9Behavioural Intention (BI)the degree to which the user intends to use the system[37], [38], [41]I'm preparing to use the device in the following month.BI1 use the device in the following month.10Use Behavior (UB)The degree of the consumer to use as conduct[37], [38],I'm line as the use haviourUB1	7	Effort	the level of facility		EE1
8 Facilitating Condition (FC) the extent to which an individual believes that the system user has an organizational and technical infrastructure[37], [38], [41] I have the means to use the system FC1 means to use the system 9 Behavioural Intention (BI) the degree of the use the system[38], [41] I'' are propheter the system BI1 use the device system 9 Behavioural Intention (BI) the degree of the consumer to use the system I'' are propheter the system BI1 use the device in the following month, I intend to use the program BI1 use the system 10 Use Behavior (UB) The degree of the consumer to use as conduct[37], [38], [38], [38], [38] I''''''''''''''''''''''''''''''''''''		Expectancy		5 5	
8 Facilitating Condition (FC) the extent to which an individual believes that the system user has an organizational and technical infrastructure[37], [38], [41] the extent to which an individual believes that the system user has an organizational and technical infrastructure[37], [38], [41] I have the means to use the system FC1 9 Behavioural Intention (BI) the degree to which the user intends to use the system[37], [38], [41] I'm preparing to use the system BI1 9 Behavioural Intention (BI) the degree of the to use the system[37], [38], [41] I'm preparing to use the system BI1 10 Use Behavior (UB) The degree of the consumer to use as conduct[37], [38], I'm lima in the following month, I intend to use the program BI3		(EE)			
9 Behavioural Intention (BI) the degree to which an individual believes that the system user has an organizational and technical infrastructure[37], [38], [41] I have the system user has an organizational and technical infrastructure[37], [38], [41] FC1 9 Behavioural (BI) the degree to which use the system (BI) the degree of the consumer to use as conduct[37], [38], I'd be quick for me to use the device skillfully EE3 10 Use Behavior (UB) The degree of the consumer to use as conduct[37], [38], I'd be quick for me to use the device skillfully EE3			[38], [41]		
9 Behavioural Intention (BI) the degree to which the user intends to use the system I have the system FC1 means to use the system 9 Behavioural Intention (BI) the degree to which the user intends to commer to use the system I' have the system FC2 expertise to use the program 9 Behavioural Intention (BI) the degree to which the user intends to use the system I'' methods I use 1 have the system FC3 not supported by other methods I use FC4 individual (or group) may help with system 9 Behavioural Intention (BI) the degree to which the user intends to use the system[37], [38], [41] I'' m preparing to use the device in the following month BI1 use the system 10 Use Behavior (UB) The degree of the consumer to use as conduct[37], [38], I will make it as use behaviour UB1					EE2
enddevice skillfullyIcould easily use the systemEE3 use the system8Facilitating Condition (FC)the extent to which an individual believes that the system user has an organizational and technical infrastructure[37], [38], [41]Ihave the means to use the systemFC1 means to use the system9Behavioural Intention (BI)the degree to which the user intends to use the system[37], [38], [41]Ihave the means to use the system is not supported by other methods I useFC3 not supported by other methods I use9Behavioural Intention (BI)the degree to which the user intends to use the system[37], [38], [41]Image: the device in the following monthBI1 use the device in the following month10Use Behavior (UB)The degree of the consumer to use as conduct[37], [38],I will make it as use behaviourUB1				-	EEZ
8 Facilitating Condition (FC) the extent to which an individual believes that the system user has an organizational and technical infrastructure[37], [38], [41] I have the means to use the system EE4 9 Behavioural Intention (BI) the degree to which the user intends to use the system[37], [38], [41] I have the means to use the system FC2 9 Behavioural Intention (BI) the degree to which the user intends to use the system[37], [38], [41] FC4 10 Use Behavior (UB) The degree of the consumer to use as conduct[37], [38], If the degree of the consumer to use as conduct[37], [38], UB1					
8Facilitating Condition (FC)the extent to which an individual believes that the system user has an organizational and technical infrastructure[37], [38], [41]I have the means to use the systemFC18Facilitating (FC)the extent to which an individual believes that the system user has an organizational and technical infrastructure[37], [38], [41]I have the means to use the systemFC29Behavioural Intention (BI)the degree to which the user intends to use the system[37], [38], [41]I'm preparing to use the system problemsBI19Behavioural (BI)the degree to which the user intends to use the system[37], [38], [41]I'm preparing to use the device in the following monthBI110Use Behavior (UB)The degree of the consumer to use as conduct[37], [38],I will make it as use behaviourUB1					EE3
8Facilitating Condition (FC)the extent to which an individual believes that the system user has an organizational and technical infrastructure[37], [38], [41]I have the means to use the systemFC11have the system user has an organizational and technical infrastructure[37], [38], [41]I have the means to use the systemFC29Behavioural Intention (BI)the degree to which the user intends to use the system[37], [38], [41]Tm preparing to use the device in the following month.BI1 use the device in the following month.9Behavioural Intention (BI)the degree to which the user intends to use the system[37], [38], [41]I'm preparing to use the device in the following month.BI1 use the system10Use Behavior (UB)The degree of the consumer to use as conduct[37], [38],I will make it as use behaviourUB1				use the system	
8Facilitating Condition (FC)the extent to which an individual believes that the system user has an organizational and technical infrastructure[37], [38], [41]I have the means to use the systemFC11have the expertise to use the programFC27Behavioural Intention (BI)the degree to which the user intends to use the system[37], [38], [41]The system is not supported by other methods I use9Behavioural Intention (BI)the degree to which the user intends to use the system[37], [38], [41]I'm preparing to use the device in the following month.BI110Use Behavior (UB)The degree of the consumer to use as conduct[37], [38],I'm ilmake it as use behaviourUB1					EE4
8 Facilitating Condition (FC) the extent to which an individual believes that the system user has an organizational and technical infrastructure[37], [38], [41] I have the means to use the system FC1 1 have the system user has an organizational and technical infrastructure[37], [38], [41] I have the expertise to use the system FC2 2 [38], [41] The system is not supported by other methods I use FC4 9 Behavioural Intention (BI) the degree to which the user intends to use the system[37], [38], [41] I'm preparing to use the device in the following month B11 1 Use Behavior (UB) The degree of the consumer to use as conduct[37], [38], I will make it as use behaviour B13				-	
Condition (FC)an an infrastructure[37], [38], [41]means to use the system infrastructure[37], [38], [41]means to use the systemIhave the systemFC2Ihave the systemFC3Ihave the programFC3Inot supported by other methods I useFC4Iindividual (or group)fC4Iindividual (or group)fC4Iintention (BI)the degree to which the user intends to use the system[37], [38], [41]I'm preparing to use the device in the following monthB11IUse Behaviorr (UB)The degree of the consumer to use as conduct[37], [38],WB1WB1	8	Facilitating	the extent to which	2	FC1
(FC)believes that the system user has an organizational and technical infrastructure[37], [38], [41]the system expertise to use the programIhave the expertise to use the programFC2The system is not supported by other methods I useFC39Behavioural Intention (BI)the degree to which the user intends to use the system[37], [38], [41]I'm preparing to use the system[37], [38], [41]9Behavioural Intention (BI)the degree to which the user intends to use the system[37], [38], [41]I'm preparing to use the system In the following month10Use Behavior (UB)The degree of the consumer to use as conduct[37], [38],I will make it as use behaviourUB1	0				rei
9Behavioural Intention (BI)the degree to which the user intends to use the system[37], [38], [41]I have the expertise to use the programFC39Behavioural Intention (BI)the degree to which the user intends to use the system[37], [38], [41]I'm preparing to use the system[37], [38], [41]BI110Use Behavior (UB)The degree of the consumer to use as conduct[37], [38],I will make it as use behaviourUB1					
9Behavioural Intention (BI)the degree to which the user intends to use the system[37], [38], [41]The system is not supported by other methods I useFC39Behavioural Intention (BI)the degree to which the user intends to use the system[37], [38], [41]Tim preparing to use the system[37], In the following monthBI1 use the device in the following month10Use Behavior (UB)The degree of the consumer to use as conduct[37], [38],I will make it as use behaviourUB1		× /	system user has an		FC2
9Behavioural Intention (BI)the degree to which the user intends to use the system[37], [38], [41]The system is not supported by other methods I useFC39Behavioural Intention (BI)the degree to which the user intends to use the system[37], [38], [41]Im preparing to use the device in the following monthBI1 use the device in the following month10Use Behavior (UB)The degree of the consumer to use as conduct[37], [38],I will make it as use behaviourUB1			0	expertise to use	
9 Behavioural Intention (BI) the degree to which the user intends to use the system[37], [38], [41] Im preparing to use the device in the following month BI1 9 Behavioural Intention (BI) the degree to which the user intends to use the system[37], [38], [41] Im preparing to use the device in the following month BI1 1 predict that in the next few months, I will use the system BI2 10 Use Behavior (UB) The degree of the consumer to use as conduct[37], [38], I will make it as use behaviour UB1					
9 Behavioural Intention (BI) the degree to which the user intends to use the system[37], [38], [41] I'm preparing to use the device in the following month BI1 use the device in the following month 9 Behavioural Intention (BI) the degree to which the user intends to use the system[37], [38], [41] I'm preparing to use the device in the following month BI1 use the device in the following month 1 Use Behavior (UB) The degree of the consumer to use as conduct[37], [38], I will make it as use behaviour UB1					FC3
9 Behavioural Intention (BI) the degree to which the user intends to use the system[37], [38], [41] I'm preparing to use the device in the following month BI1 10 Use Behavior (UB) The degree of the consumer to use as conduct[37], [38], I will make it as use behaviour UB1			[30], [41]	11	
9 Behavioural Intention (BI) the degree to which the user intends to use the system[37], [38], [41] I'm preparing to use the device in the following month BI1 10 Use Behavior (UB) The degree of the consumer to use as conduct[37], [38], The degree of the consumer to use as conduct[37], [38], I will make it as use behaviour					
9 Behavioural Intention (BI) the degree to which the user intends to use the system[37], [38], [41] I'm preparing to use the device in the following month BI1 9 Behavioural Intention (BI) the degree to which the user intends to use the system[37], [38], [41] I'm preparing to use the device in the following month BI1 1 predict that in the next few months, I will use the system BI2 10 Use Behavior (UB) The degree of the consumer to use as conduct[37], [38], I will make it as use behaviour UB1					FC4
9 Behavioural Intention (BI) the degree to which the user intends to use the system[37], [38], [41] I'm preparing to use the device in the following month BI1 1 I'm preparing to use the system[37], [38], [41] BI2 1 I'm preparing to use the system[37], [38], [41] BI2 1 I predict that in the next few month, I will use the system BI3 10 Use Behavior (UB) The degree of the consumer to use as conduct[37], [38], I will make it as use behaviour UB1				individual (or	
9 Behavioural Intention (BI) the degree to which the user intends to use the system[37], [38], [41] I'm preparing to use the device in the following month BI1 1 If predict that in the next few months, I will use the system BI2 10 Use Behavior (UB) The degree of the consumer to use as conduct[37], [38], I will make it as use behaviour UB1					
9 Behavioural Intention (BI) the degree to which the user intends to use the system[37], [38], [41] I'm preparing to use the device in the following month BI1 1 Ipredict that in the next few months, I will use the system B12 1 Ipredict that in the following month B12 1 Ipredict that in the following month, I will use the system B13 10 Use Behavior (UB) The degree of the consumer to use as conduct[37], [38], I will make it as use behaviour UB1					
9 Behavioural Intention (BI) the degree to which the user intends to use the system[37], [38], [41] I'm preparing to use the device in the following month BI1 1 I'm preparing to use the system[37], [38], [41] I'm preparing to use the device in the following month BI2 1 I predict that in the next few months, I will use the system BI2 10 Use Behavior (UB) The degree of the consumer to use as conduct[37], [38], I will make it as use behaviour UB1					
Intention (BI) the user intends to use the system[37], [38], [41] use the device in the following month I predict that in the next few months, I will use the system BI2 I predict that in the next few months, I will use the system BI3 In the following month, I intend to use the program BI3 10 Use Behavior (UB) The degree of the consumer to use as conduct[37], [38], I will make it as use behaviour UB1	9	Behavioural	the degree to which		BI1
(BI) use the system[37], [38], [41] in the following month I predict that in the next few months, I will use the system BI2 In the following month, I will use the system BI3 In the following month, I intend to use the program BI3 10 Use Behavior (UB) The degree of the consumer to use as conduct[37], [38], I will make it as use behaviour UB1	-				511
Image: 10 to					
10 Use Behavior (UB) The degree of the consumer to use as conduct[37], [38], I will will use the system BI3				month	
10 Use Behavior (UB) The degree of the consumer to use as conduct[37], [38], I will use the system BI3 11 Use Behavior (UB) The degree of the consumer to use as conduct[37], [38], I will make it as use behaviour UB1					BI2
10 Use Behavior (UB) The degree of the consumer to use as conduct[37], [38], I will make it as use behaviour UB1					
10 Use Behavior (UB) The degree of the consumer to use as conduct[37], [38], I will make it as use behaviour UB1					
10 Use Behavior (UB) The degree of the consumer to use as conduct[37], [38], I will make it as use behaviour UB1					BI3
to use the 10 Use Behavior (UB) The degree of the consumer to use as conduct[37], [38], I will make it as use behaviour UB1					515
10 Use Behavior (UB) The degree of the consumer to use as conduct[37], [38], I will make it as use behaviour UB1				· · · · · · · · · · · · · · · · · · ·	
(UB) consumer to use as use behaviour conduct[37], [38],					
conduct[37], [38],	10				UB1
		(UB)		use behaviour	
			[+1]		

C. Mobile Smart Regency in Madura Island

In Madura's residence, four districts have begun and established the idea of sustainable smart cities. Among them is the development of mobile smart regency services. These include launching two mobile-based, intelligent city service applications, namely the Sumekar Online Application and Pamekasan Smart. This mobile application service is predictable for the expansion of smart cities on Madura Island.



Fig. 2. Mobile-based Smart Regency Application Services, such as Pamekasan Smart and Sumekar Online

III. METHODOLOGY

This study is a concise quantitative analysis using the model calculation method TRUTAUT. Data collection took place by compiling a questionnaire TRUTAUT model consisting of 10 construct variables and 13 hypotheses. The stratified random data sample was conducted on 289 respondents in the Madura Island region using smart district services. A mobile smart agency application for medical services, education, public utilities, administration, tourism, lodging, licensing, restaurants, regional capability, and e-commerce services is the study unit of this research. The questionnaires were distributed online and offline via direct interviews with respondents. The questionnaires were distributed. The response scale "1" = Far from One is the question's shape, "2" = uncertainty, "3" = unclear, "4" = agreement, and "5" = agreement strongly. The collected data will then be evaluated using the SmartPLS v.3.2.8 tool.

Through this analysis, 13 research hypotheses using data from data collection tests are explained and empirically tested by the research methodology. The following is shown in the study framework, centred on the TRUTAUT model approach:

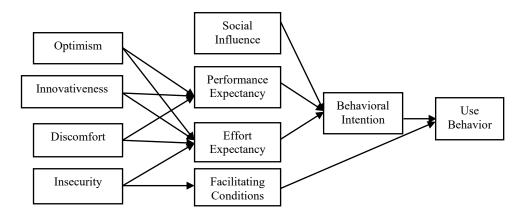


Fig. 3. Research Framework based on TRUTAUT [26]

IV. RESULT AND DISCUSSION

The next step is to investigate the data previously obtained from the smart service stakeholders and to test their reliability and validity. Validity assessments are performed to clarify the problems before prepared based on good definitions to proceed. To understand whether the questionnaire developed in advance can be calculated, reliability testing is used. The Questionnaire Instrument is said to be of high quality and assess similar organizations when its immediate consequences occur. Convergent validity is carried out to determine the importance of the scores in the TRUTAUT Model method indicators.

A. Common Method Bias

In a study using a single data source, the conventional bias approach could pose a risk-based on Podsakoff, (1986) [42]. Therefore, the Harman single factor test was performed to determine whether such a risk is present in the collection of data. All objects from all structures were entered and confined to one element for review. The results show that only 22.3 percent of the total variance was the only factor, less than just 50%. With these results, we can conclude with confidence that the data collected are free of the risk of widespread bias.

B. Measurement Model

Measurement model Convergence Validity Evaluation results are described in Table II. The criteria for determining convergent validity are factor loading, composite reliability (CR), and average derived variance (AVE). The literature indicates that the load factor is above 0.700, but the 0.4, 0.5, and 0.6 values are appropriate under some conditions based on Ramayah et al., (2018)[43].

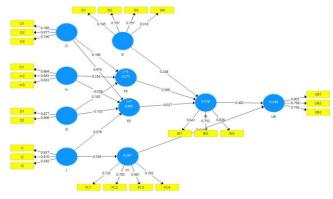


Fig. 4. Measurement output model using SmartPLS

TABLE II. CONVERGENT VALIDITY MEASUREMENT

Construct Variables	Items	Factor loading	Composite Reliability (CR)	Average Variance Extracted (AVE)
Optimism	01	0.749	0.849	0.654
	O2	0.871		
	O3	0.801		
Innovativeness	Inl	0.755	0.774	0.539
	In2	0.848		
	In3	0.574		
Discomfort	D1	0.885	0.880	0.786
	D2	0.889		
	D3	0.882		
Insecurity	I1	0.865	0.774	0.543
2	I2	0.786		
	I3	0.513		
Social Influence	SI1	0.745	0.749	0.390
	SI2	0.702		
	SI3	0.741		
	SI4	0.327		
Performance	PE1	0.559	0.736	0.368
Expectancy	PE2	0.490		
1 2	PE3	0.448		
	PE4	0.735	1	
Effort Expectancy	EE1	0.554	0.823	0.487
	EE2	0.582		,
	EE3	0.704	1	
	EE4	0.788		
Facilitating	FC1	0.690	0.812	0.475
Condition	FC2	0.671		
	FC3	0.403	1	
	FC4	0.795	1	
Behavioural	BI1	0.625	0.787	0.556
Intention	BI2	0.748		
	BI3	0.847	1	
Use Behavior	UB1	0.804	0.820	0.604

The findings for the validity assessment of discrimination based on the Fornell and Larker Guidelines (1981)[44] are presented in Table III[45]. Discriminatory validity could be concluded if the AVE square root exceeds the extent of its correlation. The need is fulfilled as the AVE square root's dark, and italicized figures are above the correlation values.

TABLE III. DISCRIMINANT VALIDITY TESTING I

	BI	D	EE	FC	In
BI	0.746				
D	0.348	0.887			
EE	0.354	0.459	0.698		

FC	0.427	0.903	0.571	0.689	
In	0.386	0.492	0.550	0.816	0.734

 TABLE IV.
 DISCRIMINANT VALIDITY TESTING II

							1	1	-	
	BI	D	EE	FC	In	Ι	0	PE	SI	UB
Ι	0.888	0.502	0.483	0.556	0.440	0.737				
0	0.318	0.474	0.958	0.614	0.613	0.473	0.808			
PE	0.743	0.428	0.432	0.468	0.373	0.577	0.358	0.606		
Sl	0.540	0.366	0.462	0.285	0.089	0.434	0.266	0.724	0.625	
UB	0.492	0.355	0.493	0.280	0.099	0.366	0.287	0.716	0.938	0.777

C. Structural Model & Hypothesis Testing

The VIF score is determined to determine whether the internal model is free from the problem of multi-colinearity. Diamantopoulos & Siguaw (2006) reported that 3.3 or above VIF shows a possible colinearity problem [45]. The results showed that none of the VIF values exceeded 3.0 or 5.0 indicate that the multi-linearity problem is not included in the data. Table V displays the effects of the test hypotheses. All the paths between separate and dependent variables were critical, ranging from T-values between 0.160 and 4.312 (p<0.001). R2 benefits for the relationship between indigenous and dependent variables have reached the suggested value of 0.10 by Falk & Miller (1992)[45]. Cohen (1988) recorded a known range of 0.004 to 0.721 for high, medium, and low f2. In this analysis, f2 for all pathways is either low or moderate. The structural model's predictive validity should also be evaluated with Stone and Geisser's Q2, as shown in the literature. The results show that the Q2 scores for all dependent variables are far above zero, which indicates the model's predictive validity. Figure 5 shows the SmartPLS structural model performance

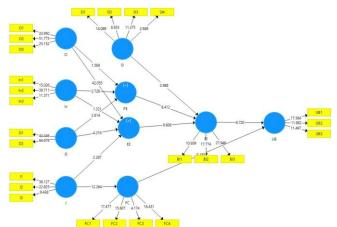


Fig. 5. The output of the Structural Model using SmartPLS

TABLE V. PATH COEFFICIENT & HYPOTHESIS TEST RESULTS

Hypotheses	R2	Std Errors	T value	P- value	F ²	Decision
O→PE	0.456	0.060	0.999	0.000	0.461	Rejected
O→EE	0.008	0.025	55.492	0.742	0.009	Accepted
In→PE	0.294	0.071	1.496	0.000	0.292	Accepted
In→EE	0.042	0.062	2.738	0.494	0.058	Accepted
D→PE	0.075	0.027	4.162	0.006	0.074	Accepted

D→EE	0.152	0.101	0.329	0.135	0.145	Rejected
I→EE	0.051	0.027	1.849	0.065	0.052	Accepted
I→FC	0.556	0.039	14.098	0.000	0.562	Accepted
SI→BI	0.976	0.018	0.083	0.000	0.973	Rejected
РЕ→ВІ	0.125	0.125	6.346	0.318	0.119	Accepted
EE→BI	0.732	0.115	0.684	0.000	0.747	Rejected
FC→UB	0.009	0.115	1.024	0.934	0.023	Rejected
BI→UB	0.456	0.060	7.574	0.000	0.461	Accepted

The results of data analysis that have been done show that of the thirteen hypotheses based on the TRUTAUT model, eight predictions were accepted, and five hypotheses were rejected, which can be seen in table 4 above. From the eight premises in this research framework, it is found that three construct variables influence positively and significantly on the Effort Expectancy (EE) variable, namely Optimism (O), Innovativeness (In), and Insecurity (I). Two construct variables affect positively on the Performance Expectancy (PE) variable, namely the Innovativeness (In) and Discomfort (D) variables. In this study, it was also found that the Insecurity (I) variable had a positive effect on the Facilitating Condition (FC) variable, Performance Expectancy (PE) had a positive impact on the Behavioral Intention (BI) variable and the Behavioral Intention (BI) variable positively influenced the Use variable Behavior (UB).

There are five hypotheses rejected in this study, namely the Optimism (O) variable does not have a significant effect on the Performance Expectancy (PE) variable, Discomfort (D) does not have a significant impact on the Effort Expectancy (EE) variable, the Social Influence (SI) variable and Effort Expectancy (EE) did not have a significant effect on the Behavioral Intention (BI) variable, and finally the Facilitating Condition (FC) variable did not have a significant impact on the Use Behavior (UB) variable. This phenomenon shows that only a few variables in the TRUTAUT model have a good influence on evaluating the readiness and acceptance of cellular-based smart regency services' performance.

V. CONCLUSION & IMPLICATION

This study contributes to two aspects: theory and management. The model was theoretically developed to research variables that influence the usage of mobile smart city services. Researchers interested in this research subject in other contexts may further test this model. This survey provides management and realistic messages and suggestions that indicate that policymakers and politicians pay more attention to important issues that impact their purpose of using smart city mobile services.

While the study has achieved its aims, there are still some drawbacks to this research. Furthermore, samples with various attributes provided to respondents are still scarce. Secondly, only ten build variables are present in the output valuation model. Future work can extend the structure by adding to these variables more dimensions. Weaknesses in the three studies contributed to the intersection collection period. At some stage, data collection may not be so reliable as longitudinal data collection to explain the situation more accurately and luxuriously.

ACKNOWLEDGEMENT

Recognition Our thanks go to the Republic of Indonesia's Ministry of Science, Technology, and Higher Education for supporting this work through funding. This study was performed in conjunction with the University Collaborative Research Scheme with Contract No. 039 / SP2H / LT-MONO / LL7 / 2020.

REFERENCES

- H. S. Firmansyah, S. H. Supangkat, A. A. Arman, and R. A. [1] Nugraha, "Searching Smart City in Indonesia Through Maturity Model Analyis," in 42104 - 2017 The International Conference on ICT for Smart Society (ICISS), 2017, vol. 5.
- H. S. Firmansyah, S. H. Supangkat, A. A. Arman, and P. J. [2] Giabbanelli, "Identifying the Components and Interrelationships of Smart Cities in Indonesia: Supporting Policymaking via Fuzzy Cognitive Systems," IEEE Access, vol. 7, pp. 46136-46151, 2019.
- [3] S. H. Supangkat, A. A. Arman, R. A. Nugraha, and ..., "The implementation of Garuda Smart City framework for Smart City readiness mapping in Indonesia," Journal of Asia-Pasific core.ac.uk, 2018.
- [4] K. C. K. C. Tay, S. H. Supangkat, G. Cornelius, and A. A. Arman, "The SMART Initiative and the Garuda Smart City Framework for the Development of Smart Cities," Proceeding -2018 Int. Conf. ICT Smart Soc. Innov. Towar. Smart Soc. Soc. 5.0, ICISS 2018, no. April, pp. 1-10, 2018.
- L. G. Anthopoulos, M. Janssen, and V. Weerakkody, "Comparing [5] Smart Cities with different modeling approaches," vol. 1997, pp. 525-528, 2016.
- [6] E. Setijadi, A. K. Darmawan, R. Mardiyanto, I. Santosa, Hoiriyah, and T. Kristanto, "A Model for Evaluation Smart City Readiness using Structural Equation Modelling: a Citizen's Perspective," in 2019 Fourth International Conference on Informatics and Computing (ICIC), 2020, pp. 1-7.
- [7] A. K. Darmawan, D. Siahaan, T. D. Susanto, Hoiriyah, and B. Umam, "Identifying Success Factors in Smart City Readiness using a Structure Equation Modelling Approach," Proc. - 2019 Int. Conf. Comput. Sci. Inf. Technol. Electr. Eng. ICOMITEE 2019, vol. 1, pp. 148-153, 2019.
- [8] K. Adiyarta, D. Napitupulu, M. Syafrullah, D. Mahdiana, and R. Rusdah, "Analysis of smart city indicators based on prisma: systematic review," IOP Conf. Ser. Mater. Sci. Eng., vol. 725, no. 1,2020.
- N. Bonar, H. Manurung, and M. Amin, "Understanding Analysis [9] of E-Government Implementation towards Asahan Smart City," Int. J. Multicult. Multireligious Underst., no. 2017, pp. 661-670, 2020.
- [10] E. Sorongan and Q. Hidayati, "Integration of eucs variables into delone and mclean models for e- government evaluation: Conceptual models," vol. 6, no. 1, pp. 33-43, 2020.
- [11] K. A. Achmad, L. E. Nugroho, and ..., "Smart City Readiness based on Smart City Council's Readiness Framework.," International Journal of pdfs.semanticscholar.org, 2018.
- [12] G. Meiwanda, "Challenges of Smart City: Local Government in Pekanbaru City and Community," in Annual Conference of Indonesian Association for Public Administration (IAPA 2019), 2019, vol. 122, no. Iapa, pp. 40-53.
- L. I. N. Xixi, Q. Hua, and Z. Hong, "The 5I model of Smart City : [13] a case of Shanghai, china," 2015.
- H. Gunawan, "Identifying Factors Affecting Smart City Adoption [14] Using The Unified Theory of Acceptance and Use of Technology (UTAUT) Method," 2018 Int. Conf. Orange Technol., pp. 1-4, 2019.
- [15] D. W. I. D. Jacob, "Extending the UTAUT Model to Understand the Citizens' Acceptance and Use of Electronic Government in Developing Country: A Structural Equation Modeling Approach," in International Conference on Industrial Enterprise and System Engineering (IcoIESE 2018), 2019, vol. 2, no. IcoIESE 2018, pp. 92-96.
- D. K. Rinjany, "Does Technology Readiness and Acceptance [16] Induce more Adoption of E-Government? Applying the UTAUT and TRI on an Indonesian Complaint-Based Application," vol. 4, no. 1, pp. 68-86, 2018.
- [17] S. Meiningsih et al., "ICT White Paper Indonesia," in Jakarta:

Research and Development of Human Resources of the Ministry of Communication and Information, 2013.

- L. Anthopoulos and M. Janssen, "Comparing Smart Cities with Different Modeling Approaches," in *International World Wide* [18] Web Conference Committee (IW3C2), 2015, vol. 1997.
- [19] S. Meiningsih et al, "ICT White Paper Indonesia," in Jakarta: Research and Development of Human Resources of the Ministry of Communication and Information. 2013.
- [20] K. A. Achmad, L. E. Nugroho, A. Djunaedi, and Widyawan, "Smart City for Development: Towards a Conceptual Framework," Proc. - 2018 4th Int. Conf. Sci. Technol. ICST for Development: 2018, vol. 1, pp. 1-6, 2018.
- M. E. B. Conoras and N. K. Hikmawati, "Smart City Peluang [21] Dan Tantangan Untuk Papua Bangkit, Mandiri dan Sejahtera, Konf. Nas. Sist. Inf., pp. 8-9, 2018.
- [22] H. A. Wibowo, "Model of Academic Role in Supporting Smart City Implementation in Serang City," J. Kebijak. Pembang. Drh., vol. 2, no. 1, pp. 29-42, 2018.
- [23] S. N. RI and K. B. P. P. B. P. dan K. Rakyat, "PERATURAN PEMERINTAH REPUBLIK INDONESIA NOMOR 38 TAHUN 2007 TENTANG PEMBAGIAN URUSAN PEMERINTAHAN ANTARA PEMERINTAH, PEMERINTAHAN DAERAH PEMERINTAHAN PROVINSL DAN DAERAH KABUPATEN/KOTA," vol. 52, no. 15, 2007.
- K. D. Negeri, "PERATURAN MENTERI DALAM NEGERI [24] NOMOR 37 TAHUN 2007 TENTANG PEDOMAN PENGELOLAAN KEUANGAN DESA MENTERI DALAM NEGERI," vol. 37, no. 15, 2007.
- [25] A. Jamal and F. Kamuzora, "Research methods for business and social studies. Mzumbe Book Project. Mzumbe.," vol. 10, no. 2, pp. 201-220, 2008.
- [26] D. Napitupulu, P. D. Ananto Pamungkas, B. G. Sudarsono, S. P. Lestari, and A. U. Bani, "Proposed TRUTAUT model of technology ddoption for LAPOR!," IOP Conf. Ser. Mater. Sci. Eng., vol. 725, no. 1, 2020.
- [27] J. I. Sánchez Vergara, Sharing cities. A Case for Truly Smart and Sustainable Cities, vol. 7, no. 2. 2018.
- "Smart Cities A Roadmap for [28] Professor Sam Musa, Development," 2016.
- [29] T. J. Hernández Gracia and A. Corichi García, Sustainable Smart Cities. Creating Spaces for Technological, Social and Business Development, vol. 6, no. 12. 2018.
- P. Neirotti, A. De Marco, A. C. Cagliano, G. Mangano, and F. [30] Scorrano, "Current trends in smart city initiatives: Some stylised facts," Cities, vol. 38, pp. 25-36, 2014.
- S. H. Supangkat, "Smart City Development in Indonesia and [31] Asian-African Nations," IEICE, no. 78, 2015.
- S. H. Supangkat, A. A. Arman, R. A. Nugraha, and Y. A. [32] Fatimah, "The Implementation of Garuda Smart City Framework for Smart City Readiness Mapping in Indonesia," J. Asia-Pacific Stud., vol. 32, no. 4, pp. 169-176, 2018.
- G. R. Ceballos and V. M. Larios, "A model to promote citizen driven government in a smart city: Use case at GDL smart city," [33] IEEE 2nd Int. Smart Cities Conf. Improv. Citizens Qual. Life, ISC2 2016 - Proc., pp. 1-6, 2016.
- Saluky, "Development of Enterprise Architecture Model for [34] Smart City," Inf. Technol. Eng. Journals, vol. 02, no. 02, 2017. P. UGM, "Road Map Kota Yogyakarta Menuju Smart City,"
- [35] 2016
- [36] D. Effendi, F. Syukri, A. F. Subiyanto, and R. N. Utdityasan, "Smart city Nusantara development through the application of Penta Helix model (A practical study to develop smart city based on local wisdom)," 2016 Int. Conf. ICT Smart Soc. ICISS 2016, no. July, pp. 80-85, 2016.
- [37] V. Venkatesh, M. G. Morris, G. B. Davis, and F. D. Davis, "USER ACCEPTANCE OF INFORMATION TECHNOLOGY: TOWARD A UNIFIED VIEW," MIS Q., vol. 27, no. 3, pp. 425-478, 2003.
- V. Venkatesh, J. Y. L. Thong, and X. Xu, "Unified theory of [38] acceptance and use of technology: A synthesis and the road ahead," J. Assoc. Inf. Syst., vol. 17, no. 5, pp. 328-376, 2016.
- [39] P. A., "Technology Readiness Index (TRI): A Multipleitem Scale To Measure Readiness To Embrace New Technologies," J. Serv. Res., vol. 2:307, no. May, 2000.
- A. Parasuraman and C. L. Colby, "An Updated and Streamlined [40] Technology Readiness Index: TRI 2.0," J. Serv. Res., vol. 18, no. 1, pp. 59-74, 2015.

- [41] V. Venkatesh, J. Y. L. Thong, and X. Xu, "CONSUMER ACCEPTANCE AND USE OF INFORMATION TECHNOLOGY: EXTENDING THE UNIFIED THEORY OF ACCEPTANCE AND USE OF TECHNOLOGY," *MIS Q.*, vol. 36, no. 1, pp. 157–178, 2012.
- [42] D. W. O. Philip M Podsakoff, "Self-Reports in Organizational Research: Problems and Prospects," *Sourthen Manag. Assoc.*, 1986.
- [43] M. . Ramayah, T., Cheah, J., Chuah, F., Ting, H., and Memon, Partial Least Squares Structural Equation Modelling (PLS-SEM) Using SmartPLS3.0: An Updated and Practical Guide to Statistical Analysis, 2nd Ed. Kuala Lumpur: Pearson, 2018.
- [44] C. Fornell and D. F. Larcker, "Evaluating Structural Equation Models with Unobservable Variables and Measurement," J. Mark. Res., vol. XVIII, no. February, pp. 39–50, 1981.
- [45] S. M. Jafari, N. A. Ali, M. Sambasivan, and M. F. Said, "A respecification and extension of DeLone and McLean model of IS success in the citizen-centric e-governance," *Proc. 2011 IEEE Int. Conf. Inf. Reuse Integr. IRI 2011*, no. 2003, pp. 342–346, 2011.