Structure of A = 10-13 Nuclei with Two- Plus Three-Nucleon Interactions from Chiral Effective Field Theory

P. Navrátil,¹ V. G. Gueorguiev,^{1,*} J. P. Vary,^{1,2} W. E. Ormand,¹ and A. Nogga³

¹Lawrence Livermore National Laboratory, L-414, P.O. Box 808, Livermore, California 94551, USA

²Department of Physics and Astronomy, Iowa State University, Ames, Iowa 50011, USA

³Forschungszentrum Jülich, Institut für Kernphysik (Theorie), D-52425 Jülich, Germany

(Received 16 January 2007; published 25 July 2007)

Properties of finite nuclei are evaluated with two-nucleon (*NN*) and three-nucleon (*NNN*) interactions derived within chiral effective field theory. The nuclear Hamiltonian is fixed by properties of the A = 2 system, except for two low-energy constants (LECs) that parametrize the short range *NNN* interaction, which we constrain with the A = 3 binding energies. We investigate the sensitivity of ⁴He, ⁶Li, ^{10,11}B, and ^{12,13}C properties to the variation of the constrained LECs. We identify observables that are sensitive to this variation and find preferred values that give the best overall description. We demonstrate that the *NNN* interaction terms significantly improve the binding energies and spectra of mid-*p*-shell nuclei not just with the preferred choice of the LECs but even within a wide range of the constrained LECs. We find that a very high quality description of these nuclei requires further improvements to the chiral Hamiltonian.

DOI: 10.1103/PhysRevLett.99.042501

PACS numbers: 21.60.Cs, 21.30.Fe, 27.20.+n

The nuclear strong interaction has proven to be complicated and replete with ambiguities. However, chiral perturbation theory (ChPT) [1] provides a promising bridge to the underlying theory, QCD, that could remove ambiguities. Beginning with the pionic or the nucleon-pion system [2], one works consistently with systems of increasing nucleon number [3-5]. One makes use of spontaneous breaking of chiral symmetry to systematically expand the strong interaction in terms of a generic small momentum and takes the explicit breaking of chiral symmetry into account by expanding in the pion mass. Thereby, the NN interaction, the NNN interaction, and also πN scattering are related to each other. At the same time, the pion mass dependence of the interaction is known, which will enable a connection to lattice QCD calculations in the future [6]. Nuclear interactions are nonperturbative, because diagrams with purely nucleonic intermediate states are enhanced [1]. Therefore, the ChPT expansion is performed for the potential. Solving the Schrödinger equation for this potential then automatically sums diagrams with purely nucleonic intermediate states to all orders. Up to the fourth- or next-to-next-to-leading order (N³LO) of the ChPT, all the low-energy constants (LECs) can be determined by the A = 2 data with the exception of two LECs that must be fitted to properties of A > 2 systems. The resulting Hamiltonian predicts all other nuclear properties, including those of heavier nuclei. We demonstrate that this reductive program works to predict the properties on mid-p-shell nuclei with increasing accuracy when the NNN interaction is included.

We adopt the potentials of ChPT at the orders presently available; the *NN* at N³LO of Ref. [7] and the *NNN* interaction at N²LO [8]. Since the *NN* interaction is non-local, the *ab initio* no-core shell model (NCSM) [9–11] is the only approach currently available to solve the resulting

many-body Schrödinger equation for mid-*p*-shell nuclei. In this Letter, we use the NCSM to evaluate binding energies, spectra, and other observables for ⁶Li, ^{10,11}B, and ^{12,13}C. We also present our results for the *s*-shell nuclei ³H, ³He, and ⁴He. We use the A = 3 binding energies to constrain the two unknown LECs of the *NNN* contact terms, c_D and c_E [12]. c_D (c_E) is the strength of the *NN*- π -*N* (*NNN*) contact term; see diagrams in Fig. 1. Their determination from three-nucleon scattering data is difficult due to a correlation of the ³H binding energy and, e.g., the *nd* doublet scattering length [8] and, in general,

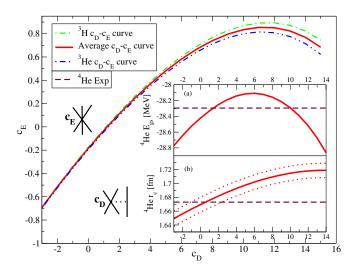


FIG. 1 (color online). Relations between c_D and c_E for which the binding energy of ³H (8.482 MeV) and ³He (7.718 MeV) are reproduced. (a) ⁴He ground-state energy along the averaged curve. (b) ⁴He charge radius r_c along the averaged curve. Dotted lines represent the r_c uncertainty due to the uncertainties in the proton charge radius.

due to the lack of an in-depth three-nucleon scattering phase shift analysis. We therefore investigate sensitivity of the A > 3 nuclei properties to the variation of the constrained LECs. Our approach differs in two aspects from the first NCSM application of the chiral NN + NNN interactions in Ref. [12] which presents a detailed investigation of ⁷Li. First, we introduce a regulator depending on the momentum transfer in the *NNN* terms which results in a local chiral *NNN* interaction. Second, we do not use exclusively the ⁴He binding energy as the second constraint on the c_D and c_E LECs.

The NCSM casts the diagonalization of the infinite dimensional many-body Hamiltonian matrix as a finite matrix problem in a harmonic oscillator (HO) basis with an equivalent "effective Hamiltonian" derived from the original Hamiltonian. The finite matrix problem is defined by N_{max} , the maximum number of oscillator quanta shared by all nucleons above the lowest configuration. We solve for the effective Hamiltonian by approximating it as a 3-

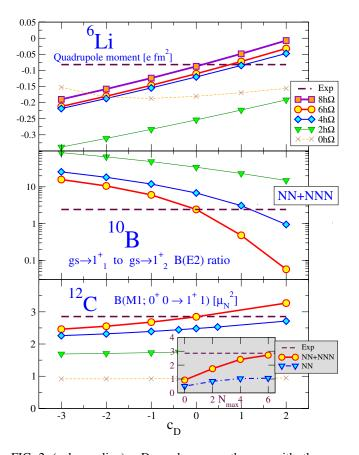


FIG. 2 (color online). Dependence on the c_D with the c_E constrained by the A = 3 binding energy fit for different basis sizes for: ⁶Li quadrupole moment, ¹⁰B $B(E2; 3_1^+ 0 \rightarrow 1_1^+ 0)/B(E2; 3_1^+ 0 \rightarrow 1_2^+ 0)$ ratio, and the ¹²C $B(M1; 0^+ 0 \rightarrow 1^+ 1)$. The HO frequency of $\hbar\Omega = 13$, 14, 15 MeV was employed for ⁶Li, ¹⁰B, ¹²C, respectively. In the inset of the ¹²C figure, the convergence of the $B(M1; 0^+ 0 \rightarrow 1^+ 1)$ is presented for calculations with (using $c_D = -1$) and without the NNN interaction.

body interaction [10,11] based on our chosen chiral NN + NNN interaction. With this "cluster approximation," convergence is guaranteed with increasing N_{max} .

It is important to note that our NCSM results through A = 4 are fully converged in that they are independent of the N_{max} cutoff and the $\hbar\Omega$ HO energy. For heavier systems, we characterize the approach to convergence by the dependence of the results on N_{max} and $\hbar\Omega$.

Figure 1 shows the trajectories of the two LECs $c_D - c_E$ that are determined from fitting the binding energies of the A = 3 systems. Separate curves are shown for ³H and ³He fits, as well as their average. There are two points where the binding of ⁴He is reproduced exactly. We observe, however, that in the investigated range of $c_D - c_E$, the calculated ⁴He binding energy is within a few hundred keV of experiment. Consequently, the determination of the LECs in this way is likely not very stringent. We therefore investigate the sensitivity of the *p*-shell nuclear properties to the choice of the $c_D - c_E$ LECs. First, we maintain the A = 3 binding energy constraint. Second, we limit ourselves to the *c*_D values in the vicinity of the point $c_D \sim 1$ since the values close to the point $c_D \sim 10$ overestimate the ⁴He radius.

While most of the *p*-shell nuclear properties, e.g., excitation spectra, are not very sensitive to variations of c_D in the range from -3 to +2 that we explored, we identified several observables that do demonstrate strong dependence on c_D . In Fig. 2 we display the ⁶Li quadrupole moment that changes sign depending on the choice of c_D , the ratio of the B(E2) transitions from the ¹⁰B ground state to the first and the second 1⁺⁰ state, and the ¹²C B(M1) transition from the ground state to the 1⁺¹ state. The B(M1) transition inset illustrates the importance of the *NNN* interaction in reproducing the experimental value [13]. The ¹⁰B B(E2)ratio, in particular, changes by several orders of magnitude

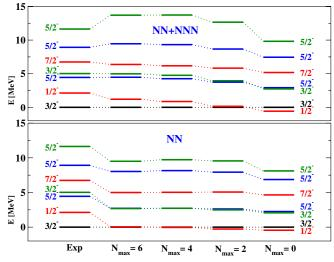


FIG. 3 (color online). ¹¹B excitation spectra as function of the basis space size N_{max} at $\hbar\Omega = 15$ MeV and comparison with experiment. The isospin of the states depicted is T = 1/2.




FIG. 4 (color online). States dominated by *p*-shell configurations for ¹⁰B, ¹¹B, ¹²C, and ¹³C calculated at $N_{\text{max}} = 6$ using $\hbar\Omega = 15$ MeV (14 MeV for ¹⁰B). Most of the eigenstates are isospin T = 0 or 1/2, the isospin label is explicitly shown only for states with T = 1 or 3/2. The excitation energy scales are in MeV.

depending on the c_D variation. This is due to the fact that the structure of the two 1⁺0 states is exchanged depending on c_D . From Figs. 1 and 2, we can see that for $c_D < -2$ the ⁴He radius and the ⁶Li quadrupole moment underestimate experiment while for $c_D > 0$ the lowest two 1⁺ states of ¹⁰B are reversed and the ¹²C $B(M1; 0^+0 \rightarrow 1^+1)$ is overestimated. We therefore select $c_D = -1$ for our further investigation.

We present in Fig. 3 the excitation spectra of ¹¹B as a function of N_{max} for both the chiral NN + NNN, (top panel) as well as with the chiral NN interaction alone (bottom panel). In both cases, the convergence with increasing N_{max} is quite good especially for the lowest-lying states. Similar convergence rates are obtained for our other *p*-shell nuclei.

We display in Fig. 4 the natural parity excitation spectra of four nuclei in the middle of the p shell with both the NN and the NN + NNN effective interactions from ChPT. The results shown are obtained in the largest basis spaces achieved to date for these nuclei with the NNN interactions, $N_{\text{max}} = 6 (6\hbar\Omega)$. Overall, the NNN interaction contributes significantly to improve theory in comparison with experiment. This is especially well demonstrated in the odd mass nuclei for the lowest few excited states. The celebrated case of the ground-state spin of ¹⁰B and its sensitivity to the presence of the NNN interaction is clearly evident. There is an initial indication in these spectra that the chiral NNN interaction is "overcorrecting" the inadequacies of the NN interaction since, e.g., the 1^+0 and 4^+0 states in ¹²C are not only interchanged but they are also spread apart more than the experimentally observed separation.

Table I contains selected experimental and theoretical results, including Gamow-Teller (GT) transitions, for ⁶Li and A = 10-13. A total of 68 experimental data are summarized in this Table including the excitation energies of 28 states encapsulated in the rms energy deviations. Note that the only case of an increase in the rms energy deviation with inclusion of *NNN* interaction is ¹³C and it arises due to the upward shift of the $\frac{7}{2}^-$ state seen in Fig. 4, an

TABLE I. Selected properties of ⁶Li, ^{10,11}B, and ^{12,13}C from experiment and theory. *E*2 transitions are in e^2 fm⁴ and *M*1 transitions are in μ_N^2 . The rms deviations of excited state energies are quoted for the states shown in Fig. 4 whose spinparity assignments are well established and that are known to be dominated by *p*-shell configurations. The total energy rms is for the 28 excited states from Fig. 4. Results were obtained in the basis spaces with $N_{\text{max}} = 6$ (8 for ⁶Li) and HO frequency $\hbar\Omega =$ 15 MeV (13 MeV for ⁶Li, 14 MeV for ¹⁰B). In the *NN* + *NNN* column, we show sensitivity of selected observables to the change of c_D by ±1 at fixed N_{max} and $\hbar\Omega$. The experimental values are from Refs. [14–21].

Nucleus/property	Expt.	NN + NNN	NN
⁶ Li: $ E(1_1^+0) $ [MeV]	31.995	32.63	28.98
$Q(1_1^+0) [e \text{ fm}^2]$	-0.082(2)	-0.12(4)	-0.052
$\mu(1_1^+0) \ [\mu_N]$	+0.822	+0.836	+0.845
$E_x(3_1^+0)$ [MeV]	2.186	2.47(8)	2.874
$B(E2; 3_1^+0 \to 1_1^+0)$	10.69(84)	3.685	4.512
$B(E2; 2_1^+ 0 \to 1_1^+ 0)$	4.40(2.27)	3.847	4.624
$B(M1; 0_1^+ 1 \rightarrow 1_1^+ 0)$	15.43(32)	15.04(4)	15.089
$B(M1; 2_1^+ 1 \to 1_1^+ 0)$	0.149(27)	0.08(2)	0.031
¹⁰ B: $ E(3_1^+0) $ [MeV]	64.751	64.78	56.11
r_p [fm]	2.30(12)	2.197	2.256
$\hat{Q}(3_1^+0) \ [e \ {\rm fm}^2]$	+8.472(56)	+6.327	+6.803
$\mu(3^+_10) \ [\mu_N]$	+1.801	+1.837	+1.853
rms (Exp-Th) [MeV]	-	0.823	1.482
$B(E2; 1_1^+ 0 \to 3_1^+ 0)$	4.13(6)	3.05(62)	4.380
$B(E2; 1_2^+ 0 \rightarrow 3_1^+ 0)$	1.71(0.26)	0.50(50)	0.082
$B(\mathrm{GT}; 3_1^+ 0 \to 2_1^+ 1)$	0.083(3)	0.07(1)	0.102
$B(\mathrm{GT}; 3_1^+ 0 \to 2_2^+ 1)$	0.95(13)	1.22(2)	1.487
¹¹ B: $ E(\frac{3}{2_1} - \frac{1}{2}) $ [MeV]	76.205	77.52	67.29
$r_p(\frac{3}{2_1} - \frac{1}{2})$ [fm]	2.24(12)	2.127	2.196
$Q(\frac{3}{2_1} - \frac{1}{2}) \ [e \ \text{fm}^2]$	+4.065(26)	+3.065	+2.989
$\mu(\frac{3}{2_1} - \frac{1}{2}) \ [\mu_N]$	+2.689	+2.06(1)	+2.597
rms (Exp-Th) [MeV]	-	1.067	1.765
$B(E2; \frac{3}{2_1}^- \frac{1}{2} \to \frac{1}{2_1}^- \frac{1}{2})$	2.6(4)	1.476	0.750
$B(GT; \frac{3}{2_1} \xrightarrow{1}{2} \xrightarrow{1}{2} \xrightarrow{3}{2_1} \xrightarrow{1}{2})$	0.345(8)	0.24(1)	0.663
$B(\mathrm{GT}; \frac{3}{2_1}, \frac{1}{2}, \frac{1}{2}, \frac{1}{2_1}, \frac{1}{2})$	0.440(22)	0.46(2)	0.841
$B(\mathrm{GT}; \frac{3}{2_1}^- \xrightarrow{1}{2} \longrightarrow \frac{5}{2_1}^- \xrightarrow{1}{2})$	0.526(27)	0.53(3)	0.394
$B(\mathrm{GT}; \frac{3}{2_1}, \frac{1}{2} \to \frac{3}{2_2}, \frac{1}{2})$	0.525(27)	0.76(2)	0.574
¹² C: $ E(0_1^+0) $ [MeV]	92.162	95.57	84.76
r_p [fm]	2.35(2)	2.172	2.229
$\hat{Q}(2_1^+0) \ [e \ {\rm fm}^2]$	+6(3)	+4.318	+4.931
rms (Exp-Th) [MeV]	-	1.058	1.318
$B(E2; 2^+0 \rightarrow 0^+0)$	7.59(42)	4.252	5.483
$B(M1;1^+0 \to 0^+0)$	0.0145(21)	0.006	0.003
$B(M1;1^+1 \to 0^+0)$	0.951(20)	0.91(6)	0.353
$B(E2; 2^+1 \rightarrow 0^+0)$	0.65(13)	0.45(1)	0.301
¹³ C: $ E(\frac{1}{2_1} - \frac{1}{2}) $ [MeV]	97.108	103.23	90.31
$r_p(\frac{1}{2_1} - \frac{1}{2})$ [fm]	2.29(3)	2.135	2.195
$\mu(\frac{1}{2_1}, \frac{1}{2}) [\mu_N]$	+0.702	+0.39(3)	+0.862
rms (Exp-Th) [MeV]	-	2.144	2.089
$B(E2; \frac{3}{2_1}^{-} \frac{1}{2} \to \frac{1}{2_1}^{-} \frac{1}{2})$	6.4(15)	2.659	4.584

TABLE I. (Continued)

Nucleus/property	Expt.	NN + NNN	NN
$B(M1; \frac{3}{2_1} \rightarrow \frac{1}{2} \rightarrow \frac{1}{2_1} \rightarrow \frac{1}{2})$	0.70(7)	0.70(7)	1.148
$B(GT; \frac{1}{2_1} \to \frac{1}{2} \to \frac{1}{2_1} \to \frac{1}{2})$	0.20(2)	0.095(10)	0.328
$B(GT; \frac{1}{2_1} \to \frac{3}{2_1} \to \frac{3}{2_1} \to \frac{1}{2_1})$	1.06(8)	1.50(13)	2.155
$B(GT; \frac{1}{2_1} \to \frac{3}{2_1} \to \frac{3}{2_1} \to \frac{3}{2_1})$	0.19(2)	0.400(5)	0.151
Total energy rms [MeV]	-	1.314	1.671

indication of an overly strong correction arising from the chiral *NNN* interaction. However, the experimental $\frac{7}{2}$ may have significant intruder components and is not well matched with our state. In addition, convergence for some higher lying states is affected by incomplete treatment of clustering in the NCSM.

These results required substantial computer resources. A typical $N_{\text{max}} = 6$ spectrum shown in Fig. 4 and a set of additional experimental observables, takes 4 h on 3500 processors of LLNL's Thunder machine. We present only an illustrative subset of our results here.

We demonstrated here that the chiral *NNN* interaction makes substantial contributions to improving the spectra and other observables. However, there is room for further improvement in comparison with experiment. We stress that we used a strength of the 2π -exchange piece of the *NNN* interaction, which is consistent with the *NN* interaction that we employed (i.e., from Ref. [7] with, in GeV⁻¹, $c_1 = -0.81$, $c_3 = -3.2$, $c_4 = 5.4$). Since this strength is somewhat uncertain (see, e.g., Ref. [12]), it will be important to study the sensitivity of our results with respect to this strength. Further on, it will be interesting to incorporate subleading *NNN* interactions and also four-nucleon interactions, which are also order N³LO [22]. Finally, we plan to extend the basis spaces to $N_{max} = 8$ ($8\hbar\Omega$) for A > 6 to further improve convergence.

Our overall conclusion is that these results provide major impetus for the full program of deriving the internucleon interaction in the consistent approach provided by chiral effective field theory.

This work was partly performed under the auspices of the U.S. Department of Energy by the University of California, Lawrence Livermore National Laboratory under Contract No. W-7405-Eng-48. Support from the LDRD Contract No. 04-ERD-058 and from U.S. DOE/ SC/NP (Work Proposal No. SCW0498) and from the U.S. Department of Energy Grant No. DE-FG02-87ER40371 is acknowledged. Numerical calculations have been performed at the LLNL LC and at the NERSC facilities, Berkeley, and at the NIC, Jülich.

*On leave of absence from Institute of Nuclear Research and Nuclear Energy, Bulgarian Academy of Sciences, Sofia 1784, Bulgaria.

- S. Weinberg, Physica (Amsterdam) **96A**, 327 (1979);
 Phys. Lett. B **251**, 288 (1990); Nucl. Phys. **B363**, 3 (1991); J. Gasser *et al.*, Ann. Phys. (N.Y.) **158**, 142 (1984).
- [2] V. Bernard et al., Int. J. Mod. Phys. E 4, 193 (1995).
- [3] C. Ordóñez et al., Phys. Rev. Lett. 72, 1982 (1994).
- [4] U. van Kolck, Prog. Part. Nucl. Phys. 43, 337 (1999).
- [5] P.F. Bedaque and U. van Kolck, Annu. Rev. Nucl. Part. Sci. 52, 339 (2002); E. Epelbaum, Prog. Part. Nucl. Phys. 57, 654 (2006).
- [6] S. R. Beane et al., Phys. Rev. Lett. 97, 012001 (2006).
- [7] D.R. Entem *et al.*, Phys. Rev. C **68**, 041001(R) (2003).
- [8] U. van Kolck, Phys. Rev. C 49, 2932 (1994); E. Epelbaum et al., Phys. Rev. C 66, 064001 (2002).
- [9] P. Navrátil, J. P. Vary, and B. R. Barrett, Phys. Rev. Lett. 84, 5728 (2000); Phys. Rev. C 62, 054311 (2000).
- [10] P. Navrátil et al., Phys. Rev. Lett. 88, 152502 (2002).
- [11] P. Navrátil et al., Phys. Rev. C 68, 034305 (2003).
- [12] A. Nogga et al., Phys. Rev. C 73, 064002 (2006).
- [13] A.C. Hayes et al., Phys. Rev. Lett. 91, 012502 (2003).
- [14] F. Ajzenberg-Selove, Nucl. Phys. A490, 1 (1988).
- [15] F. Ajzenberg-Selove, Nucl. Phys. A506, 1 (1990).
- [16] F. Ajzenberg-Selove, Nucl. Phys. A523, 1 (1991).
- [17] I. Tanihata et al., Phys. Lett. B 206, 592 (1988).
- [18] A. Ozawa *et al.*, Nucl. Phys. A608, 63 (1996); H. De Vries, C. W. De Jager, and C. De Vries, At. Data Nucl. Data Tables 36, 495 (1987).
- [19] I. Daito et al., Phys. Lett. B 418, 27 (1998).
- [20] Y. Fujita et al., Phys. Rev. C 70, 011306(R) (2004).
- [21] X. Wang et al., Phys. Rev. C 63, 024608 (2001).
- [22] E. Epelbaum, Phys. Lett. B 639, 456 (2006).