https://doi.org/10.1007/s11764-020-00950-3



### Quality of life and mental health in breast cancer survivors compared with non-cancer controls: a study of patient-reported outcomes in the United Kingdom

Helena Carreira 1 • Rachael Williams 2 • Harley Dempsey 2 • Susannah Stanway 3,4 • Liam Smeeth 1 • Krishnan Bhaskaran 1

Received: 29 July 2020 / Accepted: 28 September 2020 © The Author(s) 2020

#### Abstract

Purpose There is limited high-quality evidence on quality of life, anxiety, and depressive symptoms in breast cancer survivors and women with no history of cancer. We aimed to address this by comparing patient-reported outcomes between breast cancer survivors and women with no history of breast cancer.

Methods Breast cancer survivors and women with no prior cancer were selected from the UK Clinical Practice Research Datalink GOLD primary care database, which includes population-based primary care electronic health record data. Breast cancer survivors and controls were frequency matched by age and primary care practice. Outcomes were assessed with validated instruments via postal questionnaire. Linear and logistic regression models were fitted to estimate adjusted associations between breast cancer survivorship and outcomes.

Results A total of 356 breast cancer survivors (8.1 years post diagnosis) and 252 women with no prior cancer participated in the study. Compared with non-cancer controls, breast cancer survivors had poorer QoL in the domains of cognitive problems (adjusted  $\beta$  ( $a\beta$ ) = 1.4, p = 0.01), sexual function ( $a\beta = 1.7$ , p = 0.02) and fatigue ( $a\beta = 1.3$ , p = 0.01), but no difference in negative feelings, positive feelings, pain, or social avoidance. Breast cancer survivors had higher odds of borderline-probable anxiety (score  $\geq 8$ ) (adjusted OR = 1.47, 95%CI:1.15–1.87), but no differences in depression. Advanced stage at diagnosis and chemotherapy treatment were associated with poorer QoL.

**Conclusions** Compared with women with no history of cancer, breast cancer survivors report more problems with cognition, sexual function, fatigue, and anxiety, particularly where their cancer was advanced and/or treated with chemotherapy.

Implications for Cancer Survivors Breast cancer survivors with more advanced disease and/or treated with chemotherapy should be closely monitored and, when possible, offered evidence-based intervention for fatigue, cognitive dysfunction, and sexual problems.

**Keywords** Breast cancer · Anxiety · Depression · Quality of life · United Kingdom

Electronic supplementary material The online version of this article (https://doi.org/10.1007/s11764-020-00950-3) contains supplementary material, which is available to authorized users

Melena Carreira helena.carreira@lshtm.ac.uk

Published online: 21 October 2020

- Department of Non-Communicable Disease Epidemiology, Faculty of Epidemiology and Population Health, London School of Hygiene & Tropical Medicine, Keppel street, London WC1E 7HT, UK
- Clinical Practice Research Datalink (CPRD), Medicines and Healthcare products Regulatory Agency, 10th Floor, 10 South Colonnade, Canary Wharf, London E14 4PU, UK
- Department of Medicine, The Royal Marsden NHS Foundation Trust, Fulham Road, London SW3 6JJ, UK
- Department of Medicine, The Royal Marsden NHS Foundation Trust, Downs Road, Surrey SM2 5PT Sutton, UK

#### Introduction

Millions of women worldwide are living beyond breast cancer, including over 2.7 million in the USA and 500,000 in the United Kingdom (UK) [1, 2]. Numbers are projected to rise further due to increasing trends in both incidence and survival [2], which demands for a better understanding of the longterm consequences of having a history of breast cancer.

Many women undergoing treatment for recently diagnosed breast cancer report clinically relevant symptoms of anxiety and/or depression [3, 4], and impairments for virtually all domains of quality of life (QoL) [5, 6]. Longitudinal studies have shown that mental health symptoms and QoL scores tend to improve over time, with many breast cancer survivors reaching similar levels to those of the general population



around 1 year after the diagnosis [7, 8]. However, specific groups of breast cancer survivors appear to continue to have poorer QoL, anxiety, and depression in the long-term [9]. Factors that have been associated with poorer mental health and quality of life include younger age at diagnosis [10, 11], lower socio-economic status [12], persistent fatigue [13], lymphedema or arm symptoms [14, 15], and having had chemotherapy [16, 17].

The UK National Cancer Research Institute identified several areas related to psychological wellbeing and QoL in the top 20 priorities for patients living with and beyond cancer [18], but research on the QoL of breast cancer survivors in the UK is scarce [19–21]. A large study on the QoL of breast, colorectal, and prostate cancer survivors (5 to 16 years post diagnosis) reported that a proportion of cancer survivors in the UK may have poorer long-term QoL and need of support [21], and highlighted the need to identify these patients' characteristics.

This study aimed to quantify patient-reported outcomes of QoL, anxiety, and depressive symptoms, in breast cancer survivors (> 1 year) compared with women with no prior history of cancer, and investigate socio-demographic and clinical determinants of QoL and mental health among breast cancer survivors.

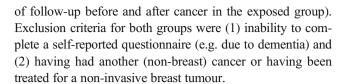
#### **Methods**

#### Study design, sample size, and sampling frame

We designed a matched cross-sectional study including breast cancer survivors and a comparison group of women with no prior cancer. Between October 2018 and August 2019, we invited all primary care practices contributing with data to the Clinical Practice Research Datalink (CPRD) General Practitioners Online Database (GOLD) to participate in the study. CPRD is a UK government research service that collects, processes, and releases anonymised electronic health records from patients attending the UK National Health Service [22]. Patients registered with primary care practices that accepted to participate were potentially eligible for the study (see details below).

#### Patient eligibility criteria

Inclusion criteria for the group of breast cancer survivors were as follows: (1) a diagnosis of invasive breast cancer (all stages) at least 1 year before, (2) aged 18–80 years, and (3) at least 1 year of follow-up in CPRD prior to the diagnosis (to ensure that the cancer was incident). For the comparison group, inclusion criteria were (1) no history of cancer (except non-melanoma skin cancer), (2) age 18–80 years, and (3) at least 2 years of follow-up data in CPRD (since we required 1 year



#### **Patient selection and recruitment**

The CPRD GOLD primary care database was used to identify all breast cancer survivors from the participating practices. Women in the comparison group were randomly selected from the same practice, and frequency-matched on age to the breast cancer survivors in that practice. Initially controls were matched to breast cancer survivors with a ratio of 1:1, but this was revised early during recruitment to 2:1 due to  $\sim 50\%$  lower response among controls. General practitioners reviewed the records of potentially eligible patients, applied inclusion/exclusion criteria (*vide* above), and sent the study materials to the eligible patients' addresses with a pre-paid envelope to return the questionnaires. Patients were recruited between January and October 2019.

#### **Patient-reported outcomes**

QoL was assessed with the Quality of Life in Adult Cancer Survivors (QLACS) scale [23]. This tool includes 47 items referring to the previous 4 weeks, divided in 7 generic domains (i.e. negative feelings, positive feelings, cognitive problems, pain, sexual function/interest, energy/fatigue, and avoidance) and 5 cancer-specific domains (i.e. financial problems, benefits of cancer, distress-family, appearance, distress-recurrence). Women in the comparison group replied to the generic domains only.

Anxiety and depressive symptoms were measured with the Hospital Anxiety and Depression Scale (HADS) [24]. This is a 14-item self-reported screening tool for anxiety and depressive symptoms in the past week [24]. The recommended cutoffs were used to categorise patients as non-case (scores 0–7), borderline (scores 8–10), and probable case (scores 11–21) [24].

#### Socio-demographic and clinical information

All women were asked to complete a questionnaire with information on education, ethnicity, and social support through proxy of living arrangements (alone/not alone). Breast cancer survivors provided information about cancer treatments, stage of the disease at diagnosis, menopausal status, and status of the disease (active/remission). Patient-reported information was linked to the patient's electronic health record and practice-postcode quintile of Index of Multiple Deprivation (IMD).



#### Statistical analysis

#### Descriptive QoL and anxiety and depressive symptoms

We calculated QoL-domain scores for each patient. When there was one missing response for an item within a domain, we imputed the mean of the responses to the other items within that domain; if  $\geq 2$  responses were missing, the domain score was not calculated [25]. The summary score for generic domains of QoL was calculated by the sum of the domain scores, with reverse scoring for positive feelings. For the summary cancer specific domain, we added all domain scores except 'benefits from cancer'. We calculated mean scores for each sub-scale of HADS. When there were three or fewer items missing per sub-scale, we imputed the average of the responses in that subscale [26]. Scores were summarised for each group using means and measures of dispersion.

## Comparison of outcomes between breast cancer survivors and controls

We fitted domain-specific multiple linear regression models, using the domain scores as the dependent variable and the following independent variables: patient group (exposed vs. control), age group (< 60, 60–69,  $\geq$  70 years), higher education degree (yes/no), and quintile of IMD. Interactions between the exposure and socio-demographic variables were tested but not included in the final models as these were not significant.

Outcome-specific logistic regression models were used to estimate the association between breast cancer survivorship and probable anxiety (HADS-A  $\geq$  11) and depression (HADS-D  $\geq$  11). Models were further adjusted for age (< 60, 60–69,  $\geq$  70 years), higher education degree (yes/no), and quintile of IMD. In an a priori defined sensitivity analysis (see study protocol, Supplementary file), we used a lower cut-off (HADS-A  $\geq$  8; HADS-D  $\geq$  8) for caseness, as the standard cut-off  $\geq$  11 was found to have low sensitivity (50%, 95%CI 27% to 73%) to detect cases of depression in this patient population [27].

For all models, robust standard errors were computed to account for patient clustering by primary care practice, and regression coefficients ( $\beta$ ) and 95% confidence intervals (95%CI) were reported.

#### Socio-demographic and clinical determinants of QoL, and anxiety and depressive symptoms in breast cancer survivors

We used linear regression models to assess the impact of socio-demographic, clinical, and treatment factors on the generic and cancer-specific domains of QoL, and HADS-subscales. Socio-demographic variables were age (< 60, 60–69,

and  $\geq$  70 years), practice postcode-linked IMD quintile, higher education degree (yes/no), and living arrangements (alone/not alone). Clinical variables were type of surgery (breast conserving/mastectomy), breast reconstruction (yes/no), stage at diagnosis (localised/lymph node or distant metastases), remission status (yes/no), menopausal status (pre/postmenopausal), time since diagnosis (1–5, 5–10, and > 10 years), and treatment with chemotherapy (yes/no), radiotherapy (yes/no), hormone therapy (yes/no), and immunotherapy (yes/no). For age at diagnosis, education, stage at diagnosis, and exposure to chemotherapy, we fitted models adjusted for sociodemographic factors only (age, education, IMD quintile and country), as well as models adjusted for chemotherapy (yes/no) and stage at diagnosis (early/advanced). The regression coefficients ( $\beta$ ) and respective 95%CIs were reported.

#### Results

A total of 356 breast cancer survivors and 252 women with no history of cancer, from 40 primary care practices in the UK, participated in the study (Fig. 1). Participants tended to live in more affluent areas compared with non-participants (Supplementary Table 1). Mean age was 64.8 years among breast cancer survivors (standard deviation (SD) = 9.0; range 34–81) and 65.5 years in the non-cancer comparison group (SD = 9.4; range 36-81). In both groups, a quarter of the women had a higher education degree (Table 1). Breast cancer survivors were on average 8.1 years post diagnosis (SD = 4.6; range 2-26). About 99% of the breast cancer survivors had surgery (35% mastectomy), 80% radiotherapy, 49% hormone therapy, and 41% chemotherapy. Most women had been diagnosed with localised (54.4%) or locally invasive disease (43.3%). Table 2 shows the mean scores for QoL domains in the two groups.

# QoL, anxiety, and depressive symptoms in breast cancer survivors compared with women with no history of cancer

After adjusting for age, education, and deprivation, breast cancer survivors had poorer QoL compared with controls for cognitive problems (adjusted  $\beta$  ( $a\beta$ ) = 1.4; 95%CI 0.4–2.3, p=0.01), sexual function ( $a\beta$  = 1.7; 95%CI 0.4–3.1, p=0.02), and fatigue ( $a\beta$  = 1.3; 95%CI 0.4–2.2, p=0.01) (Table 3); differences for other domains were compatible with chance variation. Compared with controls, breast cancer survivors treated with chemotherapy reported significantly poorer overall quality of life, with more negative feelings, cognitive problems, sexual dysfunction, fatigue, and anxiety (Table 3). Similar results were found for breast cancer survivors diagnosed with more advanced disease, except for anxiety scores that were not significantly different between groups.



 Table 1
 Characteristics of the study participants\*§

	No history o	f cancer $(N = 252)$	Breast cancer survivors ( $N = 356$ )		
	N	%	$\overline{N}$	%	
Age at completion of questionnaire			,		
34–59 years	71	28.1	103	28.9	
60–69 years	80	31.7	130	36.5	
≥70 years	101	40.1	123	34.6	
Highest education level (schooling years)					
Up to GCSEs, O levels, or equivalent (Up to 11 years)	78	31.0	127	35.7	
A levels or equivalent (13 years)	29	11.5	36	10.1	
Trade or technical training	52	20.6	54	15.2	
University degree (>13 years)	66	26.2	94	26.4	
Did not want to disclose	27	10.7	45	12.6	
Ethnicity					
White	242	96.0	347	97.5	
Asian / Asian British	6	2.4	1	0.3	
Did not want to disclose	4	1.6	8	2.3	
MD quintile					
1 (least deprived)	53	21.0	71	19.9	
2	36	14.3	54	15.2	
3	26	10.3	55	15.4	
4	98	38.9	141	39.6	
5 (most deprived)	39	15.5	35	9.8	
Living arrangements					
Not alone	185	73.4	273	76.7	
Alone	63	25.0	75	21.1	
Did not want to disclose	4	1.6	8	2.2	
Country					
England	64	25.4	50	14.0	
Northern Ireland	16	6.3	33	9.3	
Scotland	74	29.4	114	32.0	
Wales	98	38.9	159	44.7	
Time since breast cancer diagnosis					
1–5 years	-	-	134	37.6	
5–10 years	_	-	113	31.7	
10–15 years	_	-	88	24.7	
15–20 years	-	-	16	4.5	
> 20 years	-	-	5	1.4	
Breast cancer treatments					
Surgery	_	-	351	98.6	
Lumpectomy	-	-	226	63.5	
Mastectomy	-	-	125	35.1	
Reconstruction	-	-	44	12.4	
Radiotherapy	-	-	283	79.5	
Chemotherapy	_	_	145	40.7	
Hormone therapy	_	_	175	49.2	
Immunotherapy	_	_	6	1.7	
Stage at diagnosis			V	1./	
Localised to the breast	_	_	195	54.8	
Localised to the oreast		=	175	27.0	



Table 1 (continued)

	No history	of cancer $(N=252)$	Breast cancer survivors ( $N = 356$ )		
	$\overline{N}$	%	$\overline{N}$	%	
Distant metastases	-	-	2	0.6	
Unknown	-	-	6	1.7	
Time since last treatment for breast cancer					
Under treatment	-	-	3	0.8	
< 12 months	-	-	2	0.6	
Between 1 and 5 years	-	-	124	34.8	
More than 5 years	-	-	219	61.5	
Does not know	-	-	8	2.2	
Disease status at questionnaire response					
In remission	-	-	322	90.4	
Active disease	-	-	7	2.0	
Does not know			27	7.6	
Menopausal status					
Menopausal at breast cancer diagnosis	-	-	244	68.5	
Became menopausal during breast cancer treatment	-	-	72	20.2	
Not menopausal	-	-	33	9.3	
Unknown	-	-	7	2.0	

<sup>\*</sup>Information on age at questionnaire completion, time since breast cancer diagnosis, practice postcode IMD quintile, and country were obtained from the electronic health records of the participating patients. Information on education, ethnicity, living arrangements, treatments for breast cancer, stage at diagnosis, time since last treatment for breast cancer, and disease and menopausal status were collected directly from the patients using a self-reported questionnaire

§Proportion may not add to 100% due to rounding

Breast cancer survivors had non-significantly higher odds of probable anxiety (HADS-anxiety score  $\geq$  11) than controls (adjusted odds ratio (aOR) = 1.37, 0.95–1.97; Table 4). However there was strong evidence of a difference when a more sensitive threshold (score  $\geq$  8, 'borderline/probable anxiety') was used (aOR = 1.46, 1.14–1.88). There were no differences in odds of probable depression (aOR = 1.17, 0.52–2.67).

## Determinants of QoL and symptoms of anxiety and depression in breast cancer survivors

Figure 2 shows the variation of the summary scores of QoL, anxiety, and depression, by socio-demographic and clinical variables. For both generic and cancer-specific domains of QoL, younger age at questionnaire response, chemotherapy treatment, lymph node involvement, and not being menopausal at diagnosis were all associated with poorer QoL. The associations remained statistically significant after adjusting for socio-demographic variables, except for the effect of menopause on the generic domains of QoL, which was no longer statistically significant (Supplementary Tables 2, 3, 4 and 5). The effects of chemotherapy, menopausal status, and stage at diagnosis were no longer statistically significant after further

adjusting for treatment variables. Higher education degree and not living alone were associated with better QoL for the cancer specific domains, but only education remained significantly associated after adjusting for socio-demographic and clinical variables (Supplementary Tables 6 and 7). Increasing time since diagnosis resulted in better QoL for the generic domains, while for the cancer-specific domains no variation on QoL was noted by proximity to diagnosis.

For individual QoL domains, in fully adjusted models, older women (≥70 years) had significantly fewer negative feelings, cognitive problems, sexual dysfunction, avoidance, financial problems, and family- and recurrence-related distress compared with younger breast cancer survivors (< 60 years) (Supplementary Table 2). Pre-menopausal women at diagnosis reported more negative feelings and avoidance compared with those who were menopausal (Supplementary Table 3). Women treated with chemotherapy had more cognitive problems, and appearance and recurrence concerns compared with those that did not receive chemotherapy (Supplementary Table 4). Compared with women diagnosed with localised disease, those with lymph node or distant metastases reported more pain and sexual dysfunction (Supplementary Table 5). Women living alone reported more concerns with cancer recurrence, while women with higher education had



Table 2 Quality of life anxiety and depressive symptoms, in breast cancer survivors and in women who never had cancer

	Women with	Women with	history of b	east can	cer(N=3)	356)						
	No. (No. imputed*)	Mean score	SD	Range	% Floor <sup>¶</sup>	% Ceiling <sup>¶</sup>	No. (No. imputed*)	Mean score	SD	Range	% Floor	% Ceiling
Quality of life in adult cancer survivors§												
Generic												
Negative feelings	251 (7)	11.0	4.9	4-26	3.7	0.0	346 (22)	11.6	5.3	4–28	4.3	0.3
Positive feelings§	250 (5)	21.1	5.4	7–28	0.0	9.9	347 (18)	20.8	5.7	7–28	0.0	10.7
Cognitive problems	251 (4)	10.5	4.7	4–28	6.2	0.8	350 (19)	11.7	5.3	4–27	4.9	0.0
Physical pain	249 (4)	11.1	6.5	4–28	12.0	0.8	347 (19)	11.2	6.2	4–28	9.5	1.4
Sexual interest/function	227 (8)	12.0	6.4	4–28	13.2	2.7	330 (27)	13.6	7.2	4–28	13.0	4.9
Fatigue/Energy	251 (1)	12.3	4.8	4-24	4.1	0.0	350 (11)	13.3	5.0	4–25	3.7	0.0
Social avoidance	251 (21)	9.8	5.6	4–28	17.3	0.4	347 (45)	9.9	5.8	4–28	24.8	0.6
Summary ‡	226 (0)	75.7	27.7	28-157	_	_	318 (0)	80.4	29.0	29–162	-	-
Cancer-specific												
Financial problems	-	-	-	-	-	-	351 (9)	7.3	5.2	4–28	46.2	0.6
Distress related to family	-	-	-	-	-	-	352 (4)	12.3	7.5	4–28	2.6	7.8
Appearance concerns	-	-	-	-	-	-	350 (12)	9.4	5.9	4–28	20.2	4.8
Distress over	-	-	-	-	-	-	351 (8)	13.9	6.9	4–28	27.4	0.9
recurrence Summary	-	-	_	_	_	_	350 (0)	42.7	19.6	16–106	7.1	2.9
Benefits of cancer§	-	-	-	_	-	-	348 (7)	17.0	6.6	4–28	-	-
Hospital Anxiety and Depression Scale												
Anxiety	248 (7)	6.4	4.1	0-20	5.0	0.4	351 (4)	6.8	4.6	0-20	8.0	0.3
Depression	249 (4)	3.6	3.3	0-17	14.5	0.0	352 (3)	3.6	3.6	0-19	17.6	0.0

SD standard deviation

significantly less pain and distress related to their family members getting cancer (Supplementary Tables 6 and 7).

Anxiety and depression were lower in women  $\geq$  70 years old, compared with those < 60 years, and this remained significant after control for confounding. Anxiety was also significantly increased in women treated with chemotherapy and women not menopausal at diagnosis, but only the latter remained statistically significant upon further adjustments.

#### **Discussion**

Breast cancer survivors had more cognitive problems, sexual dysfunction, fatigue, and borderline to abnormal anxiety symptoms than women who did not have cancer. The increased risk was driven by exposure to chemotherapy and more advanced disease at diagnosis. Among breast cancer survivors, younger age, no higher education degree, premenopausal status and more advanced disease at diagnosis, and treatment with chemotherapy were all associated with poorer QoL. Younger age was also associated with increased anxiety and depressive symptoms.

This study has several strengths. We uniquely combined the strengths of routinely collected electronic health records data, enabling us to identify a large population-based sample of breast cancer survivors and controls, with direct and targeted data collection using validated instruments. We selected patients from the CPRD GOLD primary care database, which is representative of the UK population in terms of age, sex, and ethnicity [28]. Matching groups by primary care practice and age is likely to

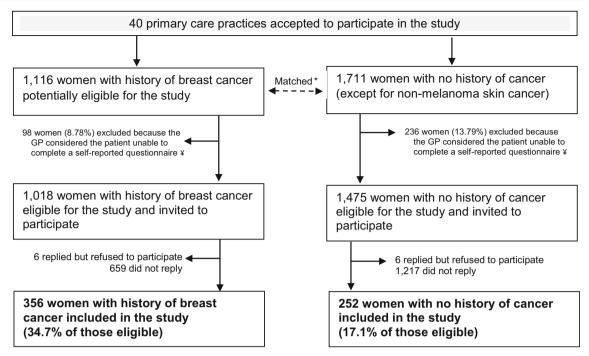


<sup>\*</sup>Number of patient with score imputed. When one item was missing out of the four items in the domain, we imputed this item with the arithmetic mean of the values in the other three items. Mean domain score was not calculated for patients that did not reply to two or more items in a domain

<sup>§</sup>Higher scores represent poorer QoL, except for the domains 'positive feelings' and 'benefits of cancer'

<sup>‡</sup>Calculated as the sum of all domain scores except for positive feelings

<sup>¶</sup> Proportion of patients with domain scores at the extreme low (floor) or high (ceiling) of the distribution



**Fig. 1** Flowchart of patient recruitment. CPRD Clinical Practice Research Datalink. \*Women in the comparison group included a random sample of women with no history of cancer that had the same age distribution as the breast cancer survivors in the primary care practice (frequency matching). Initially matching occurred on a ratio of one case to one control. We later revised this to one case to two controls, to account

for lower participation rate in the control group. ¥Exclusion criteria included patients with dementia, terminally ill, or with another cancer diagnosis. GPs also excluded patients who were not able to complete questionnaires in English, or who had died or transferred out of their practice recently

Table 3 Comparison of patient reported outcomes between breast cancer survivors and controls, by chemotherapy and stage at diagnosis

	Women with no history of cancer	Women with a history of breast cancer											
		All		Treated with chemotherapy					Stage of disease at diagnosis				
		β* 95%CI		No chemotherapy		Chemotherapy		Localised		Advanced			
				β* 95%CI		β* 95%CI		<i>β</i> * 95%CI		β* 95%CI			
QLACS:													
Generic domains													
Negative feelings	Ref.	0.7	-0.1-1.4	0.1	-0.7-1.0	1.4	0.2 - 2.6	0.2	-0.6-1.0	1.4	0.2 - 2.5		
Positive feelings	Ref.	-0.3	-1.2-0.6	-0.2	-1.2-0.8	-0.6	-1.9-0.7	-0.2	-1.2-0.7	-0.5	-1.8-0.8		
Cognitive problems	Ref.	1.4	0.4–2.3	0.6	-0.3-1.5	2.6	1.3–3.8	0.9	- 0.1-1.9	2.0	0.9–3.2		
Pain	Ref.	0.2	-1.1-1.6	-0.2	-1.6-1.2	0.9	-0.8-2.6	-0.6	-2.0-0.8	1.2	-0.4-2.8		
Sexual function	Ref.	1.7	0.4-3.0	1.2	0.0-2.4	2.5	0.6 - 4.3	0.8	-0.5-2.1	2.9	1.3-4.6		
Energy/Fatigue	Ref.	1.3	0.4 - 2.2	1.2	0.2 - 2.1	1.5	0.4 - 2.7	1.0	0.0 - 2.0	1.7	0.6-2.9		
Avoidance	Ref.	0.1	-1.0-1.2	-0.3	-1.5-0.9	0.8	-0.6-2.2	-0.2	-1.2-0.8	0.6	-0.9-2.2		
Summary	Ref.	5.9	-0.2-11.8	2.3	-3.6-8.2	11.0	3.6-18.3	1.8	-4.1-7.7	11.1	3.8-18.3		
HADS													
Anxiety	Ref.	0.5	-0.1-1.0	0.1	-0.6-0.8	1.1	0.2 - 2.0	0.4	-0.3-1.0	0.8	-0.2-1.7		
Depression	Ref.	0.1	-0.5 – 0.7	0.1	-0.6 – 0.7	0.2	-0.7-1.0	0.0	-0.7 – 0.7	0.3	-0.5-1.0		

<sup>\*</sup>Beta scores represent the difference between the scores of breast cancer survivors and the scores of the women in the comparison group. These were adjusted for adjusted for age, education, and IMD quintile. Positive beta scores indicate more problems (poorer QoL) in breast cancer survivors *HADS* Hospital Anxiety and Depression Scale, *OLACS* Quality of Life in Adult Cancer Survivors, *95%CI* 95% confidence interval



Table 4 Unadjusted and adjusted associations between breast cancer survivorship and anxiety and depression categories

	Anxiety		Depression									
	Cut-off≥11 for caseness (probable anxiety)			Cut-off≥8 for caseness (borderline/probable anxiety)		Cut-off≥11 for caseness (probable depression)			Cut-off≥ 8 for caseness (borderline/probable depression)			
	No. of cases (%)	OR	95%CI	No. of cases (%)	OR	95%CI	No. of cases (%)	OR	95%CI	No. of cases (%)	OR	95%CI
Unadjusted												
No cancer	44 (17.4)	Ref		87 (35.1)	Ref		9 (3.6)	Ref		38 (15.3)	Ref	
Breast cancer Adjusted*	80 (22.8)	1.37	0.95–1.97	155 (44.2)	1.46	1.14–1.88	17 (4.8)	1.35	0.68–2.68	54 (15.3)	1.00	0.72–1.41
No cancer	39 (17.7)	Ref		79 (35.8)	Ref		8 (3.6)	Ref		33 (14.9)	Ref	
Breast cancer	70 (22.7)	1.41	0.93–2.13	139 (45.1)	1.48	1.16–1.89	12 (3.9)	1.17	0.52-2.67	46 (14.9)	1.07	0.77-1.50

<sup>\*</sup>Adjusted for age, education, and IMD quintile in multivariate analyses. The number of patients in multivariate analyses varies due to missing data for education level

OR odds ratio, 95%CI 95% confidence interval

have accounted for measurable and some immeasurable confounding; we further collected data for education, ethnicity, and a proxy of social support, which are known to be imperfectly recorded in the patients' clinical records, and this allowed us to account for these variables in analyses. The validity of the tools used to assess outcomes has been established [29-32]. Finally, our study was sufficiently powered for the main comparison of OoL between breast cancer survivors and controls, as we exceed the target sample size. However, this study also has limitations. The major threat to the validity of our results comes from the low participation rate (35% in the breast cancer survivors group; 17% in the control group). Even though this participation rate overall surpassed our estimate at study design of 20%, and is similar to participation rates in QoL studies in cancer survivors in the UK [33], we cannot rule out selection bias where healthier women, both physically and psychologically, are more likely to participate. Our final sample overwhelmingly included white women, without distant metastases, and not undergoing further treatment for breast cancer (excluding tamoxifen), and thus, our results may not be generalisable to all breast cancer survivors. Another limitation is that clinical information was self-reported, which may have led to some information bias, but we expect this to have minor impact on our results. The QLACS was well accepted but some missing responses were observed, most often for items related to sexual interest and function, and social avoidance; our proportion of missing data was similar to another study assessing QoL with QLACS in cancer survivors in the UK [29]. It is unclear whether the missing responses were related to values themselves, but it is plausible that women with sexual problems may not feel comfortable in reporting their sexual function, despite the anonymous nature of the data collection. In addition,

older women may have fewer opportunities to engage in partnered sexual activity (e.g. widowed, erectile dysfunction in partners), and therefore consider these items not applicable to them. For the social avoidance domain, one item was particularly more often not replied—related to being 'reluctant to start new relationships'. We think this item might have been interpreted by the patients as starting new romantic relationships, and thus left blank due to no applicability. Lastly, residual confounding may be present in our results, particularly for socio-economic status, which we measured by proxy of education and quintile of Index of Multiple Deprivation.

Similarly to studies conducted in the UK and elsewhere [11, 21, 34–36], our results show that only a subgroup of breast cancer survivors have poor QoL. While previous studies in the UK focused in survivors > 5 years after diagnosis, we uniquely included patients from the 1st anniversary of their cancer diagnosis and identified the characteristics associated with poorer QoL; these can be used to inform allocation of resources, but caution must be taken to not overgeneralise our results. For example, Dialla et al. [37] reported that disease progression was among the most important determinants of poor QoL among younger women; we had very few patients with active disease, and therefore were not able to assess this. Our results were also consistent with previous studies addressing the links between breast cancer survivorship and sexual dysfunction, fatigue, and exposure to chemotherapy and worse cognitive function [38–42]. The poorer QoL and mental health in younger breast cancer survivors is likely to be explained by specific concerns that may not be applicable to older women, such as fertility and body image issues and/or the impact of their possible death for their young offspring






Fig. 2 Quality of life, and anxiety and depressive symptoms, in breast cancer survivors, by socio-demographic, clinical, and treatment characteristics (N=356)

[10, 16, 17, 43]. Post-traumatic growth, the phenomenon in which women appreciate life more after a traumatic event [44], is likely explain the better QoL of older women as they also had the highest scores for positive feelings and benefits of cancer.

Public health interventions to improve QoL ought to be comprehensive, including risk reducing and reactive strategies. Studies have reported that eight in 10 women with breast cancer in the UK were not told about the potential long-term impact of

the cancer on their mental health [45], and 41% of women reported not having received the professional support needed to cope with the long-term consequences of their disease [46]. Patient education for prevention and early detection of treatment-related sequelae should start as early as possible (in the pre-operative period), focusing on both physical and mental health [47, 48]. When survivors report issues related to QoL, interventions should be based in evidence. A review of systematic reviews of non-pharmacological interventions to improve



QoL in breast cancer survivors found that exercise interventions, yoga, and other physical activity-related interventions, cognitive-behavioural therapy, and mindfulness-based stress reduction all were beneficial for the patients' quality of life [49]. However, access to these interventions depends largely on availably, which is known to be currently insufficient [46, 50]. Where these are available, raising awareness about the services locally available to patients, and how to access them, cannot be overlooked (e.g. Breast Cancer Now, a UK-based charity, has created a course tailored to breast cancer survivors, which was found to improve patients' HRQoL, emotional wellbeing, and self-management measures [51]). On the pharmacological side, it is also important to raise awareness among health care professionals of the importance of addressing issues such as sexual function, which is a topic often poorly communicated in clinics [52, 53].

Future research on the QoL of breast cancer survivors in the UK should focus on the barriers patients face when accessing interventions aimed at preventing declines in QoL in the long term, as well as assessing time trends in QoL, as it is unclear if modern treatments yield better QoL. Evidence on non-pharmacological interventions for QoL in cancer survivors tended to include patients in the first few years of their survivorship journey [49]; future studies need to establish the efficacy of interventions in long-term survivors. Studies are also needed to assess if women diagnosed with breast carcinomas in situ have differ in terms of QoL from both breast cancer survivors and women who did not have cancer, as these tumours are treated similarly to early stage breast cancer.

In conclusion, breast cancer survivors in the UK reported higher risk of problems with cognition, sexual function, fatigue, and borderline/probable anxiety, particularly where their cancer was advanced and/or treated with chemotherapy. This information can be used to tailor increased surveillance for mental health and QoL issues in these groups.

Acknowledgements The authors are thankful to the cancer survivors involved with the Independent Cancer Patients' Voice (http://www.independentcancerpatientsvoice.org.uk/), a patient advocate group, for their comments on the study protocol. We also would like to gratefully acknowledge the contributions of Dr. Tim Williams for the support in the initial phases of the study; Dr. Puja Myles for comments on the study protocol; Dr. Mark Wright for comments on the protocol and for guidance with the ethical approval applications; Ms Maimoona Hashmi for liaising with primary care practices in the initial phases of the study, and comments on the patient invitation letters; and Susan Beatty and Brooke Jackson for administrative help.

**Authors' contributions** HC, RW, SS, LS, and KB designed the study. HC, RW, and KB obtained ethical approvals. HD, HC, RW, and KB managed data collection. HC entered the data and performed analyses. All authors revised the manuscript for important intellectual content and approved the final version of the manuscript.

Funding This work was funded by the UK Medical Research Council (MRC) and the Clinical Practice Research Datalink (CPRD) at the

Medicines and Healthcare products Regulatory Agency (MHRA) (grant number MR/M016234/1), and the Wellcome Trust and the Royal Society (grant number 107731/Z/15/Z).

#### Compliance with ethical standards

**Disclaimer** The Wellcome Trust, the Royal Society, and the UK Medical Research Council had no role in the design and conduct of the study; collection, management, analysis, and interpretation of the data; preparation, review, or approval of the manuscript; and decision to submit the manuscript for publication. The Clinical Practice Research Datalink was involved in the design and conduct of the study; interpretation of the data; preparation, review, or approval of the manuscript; and decision to submit the manuscript for publication.

Conflict of interest Dr. Williams and Ms. Dempsey report that CPRD has financial relationships with its clients, including the London School of Hygiene & Tropical Medicine, in relation to providing access to research data and services both related to and outside of the submitted work. Dr. Stanway reports personal fees from Roche, Clinigen, Eli Lilly, and Novartis, not related to this work. Dr. Bhaskaran reports grants from Wellcome Trust, the Royal Society, Medical Research Council, and British Heart Foundation, outside the submitted work. The other authors in this report have no conflict of interest to disclose.

Ethics approval and consent to participate The study was approved by the East of England–Cambridge South Research Ethics Committee (Ref: 17/EE/0403), the London School of Hygiene and Tropical Medicine Interventions Research Ethics Committee (Ref: 14417), and the Health Research Authority and Health and Care Research Wales (IRAS Project ID: 224561). Implicit patient consent was obtained when the patient posted the completed questionnaires.

Open Access This article is licensed under a Creative Commons Attribution 4.0 International License, which permits use, sharing, adaptation, distribution and reproduction in any medium or format, as long as you give appropriate credit to the original author(s) and the source, provide a link to the Creative Commons licence, and indicate if changes were made. The images or other third party material in this article are included in the article's Creative Commons licence, unless indicated otherwise in a credit line to the material. If material is not included in the article's Creative Commons licence and your intended use is not permitted by statutory regulation or exceeds the permitted use, you will need to obtain permission directly from the copyright holder. To view a copy of this licence, visit <a href="https://creativecommons.org/licenses/by/4.0/">https://creativecommons.org/licenses/by/4.0/</a>.

#### References

- de Moor JS, Mariotto AB, Parry C, Alfano CM, Padgett L, Kent EE, et al. Cancer survivors in the United States: prevalence across the survivorship trajectory and implications for care. Cancer Epidemiol Biomark Prev. 2013;22(4):561–70.
- Maddams J, Utley M, Moller H. Projections of cancer prevalence in the United Kingdom, 2010-2040. Br J Cancer. 2012;107(7):1195– 202.
- Burgess C, Cornelius V, Love S, Graham J, Richards M, Ramirez A. Depression and anxiety in women with early breast cancer: five year observational cohort study. BMJ. 2005;330(7493):702.
- Mitchell AJ, Chan M, Bhatti H, Halton M, Grassi L, Johansen C, et al. Prevalence of depression, anxiety, and adjustment disorder in oncological, haematological, and palliative-care settings: a meta-



- analysis of 94 interview-based studies. Lancet Oncol. 2011;12(2): 160-74
- Brandberg Y, Michelson H, Nilsson B, Bolund C, Erikstein B, Hietanen P, et al. Quality of life in women with breast cancer during the first year after random assignment to adjuvant treatment with marrow-supported high-dose chemotherapy with cyclophosphamide, thiotepa, and carboplatin or tailored therapy with fluorouracil, epirubicin, and cyclophosphamide: Scandinavian Breast Group Study 9401. J Clin Oncol. 2003;21(19):3659–64.
- Bottomley A, Therasse P. Quality of life in patients undergoing systemic therapy for advanced breast cancer. Lancet Oncol. 2002;3(10):620-8.
- Bantema-Joppe EJ, de Bock GH, Woltman-van Iersel M, Busz DM, Ranchor AV, Langendijk JA, et al. The impact of age on changes in quality of life among breast cancer survivors treated with breast-conserving surgery and radiotherapy. Br J Cancer. 2015;112(4):636–43.
- Stover AM, Mayer DK, Muss H, Wheeler SB, Lyons JC, Reeve BB. Quality of life changes during the pre- to postdiagnosis period and treatment-related recovery time in older women with breast cancer. Cancer. 2014;120(12):1881–9.
- Avis NE, Levine BJ, Case LD, Naftalis EZ, van Zee KJ. Trajectories of depressive symptoms following breast cancer diagnosis. Cancer Epidemiol Biomark Prev. 2015;24(11):1789–95.
- Ganz PA, Greendale GA, Petersen L, Kahn B, Bower JE. Breast cancer in younger women: reproductive and late health effects of treatment. J Clin Oncol. 2003;21(22):4184–93.
- Koch L, Jansen L, Herrmann A, Stegmaier C, Holleczek B, Singer S, et al. Quality of life in long-term breast cancer survivors - a 10year longitudinal population-based study. Acta Oncol. 2013;52(6): 1119–28.
- 12. Maly RC, Liu Y, Liang LJ, Ganz PA. Quality of life over 5 years after a breast cancer diagnosis among low-income women: effects of race/ethnicity and patient-physician communication. Cancer. 2015;121(6):916–26.
- Schmidt ME, Chang-Claude J, Vrieling A, Heinz J, Flesch-Janys D, Steindorf K. Fatigue and quality of life in breast cancer survivors: temporal courses and long-term pattern. J Cancer Surviv. 2012;6(1):11–9.
- Ahmed RL, Prizment A, Lazovich DA, Schmitz KH, Folsom AR. Lymphedema and quality of life in breast cancer survivors: the Iowa Women's Health Study. J Clin Oncol. 2008;26(35):5689–96.
- Neuner JM, Zokoe N, McGinley EL, Pezzin LE, Yen TWF, Schapira MM, et al. Quality of life among a population-based cohort of older patients with breast cancer. Breast. 2014;23(5):609– 16
- DiSipio T, Hayes S, Newman B, Janda M. Health-related quality of life 18 months after breast cancer: comparison with the general population of Queensland, *Australia*. Support Care Cancer. 2008;16(10):1141–50.
- Ganz PA, et al. Quality of life in long-term, disease-free survivors of breast cancer: a follow-up study. J Natl Cancer Inst. 2002;94(1): 39–49.
- National Cancer Research Institute. The UK top living with and beyond cancer research priorities. 2019. Available from: https:// www.ncri.org.uk/lwbc/all-questions/. Accessed 18 Aug 2020.
- Maher J, Petchey L, Greenfield D, Levitt G, Fraser M. Implementation of nationwide cancer survivorship plans: experience from the UK. J Cancer Policy. 2018;15(B):76–81.
- Glaser AW, et al. Patient-reported outcomes of cancer survivors in England 1–5 years after diagnosis: a cross-sectional survey. BMJ Open. 2013;3(4).
- Harrison SE, Watson EK, Ward AM, Khan NF, Turner D, Adams E, et al. Primary health and supportive care needs of long-term cancer survivors: a questionnaire survey. J Clin Oncol. 2011;29(15):2091–8.

- NHS National Institute for Health Research and the Medicines and Healthcare products Regulatory Agency. The Clinical Practice Research Datalink (CPRD). 2016. Available from: https://www.cprd.com/intro.asp. Accessed 30 March 2020.
- Avis NE, Smith KW, McGraw S, Smith RG, Petronis VM, Carver CS. Assessing quality of life in adult cancer survivors (QLACS). Qual Life Res. 2005;14(4):1007–23.
- Zigmond AS, Snaith RP. The hospital anxiety and depression scale.
   Acta Psychiatr Scand. 1983;67(6):361–70.
- 25. Avis N. Personal communication. 2013.
- Bell ML, Fairclough DL, Fiero MH, Butow PN. Handling missing items in the Hospital Anxiety and Depression Scale (HADS): a simulation study. BMC Res Notes. 2016;9(1):479.
- Alexander S, Palmer C, Stone PC. Evaluation of screening instruments for depression and anxiety in breast cancer survivors. Breast Cancer Res Treat. 2010;122(2):573–8.
- Herrett E, Gallagher AM, Bhaskaran K, Forbes H, Mathur R, van Staa T, et al. Data resource profile: Clinical Practice Research Datalink (CPRD). Int J Epidemiol. 2015;44(3):827–36.
- Ashley L, Smith AB, Jones H, Velikova G, Wright P. Traditional and Rasch psychometric analyses of the Quality of Life in Adult Cancer Survivors (QLACS) questionnaire in shorter-term cancer survivors 15 months post-diagnosis. J Psychosom Res. 2014;77(4):322–9.
- Chopra I, Kamal KM. A systematic review of quality of life instruments in long-term breast cancer survivors. Health Qual Life Outcomes. 2012;10:14.
- Muzzatti B, Annunziata MA. Assessing quality of life in long-term cancer survivors: a review of available tools. Support Care Cancer. 2013;21(11):3143–52.
- Wilkinson MJ, Barczak P. Psychiatric screening in general practice: comparison of the general health questionnaire and the hospital anxiety depression scale. J R Coll Gen Pract. 1988;38(312):311–3.
- Santin O, Murray L, Prue G, Gavin A, Gormley G, Donnelly M. Self-reported psychosocial needs and health-related quality of life of colorectal cancer survivors. Eur J Oncol Nurs. 2015;19(4):336– 42
- Costa WA, et al. Quality of life in breast cancer survivors. Rev Assoc Med Bras (1992). 2017;63(7):583–9.
- Abu-Helalah M, al-Hanaqta M, Alshraideh H, Abdulbaqi N, Hijazeen J. Quality of life and psychological well-being of breast cancer survivors in Jordan. Asian Pac J Cancer Prev. 2014;15(14): 5927–36.
- Huang HY, Tsai WC, Chou WY, Hung YC, Liu LC, Huang KF, et al. Quality of life of breast and cervical cancer survivors. BMC Womens Health. 2017;17(1):30.
- Dialla PO, Chu WO, Roignot P, Bone-Lepinoy MC, Poillot ML, Coutant C, et al. Impact of age-related socio-economic and clinical determinants of quality of life among long-term breast cancer survivors. Maturitas. 2015;81(3):362–70.
- Stewart A, Bielajew C, Collins B, Parkinson M, Tomiak E. A metaanalysis of the neuropsychological effects of adjuvant chemotherapy treatment in women treated for breast cancer. Clin Neuropsychol. 2006;20(1):76–89.
- Hermelink K, et al. Chemotherapy and post-traumatic stress in the causation of cognitive dysfunction in breast cancer patients. J Natl Cancer Inst. 2017;109(10).
- Speer JJ, Hillenberg B, Sugrue DP, Blacker C, Kresge CL, Decker VB, et al. Study of sexual functioning determinants in breast cancer survivors. Breast J. 2005;11(6):440–7.
- Fobair P, Stewart SL, Chang S, D'Onofrio C, Banks PJ, Bloom JR. Body image and sexual problems in young women with breast cancer. Psychooncology. 2006;15(7):579–94.
- Chu WO, Dialla PO, Roignot P, Bone-Lepinoy MC, Poillot ML, Coutant C, et al. Determinants of quality of life among long-term breast cancer survivors. Qual Life Res. 2016;25(8):1981–90.



- Paterson CL, Lengacher CA, Donovan KA, Kip KE, Tofthagen CS. Body image in younger breast cancer survivors: a systematic review. Cancer Nurs. 2016;39(1):E39–58.
- Petrie KJ, Buick DL, Weinman J, Booth RJ. Positive effects of illness reported by myocardial infarction and breast cancer patients. J Psychosom Res. 1999;47(6):537–43.
- 45. Breast Cancer Now The research & care charity. Eight in ten with breast cancer not told about possible impact on mental health (data from Breast Cancer Care survey by Quality Health). 2019. Available from: https://breastcancernow.org/about-us/media/pressreleases/eight-in-ten-breast-cancer-not-told-about-possible-impactmental. Accessed 18 Aug 2020.
- 46. Breast Cancer Now The research & care charity. New research exposes inadequate care for breast cancer patients at treatment end (data from the Breast Cancer Care survey by Quality Health). 2020. Available from: https://breastcancernow.org/about-us/media/press-releases/new-research-exposes-inadequate-care-breast-cancer-patients-treatment. Accessed 18 Aug 2020.
- Stout NL, Binkley JM, Schmitz KH, Andrews K, Hayes SC, Campbell KL, et al. A prospective surveillance model for rehabilitation for women with breast cancer. Cancer. 2012;118(8 Suppl): 2191–200.

- McNeely ML, Binkley JM, Pusic AL, Campbell KL, Gabram S, Soballe PW. A prospective model of care for breast cancer rehabilitation: postoperative and postreconstructive issues. Cancer. 2012;118(8 Suppl):2226–36.
- Duncan M, Moschopoulou E, Herrington E, Deane J, Roylance R, Jones L, et al. Review of systematic reviews of nonpharmacological interventions to improve quality of life in cancer survivors. BMJ Open. 2017;7(11):e015860.
- Breast Cancer Care. Care After Breast Cancer. It shouldn't end with treatment. 2019.
- Breast Cancer Care. Moving forward: supporting people to live well with and beyond breast cancer. 2017.
- Flynn KE, Reese JB, Jeffery DD, Abernethy AP, Lin L, Shelby RA, et al. Patient experiences with communication about sex during and after treatment for cancer. Psychooncology. 2012;21(6):594–601.
- 53. Bober SL, Varela VS. Sexuality in adult cancer survivors: challenges and intervention. J Clin Oncol. 2012;30(30):3712–9.

**Publisher's note** Springer Nature remains neutral with regard to jurisdictional claims in published maps and institutional affiliations.

