



## University of Groningen

## Ontogenetic niche shifts as a driver of seasonal migration

Fokkema, Wimke; van der Jeugd, Henk P.; Lameris, Thomas K.; Dokter, Adriaan M.; Ebbinge, Barwolt S.; de Roos, Andre M.; Nolet, Bart A.; Piersma, Theunis; Olff, Han

Published in: Oecologia

DOI:

10.1007/s00442-020-04682-0

IMPORTANT NOTE: You are advised to consult the publisher's version (publisher's PDF) if you wish to cite from it. Please check the document version below.

Document Version Publisher's PDF, also known as Version of record

Publication date: 2020

Link to publication in University of Groningen/UMCG research database

Citation for published version (APA):
Fokkema, W., van der Jeugd, H. P., Lameris, T. K., Dokter, A. M., Ebbinge, B. S., de Roos, A. M., Nolet, B. A., Piersma, T., & Olff, H. (2020). Ontogenetic niche shifts as a driver of seasonal migration. *Oecologia*, 193(2), 285–297. https://doi.org/10.1007/s00442-020-04682-0

Copyright

Other than for strictly personal use, it is not permitted to download or to forward/distribute the text or part of it without the consent of the author(s) and/or copyright holder(s), unless the work is under an open content license (like Creative Commons).

If you believe that this document breaches copyright please contact us providing details, and we will remove access to the work immediately and investigate your claim.

Downloaded from the University of Groningen/UMCG research database (Pure): http://www.rug.nl/research/portal. For technical reasons the number of authors shown on this cover page is limited to 10 maximum.

Download date: 26-12-2020

#### **CONCEPTS, REVIEWS AND SYNTHESES**



## Ontogenetic niche shifts as a driver of seasonal migration

Wimke Fokkema<sup>1</sup> · Henk P. van der Jeugd<sup>2,3</sup> · Thomas K. Lameris<sup>2,4</sup> · Adriaan M. Dokter<sup>2,5</sup> · Barwolt S. Ebbinge<sup>6</sup> · André M. de Roos<sup>7</sup> · Bart A. Nolet<sup>2,7</sup> · Theunis Piersma<sup>1,4</sup> · Han Olff<sup>1</sup>

Received: 13 September 2019 / Accepted: 6 June 2020 / Published online: 11 June 2020 © The Author(s) 2020

#### **Abstract**

Ontogenetic niche shifts have helped to understand population dynamics. Here we show that ontogenetic niche shifts also offer an explanation, complementary to traditional concepts, as to why certain species show seasonal migration. We describe how demographic processes (survival, reproduction and migration) and associated ecological requirements of species may change with ontogenetic stage (juvenile, adult) and across the migratory range (breeding, non-breeding). We apply this concept to widely different species (dark-bellied brent geese (*Branta b. bernicla*), humpback whales (*Megaptera novaeangliae*) and migratory Pacific salmon (*Oncorhynchus gorbuscha*) to check the generality of this hypothesis. Consistent with the idea that ontogenetic niche shifts are an important driver of seasonal migration, we find that growth and survival of juvenile life stages profit most from ecological conditions that are specific to breeding areas. We suggest that matrix population modelling techniques are promising to detect the importance of the ontogenetic niche shifts in maintaining migratory strategies. As a proof of concept, we applied a first analysis to resident, partial migratory and fully migratory populations of barnacle geese (*Branta leucopsis*). We argue that recognition of the costs and benefits of migration, and how these vary with life stages, is important to understand and conserve migration under global environmental change.

 $\textbf{Keywords} \ \ Barnacle \ goose \cdot Dark-bellied \ brent \ goose \cdot Humpback \ whale \cdot Matrix \ population \ modelling \cdot Ontogeny \cdot Pacific \ salmon \cdot Reproduction \cdot Seasonal \ migration$ 

#### Introduction

Because foraging abilities and vulnerability to predation risk tend to vary with body size, many species change their food and habitat use in the course of their life. Such changes have been termed ontogenetic niche shifts (ONS) (Werner

Communicated by Ola Olsson.

**Electronic supplementary material** The online version of this article (https://doi.org/10.1007/s00442-020-04682-0) contains supplementary material, which is available to authorized users.

- Bart A. Nolet b.nolet@nioo.knaw.nl
- Conservation Ecology Group, Groningen Institute for Evolutionary Life Sciences (GELIFES), Univ. of Groningen, Groningen, The Netherlands
- Department of Animal Ecology, Netherlands Institute of Ecology (NIOO-KNAW), Wageningen, The Netherlands
- Vogeltrekstation, Dutch Centre for Avian Migration and Demography (NIOO-KNAW), Wageningen, The Netherlands

and Gilliam 1984). As species undergo ONS, the successive stages of life will be characterized by different 'ecologies' and thus a different relative importance of various limiting environmental conditions (de Roos and Persson 2013). ONS are especially well-known in species with complex life cycles such as insects and amphibians (Werner and Gilliam 1984). Among animals with less complex life cycles, ONS are less obvious but often occur as well, especially in fish and reptiles, if only for the simple reason that young are smaller than adults, and body size correlates with predation

- <sup>4</sup> NIOZ Royal Netherlands Institute for Sea Research, Department of Coastal Systems, and Utrecht University, Den Burg, Texel, The Netherlands
- Cornell Lab of Ornithology, Cornell University, 159 Sapsucker Woods Road, Ithaca, NY 14850, USA
- Wageningen Environmental Research, Wageningen Univ. and Research, Wageningen, The Netherlands
- Department of Theoretical and Computational Ecology, Institute for Biodiversity and Ecosystem Dynamics (IBED), Univ. of Amsterdam, Amsterdam, The Netherlands

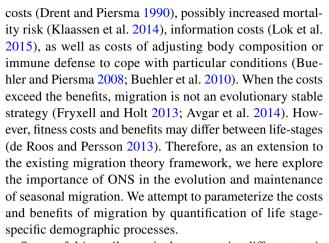


risk (Sinclair et al. 2003; McLeay et al. 2009), dietary range (Matich et al. 2019), stress resistance (Xu and Ji 2006) and many other physiological and ecological constraints (Peters 1983). Yet even in birds and mammals ONS may occur when specific adaptive traits need time to develop, for example salt glands (Hannam et al. 2003; Gutiérrez 2014) or muscular gizzards to crush hard food items (Hannam et al. 2003; van Gils et al. 2003; van den Hout et al. 2014).

Another widespread biological phenomenon is migration, the persistent movement with directional bias, usually over larger spatial scales (Fryxell et al. 2011). The main factors that control demographic processes, i.e. survival and reproduction, are likely to vary with season and along the migratory trajectory (Piersma and Baker 2000; Taylor and Norris 2010). However, species undergoing ONS do not always migrate (Miller and Rudolf 2011; de Roos and Persson 2013; Rudolf and Rasmussen 2013; Preston et al. 2014; Sanchez-Hernandez et al. 2019) and migratory species do not all undergo ONS, for example cranes that despite some age-related size differences are exposed to the same predators, have basically the same diet and migrate together (Teitelbaum et al. 2016). Nevertheless, a move to environments which are suitable for specific life stages—such as immature stages—has been considered an ultimate reason for migration (Rasmussen et al. 2007; Fryxell et al. 2011). So far, the generality of this idea has been little explored.

## Migration and ontogenetic niche shifts

For an understanding of migration, it is an important question whether migratory decisions can be understood as driven by the ecological requirements of the adults alone, or whether the ecological constraints and requirements of immature stages (that is ONS) play a role as well. Migration has independently evolved multiple times in birds (Piersma et al. 2005), mammals (Avgar et al. 2014), fish (Goss et al. 1988; Roff 1988) and invertebrates (Roff and Fairbairn 2007). Most authors have considered seasonal migration primarily an adaptation for exploiting seasonal peaks in resource availability (Alerstam et al. 2003; Newton 2008; Dingle 2014). An alternative driver of migration which has recently been put forward, is the aim of organisms to maintain site fidelity to familiar productive breeding locations, with seasonality forcing a non-breeding departure from these locations (Winger et al. 2019). Modelling studies have suggested that seasonal migration rather than residency should be the rule rather than the exception, as long as at least two different habitats are available and accessible, which are associated with seasonal differences in fitness gains, and there exists density-dependent regulation (Holt and Fryxell 2011; Fryxell and Holt 2013; Somveille et al. 2018). However, migration comes with costs, including the energetic



Successful juvenile survival may require different environments than what is best for the survival of the reproductively active adults. As emphasized by the common finding that young birds can remain in the non-breeding environment for up to several years (van Dijk et al. 1990; McNeil et al. 1994; Summers et al. 1995), many avian migrants could potentially stay and survive year-round in their wintering grounds. Yet, as adults they undertake annual migrations to specific areas for their reproduction, which in some cases may decrease their own probability of survival but are a necessity for successfully producing offspring (Klaassen et al. 2014; Loonstra et al. 2019) (but see Leyrer et al. 2013; Conklin et al. 2017). The differences between environmental suitability for growing chicks and adults may also give rise to "conflicts" between the ecological and physiological requirements within a population of individuals at different life stages. This is shown by Arctic-breeding geese, for example, which often undertake long moult migrations once released from parental care due to nest failure or loss of dependent offspring, while successful parents are forced to moult on the breeding grounds (Reed et al. 2003). Conflicts between the optimal habitat for adults and juveniles can be overcome in different ways. Adults can, via extensive parental care, create a suitable environment for their young, as do altricial birds which actively feed their young to overcome the problem of lack of mobility and food catching capacity of their chicks (Starck and Ricklefs 1998). A disadvantage of this intense care-taking is the energetic cost involved, which may negatively affect adult survival and future reproduction (Daan et al. 1996). Another solution to provide offspring with a suitable environment is for the reproducing adults to move to habitats especially suitable for growing young.

Many insect and amphibian species have found intriguing solutions to the clear conflict between the ecological requirements of the terrestrial adults and the aquatic larvae. The conflicts between juvenile and adult requirements in these taxa are generally solved through metamorphosis (Brink et al. 2019). Since larvae are not provided with parental care, juveniles and adults have evolved to live in completely



different habitats, which can occur next to each other on small spatial scales (for example, a pond and its surrounding marsh vegetation) (Knight et al. 2005). However, for many vertebrates it is not possible for parents and young to occupy different ecosystems, since juveniles need an initial phase of parental nutrition and protection. In these cases, adults have to move towards an ecosystem which provides suitable physiological and ecological conditions for their young. Such habitats can be typically seasonal with peaked resource availability, often proposed as a main driver of migration, but also with suitable food, benign climatic conditions and relatively few predators for juveniles. Sometimes, these habitats can be found close-by. Eurasian curlews (Numenius arquata) in the UK use grasslands during reproduction, whereas outside the breeding season they use nearby mudflats as the main habitat (Durell 2000). However, when the best habitats for reproduction are far away, or have become spatially separated over evolutionary timescales, long-distance migration may evolve as a strategy that enables successful reproduction (Winkler et al. 2016). We propose that ONS can be an important explanation for the evolution and maintenance of such seasonal migrations between distant breeding and nonbreeding ranges.

In this paper, we present a scheme that encompasses the full annual cycle of migrants for different ontogenetic stages, such that the consequences of external factors acting differently on different ontogenetic stages can be adequately understood. We illustrate the usefulness of this scheme with a number of well-studied species, including birds, fish and mammals. On this basis we aim to show that the assignment of costs and benefits of migration to life stage components help us establish the presence and spatial location of external bottlenecks, like nutritional problems and risks (Buehler and Piersma 2008), and hence help predict population change under novel environmental conditions.

## A scheme to integrate ageand season-specific demographic rates

As a starting point we use the two-stage life cycle model proposed by de Roos and Persson (2013). We assume that a migratory range can be simplified into a breeding and a non-breeding habitat (Fig. 1). Note that for simplicity the phase of long-distance movement itself, i.e. when animals are en route and exposed to the vagaries of weather, currents and wind (Shamoun-Baranes et al. 2010; Gill et al. 2014), is taken out of the equation. The breeding and non-breeding habitats differ with respect to the external factors affecting vital rates. Thus, the adult-specific ecosystem context (assembly of external factors affecting a particular life stage) of the breeding range affects adult fecundity and survival, whereas the juvenile-specific ecosystem context affects the

survival, growth and development of juveniles before they migrate to the non-breeding range. Following migration, life stage-specific ecosystem contexts of the non-breeding range determine adult survival and further development of their young as sub-adults until they eventually mature into adults (Fig. 1). Often, sub-adults take more than a year to mature and survive in the non-breeding range before first migrating to the breeding grounds (Summers et al. 1995; Hockey et al. 1998).

The time needed to complete a full life cycle differs strongly between taxa. Seasonal migrants like many migrant amphibian, birds and mammal species, typically take one year to complete a full cycle of visiting the non-breeding and breeding range, whereas this may take many years for fish and reptile species with longer and sometimes unrepeated life cycles (Hedenström 2006; Southwood and Avens 2010; May 2013; Avgar et al. 2014; Sinsch 2014). Many migrating insect species complete a full migration cycle in several generations (Altizer et al. 2011; May 2013; Brattström et al. 2018). Nonetheless, the proposed scheme has enough generality to be applicable to a wide range of both seasonal migrants, which occupy different habitats during different seasons, and life cycle migrants, which utilize different habitats during different life stages.

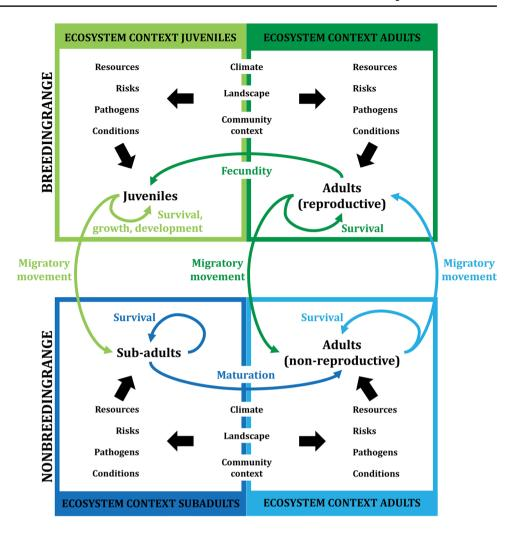
# Quantifying population dynamics of migrants with ontogenetic niche shifts

We suggest that the explicit consideration of ONS in demographic analyses is vital for understanding migratory systems. For this, the scheme presented in Fig. 1 needs to be translated into demographic models. Demographic data can then be used in matrix population models, which are a well-developed tool in analyzing population dynamics and can be used to detect what demographic processes are limiting population growth (Caswell 2001; Caswell et al. 2018). Matrix models have been used to study migratory species (Sillett and Holmes 2005; Dinsmore et al. 2010; Flockhart et al. 2015). In most cases however, breeding and non-breeding seasons are not considered separately, even though vital rates, like survival, may differ strongly between these seasons (but see Rushing et al. 2017), and a better approximation of what the limiting demographic processes as well as the causing factors are, can be achieved by considering time steps which are smaller than one year (Rakhimberdiev et al. 2015; Piersma et al. 2016).

A general model comprises four life stages (adult reproductive, adult non-reproductive, juveniles and sub-adults: see Fig. 2). A full cycle consists of five time steps, which can each be characterized by different matrices with vital rates (Fig. 2). The first time step is the early breeding season, when juveniles are produced. The second step represents the



Fig. 1 Scheme representing the life cycle of a migratory species. The inner circle shows the life stages (in black), the main life history processes (in color), in both the breeding and non-breeding range and the transition between the different life stages (colored arrows). The boxes represent the ecosystem contexts of the different life stages. These ecosystem contexts influences the life history processes through factors (connected to the life history stages with black arrows). The ecosystem context, and the factors within those, will differ for the different life stages (for instance, juveniles in the breeding range will perceive a different ecosystem context than the adults). The colour of the arrows and of the life history processes next to those indicates which ecosystem context is relevant for that life history process



phase in which juveniles are growing and developing. The third time step involves migration towards the non-breeding grounds. The fourth step comprises the non-breeding season. The final stage involves migration of adults towards the breeding grounds (Fig. 2).

## **Empirical examples**

The migratory systems of the full migrants dark-bellied brent goose (*Branta bernicla bernicla*), humpback whale (*Megaptera novaeangliae*) and Pacific salmon (*Oncorhynchus* sp.) are all well-studied and characterized by the large differences between the breeding and non-breeding range. The examples come from the worlds of birds, mammals and fish and differ not only in their mode of movement (flying and swimming), but also in their type of migration and degree of parental care. Whereas brent goose and humpback whale migrate seasonally and show parental care, Pacific salmon only return to their breeding range once without exhibiting parental care. To show the generality of the proposed

scheme, we will now apply it to these three distinct taxa and map which costs (factors which negatively affect vital rates) and benefits (factors which positively affect vital rates) are associated with the different life stages during the different seasons (Table 1).

#### **Dark-bellied brent goose**

This herbivorous bird has its breeding range on the tundra in Siberia, whereas its non-breeding range consists of coastal temperate Europe (Ebbinge et al. 1999; Ganter 2000; Green et al. 2002). The adults arrive on the breeding grounds when these are still frozen, covered in snow and without accessible food (Ebbinge and Spaans 1995) and incur substantial risk and cost to increase the survival chances of their young, which especially benefit strongly from the non-saline conditions, because of undeveloped salt glands (Stolley et al. 1999), the high quality food (Richman et al. 2015), the long days (Eichhorn et al. 2019) and possibly the low pathogen load of the breeding range (Buehler et al. 2009) (Fig. S1). Only later in the breeding season adults may benefit from



Fig. 2 Outline of how our conceptual framework can be captured in a matrix population model. The model has five time steps to describe a whole migratory life cycle. The second column shows in color the part of the life cycle which is associated with the time step indicated in the first column. The vital rates are noted like  $a_{\rm vx}$ , which indicated the rate with which individuals transition from stage x to stage y, or in case of reproduction, the contribution of stage x to stage y. The "non-active" parts of the life cycle are presented in grey. The third column shows the associated matrix formulation to calculate numbers of juveniles (J), subadults (S), reproductive adults (R) and non-reproductive adults (N) at any time step for a migratory population

Time step	Life history processes	Population dynamics	
1	Fecundity $(a_{gR})$ Adults $(a_{gR})$ Adults $(a_{gR})$ Survival, $(a_{gR})$ Survival $(a_{gR})$ Migration $(a_{gR})$ Survival $(a_{gR})$ Survival $(a_{gR})$ Survival $(a_{gR})$ Survival $(a_{gR})$ Adults $(a_{gR})$ Maturation $(a_{gR})$ Adults $(a_{gR})$ Maturation $(a_{gR})$ Maturation $(a_{gR})$	$\begin{bmatrix} J_1 \\ S_1 \\ R_1 \\ N_1 \end{bmatrix} = \begin{pmatrix} 0 & 0 & a_{JR} & 0 \\ 0 & a_{SS} & 0 & 0 \\ 0 & 0 & a_{RR} & 0 \\ 0 & 0 & 0 & 0 \end{pmatrix} \begin{bmatrix} J_0 \\ S_0 \\ R_0 \\ N_0 \end{bmatrix}$	
2	Fecundity $(a_{jR})$ Adults $(a_{jR})$ Adults $(a_{jR})$ Feroductive $(R)$ Survival $(a_{jR})$ Migration $(a_{jR})$ Survival $(a_{jR})$ Survival $(a_{jR})$ Survival $(a_{jR})$ Survival $(a_{jR})$ Adults $(a_{jR})$ Adults $(a_{jR})$ Migration $(a_{jR})$ Survival $(a_{jR})$ Adults $(a_{jR})$ Maturation $(a_{jR})$ Maturation $(a_{jR})$	$\begin{bmatrix} J_2 \\ S_2 \\ R_2 \\ N_2 \end{bmatrix} = \begin{bmatrix} a_{JJ} & 0 & 0 & 0 \\ 0 & a_{SS} & 0 & 0 \\ 0 & 0 & a_{RR} & 0 \\ 0 & 0 & 0 & 0 \end{bmatrix} \begin{bmatrix} J_1 \\ S_1 \\ R_1 \\ N_1 \end{bmatrix}$	
3	Fecundity $(a_{jR})  \text{Adults}$ $(a_{jR})  \text{Adults}$ $(a_{jR})  \text{Foroductive } (R)$ $(a_{jR})  \text{Survival}$ $(a_{jR})  \text{Survival}$ $(a_{jR})  \text{Migration}$ $(a_{jR})  \text{Migration}$ $(a_{jR})  \text{Migration}$ $(a_{jR})  \text{Migration}$ $(a_{jR})  \text{Migration}$ $(a_{jR})  \text{Adults}$ $(a_{jR})  \text{Adults}$ $(a_{jR})  \text{Adults}$ $(a_{jR})  \text{Migration}$ $(a_{jR})  Mig$	$\begin{bmatrix} J_3 \\ S_3 \\ R_3 \\ N_3 \end{bmatrix} = \begin{bmatrix} 0 & 0 & 0 & 0 \\ a_{SJ} & a_{SS} & 0 & 0 \\ 0 & 0 & 0 & 0 \\ 0 & 0 & a_{NR} & 0 \end{bmatrix} \begin{bmatrix} J_2 \\ S_2 \\ R_2 \\ N_2 \end{bmatrix}$	
4	Fecundity $(a_{jR})  \text{Adults}$ $(a_{jR})  \text{Adults}$ $(a_{jR})  \text{For oductive } (R)$ $(a_{jR})  \text{Survival}$ $(a_{jR})  \text{Survival}$ $(a_{jR})  \text{Migration}$ $(a_{jR})  \text{Migration}$ $(a_{jR})  \text{Migration}$ $(a_{jR})  \text{Migration}$ $(a_{jR})  \text{Migration}$ $(a_{jR})  \text{Migration}$ $(a_{jR})  \text{Adults}$ $(a_{jR})  \text{Adults}$ $(a_{jR})  \text{Adults}$ $(a_{jR})  \text{Migration}$ $(a_{jR})  Mi$	$\begin{bmatrix} J_4 \\ S_4 \\ R_4 \\ N_4 \end{bmatrix} = \begin{pmatrix} 0 & 0 & 0 & 0 \\ 0 & a_{SS} & 0 & 0 \\ 0 & 0 & 0 & 0 \\ 0 & a_{NS} & 0 & a_{NN} \end{pmatrix} \begin{bmatrix} J_3 \\ S_3 \\ R_3 \\ N_3 \end{bmatrix}$	
5	Fecundity $(a_{fR})$ Adults $(a_{fR})$ Adults $(a_{fR})$ Adults $(a_{fR})$ Survival $(a_{fR})$ Survival $(a_{fR})$ Migration $(a_{fR})$ Survival $(a_{fR})$ Survival $(a_{fR})$ Survival $(a_{fR})$ Survival $(a_{fR})$ Adults $(a_{fR})$ Adults $(a_{fR})$ Adults $(a_{fR})$ Maturation $(a_{fR})$	$\begin{bmatrix} J_5 \\ S_5 \\ R_5 \\ N_5 \end{bmatrix} = \begin{bmatrix} 0 & 0 & 0 & 0 \\ 0 & a_{SS} & 0 & 0 \\ 0 & 0 & 0 & a_{RN} \\ 0 & 0 & 0 & 0 \end{bmatrix} \begin{bmatrix} J_4 \\ S_4 \\ R_4 \\ N_4 \end{bmatrix}$	

the Arctic conditions, especially during their annual wing-moult, when they are temporarily flightless (Ebbinge et al. 1999). Costs affecting both adults and young in the breeding range include the high predation rates by e.g. Arctic foxes, Taimyr gulls and snowy owls, even though the exact predation pressure depends on the lemming cycle (Summers 1986; Ebbinge and Spaans 2002; de Fouw et al. 2016). In its coastal temperate non-breeding range, brent geese utilize different habitats, ranging from seagrass beds to lower salt marshes to coastal agricultural fields (Dokter et al. 2018). Especially adult brent geese, with active salt glands, profit from the saline conditions, which provide high-quality salt

marsh plants, seagrasses (*Zostera* spp.) and seaweeds (*Ulva* spp.) (Ponsero et al. 2009; Fokkema et al. 2016), little competition with other herbivores (Fox 1996; Percival and Evans 1997), and potentially few parasites and pathogens (Piersma 1997; Figuerola 1999).

#### **Humpback whale**

Humpback whales breed in warm equatorial waters and spend their summer in its non-breeding range, consisting of the Arctic oceans (Clapham 1996). The juveniles profit from the warm conditions in the breeding range, which reduce



Table 1 Summary of the benefits (B) and costs (C) for brent goose, humpback whale and pacific salmon of the different life stages on different spatial locations

Life stage	Spatial location	Brent goose	Humpback whale	Pacific salmon
Juvenile	Breeding range	Arctic tundra B: high quality, non-saline plants (developing salt glands), long days, low pathogen load C: high predation by e.g. Arctic fox	Equatorial waters B: warm waters (development of thermoregulatory system), less predation by killer whale	Freshwater streams B: non-saline conditions (developing salt tolerance), invertebrate availability C: predation by fish (e.g. trout), avian predators (e.g. kingfisher) and mammals (e.g. otter)
Sub-adult	Non-breeding range	European estuaries B: mild winter, family support C: saline conditions, food depletion	Arctic waters B: high food availability C: more predation by killer whale, cold waters	Oceans B: krill, invertebrates C: predation by avian predators (e.g. cormorant), fish (e.g. shark) and marine mammals (e.g. seal), pathogens (e.g. sea lice), fishing
Adult	Breeding range	Arctic tundra B: high quality food, long days C: too early arrival: no food available yet	Equatorial waters C: no food available	Freshwater streams C: predation by e.g. bears
	Non-breeding range	European estuaries B: mild winter C: seagrass decline	Arctic waters B: high food availability	Oceans B: fish, krill C: predation by avian predators, fish and marine mammals, pathogens, fishing

thermoregulatory costs, and from low predation pressure by killer whales, while feeding from the fat reserves of their parents (Fig. 3). Contrastingly, the adults strongly deplete their energetic reserves in the breeding range, and hence pay energetic costs: there is no food available, and thus the adults rely solely on their fat reserves (Clapham 1996), making them a typical example of a 'capital breeder' (Drent and Daan 1980). Furthermore, intense mating competition forces the females to shallow waters, involving the risk of stranding (Craig et al. 2014).

During the non-breeding season in the rich Arctic oceans, humpbacks can build large fat stores, since large amounts of fish and krill are available (Ryan et al. 2014). However, especially for the sub-adults, the non-breeding range comes with costs including predation pressure by killer whales (McCordic et al. 2014) and relatively cold conditions, which require a thick fat layer to survive.

#### **Pacific salmon**

Pacific salmon complete one migratory cycle in their lifetime. After hatching in their freshwater breeding range, they subsequently migrate to the marine non-breeding range and eventually return after several years as adults to the breeding range, where they die after spawning (Schindler et al. 2003; Altizer et al. 2011; Keefer and Caudill 2014; Schindler 2019) (Fig. S2). Apart from the salmon being a keystone species for the ecosystems of freshwater streams and the surrounding terrestrial systems (Willson and Halupka 1995; Helfield

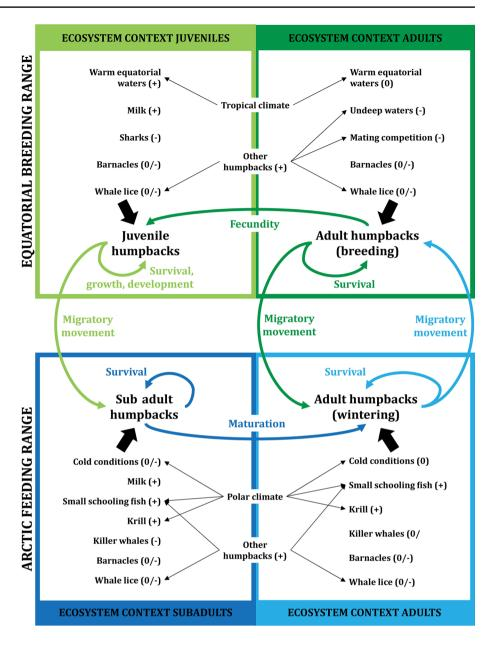
and Naiman 2006; Subalusky and Post 2019), the conditions provided by the freshwater breeding grounds are essential to the juveniles. The fact that they are still developing their salt tolerance has been suggested as the main reason for this (McCormick 1994). Costs in the breeding range include high predation pressure by fish, avian and mammalian predators (Metcalfe et al. 1999).

In the non-breeding range, sub-adults first remain in brackish estuaries, where they further develop into adult salmon (MacFarlane and Norton 2002; Hanson et al. 2013). Adults utilize the open oceans, where they benefit from the presence of food sources, as krill, fish and squid (Keeley and Grant 2001; Bargu et al. 2002; Aydin et al. 2005). Costs include predation by avian predators, fish species and marine mammals (Tasker et al. 2000; Hauser et al. 2008; Williams et al. 2011; Carlisle et al. 2015).

The evolutionary origin of a migratory species can give insight in the processes driving the migration patterns. Whether the evolutionary origin of salmon and salmonids in general lies in the freshwater or marine habitat has been highly discussed, but most evidence now points towards a freshwater origin (Alexandrou et al. 2013; Zhivotovsky 2015). Within species of salmonids, like the brown trout (*Salmo trutta*), different strategies can coexist, with populations at higher latitudes more often migrating to marine environments, while this is less common at lower latitudes (McDowall 1997). At lower latitudes, freshwater rivers and lakes provide a food-rich environment, whereas tropical oceans are poor. On the other hand, at higher latitudes the



Fig. 3 Example life cycle of a marine mammal, the humpback whale. Humpback whales are a clear example of a species in which migration to the equatorial breeding range is mainly beneficial for the juveniles, which cannot cope with the cold conditions of the arctic feeding range. Adults do not profit from migration in terms of resources, since those are largely lacking in the warmer equatorial waters



marine environment is extremely rich. For adult Atlantic salmon (*Salmo salar*) evolving towards the use of oceans, instead of freshwater rivers and lakes is likely to have been beneficial from a food perspective (McDowall 1997). However, returning to freshwater environment for spawning is necessary, since the larvae have not evolved towards immediate tolerance to the saline environment (McCormick 1994), suggesting that ONS play an important role as driver of the migration patterns in salmon.

# A partial migrant: different strategies of the barnacle goose

The species we have considered in the examples above are all full long-distance migrants. However, the role of ONS in explaining migration can be further explored by comparing different strategies in partially migratory populations, which are composed of a mixture of resident and migratory individuals (Chapman et al. 2011). As a first step and a proof of concept (Fig. 2), we applied a preliminary analysis to detect the most successful current migration strategy and to establish the effect of using multiple habitats on different life stages of the barnacle goose. We chose this species since demographic data are available for three subpopulations with different migration strategies and because its ecology shows similarities to that of the brent goose, which we have presented as an example earlier, but lacks the non-migratory and short-distance migrant strategies and is still fully migratory.



Currently, the barnacle goose population wintering in The Netherlands and Germany consists of three subpopulations with different breeding strategies: the first, ancestral strategy, which was used by the entire population before the 1970s, involves long-distance migration to reach breeding grounds in the Russian Arctic (mainly Novaya Zemlya and Vaigach) (Larsson and Forslund 1994; van der Jeugd et al. 2009). The second strategy has emerged during rapid growth of the barnacle goose population in the 1970s and onwards and involves a much shorter migration and breeding at a former stop-over site in the Baltic (Larsson and Forslund 1994; van der Jeugd et al. 2009). Finally, the most recent strategy emerged in the 1980s and involves complete residency with birds breeding in their Dutch wintering grounds (van der Jeugd and Kwak 2017). Following our hypothesis, we would expect that the ecosystem context provided by high latitudes is crucial in maintaining the long-distance migratory strategy.

We used existing publications (Larsson and Forslund 1994; van der Jeugd and Larsson 1998; van der Jeugd et al. 2009; van der Jeugd 2013) in combination with some unpublished data to obtain the vital rates for the different subpopulations (see Supplement for details). Because the studies we used to establish the vital rates were not set up to fit our model, information on certain vital rates, for example survival, was not available for all the time steps separately. Despite such issues, our analysis did reveal that overall the Russian subpopulation is growing slowly ( $\lambda = 1.034$  during 2003–2014), whereas the short-distance

migrants that migrate to the Baltic and the non-migratory population which remains in The Netherlands were growing rapidly during the periods they were studied ( $\lambda = 1.157$ for the Baltic subpopulation in 1984–2001 and  $\lambda = 1.139$ for the Dutch subpopulation in 2004–2012). The differences in the population growth are caused by differences in the partial vital rates and match population growth rates based on counts in the referred periods remarkably well. Meanwhile, the growth rate of the relatively recently established short-distance migrant population has declined, and we also expect the growth rate of the resident population to decline and approach 1 because of density-dependence on the breeding grounds. However, despite a currently lower population growth rate, the long-distance migratory strategy was characterized by a higher survival of chicks during the pre-fledging phase, offset by lower survival during later stages (Fig. 4). The population growth rate of the long-distance migrants was also much less sensitive to changes in juvenile survival  $(a_{ii})$  than the resident and short-distance migrants (Table S1). This fits our expectation that juveniles benefit most from the conditions in the high-latitudinal breeding range and also is in line with the green wave hypothesis, which predicts higher quality food for birds which migrate northwards along with the early spring quality peak of the vegetation (van der Graaf et al. 2006; Kolzsch et al. 2015). Based on our analysis, the different populations are all viable, albeit at different rates, suggesting that the long-distance migratory strategy is so because of the advantages of the juveniles in the Arctic.

Fig. 4 Matrices for three different migration strategies in the barnacle goose. Data is obtained from literature (see supplementary methods and results). Lambda, the population growth rate, of the resident population is 1.139, that of the short distance migrating population is 1.157 and the Lambda of the long-distance migrating population is 1.034. These differences are caused by the differences in partial vital rates as can be seen from the values in the matrices

Time step	Resident (Dutch population)	Short-distance migration (Swedish population)	Long-distance migration (Russian population)
1	$\begin{bmatrix} J_1 \\ S_1 \\ R_1 \\ N_1 \end{bmatrix} = \begin{bmatrix} 0 & 0 & 2.515 & 0 \\ 0 & 0 & 0 & 0 \\ 0 & 0 & 0.97 & 0 \\ 0 & 0 & 0 & 0 \end{bmatrix} \begin{bmatrix} J_0 \\ S_0 \\ R_0 \\ N_0 \end{bmatrix}$	$\begin{bmatrix} J_1 \\ S_1 \\ R_1 \\ N_1 \end{bmatrix} = \begin{bmatrix} 0 & 0 & 2.315 & 0 \\ 0 & 0 & 0 & 0 \\ 0 & 0 & 0.991 & 0 \\ 0 & 0 & 0 & 0 \end{bmatrix} \begin{bmatrix} J_0 \\ S_0 \\ R_0 \\ N_0 \end{bmatrix}$	$\begin{bmatrix} J_1 \\ S_1 \\ R_1 \\ N_1 \end{bmatrix} = \begin{pmatrix} 0 & 0 & 1.955 & 0 \\ 0 & 0 & 0 & 0 \\ 0 & 0 & 0.988 & 0 \\ 0 & 0 & 0 & 0 \end{pmatrix} \begin{bmatrix} J_0 \\ S_0 \\ R_0 \\ N_0 \end{bmatrix}$
2	$\begin{bmatrix} J_2 \\ S_2 \\ R_2 \\ N_2 \end{bmatrix} = \begin{bmatrix} 0.119 & 0 & 0 & 0 \\ 0 & 0 & 0 & 0 \\ 0 & 0 & 0$	$\begin{bmatrix} J_2 \\ S_2 \\ R_2 \\ N_2 \end{bmatrix} = \begin{bmatrix} 0.127 & 0 & 0 & 0 \\ 0 & 0 & 0 & 0 \\ 0 & 0 & 0$	$\begin{bmatrix} J_2 \\ S_2 \\ R_2 \\ N_2 \end{bmatrix} = \begin{bmatrix} 0.153 & 0 & 0 & 0 \\ 0 & 0 & 0 & 0 \\ 0 & 0 & 0$
3	$\begin{bmatrix} J_3 \\ S_3 \\ R_3 \\ N_3 \end{bmatrix} = \begin{bmatrix} 0 & 0 & 0 & 0 \\ 0.963 & 0 & 0 & 0 \\ 0 & 0 & 0 & 0 \\ 0 & 0 & 0$	$\begin{bmatrix} J_3 \\ S_3 \\ R_3 \\ N_3 \end{bmatrix} = \begin{bmatrix} 0 & 0 & 0 & 0 \\ 0.94 & 0 & 0 & 0 \\ 0 & 0 & 0 & 0 \\ 0 & 0 & 0$	$\begin{bmatrix} J_3 \\ S_3 \\ R_3 \\ N_3 \end{bmatrix} = \begin{pmatrix} 0 & 0 & 0 & 0 \\ 0.63 & 0 & 0 & 0 \\ 0 & 0 & 0 & 0 \\ 0 & 0 & 0$
4	$\begin{bmatrix} J_4 \\ S_4 \\ R_4 \\ N_4 \end{bmatrix} = \begin{bmatrix} 0 & 0 & 0 & 0 \\ 0 & 0 & 0 & 0 \\ 0 & 0 &$	$\begin{bmatrix} J_4 \\ S_4 \\ R_4 \\ N_4 \end{bmatrix} = \begin{bmatrix} 0 & 0 & 0 & 0 \\ 0 & 0 & 0 & 0 \\ 0 & 0 &$	$\begin{bmatrix} J_4 \\ S_4 \\ R_4 \\ N_4 \end{bmatrix} = \begin{bmatrix} 0 & 0 & 0 & 0 \\ 0 & 0 & 0 & 0 \\ 0 & 0 &$
5	$\begin{bmatrix} J_5 \\ S_5 \\ R_5 \\ N_5 \end{bmatrix} = \begin{bmatrix} 0 & 0 & 0 & 0 \\ 0 & 0 & 0 & 0 \\ 0 & 0 &$	$\begin{bmatrix} J_5 \\ S_5 \\ R_5 \\ N_5 \end{bmatrix} = \begin{bmatrix} 0 & 0 & 0 & 0 \\ 0 & 0 & 0 & 0 \\ 0 & 0 &$	$\begin{bmatrix} J_5 \\ S_5 \\ R_5 \\ N_5 \end{bmatrix} = \begin{bmatrix} 0 & 0 & 0 & 0 \\ 0 & 0 & 0 & 0 \\ 0 & 0 &$



### **Discussion**

The suggestion that migration may serve "to find suitable habitats for different life stages with markedly different physical needs and ecological constraints" has been put forward before (Fryxell et al. 2011), but without mentioning ONS specifically. Here we propose a scheme to evaluate the importance of ONS for our understanding of migration. The above empirical examples show the generality that conditions in the breeding range are beneficial for juveniles rather than for adults, in terms of abiotic conditions as found in humpback whales and salmons, or because of better quality food or higher food availability, for barnacle and brent geese. In brent geese, adults using more marine resources have a slower decline in body condition in winter than adults feeding more on terrestrial resources (Inger et al. 2010), and hence seem to profit from the saline conditions in their non-breeding range. In humpback whales, the adults can only feed in the nonbreeding range and in salmon adults also profit from the food availability provided by the marine environment. These commonalities confirm our hypothesis that ONS play a considerable role in the maintenance and evolution of migration and that migratory habitat decisions should therefore be viewed as a trade-off between what is suitable for juveniles and adults. This complements the longstanding idea of seasonal migration being mostly driven by organisms tracking resource peaks (Drent et al. 2003; van der Graaf et al. 2006). Differences between life stages affect the spatial configuration of the fitness landscape and eventually cause species to migrate over long distances. Furthermore, understanding the costs and benefits associated with different life stages will be critical for understanding current migration systems and their development under global change.

Parameterization of the matrix population model requires detailed data, which may not be fully available or complete for populations of interest. If data are not available for all time steps, larger steps could in theory be made. For example, rather than calculating fecundity  $(a_{jr})$  and juvenile survival on the breeding grounds  $(a_{jj})$  separately, a combined measure such as the number of fledglings could be used. However, in order to analyze the relative benefits of migration and ONS, it is essential to separate a measure for reproduction on the breeding grounds from survival during the first migration and winter period.

Our general scheme can easily be extended to include other important factors which affect the demographic processes in migratory species. For example, we admit the importance of seasonal interactions and carry-over effects, which emerge when, for example, the non-breeding conditions may strongly influence the reproductive outcome during the next breeding season, as has been described for various migratory species (Norris and Marra 2007; Harrison et al. 2011; Senner et al. 2015). In such cases, a demographic process in the general scheme is partly explained by the ecosystem context of the current habitat and partly by that of the previous habitat during the previous season. Furthermore, the conditions on staging sites along the migration route have been shown to play a large role in the demography of migratory species (Baker et al. 2004; Rakhimberdiev et al. 2018). Including such staging sites is another possible extension of the general scheme.

Like other migratory species, the species in the empirical examples are increasingly affected by global change (Chaparro-Pedraza and de Roos 2019). In brent geese traditional top reproductive years have become scarce; these were associated with peak lemming abundance in the tundra, resulting in breeding seasons with low predation pressure on birds, but lemming cycles are faltering because of less favourable snow conditions (Kausrud et al. 2008; Gilg et al. 2009; Nolet et al. 2013). In barnacle geese, a reduction in gosling survival is found due to an increase in phenological mismatches between the moment of peak food availability and hatch in earlier springs (Lameris et al. 2018). In salmon, higher temperatures result in faster growth and development, but lower survival and reproduction when temperatures increase too much (Crozier et al. 2008). For humpback whales, higher temperatures will cause an even lower food availability in the equatorial waters due to increased extinction rates (Jones and Cheung 2015).

In order to make predictions about migratory system of a species, the different strategies that a species is currently using or could potentially use should be compared, like we did for barnacle geese. The non-migratory strategy in that example lacks the migration steps and as a consequence, survival is higher during this time step. The question is whether a species is doing equally well (or better) without the burden of migration but thereby losing the advantages of using different habitats that are spatially and ecologically separated. The explicit partitioning of vital rates into separate components for age-classes and ecosystem contexts, as we propose, and accurate parameterization of the accompanying matrix population models, may help to clarify how costs and benefits in different ecosystem contexts collectively drive migratory decisions.

Acknowledgements We thank Wilfred Alblas, Stefano Donegà, Lenze Hofstee and Jeroen Onrust for stimulating and facilitating the development of this paper, and Bob Holt and Simeon Lisovski for constructive comments. Published and unpublished data on vital rates of the three sub-populations of barnacle geese were available from long-term



studies in which Kjell Larsson, Pär Forslund and Konstantin Litvin were instrumental.

**Author contribution statement** HO and WF conceptualized the paper, all authors discussed the concept, HPJ and TKL made the calculations for the barnacle goose, WF drew the figures and wrote the paper with the input from all other authors, and final edits by BAN and TKL.

**Funding** This study was part of the "Metawad" project (WF 209925), funded by the Waddenfonds.

### **Compliance with ethical standards**

Conflict of interest The authors declare that they have no conflict of interest.

Open Access This article is licensed under a Creative Commons Attribution 4.0 International License, which permits use, sharing, adaptation, distribution and reproduction in any medium or format, as long as you give appropriate credit to the original author(s) and the source, provide a link to the Creative Commons licence, and indicate if changes were made. The images or other third party material in this article are included in the article's Creative Commons licence, unless indicated otherwise in a credit line to the material. If material is not included in the article's Creative Commons licence and your intended use is not permitted by statutory regulation or exceeds the permitted use, you will need to obtain permission directly from the copyright holder. To view a copy of this licence, visit http://creativecommons.org/licenses/by/4.0/.

#### References

- Alerstam T, Hedenström A, Åkesson S (2003) Long-distance migration: evolution and determinants. Oikos 103:247–260
- Alexandrou MA, Swartz BA, Matzke NJ, Oakley TH (2013) Genome duplication and multiple evolutionary origins of complex migratory behavior in Salmonidae. Mol Phylogenet Evol 69:514–523
- Altizer S, Bartel R, Han BA (2011) Animal migration and infectious disease risk. Science 331:296–302
- Avgar T, Street G, Fryxell JM (2014) On the adaptive benefits of mammal migration. Can J Zool 92:481–490
- Aydin KY, McFarlane GA, King JR, Megrey BA, Myers KW (2005) Linking oceanic food webs to coastal production and growth rates of Pacific salmon (*Oncorhynchus* spp.), using models on three scales. Deep Sea Res Part II Top Stud Oceanogr 52:757–780
- Baker AJ, Gonzalez PM, Piersma T, Niles LJ, S dL do Nascimento I, Atkinson PW, Collins P, Clark NA, Minton CDT, Peck MK, Aarts G (2004) Rapid population decline in red knots: fitness consequences of decreased refuelling rates and late arrival in Delaware Bay. Proc R Soc B 271:875–882
- Bargu S, Powell CL, Coale SL, Busman M, Doucette GJ, Silver MW (2002) Krill: a potential vector for domoic acid in marine food webs. Mar Ecol Prog Ser 237:209–216
- Brattström O, Shapoval A, Wassenaar LI, Hobson KA, Åkesson S (2018) Geographic origin and migration phenology of European red admirals (*Vanessa atalanta*) as revealed by stable isotopes. Mov Ecol 6:25
- Buehler DM, Piersma T (2008) Travelling on a budget: predictions and ecological evidence for bottlenecks in the annual cycle of long-distance migrants. Phil Trans R Soc B 363:247–266

- Buehler DM, Tieleman BI, Piersma T (2009) Bottlenecks, budgets and immunity: the possibility of immune strategies in long distance migrant birds. Integr Comp Biol 49:E22–E22
- Buehler DM, Tieleman BI, Piersma T (2010) How do migratory species stay healthy over the annual cycle? A conceptual model for immune function and for resistance to disease. Integr Comp Biol 50:346–357
- Carlisle AB, Goldman KJ, Litvin SY, Madigan DJ, Bigman JS, Swithenbank AM, Kline TC Jr, Block BA (2015) Stable isotope analysis of vertebrae reveals ontogenetic changes in habitat in an endothermic pelagic shark. Proc R Soc B 282:20141446
- Caswell H (2001) Matrix population models: construction, analysis and interpretation, 2nd edn. Sinauer Associates Sunderland, Massachusetts
- Caswell H, Vries Cd, Hartemink N, Roth G, Daalen SHv (2018) Age × stage-classified demographic analysis: a comprehensive approach. Ecol Monogr 88:560–584
- Chaparro-Pedraza PC, de Roos AM (2019) Environmental change effects on life-history traits and population dynamics of anadromous fishes. J Anim Ecol 88:1178–1190
- Chapman BB, Brönmark C, Nilsson JÅ, Hansson LA (2011) The ecology and evolution of partial migration. Oikos 120:1764–1775
- Clapham PJ (1996) The social and reproductive biology of humpback whales: an ecological perspective. Mammal Rev 26:27–49
- Conklin JR, Senner NR, Battley PF, Piersma T (2017) Extreme migration and the individual quality spectrum. J Avian Biol 48:19–36
- Craig AS, Herman LM, Pack AA, Waterman JO (2014) Habitat segregation by female humpback whales in Hawaiian waters: avoidance of males? Behaviour 151:613–631
- Crozier LG, Hendry AP, Lawson PW, Quinn TP, Mantua NJ, Battin J, Shaw RG, Huey RB (2008) Potential responses to climate change in organisms with complex life histories: evolution and plasticity in Pacific salmon. Evol Appl 1:252–270
- Daan S, Deerenberg C, Dijkstra C (1996) Increased daily work precipitates natural death in the kestrel. J Anim Ecol 65:539–544
- de Roos AM, Persson L (2013) Population and community ecology of ontogenetic development. Monographs in Population Biology. Princeton University Press, Princeton
- de Fouw J, Bom RA, Klaassen RHG, Müskens GJDM, de Vries PP, Kokorev YI, Ebbinge BS, Nolet BA (2016) Breeding in a den of thieves: pros and cons of nesting close to egg predators. Ecosphere 7:e01353
- Dingle H (2014) Migration: the biology of life on the move, 2nd edn. Oxford University Press, Oxford
- Dinsmore SJ, Wunder MB, Dreitz VJ, Knopf FL (2010) An assessment of factors affecting population growth of the mountain plover. Avian Conserv Ecol 5(1):5
- Dokter AM, Fokkema W, Ebbinge BS, Olff H, van der Jeugd HP, Nolet BA (2018) Agricultural pastures challenge the attractiveness of natural saltmarsh for a migratory goose. J Appl Ecol 55:2707–2718
- Drent RH, Daan S (1980) The prudent parent: energetic adjustments in avian breeding. Ardea 68:225–252
- Drent R, Piersma T (1990) An exploration of the energetics of leapfrog migration in arctic breeding waders. In: Gwinner E (ed) Bird migration: physiology and ecophysiology. Springer Verlag, Berlin, pp 399–412
- Drent R, Both C, Green M, Madsen J, Piersma T (2003) Pay-offs and penalties of competing migratory schedules. Oikos 103:274–292
- Durell S (2000) Individual feeding specialisation in shorebirds: population consequences and conservation implications. Biol Rev 75:503–518
- Ebbinge BS, Spaans B (1995) The importance of body reserves accumulated in spring staging areas in the temperate zone for



breeding in dark-bellied brent geese (*Branta bernicla-bernicla*) in the high Arctic. J Avian Biol 26:105–113

- Ebbinge BS, Spaans B (2002) How do brent geese (Branta b. bernicla) cope with evil? Complex relationships between predators and prey. J Ornithol 143:33–42
- Ebbinge BS, Berrevoets C, Clausen P, Ganter B, Günther K, Koffijberg K, Mahéo R, Rowcliffe M, StJoseph AKM, Südbeck P, Syroechkovskiy EE (1999) Dark-bellied brent goose (Branta bernicla bernicla). In: Madsen J, Cracknell G, Fox AD (eds) Goose populations of the Western Palearctic. A review of status and distribution, vol 48. Wetlands International Publications, Ede, pp 284–297
- Eichhorn G, Enstipp MR, Georges J-Y, Hasselquist D, Nolet BA (2019) Resting metabolic rate in migratory and non-migratory geese following range expansion; go south, go low. Oikos 128:1424–1434
- Figuerola J (1999) Effects of salinity on rates of infestation of waterbirds by haematozoa. Ecography 22:681–685
- Flockhart DTT, Pichancourt JB, Norris DR, Martin TG (2015) Unravelling the annual cycle in a migratory animal: breeding-season habitat loss drives population declines of monarch butterflies. J Anim Ecol 84:155–165
- Fokkema W, de Boer W, van der Jeugd HP, Dokter A, Nolet BA, de Kok LJ, Elzenga JTM, Olff HO (2016) The nature of plant adaptations to salinity stress has trophic consequences. Oikos 125:804–811
- Fox AD (1996) Zostera exploitation by brent geese and wigeon on the Exe estuary, southern England. Bird Study 43:257–268
- Fryxell JM, Holt RD (2013) Environmental change and the evolution of migration. Ecology 94:1274–1279
- Fryxell JM, Milner-Gulland EJ, Sinclair ARE (2011) Introduction. In: Milner-Gulland EJ, Fryxell JM, Sinclair ARE (eds) Animal migration: a synthesis. Oxford University Press, Oxford, pp 1–3
- Ganter B (2000) Seagrass (*Zostera* spp.) as food for brent geese (*Branta bernicla*): an overview. Helgol Mar Res 54:63–70
- Gilg O, Sittler B, Hanski I (2009) Climate change and cyclic predatorprey population dynamics in the high Arctic. Glob Change Biol 15:2634–2652
- Gill RE Jr, Douglas DC, Handel CM, Tibbitts TL, Hufford G, Piersma T (2014) Hemispheric-scale wind selection facilitates bar-tailed godwit circum-migration of the Pacific. Anim Behav 90:117–130
- Goss MR, Coleman RM, McDowall RM (1988) Aquatic productivity and the evolution of diadromous fish migration. Science 239:1291–1293
- Green M, Alerstam T, Clausen P, Drent R, Ebbinge RS (2002) Darkbellied brent geese (*Branta bernicla bernicla*), as recorded by satellite telemetry, do not minimize flight distance during spring migration. Ibis 144:106–121
- Gutiérrez JS (2014) Living in environments with contrasting salinities: a review of physiological and behaviour responses in waterbirds. Ardeola 61:233–256
- Hannam KM, Oring LW, Herzog MP (2003) Impacts of salinity on growth and behavior of American avocet chicks. Waterbirds 26:119–125
- Hanson NN, Wurster CM, Todd CD (2013) Reconstructing marine life-history strategies of wild Atlantic salmon from the stable isotope composition of otoliths. Mar Ecol Prog Ser 475:249–266
- Harrison XA, Blount JD, Inger R, Norris DR, Bearhop S (2011) Carryover effects as drivers of fitness differences in animals. J Anim Ecol 80:4–18
- Hauser DDW, Allen CS, Rich HB Jr, Quinn TP (2008) Resident harbor seals (*Phoca vitulina*) in Iliamna Lake Alaska: summer diet and partial consumption of adult sockeye salmon (*Oncorhynchus nerka*). Aquat Mamm 34:303–309
- Hedenström A (2006) Scaling of migration and the annual cycle of birds. Ardea 94:399–408

Helfield JM, Naiman RJ (2006) Keystone interactions: salmon and bear in riparian forests of Alaska. Ecosystems 9:167–180

- Hockey PAR, Turpie JK, Velasquez CR, FitzPatrick P (1998) What selective pressures have driven the evolution of deferred northward migration by juvenile waders? J Avian Biol 29:325–330
- Holt RD, Fryxell JM (2011) Theoretical reflections on the evolution of migration. In: Milner-Gulland EJ, Fryxell JM, Sinclair ARE (eds) Animal migration: a synthesis. Oxford University Press, Oxford, pp 17–31
- Inger R, Harrison XA, Ruxton GD, Newton J, Colhoun K, Gudmundsson GA, McElwaine G, Pickford M, Hodgson D, Bearhop S (2010) Carry-over effects reveal reproductive costs in a long-distance migrant. J Anim Ecol 79:974–982
- Jones MC, Cheung WWL (2015) Multi-model ensemble projections of climate change effects on global marine biodiversity. ICES J Mar Sci 72:741–752
- Kausrud KL, Mysterud A, Steen H, Vik JO, Ostbye E, Cazelles B, Framstad E, Eikeset AM, Mysterud I, Solhoy T, Stenseth NC (2008) Linking climate change to lemming cycles. Nature 456:93–U93
- Keefer ML, Caudill CC (2014) Homing and straying by anadromous salmonids: a review of mechanisms and rates. Rev Fish Biol Fish 24:333–368
- Keeley ER, Grant JWA (2001) Prey size of salmonid fishes in streams, lakes, and oceans. Can J Fish Aquat Sci 58:1122–1132
- Klaassen RHG, Hake M, Strandberg R, Koks BJ, Trierweiler C, Exo K-M, Bairlein F, Alerstam T (2014) When and where does mortality occur in migratory birds? Direct evidence from longterm satellite tracking of raptors. J Anim Ecol 83:176–184
- Knight TM, McCoy MW, Chase JM, McCoy KA, Holt RD (2005) Trophic cascades across ecosystems. Nature 437:880–883
- Kolzsch A, Bauer S, de Boer R, Griffin L, Cabot D, Exo KM, van der Jeugd HP, Nolet BA (2015) Forecasting spring from afar? Timing of migration and predictability of phenology along different migration routes of an avian herbivore. J Anim Ecol 84:272–283
- Lameris TK, van der Jeugd HP, Eichhorn G, Dokter AM, Bouten W, Boom MP, Litvin KE, Ens BJ, Nolet BA (2018) Arctic geese tune migration to a warming climate but still suffer from a phenological mismatch. Curr Biol 28:2467–2473
- Larsson K, Forslund P (1994) Population dynamics of the Barnacle Goose (*Branta leucopsis*) in the Baltic area - density-dependent effects on reproduction. J Anim Ecol 63:954–962
- Leyrer J, Lok T, Brugge M, Spaans B, Sandercock BK, Piersma T (2013) Mortality within the annual cycle: seasonal survival patterns in Afro-Siberian Red Knots Calidris canutus canutus. J Ornithol 154:933–943
- Lok T, Overdijk O, Piersma T (2015) The cost of migration: spoonbills suffer higher mortality during trans-Saharan spring migrations only. Biol Lett 11:20140944
- Loonstra AJ, Verhoeven MA, Senner NR, Both C, Piersma T (2019) Adverse wind conditions during northward Sahara crossings increase the in-flight mortality of Black-tailed Godwits. Ecol Lett 22:2060–2066
- MacFarlane RB, Norton EC (2002) Physiological ecology of juvenile chinook salmon (*Oncorhynchus tshawytscha*) at the southern end of their distribution, the San Francisco Estuary and Gulf of the Farallones, California. Fish Bull 100:244–257
- Matich P, Kiszka JJ, Heithaus MR, Bourg BL, Mourier J (2019) Inter-individual differences in ontogenetic trophic shifts among three marine predators. Oecologia 189:621–636
- May ML (2013) A critical overview of progress in studies of migration of dragonflies (Odonata: Anisoptera), with emphasis on North America. J Insect Conserv 17:1–15
- McCordic JA, Todd SK, Stevick PT (2014) Differential rates of killer whale attacks on humpback whales in the North



Atlantic as determined by scarification. J Mar Biol Assoc U K 94:1311-1315

- McCormick SD (1994) Ontogeny and evolution of salinity tolerance in anadromous salmonids—hormones and heterochrony. Estuaries 17:26–33
- McDowall RM (1997) The evolution of diadromy in fishes (revisited) and its place in phylogenetic analysis. Rev Fish Biol Fish 7:443–462
- McLeay LJ, Page B, Goldsworthy SD, Ward TM, Paton DC (2009) Size matters: variation in the diet of chick and adult crested terns. Mar Biol 156:1765–1780
- McNeil R, Díaz MT, Villeneuve A (1994) The mystery of shorebird over-summering: a new hypothesis. Ardea 82:143–151
- Metcalfe NB, Fraser NHC, Burns MD (1999) Food availability and the nocturnal vs. diurnal foraging trade-off in juvenile salmon. J Anim Ecol 68:371–381
- Miller TEX, Rudolf VHW (2011) Thinking inside the box: community-level consequences of stage-structured populations.

  Trends Ecol Evol 26:457–466
- Newton I (2008) The migration ecology of birds. Academic Press, London
- Nolet BA, Bauer S, Feige N, Kokorev YI, Popov IY, Ebbinge BS (2013) Faltering lemming cycles reduce productivity and population size of a migratory Arctic goose species. J Anim Ecol 82:804–813
- Norris DR, Marra PP (2007) Seasonal interactions, habitat quality, and population dynamics in migratory birds. Condor 109:535-547
- Percival SM, Evans PR (1997) Brent geese (*Branta bernicla*) and *Zostera*; factors affecting the exploitation of a seasonally declining food resource. Ibis 139:121–128
- Peters RH (1983) The ecological implications of body size. Cambridge University Press, Cambridge
- Piersma T (1997) Do global patterns of habitat use and migration strategics co-evolve with relative investments in immunocompetence due to spatial variation in parasite pressure? Oikos 80:623–631
- Piersma T, Baker A (2000) Life history characteristics and the conservation of migratory shorebirds. In: Gosling LM, Sutherland WJ (eds) Behaviour and conservation. Cambridge University Press, Cambridge, pp 105–124
- Piersma T, Perez-Tris J, Mouritsen H, Bauchinger U, Bairlein F (2005) Is there a "migratory syndrome" common to all migrant birds? Ann N Y Acad Sci 1046:282–293
- Piersma T, Lok T, Chen Y, Hassell CJ, Yang H-Y, Boyle A, Slaymaker M, Chan Y-C, Melville DS, Zhang Z-W, Ma Z (2016) Simultaneous declines in summer survival of three shorebird species signals a flyway at risk. J Appl Ecol 53:479–490
- Ponsero A, Le Mao P, Yesou P, Allain J, Vidal J (2009) Ecosystem quality and natural heritage preservation: the case of the littoral eutrophication and the wintering of Brent Geese (*Branta bernicla bernicla*) in the bay of Saint-Brieuc (France). Rev Ecol Terre Vie 64:157–170
- Preston DL, Jacobs AZ, Orlofske SA, Johnson PTJ (2014) Complex life cycles in a pond food web: effects of life stage structure and parasites on network properties, trophic positions and the fit of a probabilistic niche model. Oecologia 174:953–965
- Rakhimberdiev E, van den Hout PJ, Brugge M, Spaans B, Piersma T (2015) Seasonal mortality and sequential density dependence in a migratory bird. J Avian Biol 46:332–341
- Rakhimberdiev E, Duijns S, Karagicheva J, Camphuysen CJ, Dekinga A, Dekker R, Gavrilov A, Ten Horn J, Jukema J, Saveliev A, Soloviev M, Tibbitts TL, van Gils JA, Piersma T, Castricum VRS (2018) Fuelling conditions at staging sites can mitigate Arctic warming effects in a migratory bird. Nature Comm 9:4263
- Rasmussen K, Palacios DM, Calambokidis J, Saborio MT, Dalla Rosa L, Secchi ER, Steiger GH, Allen JM, Stone GS (2007) Southern

- Hemisphere humpback whales wintering off Central America: insights from water temperature into the longest mammalian migration. Biol Lett 3:302–305
- Reed ET, Bety J, Mainguy J, Gauthier G, Giroux JF (2003) Molt migration in relation to breeding success in greater snow geese. Arctic 56:76–81
- Richman SE, Leafloor JO, Karasov WH, McWilliams SR (2015) Ecological implications of reduced forage quality on growth and survival of sympatric geese. J Anim Ecol 84:284–298
- Roff DA (1988) The evolution of migration and some life history parameters in marine fishes. Environ Biol Fishes 22:133–146
- Roff DA, Fairbairn DJ (2007) The evolution and genetics of migration in insects. Bioscience 57:155–164
- Rudolf VHW, Rasmussen NL (2013) Ontogenetic functional diversity: size structure of a keystone predator drives functioning of a complex ecosystem. Ecology 94:1046–1056
- Rushing CS, Hostetler JA, Sillett TS, Marra PP, Rotenberg JA, Ryder TB (2017) Spatial and temporal drivers of avian population dynamics across the annual cycle. Ecology 98:2837–2850
- Ryan C, Berrow SD, McHugh B, O'Donnell C, Trueman CN, O'Connor I (2014) Prey preferences of sympatric fin (*Balae-noptera physalus*) and humpback (*Megaptera novaeangliae*) whales revealed by stable isotope mixing models. Mar Mamm Sci 30:242–258
- Sanchez-Hernandez J, Nunn AD, Adams CE, Amundsen P-A (2019) Causes and consequences of ontogenetic dietary shifts: a global synthesis using fish models. Biol Rev 94:539–554
- Schindler DE (2019) The phenology of migration in an unpredictable world. J Anim Ecol 88:8–10
- Schindler DE, Scheuerell MD, Moore JW, Gende SM, Francis TB, Palen WJ (2003) Pacific salmon and the ecology of coastal ecosystems. Front Ecol Environ 1:31–37
- Senner NR, Conklin JR, Piersma T (2015) An ontogenetic perspective on individual differences. Proc R Soc B 282:20151050
- Shamoun-Baranes J, Leyrer J, van Loon E, Bocher P, Robin F, Meunier F, Piersma T (2010) Stochastic atmospheric assistance and the use of emergency staging sites by migrants. Proc R Soc B 277:1505–1511
- Sillett TS, Holmes RT (2005) Long-term demographic trends and density dependence in a breeding population. In: Greenberg R, Mara PP (eds) Birds of two worlds: the ecology and evolution of migration. Johns Hopkins University Press, Baltimore and London, pp 426–436
- Sinclair ARE, Mduma S, Brashares JS (2003) Patterns of predation in a diverse predator-prey system. Nature 425:288–290
- Sinsch U (2014) Movement ecology of amphibians: from individual migratory behaviour to spatially structured populations in heterogeneous landscapes. Can J Zool 92:491–502
- Somveille M, Rodrigues ASL, Manica A (2018) Energy efficiency drives the global seasonal distribution of birds. Nature Ecol Evol 2:962–969
- Southwood A, Avens L (2010) Physiological, behavioral, and ecological aspects of migration in reptiles. J Comp Physiol B Biochem Syst Environ Physiol 180:1–23
- Starck JM, Ricklefs RE (1998) Avian growth and development—evolution within the altricial-precocial spectrum. Oxford University Press, Oxford
- Stolley DS, Bissonette JA, Kadlec J, Coster D (1999) Effects of saline drinking water on early gosling development. J Wildl Manag 63:990–996
- Subalusky AL, Post DM (2019) Context dependency of animal resource subsidies. Biol Rev 94:517–538
- Summers RW (1986) Breeding production of dark-bellied brent geese (*Branta bernicla bernicla*) in relation to lemming cycles. Bird Study 33:105–108



Summers RW, Underhill LG, Prys-Jones RP (1995) Why do young waders in southern Africa delay their first return migration to the breeding grounds? Ardea 83:351–357

- Tasker ML, Camphuysen CJ, Cooper J, Garthe S, Montevecchi WA, Blaber SJM (2000) The impacts of fishing on marine birds. ICES J Mar Sci 57:531–547
- Taylor CM, Norris DR (2010) Population dynamics in migratory networks. Theor Ecol 3:65–73
- Teitelbaum CS, Converse SJ, Fagan WF, Bohning-Gaese K, O'Hara RB, Lacy AE, Mueller T (2016) Experience drives innovation of new migration patterns of whooping cranes in response to global change. Nature Comm 7:12793
- ten Brink H, de Roos AM, Dieckmann U (2019) The evolutionary ecology of metamorphosis. Am Nat 193:E116–E131
- van den Hout PJ, van Gils JA, Robin F, van der Geest M, Dekinga A, Piersma T (2014) Interference from adults forces young red knots to forage for longer and in dangerous places. Anim Behav 88:137–146
- van der Jeugd H (2013) Survival and dispersal in a newly-founded temperate barnacle goose (*Branta leucopsis*) population. Wildfowl 63:72–89
- van der Jeugd HP, Kwak A (2017) Management of a Dutch resident barnacle goose *Branta leucopsis* population: how can results from counts, ringing and hunting bag statistics be reconciled? Ambio 46:251–261
- van der Jeugd HP, Larsson K (1998) Pre-breeding survival of barnacle geese (*Branta leucopsis*) in relation to fledgling characteristics. J Anim Ecol 67:953–966
- van der Graaf SAJ, Stahl J, Klimkowska A, Bakker JP, Drent RH (2006) Surfing on a green wave - how plant growth drives spring migration in the barnacle goose (*Branta leucopsis*). Ardea 94:567–577
- van der Jeugd HP, Eichhorn G, Litvin KE, Stahl J, Larsson K, van der Graaf AJ, Drent RH (2009) Keeping up with early springs:

- rapid range expansion in an avian herbivore incurs a mismatch between reproductive timing and food supply. Glob Change Biol 15:1057–1071
- van Dijk AJ, de Roder FE, Marteijn ECL, Spiekman H (1990) Summering waders on the Banc d'Arguin, Mauritania: a census in June 1988. Ardea 78:145–156
- van Gils JA, Piersma T, Dekinga A, Dietz MW (2003) Cost-benefit analysis of mollusc-eating in a shorebird II. Optimizing gizzard size in the face of seasonal demands. J Exp Biol 206:3369–3380
- Werner EE, Gilliam JF (1984) The ontogenetic niche and species interactions in size-structured populations. Annu Rev Ecol Syst 15:393–425
- Williams R, Krkosek M, Ashe E, Branch TA, Clark S, Hammond PS, Hoyt E, Noren DP, Rosen D, Winship A (2011) Competing conservation objectives for predators and prey: estimating killer whale prey requirements for chinook salmon. PLoS ONE 6(11):e26738
- Willson MF, Halupka KC (1995) Anadromous fish as keystone species in vertebrate communities. Conserv Biol 9:489–497
- Winger BM, Auteri GG, Pegan TM, Weeks BC (2019) A long winter for the Red Queen: rethinking the evolution of seasonal migration. Biol Rev 94:737–752
- Winkler DW, Shamoun-Baranes J, Piersma T (2016) Avian migration and dispersal. In: Lovette IJ, Fitzpatrick JW (eds) Cornell Lab of ornithology handbook of bird biology, 3rd edn. Wiley, Chichester, pp 452–492
- Xu XF, Ji X (2006) Ontogenetic shifts in thermal tolerance, selected body temperature and thermal dependence of food assimilation and locomotor performance in a lacertid lizard (*Eremias brenchleyi*). Comp Biochem Physiol Part A Mol Integr Physiol 143:118–124
- Zhivotovsky LA (2015) Genetic history of salmonid fishes of the genus Oncorhynchus. Russ J Genet 51:491–505

