Social network analysis of a chimpanzee (Pan troglodytes) group in

captivity following the integration of a new adult member

Sergio Díaz¹, Lindsay Murray¹, Sam G. B. Roberts², Paul Rodway¹

¹ University of Chester, Chester, Cheshire, UK. CH1 4BJ. <u>s.gonzalezdiaz@chester.ac.uk</u>

² Liverpool John Moores University, Liverpool, Merseyside, UK. L3 5UG

Acknowledgments: We would like to thank the research team and the primate keepers at Chester Zoo for all their assistance with this research. We would like to thank two anonymous reviewers for their comments and recommendations on the manuscript. We would also like to thank Prof. Joanna M. Setchell for her comments and recommendations on the manuscript as the editor of the International Journal of Primatology.

Social network analysis of a chimpanzee (*Pan troglodytes*) group in captivity following the integration of a new adult member

Abstract

Management of primates in captivity often presents the challenge of introducing new individuals into a group, and research investigating the stability of the social network in the mediumterm after the introduction can help inform management decisions. We investigated the behavior of a group of chimpanzees (Pan troglodytes) housed at Chester Zoo, UK over 12 months (divided into three periods of four months) following the introduction of a new adult female. We recorded grooming, proximity, other affiliative behaviors and agonistic behaviors and used Social Network Analysis to investigate the stability, reciprocity and structure of the group, to examine the effect of rearing history on grooming network position and the role of sex in agonistic behavior. Both the grooming and agonistic networks correlated across all three periods, while affiliative networks correlated only between periods two and three. Males had significantly higher out-degree centrality in agonistic behaviors than females, indicating that they carried out agonistic behaviors more often than females. There was no significant difference in centrality between hand-reared and motherreared chimpanzees. Overall, the group structure was stable and cohesive during the first year after the introduction of the new female, suggesting that this change did not destabilize the group. Our findings highlight the utility of Social Network Analysis in the study of primate sociality in captivity, and how it can be used to better understand primate behavior following the integration of new individuals.

Keywords: Social Network Analysis, grooming, association, management, chimpanzees, rearing, sex

Introduction

Captive environments offer opportunities for researchers to study and understand primate behaviour, but they often also present numerous challenges (Hosey 2005). A common challenge in captive management of primates is the need to integrate new members into an established group. Research on new introductions in captivity is limited and often focuses on how these events inform management decisions (Brent *et al.* 1997). However, research investigating how new introductions affect the animals themselves in terms of group dynamics and social relationships is scarce.

Primate relationships are well-known for being stable over time (Koski *et al.* 2012), but group changes can potentially alter these relationships, disrupting the group stability (Flack *et al.* 2006). The introduction of new individuals can alter group dynamics by creating new connections that can disrupt the already established structure of the group. For example, a study on Sulawesi crested macaques (*Macaca nigra*) found that the introduction of a new male lead to a temporary increase in grooming among females of the group, although the grooming network reverted back to normal in the following ten weeks (Cowl *et al.* 2020). In addition to studying grooming networks, agonistic networks may be good indicators of disruptions after an introduction. For instance, integrations of adult male rhesus macaques (*Macaca mulata*) are considered successful if the male remains in the group for four weeks without significant behavioral problems (e.g. severe aggression to or from the females in the group; Rox *et al.* 2019).

Studying the stability of a group after an introduction requires a careful consideration of other factors that can affect the position of individuals in the social network, such as early social history (Suomi 1997), as these factors might be especially relevant during periods where new social ties are being formed. Rhesus macaques with a history of maternal deprivation show decreased social competence (Kempes *et al.* 2008) and often fail to reconcile after conflict (Kempes *et al.* 2009). Common marmosets (*Callithrix jacchus*) that received reduced early care show increased signs of stress and decreased social play later in life (Dettling *et al.* 2002). Social deprivation also has negative

effects in adult chimpanzees (Freeman *et al.* 2016; Murray 1998) and presents an additional challenge in the integration of gorillas (*Gorilla gorilla gorilla*) in captivity (Burks et al. 2001). Similarly, as agonistic behaviors are particularly relevant as indicators of group stability after introductions (Rox *et al.* 2019), it is important to consider the possible sex differences in aggression that some primate species are known to exhibit (Bernstein and Ehardt 1985, Fedigan and Baxter 1984, Kulik *et al.* 2015, Muller and Mitani 2005). Male capuchin monkeys (*Sapajus apella*), for example, display more frequent agonistic behaviours towards new individuals than females, usually shortly after the introduction but sometimes several days later (Cooper *et al.* 2001).

Social Network Analysis is a useful tool to investigate aspects of primate group structure such as reciprocity and stability over time and can also be used to inform the management of animals in captivity (Rose and Croft 2015). For example, high grooming reciprocity is a good predictor of lower aggressive outbreaks in rhesus macaques (McCowan *et al.* 2008). Similarly, grooming reciprocity is associated with decreased aggression in male Tibetan macaques (*Macaca thibetana*, Xia *et al.* 2013), while females tend to show higher reciprocity with other females of adjacent ranks (Xia *et al.* 2012). Grooming networks are known to be highly stable in rhesus macaques (Massen and Sterck, 2013) and female baboons (*Papio* sp, Silk *et al.* 2012), with some research showing that wild baboon groups remain stable after group changes, showing only a limited reduction in grooming degree in the first month after an adult leaves the group (Franz *et al.* 2015).

Chimpanzees are an important species to focus on for the measurement of response to change in the medium-term because they are a highly social species that live in multi-male, multi-female groups with high fission-fusion dynamics (Lehmann *et al.* 2007). Further, in the wild female chimpanzees leave their natal community to join neighbouring communities (Foerster *et al.* 2015; Lehman and Boesch, 2009; McCarthy *et al.* 2018). For resident females, the immigrant females provide more competition for feeding, whereas for resident males, immigrant females provide new opportunities for mating (Kahlenberg *et al.* 2008a). Female immigrants receive higher levels of

aggression than resident females (Kahlenberg *et al.* 2008b; Pusey *et al.* 2008), hold lower dominance ranks and have higher levels of physiological stress, as measured by cortisol (Kahlenberg *et al.* 2008a). Immigrant females form strong associations with adult males, which intervene to reduce the amount of aggression they receive (Kahlenberg *et al.* 2008a). Given that immigrant females have a large effect on patterns of sociality in the wild (Kahlenberg *et al.* 2008a; Kahlenberg *et al.* 2008b; Pusey *et al.* 2008), it is important to examine the impact of new adult females being introduced into a captive group. Thus, the aim of this study is to examine how the introduction of a new adult female into a captive group affects the stability of the group over the medium term, whilst also examining two other factors that affect patterns of sociality – early life history and sex.

Chimpanzees in captivity show strong group cohesion and distinct social roles, where each individual contributes to the overall group structure in a different way (Funkhouser et al. 2018; Kanngiesser *et al.* 2011). Group size has been found to relate to differences in personalities (Murray 1998), with those living in larger groups displaying higher levels of traits associated with positive characteristics – including sociability, gentleness and intelligence – in contrast to those housed in pairs or trios. Captive groups of chimpanzees are flexible and show stable structures during changes of environment (Koyama and Aureli 2019) and partial stability during changes in dominance (Koyama et al. 2017). The effects of rearing history in adult socialization are well studied in chimpanzees. Chimpanzees that have experienced deprived maternal contact and decreased social interactions manifest personality differences, including higher eccentricity (Murray 1998) and show reduced grooming later in life (Freeman and Ross 2014; Kalcher-Sommersguter et al. 2015). Although chimpanzees with different origins do not show significant differences in grooming centrality or network position in captivity (Levé et al. 2016; Rodrigues and Boeving 2019), group density is significantly affected by the removal of wild-born chimpanzees but not captive-born chimpanzees in simulated models (Levé et al. 2016). Sex differences in chimpanzee aggression are also well documented. Males initiate aggression more often than females (Muller 2002), although females that

recently immigrated into the group tend to receive more aggression from females than from males (Kahlenberg *et al.* 2008a).

In this study, we analyze social networks based on proximity, grooming, other affiliative behaviors and agonistic behaviors of the chimpanzee group at Chester Zoo, during the first year after the introduction of a new adult female. Studies often focus on grooming as the only affiliative behavior (Koyama *et al.* 2017; Levé *et al.* 2016) or include grooming in the affiliative network (Clark 2011), although some studies complement these with proximity networks (Clark 2011; Funkhouser et al. 2018). We investigated proximity, grooming and other affiliative behaviors (embrace, social play, begging, sharing food and sexual contact) separately to obtain a more detailed picture of patterns of affiliation in the group. We had three objectives: 1) to investigate the stability, reciprocity and cohesion of the social networks for grooming, affiliative and agonistic behaviors after the introduction of a new female in the group; 2) to investigate whether chimpanzees differed in their grooming centralities based on their early life histories, and 3) to test whether males and females differed in agonistic behavior.

Method

Study subjects and site

The study group consisted of 19 chimpanzees, seven males and 12 females, housed at Chester Zoo, UK. All ages and kin relations of the chimpanzees are known from zoo records; seven were hand-reared and the rest mother-reared (Table 1); reproduction was controlled with reproductive implants during the study.

Table 1. Chimpanzee subjects in a study of social networks at Chester Zoo, UK, 2017.

Name	Sex	Age*	Hours observed	Rearing history
Carlos	М	12	15	Mother-reared
Eric	Μ	14	17	Mother-reared

RUNNING TITLE: Social network of captive chimpanzees

Dylan	М	30	15	Mother-reared
Friday	М	41	16.7	Hand-reared
Nicky	М	48	15.7	Hand-reared
Wilson	Μ	49	15.7	Hand-reared
Boris	М	51	15.7	Hand-reared
Tina	F	8	15	Mother-reared
Patti	F	20	15.7	Mother-reared
Chrissie	F	21	16.3	Mother-reared
Vila	F	22	17	Mother-reared
Zee Zee	F	23	15.7	Mother-reared
Layla	F	25	15	Mother-reared
Alice	F	26	15.3	Mother-reared
Sally	F	29	15.7	Mother-reared
Sarah	F	31	15.3	Mother-reared
Mandy	F	40	17	Hand-reared
Farthing	F	42	16	Mother-reared
Rosie	F	44	16.7	Hand-reared

*Age at beginning of study in January 2017

The chimpanzee group has access to a 143 m², 12 m high round indoor enclosure, with off-show back beds, and a 2000 m² outdoor area which they use during the day (Koyama *et al.* 2017). The indoor enclosure contained a 9 m high metal structure with wooden platforms, nets and ropes as well as nets around the walls and ceiling. The outdoor enclosure contained vertical wooden poles connected with ropes as well as a variety of bushes and grass on the ground. Water was freely available at all times, and food including fruit, vegetables and primate pellets was provided 2-3 times a day. Hay was provided as nesting material every morning.

All the chimpanzees formed a single, well-established group. Two chimpanzees were born outside the group: Boris is wild-born and was integrated into the group in 1969 and Farthing was born in a different zoo and was integrated in 1984. No other chimpanzees had been introduced since 1984 and all other individuals were born at Chester Zoo. Vila arrived at the zoo in August 2015 with another adult female, Kiki, who subsequently passed away in October 2016. Vila was introduced gradually to the group in the off-show area under careful supervision by the keeper team before our study. We investigate the group structure from the moment when Vila was let into the indoor and outdoor zones

to associate freely with all group members in January 2017.

Data collection

We observed the group for 301 hours from January 2017 to December 2017. Observation sessions usually lasted four hours, between 10am and 3pm, during regular zoo opening times. Data collection consisted of 20-minute sessions using 1-minute instantaneous sampling to record grooming behaviors from or directed to the focal animal and individuals within arm's reach of the focal animal. We recorded all social interactions of all individuals *ad libitum* (Altmann 1974; Clark 2011). We defined behaviors using Clark's (2011) ethogram (Appendix 1). We chose focal individuals opportunistically from those who were clearly visible, and balanced observations to observe all individuals for a similar amount of time. We calculated inter-observer reliability between the main observer and two additional observers for state behaviors during the first month of data collection (Cohen's kappa k=0.83). We shared monthly reports of the observations of grooming, affiliative and agonistic behaviors, including sociograms and centrality measures, with the primate team at Chester Zoo.

Ethical Note

The study was approved by the Ethics Committee of the School of Psychology at the University of Chester and the Research Committee of Chester Zoo. The study required only observational data; no manipulation of the animals or their environment was needed, and we observed animals during their normal display hours at the zoo.

Data Availability

The datasets used and analyzed during the current study are available from the corresponding author on reasonable request.

Social Network Measures

We created four separate networks to analyze different aspects of the group structure: proximity, grooming, other affiliative behaviors, and agonistic networks. Grooming is widely used as an indicator of chimpanzee relationships (Koyama *et al.* 2017, Levé *et al.* 2016) and proximity is often used in addition to grooming in Social Network Analyses (Funkhouser *et al.* 2018; Kalcher-Sommersguter *et al.* 2015; Schel *et al.* 2013). Agonistic behaviors (Appendix 1) are commonly reported in management studies, particularly during integrations (Brent *et al.* 1997; Schel *et al.* 2013). Other affiliative behaviors are also commonly reported in Social Network Analyses (Clark 2011; Funkhouser *et al.* 2018) and the behaviors included in this affiliative network were embrace, social play, begging, sharing food and sexual contact (Appendix 1). We did not include grooming or proximity in the affiliative behaviors network, because we report these separately. Each network had 19 rows and 19 columns, representing the 19 total focal chimpanzees, with a total of 342 dyads.

We used simple ratio indices ranging 0–1 to quantify the amount of time spent together or the amount of interaction between individuals while accounting for different observation times. We used these indices to create an undirected (symmetrical) proximity matrix and a directed (asymmetrical) grooming matrix (Whitehead and James 2015). We used half-weight ratio indices, also ranging 0-1, as a more conservative estimate of association to create directed (asymmetrical) matrices for affiliative and agonistic interactions (Farine and Whitehead 2015).

We calculated in-degree (mean value of interactions received) and out-degree (mean value of interactions given) to assess how well connected each individual was (Rose and Croft 2015). We also calculated betweenness centrality (the number of times the focal is in the shortest path connecting two other nodes), to determine which individuals are important in keeping the group connected (Rose and Croft 2015). Degree is useful to measure which individuals have strong direct connections in the network, while betweenness allows the identification of individuals that play an important role in connecting isolated members of the group (Kanngiesser *et al.* 2010; Koyama and Aureli 2019). Both

measures work well with weighted data in both directed and undirected networks (Borgatti *et al.* 2013). We calculated all centrality measures using UciNet 6.627 (Borgatti *et al.* 2002).

Data analysis

Network stability

We explored changes in the group structure by dividing the 12 month data collection period into three time periods of four months each: January to April, May to August and September to December. Studies have used this approach with this group of chimpanzees to examine network stability over time (Koyama *et al.* 2017). We calculated Quadratic Assignment Procedure (QAP) correlations in R v. 3.6.1 (<u>https://www.R-project.org</u>) with the interface RStudio 3.5.1 (http://www.rstudio.com) using the package "sna" to test the consistency of grooming, affiliative and agonistic behaviors across the three time periods. This procedure correlates two matrices by modifying them into two columns and calculating Pearson's *r* between them. It creates a set number of random permutations with the rows and columns of the matrices to create a distribution to compare with the correlation obtained to calculate the significance of the correlation. The *p*-value is calculated by determining the proportion of times that the random correlations are larger than the observed correlation. All analyses used 5000 permutations and an alpha value of 0.05.

Network reciprocity and sub-group detection

We analyzed network reciprocity in grooming, agonistic behaviors and affiliative behaviors using Mantel Z-tests with the "ape" package in R v. 3.6.1 (<u>https://www.R-project.org</u>) using RStudio 3.5.1. (http://www.rstudio.com) Mantel Z-tests are a permutation-based procedure used to detect reciprocity in behaviors, obtaining a matrix correlation coefficient by correlating the non-diagonal elements of two matrices (Hemelrijk 1990).

We used hierarchical cluster analysis in UciNet 6.627 (Borgatti *et al.* 2002), using the average between pairs method, to create a dendrogram and detect sub-groups in the proximity matrix, and in the symmetrized grooming, agonistic and affiliative matrices. This algorithm detects the strongest similarity between two elements (for example, the two chimpanzees that have spent the most time in close proximity) and clusters them together. The software repeats this step until a single cluster represents the whole group, then provides Q coefficients to measure how well-defined the sub-groups are. Q coefficients with values of 0.3 or more indicate good divisions of the network into subgroups (Newman 2004).

Sex and rearing history differences

We calculated node-level permutation t-tests using the "coin" package in R v. 3.6.1 (https://www.R-project.org) using RStudio 3.5.1 (http://www.rstudio.com) to test for differences in the centrality indices of the grooming matrix between hand-reared and mother-reared chimpanzees, and for differences in the centrality indices of the agonistic matrix between males and females using an alpha value of 0.05. We used the package "effsize" to calculate the effect size using Cohen's d. We also used a permutation-based ANOVA (Symmetry Test) to further investigate differences across the three periods in Out-Degree (the mean value of agonistic behavior by the focal individual directed at other individuals) to study changes in agonistic behavior over time. We used post-hoc tests with adjusted *p*-values to control the false discovery rate (Benjamini and Hochberg 1995; Benjamini and Yekutieli 2001).

Results

Frequency of behaviors

Each chimpanzee was involved in a mean of 0.79 (SD 0.63) affiliative interactions per hour, and in a mean of 0.50 (SD 0.77) agonistic interactions per hour. Over the three time periods, chimpanzees spent a mean of 12.1% of their time grooming (SD 5.8%). Vila, the newly integrated chimpanzee, groomed reciprocally with Eric and received grooming from Rosie (Figure 1). Vila displayed affiliative ties to Tina, the youngest female in the group, and Dylan, the alpha male, who was central to both the affiliative and grooming networks (Figure 2). However, Vila was unconnected in the agonistic network because she did not receive, or give, strong agonistic behavior (Figure 3).

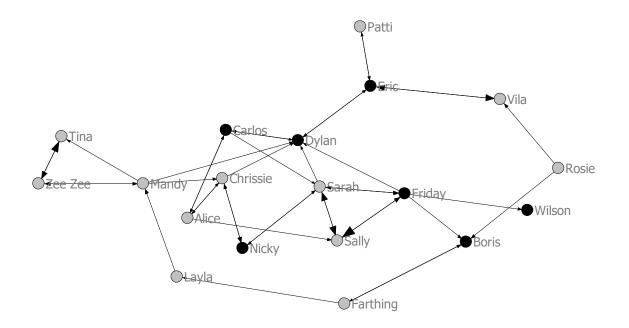


Figure 1: Grooming network over 12 months, showing strong grooming ties (one SD above the mean) for the chimpanzee group at Chester Zoo, UK (2017). Females are displayed in grey and males in black; arrowheads represent direction and strength.

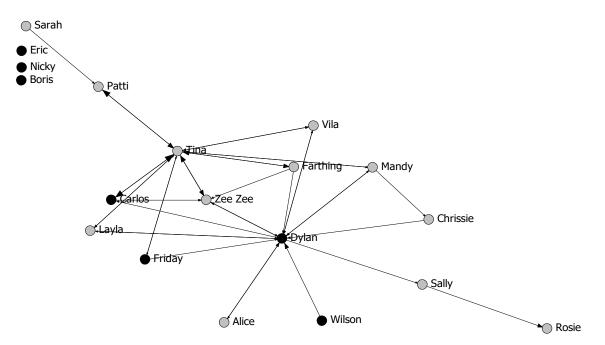


Figure 2: Affiliative network over 12 months, showing strong affiliative ties (one SD above the mean) for the chimpanzee group at Chester Zoo, UK (2017). Females are displayed in grey and males in black; arrowheads represent direction and strength

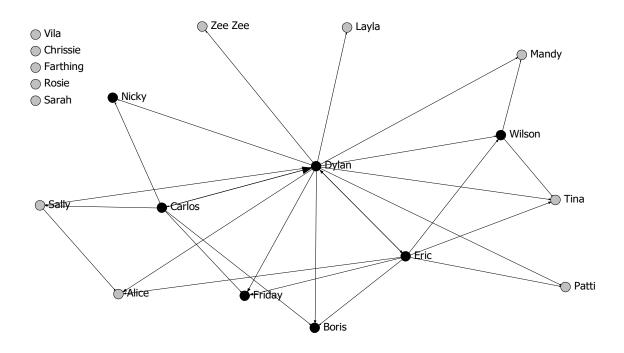


Figure 3: Agonistic network over 12 months, showing strong agonistic ties (one SD above the mean) for the chimpanzee group at Chester Zoo, UK (2017). Females are displayed in grey and males in black; arrowheads represent direction and strength.

Correlations between behaviors

For the full year, we found a significant positive QAP correlation between grooming and proximity (r= 0.595, P< 0.001, N= 342 dyads) but the correlations between grooming and affiliative behaviors (r= 0.119, P= 0.061, N= 342 dyads) and between grooming and agonistic behaviors (r= 0.064, P= 0.130, N= 342 dyads) were not statistically significant.

Correlations between time periods

We found significant positive QAP correlations for grooming between the first and second periods, and between the second and third periods (Table 2). For affiliative behaviors, we did not find a significant correlation between the first and second periods, but there was a significant positive correlation between the second and third periods. Finally, for agonistic behaviors, the QAP analysis found significant positive correlations between the first and second period, and between the second and third periods.

Table 2. Quadratic Assignment Procedure correlation coefficients between three time periods for grooming, affiliative and agonistic behaviors for the chimpanzee group at Chester Zoo, UK (2017). n= 342 dyads

	Grooming	Affiliative	Agonistic	
Periods 1 - 2	0.316**	0.081	0.319**	
Periods 2 - 3	0.415**	0.391**	0.411**	

** Indicates correlations significant at *p* < 0.01.

Network reciprocity

We found significant reciprocity in grooming (Mantel Z-test P< 0.001), agonistic behaviors (P< 0.044) and affiliative behaviors (P< 0.001), indicating that chimpanzees tended to reciprocate interactions.

Subgroup detection

Hierarchical cluster analysis did not detect a good division into subgroups in grooming (Q=0.228), although the adequacy of grooming clusters was close to the cut-off of Q>0.03. There were no good subgroups in proximity (Q=0.067), affiliative behaviors (Q=0.142) or agonistic behaviors (Q=0.011).

Rearing history

We did not find significant differences between hand-reared and mother-reared chimpanzees in outdegree (Permutation *t* test *Z*= -1.18, *P*= 0.251, *d*=0.59, Table 3), in-degree (*Z*= -1.40, *P*= 0.167, *d*=0.71, Table 3) or betweenness centrality (*Z*= -1.07, *P*= 0.292, *d*=0.53, Table 3), indicating that chimpanzees with different early life histories did not differ in the amount of grooming partners they had, or in their importance as interconnecting individuals between other members of the group (Table 3).

Table 3. Mean (and standard deviation) grooming centrality for hand-reared and mother-reared chimpanzees at Chester Zoo, UK (2017).

	Hand-reared	Mother-reared
Out-degree	0.10 (0.07)	0.13 (0.04)
In-degree	0.10 (0.04)	0.13 (0.04)
Betweenness	3.21 (2.55)	4.29 (4.72)

Sex differences

Table 4. Mean (and standard deviation) agonistic centrality by sex for the chimpanzee group at Chester Zoo, UK (2017).

	Males	Females
Out-degree	0.62 (0.66)	0.112 (0.11)
In-degree	0.40 (0.23)	0.241 (0.15)
Betweenness	17.07 (15.47)	12.54 (14.02)

Table 5. Mean (and standard deviation) out-degree by sex during three 4-month periods for the chimpanzee group at Chester Zoo, UK (2017).

	Males	Females
Period 1	3.29 (3.45)	1.08 (1.16)
Period 2	4.14 (5.43)	0.92 (1.16)
Period 3	7.86 (6.20)	2.58 (2.61)

The out-degree for agonistic behaviors was significantly higher in males than in females (*Z*=-2.29, *P*= 0.018, *d*=1.26, Table 4), indicating that males directed more agonistic behaviors at other individuals than females did, but we found no sex differences in in-degree (*Z*=-1.74, *P*= 0.077, *d*=0.88) or betweenness centrality (*Z*=-.67, *P*= 0.519, *d*=0.31) (Table 4), indicating that males and females did not differ in the amount of agonistic behavior received or directed to other individuals. We found a significant effect of time period on female agonistic out-degree (symmetry test *T*= 2.57, *P*= 0.027), but pairwise comparisons with adjusted *p* values revealed no significant differences between periods (Table 6). We also found a significant effect of time period s revealed no significant differences between periods was higher in period 3 than in periods 2 or 1 (Table 6).

Table 6. Adjusted *p* values for pairwise comparisons of out-degree in agonistic behavior between three 4 month time periods for the chimpanzee group at Chester Zoo, UK (2017).

	Females	Males
Periods 1 and 2	0.637	0.355
Periods 1 and 3	0.142	0.046*
Periods 2 and 3	0.087	0.046*

* Indicates significant corrected *p* values.

Discussion

We found that the grooming network and agonistic network were stable between the three 4-month study periods in this captive group of chimpanzees after the integration of a new adult female into the group. However, the network using other affiliative behaviors was only stable between the second and third periods. The three networks showed significant reciprocity, but we detected no subgroups in the group. There were no differences in grooming between hand-reared and motherreared chimpanzees. Finally, males performed significantly more agonistic behaviors than females with a large effect size, although there was no difference in in-degree, meaning that neither females nor males were more likely to be targeted in aggression, and betweenness centrality, which indicates that neither females not males were more likely to display agonistic behaviors towards less connected individuals. Moreover, male agonistic behavior increased significantly during the third 4-month period of the year.

The grooming network correlated moderately across the three 4-month time periods of the study, indicating that it was moderately stable during the first year after the integration of a new group member. Primate networks are highly stable over time (Franz *et al.* 2015; Massen and Sterck 2013) and our results indicate that chimpanzee grooming networks retain some stability during periods where the group undergoes changes, supporting previous findings that indicate that grooming networks in captive chimpanzees correlate between periods of dominance uncertainty (Koyama *et al.* 2017). The agonistic network of the group also showed moderate correlations across the three time periods. These results contrast with those found in a study showing that agonistic behavior reduced in the year following the integration of two chimpanzee groups (Schel *et al.* 2013). This difference in results can be explained by the fact that integrating two groups is a much bigger disruptor than integrating a single female, and it is possible that agonistic behavior increased particularly among male chimpanzees, as males show high intergroup aggression (Muller and Mitani 2005). Our results showed only a moderate correlation between the second and third time periods for affiliative behaviors, which

could be due to initial changes in the affiliative network in the first period, followed by more settled structure in the next two periods. However, the affiliative network in this study includes diverse behaviors such as play and sexual interactions and an alternative explanation for the lack of temporal stability between the first and second periods is that these affiliative behaviors serve different functions during these two periods. These results match those found in a study on dyadic interactions between newly introduced chimpanzees that showed how grooming could be observed early in the introduction but other affiliative behaviors such as play would appear later in the process (Brent *et al.* 1997). The lack of a significant correlation between the grooming network and the affiliative network highlights the need to consider grooming behaviors separately from other interactions and indicates that this approach might offer a more nuanced picture of primate groups.

The chimpanzee group at Chester Zoo shows high grooming reciprocity, with females reciprocating grooming even during periods of dominance instability (Koyama *et al.* 2017), and our results indicate that the group also shows reciprocity in other affiliative behaviors. Higher grooming reciprocity is associated with lower aggression rates in macaques (*Macaca nemestrina* Flack *et al.* 2006; *Macaca sylvanus* McCowan *et al.* 2008), which may reflect a positive overall group dynamic and could indicate that the integration of the new chimpanzee in the group is going well. Our results contrast with a study that did not find reciprocity in grooming in a sample of seven chimpanzees housed in a sanctuary (Funkhouser *et al.* 2018). This difference may have been because grooming reciprocity is higher among related than among unrelated chimpanzees (Fedurek and Dunbar 2009). The sanctuary animals were genetically unrelated (Funkhouser *et al.* 2018), whereas the chimpanzee group at Chester Zoo has several maternally-related individuals (Koyama *et al.* 2017). Our results support previous findings of reciprocity in agonistic interactions (Funkhouser *et al.* 2018). These data indicate that although some individuals are more central in the agonistic network (i.e. Dylan and Carlos), they do not dominate agonistic behaviors. However, it is important to consider that observations of agonistic behavior are often limited in captivity, particularly in big groups or in

situations with limited space to avoid interactions (Videan and Fritz 2007).

Although we found distinct preferences in the way each individual interacts with others, hierarchical cluster analysis did not detect sub-groups. This finding supports previous findings that also did not find significant sub-groups in captive chimpanzees (Clark 2011; Funkhouser et al. 2018), although the authors stressed the need to be cautious when interpreting a lack of sub-groups, as groups of chimpanzees might change too quickly to be reflected when studied over a period of several months (Clark 2011). Studies of chimpanzees (Brent et al., 1997) and of macaques (Cowl et al. 2020; Rox et al. 2019) show that successful integrations might disrupt the group networks in the first four weeks. Our findings indicate that, in the medium-term after the integration, the overall group structure was moderately stable, reciprocal and cohesive, showing that the group was well adapted to the new arrival and did not experience strong changes during this period. The position of Vila, the newly introduced female, in the grooming and affiliative network showed strong ties to central individuals such as Dylan, and her position in the agonistic network indicated that she did not commonly receive or give aggression. Thus, whilst immigrant females in wild groups have significant effects on patterns of female-female and male-female sociality and aggression (Kahlenberg et al. 2008a) the introduction of a single female did not appear to have a disruptive effect on the social network of a captive group. One important difference may be that whereas in wild groups there are multiple immigrant females, creating tension between resident males, resident females and immigrant females (Kahlenberg et al. 2008a; Kahlenberg et al. 2008b; Pusey et al. 2008), our study only focused on a single new female immigrant into an otherwise stable group.

We found no significant difference in grooming centrality between hand-reared and motherreared chimpanzees. The two hand-reared females in the group (Mandy and Rosie) are both wellconnected to their daughters, and the increased reciprocity between kin might contribute to their centrality in the grooming network. Deprivation of social maternal contact during early life reduces grooming activity throughout adult life in chimpanzees (Freeman and Ross 2014; Kalcher-Sommersguter *et al.* 2013), while research with rhesus macaques has shown that it is associated with less reconciliation after a fight (Kempes *et al.* 2008; Kempes *et al.* 2009), although the effect on Author Contributions: SD, LM and SR conceived the study. SD developed the methodology, collected and analyzed the data and wrote the manuscript. LM, SR and PR provided editorial advice. Authors declare that they have no conflict of interests. network position is still unclear. More research into the mediating effects of family relationships and, potentially, resocialization efforts in sanctuary settings, could help build a more detailed understanding of the long-lasting impact of early life on network position and social role.

Males showed significantly higher out-degree in agonistic behavior than females with a large effect size, which is to be expected in chimpanzees, as males tend to show more aggression than females and in a wider range of contexts, from fights for dominance to food competition (Muller 2002). In particular, three individuals held central positions in the agonistic network: Dylan, who has been identified as the dominant individual since 2002 (Koyama et al. 2017), and two young males that often display and fight with him, Carlos and Eric. In the wild, males may protect new females from aggression by resident females (Kahlenberg et al. 2008a). Nevertheless, we found no significant sex difference in in-degree or betweenness centrality, indicating that agonistic behaviors were not directed preferentially towards females or other males. In contrast to the high levels of aggression received by immigrant females in the wild (Kahlenberg et al. 2008a) Vila, the new female chimpanzee, did not receive above-average agonistic behavior from other members of the group, but did show strong grooming ties to central males in the group (Dylan during the first period and Eric throughout the year) which might have helped her avoid agonistic interaction with other females. Whilst there are important differences between patterns of sociality in captivity and the wild, for example in the fission-fusion social structure (Lehmann et al. 2007) our results suggest that new adult females introduced into captive groups may follow the strategy seen in wild chimpanzees of forming stronger associations with males than females (Kahlenberg et al. 2008a). Further research could examine whether this is a consistent finding when new adult females are introduced in captivity, whether males intervene to prevent the new female receiving aggression in captive settings as they do in the wild (Kahlenberg et al. 2008a) and whether the social network of wild chimpanzee groups also shows stability when new adult females enter the group.

Interestingly, male agonistic behavior significantly increased during the third period of the study. Although space restriction due to bad weather was more common during the last period of the study, this is unlikely to be a determining factor in the increase of male agonistic behavior, as studies found no differences in mutual grooming and agonistic behavior in the same group during periods of space restriction (Koyama and Aureli 2019). Instead, this increase in male agonistic behavior is likely to indicate intensification of the conflict between the dominant male and the two young males that were beginning to challenge his dominance.

We must consider several limitations when interpreting our findings. First, the affiliative network groups together social play, begging, sharing food and sexual behaviors. We included this affiliative network to give a more comprehensive picture of affiliation in the group than relying only on grooming. However, grouping behaviors can present problems when the behaviors might have different functions and may explain why some researchers focus solely on grooming networks (Funkhouser *et al.* 2018; Kalcher-Sommersgutter *et al.* 2015; Koyama *et al.* 2017; Levé *et al.* 2016; Schel *et al.* 2013). Considering additional affiliative behaviors separately instead of grouping them may be a valuable approach in future. Future research could also consider the use of multi-layered approaches to the study of affiliation, which allow researchers to integrate and examine multiple indices of social interactions (Silk *et al.* 2013; Silk *et al.* 2018; Smith-Aguilar *et al.* 2019).

A second limitation is that the study examined the development of the group structure after the integration of a new female but did not use data prior to the integration. We cannot assess changes in the network as a consequence of the arrival of the new chimpanzee. Instead, we focused on the medium-term stability of the group structure. Similarly, we do not include information from before Vila had access to the full enclosure, which could be valuable in interpreting her position in the networks and her individual ties.

Despite these limitations, our findings extend previous work on social networks in primates (Clark 2011; Funkhouse *et al.* 2018; Koyama and Aureli 2019; Koyama *et al.* 2017; Massen and Sterck

2013; McCowan *et al.* 2008; Silk *et al.* 2012) by examining how a chimpanzee group adapted to the integration of a new adult female, as well as investigating the effects of rearing history and sex in the social network. The group structure proved to be moderately stable and cohesive during the first year after the introduction of the female, suggesting that the integration was successful, although affiliative behaviors were only stable in the second and third periods. Rearing history did not significantly affect grooming centrality. Males were more agonistic than females, particularly during the third period. The new chimpanzee, Vila formed strong grooming ties to central male individuals in the group and was not strongly connected in the agonistic network, indicating that she was not a common target of agonistic behavior and that she did not direct frequent agonistic behaviors at others. Further research could examine primate social networks before new introductions to better understand changes produced by the arrival. The findings show that chimpanzee groups can adapt well to new integrations and illustrate how Social Network Analysis can be used to understand primate behavior in captivity, potentially helping management decisions.

References

Altmann, J. (1974). Observational Study of Behavior: Sampling Methods. *Behavior*, 49(3), 227-259.

- Benjamini, Y., & Hochberg, Y. (1995). Controlling the False Discovery Rate a Practical and Powerful Approach to Multiple Testing. *Journal of the Royal Statistical Society Series B (Methological)*, *57*(1), 289–300. https://doi.org/10.2307/2346101
- Benjamini, Y., & Yekutieli, D. (2001). The control of the false discovery rate in multiple testing under dependency. *Annals of Statistics, 29*(4), 1165–1188. https://doi.org/10.1214/aos/1013699998
- Bernstein, I. S., & Ehardt, C. L. (1985). Age-sex differences in the expression of agonistic behavior in rhesus monkey (*Macaca mulatta*) groups. *Journal of Comparative Psychology*, 99(2), 115–132. https://doi.org/10.1037/0735-7036.99.2.115
- Borgatti, S. P., Everett, M. G., & Johnson, J. C. (2013). *Analyzing social networks*. London, United Kingdom: SAGE.
- Borgatti, S.P., Everett, M.G. & Freeman, L.C. (2002). *Ucinet 6 for Windows: Software for Social Network Analysis*. Harvard, MA: Analytic Technologies.
- Brent, L., Kessel, A. L., & Barrera, H. (1997). Evaluation of introduction procedures in captive chimpanzees. *Zoo Biology*, 16(4), 335–342. https://doi.org/10.1002/(SICI)1098-2361(1997)16:4<335::AID-ZOO5>3.0.CO;2-B
- Burks, K. D., Bloomsmith, M. A., Forthman, D. L., & Maple, T. L. (2001). Managing the socialization of an adult male gorilla (*Gorilla gorilla gorilla*) with a history of social deprivation. *Zoo Biology*, *20*(5), 347-358.

Author Contributions: SD, LM and SR conceived the study. SD developed the methodology, collected and analyzed the data and wrote the manuscript. LM, SR and PR provided editorial advice. Authors declare that they have no conflict of interests.

- Clark, F. E. (2011). Space to choose: Network analysis of social preferences in a captive chimpanzee community, and implications for management. *American Journal of Primatology*, 73(8), 748– 757. https://doi.org/10.1002/ajp.20903
- Cooper, M. A., Bernstein, I. S., Fragaszy, D. M., & de Waal, F. B. M. (2001). Integration of New Males into Four Social Groups of Tufted Capuchins (*Cebus apella*). *International Journal of Primatology*, 22(4), 663–683. https://doi.org/10.1023/A:1010745803740
- Cowl, V. B., Jensen, K., Lea, J. M. D., Walker, S. L., & Shultz, S. (2020). Sulawesi Crested Macaque (*Macaca nigra*) Grooming Networks Are Robust to Perturbation While Individual Associations
 Are More Labile. *International Journal of Primatology*, 41(1), 105–128. https://doi.org/10.1007/s10764-020-00139-6
- Dettling, A. C., Feldon, J., & Pryce, C. R. (2002). Repeated parental deprivation in the infant common marmoset (*Callithrix jacchus*, primates) and analysis of its effects on early development. *Biological psychiatry*, *52*(11), 1037-1046.
- Farine, D. R., & Whitehead, H. (2015). Constructing, conducting and interpreting animal social network analysis. *Journal of Animal Ecology*, *84*(5), 1144–1163. https://doi.org/10.1111/1365-2656.12418
- Fedigan, L. M., & Baxter, M. J. (1984). Sex differences and social organization in free-ranging spider monkeys (*Ateles geoffroyi*). *Primates*, *25*(3), 279–294. https://doi.org/10.1007/BF02382267

Fedurek, P., & Dunbar, R. I. M. (2009). What Does Mutual Grooming Tell Us About Why Chimpanzees Groom? *Ethology*, *115*(6), 566–575. https://doi.org/10.1111/j.1439-0310.2009.01637.x

Flack, J. C., Girvan, M., De Waal, F. B. M., & Krakauer, D. C. (2006). Policing stabilizes construction of social niches in primates. *Nature*, *439*, 426–429. https://doi.org/10.1038/nature04326

Author Contributions: SD, LM and SR conceived the study. SD developed the methodology, collected and analyzed the data and wrote the manuscript. LM, SR and PR provided editorial advice. Authors declare that they have no conflict of interests.

- Foerster, S., McLellan, K., Schroepfer-Walker, K., Murray, C. M., Krupenye, C., Gilby, I. C., & Pusey, A.
 E. (2015). Social bonds in the dispersing sex: Partner preferences among adult female chimpanzees. *Animal Behaviour*, *105*, 139–152. https://doi.org/10.1016/j.anbehav.2015.04.012
- Franz, M., Altmann, J., & Alberts, S. C. (2015). Knockouts of high-ranking males have limited impact on
 baboon social networks. *Current Zoology*, 61(1), 107–113.
 https://doi.org/10.1093/czoolo/61.1.107
- Freeman, H. D., & Ross, S. R. (2014). The impact of atypical early histories on pet or performer chimpanzees. *PeerJ*, *2*, e579 https://doi.org/10.7717/peerj.579
- Freeman, H. D., Weiss, A., & Ross, S. R. (2016). Atypical early histories predict lower extraversion in captive chimpanzees. *Developmental Psychobiology*, 58(4), 519–527. https://doi.org/10.1002/dev.21395
- Funkhouser, J. A., Mayhew, J. A., & Mulcahy, J. B. (2018). Social network and dominance hierarchy analyses at Chimpanzee Sanctuary Northwest. *PLOS ONE*, *13*(2), e0191898. https://doi.org/10.1371/journal.pone.0191898
- Fushing, H., McAssey, M. P., Beisner, B., & McCowan, B. (2011). Ranking Network of a Captive Rhesus
 Macaque Society: A Sophisticated Corporative Kingdom. *PLOS ONE*, 6(3), e17817.
 https://doi.org/10.1371/journal.pone.0017817
- Hemelrijk, C. K. (1990). Models of, and tests for, reciprocity, unidirectionality and other social interaction patterns at a group level. *Animal Behavior*, 39(6), 1013–1029. https://doi.org/10.1016/S0003-3472(05)80775-4
- Hosey, G. R. (2005). How does the zoo environment affect the behavior of captive primates? Applied Animal Behavior Science, 90(2), 107–129. https://doi.org/10.1016/J.APPLANIM.2004.08.015

Author Contributions: SD, LM and SR conceived the study. SD developed the methodology, collected and analyzed the data and wrote the manuscript. LM, SR and PR provided editorial advice. Authors declare that they have no conflict of interests.

- Kahlenberg, S. M., Thompson, M. E., Muller, M. N., & Wrangham, R. W. (2008a). Immigration costs for female chimpanzees and male protection as an immigrant counterstrategy to intrasexual aggression. *Animal Behavior*, 76(5), 1497–1509. https://doi.org/10.1016/j.anbehav.2008.05.029
- Kahlenberg, S. M., Emery Thompson, M., & Wrangham, R. W. (2008b). Female Competition over Core Areas in *Pan troglodytes schweinfurthii*, Kibale National Park, Uganda. *International Journal of Primatology*, *29*(4), 931–947. https://doi.org/10.1007/s10764-008-9276-3
- Kalcher-Sommersguter, E., Franz-Schaider, C., Crailsheim, K., & Preuschoft, S. (2013). Social competence of adult chimpanzees (Pan troglodytes) with severe deprivation history: a relational approach. *International Journal of Comparative Psychology*, *26*(2), 135–157.
- Kalcher-Sommersguter, E., Preuschoft, S., Franz-Schaider, C., Hemelrijk, C. K., Crailsheim, K., & Massen, J. J. M. (2015). Early maternal loss affects social integration of chimpanzees throughout their lifetime. *Scientific Reports*, *5*(1), 16439. https://doi.org/10.1038/srep16439
- Kanngiesser, P., Sueur, C., Riedl, K., Grossmann, J., & Call, J. (2011). Grooming network cohesion and the role of individuals in a captive chimpanzee group. *American Journal of Primatology*, 73(8), 758–767. https://doi.org/10.1002/ajp.20914
- Kempes, M. M., Den Heijer, E., Korteweg, L., Louwerse, A. L., & Sterck, E. H. M. (2009). Socially deprived rhesus macaques fail to reconcile: Do they not attempt or not accept reconciliation? *Animal Behaviour*, 78(2), 271–277. https://doi.org/10.1016/j.anbehav.2009.04.013
- Kempes, M. M., Gulickx, M. M. C., van Daalen, H. J. C., Louwerse, A. L., & Sterck, E. H. M. (2008). Social competence is reduced in socially deprived rhesus monkeys (*Macaca mulatta*). Journal of Comparative Psychology, 122(1), 62–67. https://doi.org/10.1037/0735-7036.122.1.62

Author Contributions: SD, LM and SR conceived the study. SD developed the methodology, collected and analyzed the data and wrote the manuscript. LM, SR and PR provided editorial advice. Authors declare that they have no conflict of interests.

- Koyama, N. F., & Aureli, F. (2019). Social network changes during space restriction in zoo chimpanzees. *Primates*, *60*(3), 203–211. https://doi.org/10.1007/s10329-018-0675-6
- Koyama, N. F., Ronkainen, K., & Aureli, F. (2017). Durability and flexibility of chimpanzee grooming patterns during a period of dominance instability. *American Journal of Primatology*, *79*(11), e22713. https://doi.org/10.1002/ajp.22713
- Kulik, L., Amici, F., Langos, D., & Widdig, A. (2015). Sex Differences in the Development of Aggressive
 Behavior in Rhesus Macaques (*Macaca mulatta*). *International Journal of Primatology, 36*(4),
 764–789. https://doi.org/10.1007/s10764-015-9853-1
- Lehmann, J., & Boesch, C. (2009). Sociality of the dispersing sex: The nature of social bonds in West African female chimpanzees, *Pan troglodytes*. *Animal Behaviour*, *77*(2), 377–387. https://doi.org/10.1016/j.anbehav.2008.09.038
- Lehmann, J., Korstjens, A. H., & Dunbar, R. I. M. (2007). Fission–fusion social systems as a strategy for coping with ecological constraints: a primate case. *Evolutionary Ecology*, *21*(5), 613-634.
- Levé, M., Sueur, C., Petit, O., Matsuzawa, T., & Hirata, S. (2016). Social grooming network in captive chimpanzees: does the wild or captive origin of group members affect sociality? *Primates*, 57(1), 73–82. https://doi.org/10.1007/s10329-015-0494-y
- Massen, J. J. M., & Sterck, E. H. M. (2013). Stability and Durability of Intra- and Intersex Social Bonds of Captive Rhesus Macaques (*Macaca mulatta*). *International Journal of Primatology*, *34*(4), 770–791. https://doi.org/10.1007/s10764-013-9695-7
- McCarthy, M. S., Lester, J. D., Langergraber, K. E., Stanford, C. B., & Vigilant, L. (2018). Genetic analysis suggests dispersal among chimpanzees in a fragmented forest landscape in Uganda. *American Journal of Primatology*, *80*(9), e22902. https://doi.org/10.1002/ajp.22902

Author Contributions: SD, LM and SR conceived the study. SD developed the methodology, collected and analyzed the data and wrote the manuscript. LM, SR and PR provided editorial advice. Authors declare that they have no conflict of interests.

- McCowan, B., Anderson, K., Heagarty, A., & Cameron, A. (2008). Utility of social network analysis for primate behavioral management and well-being. *Applied Animal Behavior Science*, *109*(2-4), 396-405.
- Muller, M. N. (2002). Agonistic relations among Kanyawara chimpanzees. In C. Boesch, G. ohmann, &
 L. Marchant. *Behavioural diversity in chimpanzees and bonobos*, 112-124. Cambridge University Press
- Muller, M. N., & Mitani, J. C. (2005). Conflict and Cooperation in Wild Chimpanzees. Advances in the Study of Behavior, 35, 275–331. https://doi.org/10.1016/S0065-3454(05)35007-8
- Murray, L. (1998). The effects of group structure and rearing strategy on personality in Chimpanzees *Pan troglodytes* at Chester, London ZSL and Twycross Zoos. *International Zoo Yearbook, 36*, 97–108. https://doi.org/10.1111/j.1748-1090.1998.tb02890.x
- Newman, M. E. (2004). Fast algorithm for detecting community structure in networks. *Physical Review E*, 69(6), 066133.
- Pusey, A., Murray, C., Wallauer, W., Wilson, M., Wroblewski, E., & Goodall, J. (2008). Severe Aggression Among Female Pan troglodytes schweinfurthii at Gombe National Park, Tanzania. International Journal of Primatology, 29(4), 949–973. https://doi.org/10.1007/s10764-008-9281-6
- R Core Team (2019). R: A language and environment for statistical computing. *R Foundation for Statistical Computing*, Vienna, Austria. https://www.R-project.org/
- Rodrigues, M. A., & Boeving, E. R. (2019). Comparative social grooming networks in captive chimpanzees and bonobos. *Primates*, *60*(3), 191–202. https://doi.org/10.1007/s10329-018-0670-y

- Rose, P. E., & Croft, D. P. (2015). The potential of Social Network Analysis as a tool for the management of zoo animals. *Animal Welfare*, *24*(2), 123-138.
- Rox, A., van Vliet, A. H., Sterck, E. H. M., Langermans, J. A. M., & Louwerse, A. L. (2019). Factors determining male introduction success and long-term stability in captive rhesus macaques. *PLoS ONE*, 14(7). https://doi.org/10.1371/journal.pone.0219972
- RStudio Team (2015). *RStudio: Integrated Development for R. RStudio, Inc.,* Boston, MA. http://www.rstudio.com/
- Schel, A. M., Rawlings, B., Claidière, N., Wilke, C., Wathan, J., Richardson, J., ... Slocombe, K. (2013). Network Analysis of Social Changes in a Captive Chimpanzee Community Following the Successful Integration of Two Adult Groups. *American Journal of Primatology*, 75(3), 254–266. https://doi.org/10.1002/ajp.22101
- Silk, J. B., Alberts, S. C., Altmann, J., Cheney, D. L., & Seyfarth, R. M. (2012). Stability of partner choice among female baboons. *Animal Behaviour*, 83(6), 1511–1518. https://doi.org/10.1016/j.anbehav.2012.03.028
- Silk, J., Cheney, D., & Seyfarth, R. (2013). A practical guide to the study of social relationships. Evolutionary Anthropology: Issues, News, and Reviews, 22(5), 213–225. https://doi.org/10.1002/evan.21367
- Silk, M. J., Finn, K. R., Porter, M. A., & Pinter-Wollman, N. (2018). Can Multilayer Networks Advance Animal Behavior Research? *Trends in Ecology and Evolution, 33*(6), 376–378. https://doi.org/10.1016/j.tree.2018.03.008

- Smith-Aguilar, S. E., Aureli, F., Busia, L., Schaffner, C. M., & Ramos-Fernandez, G. (2019). Using multiplex networks to capture the multidimensional nature of social structure. *Primates*, 60(3), 277–295. https://doi.org/10.1007/s10329-018-0686-3
- Suomi, S. J. (1997). Early determinants of behaviour: Evidence from primate studies. *British Medical Bulletin*, 53(1), 170–184. https://doi.org/10.1093/oxfordjournals.bmb.a011598
- Truelove, M. A., Martin, A. L., Perlman, J. E., Wood, J. S., & Bloomsmith, M. A. (2017). Pair housing of Macaques: A review of partner selection, introduction techniques, monitoring for compatibility, and methods for long-term maintenance of pairs. *American Journal of Primatology*, 79(1), 1-15. https://doi.org/10.1002/ajp.22485
- Videan, E. N., & Fritz, J. (2007). Effects of short- and long-term changes in spatial density on the social behavior of captive chimpanzees (*Pan troglodytes*). *Applied Animal Behaviour Science*, *102*(1), 95–105. https://doi.org/10.1016/j.applanim.2006.03.011
- Whitehead, H., & James, R. (2015). Generalized affiliation indices extract affiliations from social network data. *Methods in Ecology and Evolution*, 6(7), 836–844. https://doi.org/10.1111/2041-210X.12383
- Xia, D., Li, J., Garber, P. A., Sun, L., Zhu, Y., & Sun, B. (2012). Grooming Reciprocity in Female Tibetan Macaques Macaca Thibetana. American Journal of Primatology, 74(6), 569–579. https://doi.org/10.1002/ajp.21985
- Xia, D.-P., Li, J.-H., Garber, P. A., Matheson, M. D., Sun, B.-H., & Zhu, Y. (2013). Grooming reciprocity in male Tibetan macaques. *American Journal of Primatology*, 75(10), 1009–1020. https://doi.org/10.1002/ajp.22165

Appendix 1. Ethogram modified from Clark (2011), showing sampling methods, affiliative, agonistic and state behaviors recorded as well as frequency and percentage of each behavior for affiliative and agonistic behaviors.

Sampling method		Description	Frequency and percentage
	Affiliative		
	Embrace	Embrace or hug another individual	35 (11.5%)
Ad libitum sampling	Social play	Tussle and chase another individual. May be accompanied by the "play face" and patting vocalizations	63 (20.3%)
	Beg	Offer hand outstretched to another individual to solicit support	99 (32.5%)
	Share food	Allow another to share the same piece or small pile of food. Handle food with another or tolerate food being taken	11 (3.6%)
	Sexual	Heterosexual mount that may be followed by thrust and intromission. Inspect genitals to solicit sexual activity	40 (13.1%)
	Other	Other affiliative behaviors not listed above	58 (19%)
	Agonistic		
Ad libitum sampling	Dominance mount	Mount another individual in a nonsexual context, or position rear-end toward another to solicit mounting	38 (13.9%)
	Displace or supplant	Approach another individual and cause their retreat. May be related to access to a resource such as food	110 (40.1%)
	Noncontact threat	Various behaviors including charge and lunge. May be accompanied by bristling hair. Display aimed at group, sub-group or one individual	47 (17.2%)
	Attack	Physical aggressive contact such as hit or bite	79 (28.8%)
	State Behaviors		
	Proximity	Identity of individuals within arm's reach of the focal individual	
	Feed	Eat or drink from diet, enclosure substrate, or food-based enrichment	
		Actively search for food	
		Move bipedally or quadrupedally Investigate environment, but not in relation to	
One-minute focal scan	Explore	food. Vigilant to visitors or keepers	
sampling	Rest	Rest or sleep in varying postures	
	Social	Agonistic and affiliative behavior. Specific social interactions recorded separately (see below)	
	Auto groom	Pick through own hair, examine skin, and remove dirt and detritus	
	Allo-groom	Pick through the hair of another individual, examine skin, and remove dirt and detritus. Behavior may or may not be reciprocated	