Physical activity and the prevention, reduction, and treatment of alcohol and other drug use across the lifespan (The PHASE review): a systematic review.

Running head: Systematic review of physical activity for alcohol and drug use

Thompson T. P^{1*}; Horrell, J.¹; Taylor, A. H.¹; Wanner, A.¹; Husk, K.¹; Wei, Y.⁵; Creanor, S.¹; Kandiyali, R.^{4;} Neale, J.²; Sinclair, J.³; Nasser, M.¹; &. Wallace, G⁶

*corresponding author

¹Faculty of Health, Medicine, Dentistry & Human Sciences University of Plymouth, Plymouth Science Park Derriford, Plymouth PL6 8BX tom.thompson@plymouth.ac.uk (Corresponding author) adrian.taylor@plymouth.ac.uk kerryn.husk@plymouth.ac.uk kerryn.husk@plymouth.ac.uk siobhan.creanor@plymouth.ac.uk amanda.wanner@plymouth.ac.uk

²King's College London Addictions Department, Institute of Psychiatry, Psychology and Neuroscience Denmark Hill, London SE5 8BB joanne.neale@kcl.ac.uk

³University of Southampton Faculty of Medicine 4-12 Terminus Terrace Southampton SO14 3DT julia.sinclair@soton.ac.uk

⁴Bristol University School of Social and Community Medicine Oakfield grove Clifton, Bristol BS8 2BN rebecca.kandiyali@bristol.ac.uk

⁵University of Plymouth Centre for Mathematical Sciences, School of Engineering, Computing and Mathematics Drake Circus Plymouth PL4 8AA <u>yinghui.wei@plymouth.ac.uk</u>

⁶Plymouth City Council Public Dispensary Catherine Street Plymouth PL1 2AA gary.wallace@plymouth.gcsx.gov.uk

Declarations of Interest

JN has received, through her University, research funding from Mundipharma Research Ltd and Camurus AB to study novel opioid pharmacotherapy delivery systems and nasal naloxone.

All other authors declare no conflicts of interest

Abstract

The aim of this review is to systematically describe and quantify the effects of PA interventions on alcohol and other drug use outcomes, and to identify any apparent effect of PA dose and type, possible mechanisms of effect, and any other aspect of intervention delivery (e.g. key behaviour change processes), within a framework to inform the design and evaluation of future interventions. Systematic searches were designed to identify published and grey literature on the role of PA for reducing the risk of progression to alcohol and other drug use (PREVENTION), supporting individuals to reduce alcohol and other drug use for harm reduction (REDUCTION), and promote abstinence and relapse prevention during and after treatment of alcohol and other drug use (TREATMENT). Searches identified 49,518 records, with 49,342 excluded on title and abstract. We screened 176 full text articles from which we included 32 studies in 32 papers with quantitative results of relevance to this review. Meta-analysis of two studies showed a significant effect of PA on prevention of alcohol initiation (risk ratio [RR]: 0.72, 95%CI: 0.61 to 0.85). Meta-analysis of four studies showed no clear evidence for an effect of PA on alcohol consumption (Standardised Mean Difference [SMD]: -0.19, 95%, Confidence Interval -0.57 to 0.18). We were unable to quantitatively examine the effects of PA interventions on other drug use alone, or in combination with alcohol use, for prevention, reduction or treatment. Among the 19 treatment studies with an alcohol and other drug use outcome, there was a trend for promising short-term effect but with limited information about intervention fidelity and exercise dose, there was a moderate to high risk of bias. We identified no studies reporting the cost-effectiveness of interventions. More rigorous and well-designed research is needed. Our novel approach to the review provides a clearer guide to achieve this in future research questions addressed to inform policy and practice for different populations and settings.

Key words: physical activity, alcohol, substance, other drugs, treatment, prevention, reduction

Physical activity and the prevention, reduction, and treatment of alcohol and other drug use across the lifespan (The PHASE review): a systematic review.

1. Introduction

1.1 Background

Globally, 5.9% and 1% of deaths are attributable to alcohol and other drug use, respectively (World Health Organisation, 2014). Worldwide, alcohol attributable deaths increased from 3.8% in 2004 (World Health Organisation, 2011) to 5.9% in 2012 (World Health Organisation, 2014), and alcohol use is the seventh leading risk factor for both death and disability adjusted life years (Griswold et al., 2018). Mental and addictive disorders affected more than one billion people worldwide in 2016 accounting for 7% of all global burden of disease (Rehm & Shield, 2019) with alcohol and other drug use accounting for 33.0 and 6.9 deaths per 100,000 people, respectively (Peacock et al., 2018). Globally, substance use has failed to decline between 2005 and 2010 (United Nations Office on Drugs and Crime, 2012), with a global lifetime substance use disorder (SUD) prevalence of 3.5% (Degenhardt et al., 2019).

In the UK, alcohol harms are associated with an economic annual cost of around £21 billion (£3.5bn in healthcare (Public Health England, 2013)). Other drug use in the UK has an economic cost of around £15 billion (The Centre for Social Justice, 2013) (£488 million through healthcare (The National Treatment Agency for Substance Misuse, 2012)). Alcohol and other drug use is the leading behavioural risk factor for death in the UK for those aged 15-49 (Public Health England, 2017) and there has been an increase in levels of substance use in the UK in recent years with nearly 1 in 10 adults aged 16-59 in England and Wales having used substances in the past year (Public Health England, 2014).

The global burden of alcohol and other drug use is well known but with relapse rates of up to 60% one year after treatment for clinically diagnosed substance use disorders (SUD)(McLellan, Lewis, O'Brien, & Kleber, 2000; Ramo & Brown, 2008), and specifically 60-90% for clinically diagnosed alcohol use disorders (AUD) (Miller, Walters, & Bennett, 2001; Xie, McHugo, Fox, & Drake, 2005) and pharmacological therapies associated with side effects (Fareed, Casarella, Amar, Vayalapalli, & Drexler, 2009; Maruyama, Macdonald, Borycki, & Zhao, 2013), there is a need for new treatments and preventive interventions.

Physical activity (PA, defined as any bodily movement produced by skeletal muscles that requires energy expenditure, inclusive of organised sport (World Health Organisation, 2017)) may affect alcohol and other drug use through various psychological mechanisms, including an acute reduction in cravings and urges, improved positive affect and mood, and sustained improvement in co-morbid depression and anxiety which are often linked to alcohol and drug use (Linke & Ussher, 2015). Involvement in exercise may help the avoidance of drug use cues, and provide exposure to new environments, which provide diversionary, safe, and immediately rewarding experiences (Linke & Ussher, 2015). Behaviourally, meaningful participation in structured and rewarding activities are a key part of overcoming SUDs, and some physical activities may offer the chance for identity transformation through exposure to such activities. informal social controls, and promoted personal agency (Landale, 2012). Physiologically, animal studies suggest neurobiological changes associated with exercise (Linke & Ussher, 2015; Lynch, Peterson, Sanchez, Abel, & Smith, 2013; Smith & Lynch, 2013), which may help to explain the consistent evidence that exercise acutely reduces consumption of cocaine. morphine, nicotine, and alcohol (Engelmann et al., 2014; Hashemi Nosrat Abadi, Vaghef, Babri, Mahmood-Alilo, & Beirami, 2013; Lynch et al., 2013; Sanchez, Moore, Brunzell, & Lynch, 2013; Thanos et al., 2013). The combination of cognitive, behavioural and physiological processes, while engaging in PA interventions, may provide a valuable approach to prevention, harm reduction and treatment for alcohol and drug use.

There is broad interest in the role of physical activity (PA) as a treatment and reduction strategy for alcohol and other drug use (Taylor, Oh, & Cullen, 2013; Volkow, 2011) and in how physical activity can be used to influence other health behaviours (Taylor, 2014; Thompson, Lambert, Greaves, & Taylor, 2018; Ussher, Faulkner, Angus, Hartmann-Boyce, & Taylor, 2019). Physical activity interventions could impact on the prevention, reduction, and treatment of alcohol and other drug use but previous reviews have been conceptually confusing and methodologically weak. For example, existing reviews have included studies with a focus on alcohol, substance use and smoking in a single meta-analysis, and have not discriminated between studies with a focus on efficacy (i.e., does a dose of exercise work?) versus effectiveness (conducted in different settings with different intervention engagement issues, and possible mechanisms by which exercise may influence outcomes) (Hallgren, Vancampfort, Giesen, Lundin, & Stubbs, 2017; Wang, Wang, Li, & Zhou, 2014; Zschucke, Heinz, & Strohle, 2012). The reviews have also not clearly differentiated between studies with a focus on prevention, harm reduction and treatment (Hallgren et al., 2017), and used search strategies that were not comprehensive,

included nicotine and cigarette smoking with alcohol and substances in the same analyses, and only included randomised controlled trials (Zschucke et al., 2012).

Given the commonly different treatment approaches and prevalence levels for alcohol and other drug use this review will consider the influence of PA on each separately, even though there may be common potential processes involved. We include studies concerned with prevention, reduction and treatment of both alcohol and substance use in this one review because while the co-morbidity of the behaviours has long been recognised (Stinson et al., 2005), services and interventions for both have become aligned in the UK and globally. Physical activity and exercise as an intervention is rarely prioritised to be promoted within cognitive-behavioural therapies for alcohol and other drug use and a single review is more likely to provide a useful resource professionals and policy makers who are often working with clients with one or both conditions. Also, holistic approaches are routinely used and we are keen for the review to have as broad a reach as possible: For example, those working in the broader field of mental health treatment and prevention are likely to recognise the potential for physical activity to impact on common mechanisms such as depression and anxiety, which also co-exists with the uptake, use and recovery from alcohol and other drug use.

We used the framework shown in Figure 1 (Taylor & Faulkner, 2014) to structure our review of quantitative literature to describe the complex interaction of the effects of PA on alcohol and drug use, and potential mechanisms of change.

INSERT FIGURE 1 ABOUT HERE

This is to attempt to describe processes and outcomes which will be of direct relevance to those designing and implementing interventions with PA to address alcohol and other drug use. The framework highlights 6 important research questions: (1) Does PA and sedentary behaviour (SB) contribute to preventing alcohol and other drug use? (2) What do we know about how dose of behaviour influences these effects? (3) What do we know about the physiological, psychological and social processes/mechanisms that mediate any effects of PA on alcohol and other drug use? (4) What approaches are most effective in supporting changes in PA and SB in the context of influencing alcohol and other drug use? (5) How much support and in what form and duration is needed to optimise changes in PA and SB? (6) What processes of behaviour change and psychological mediators are most important to include in an intervention to change PA and SB in the context of influencing alcohol and other drug use? It also highlights how dose

of intervention may affect behaviour change processes, and how dose of PA may affect psychological and physical mechanisms.

The present review is restricted to addressing these questions by considering studies in which quantitative data has been reported. A separate paper details our findings from the synthesis of qualitative studies (Horrell et al, under review).

1.2 Aims

Linked to Figure 1, our aims were as follows:

Primary aim: to assess the effects of PA interventions, versus no PA control, on alcohol and and other drug use outcomes

Secondary aim: describe any apparent effect of PA dose, possible mechanisms of effect, impact of intervention type and dose, significant intervention components on alcohol and other drug use (including behaviour change processes), and report and analyse any cost-effectiveness or economic data.

2. Methods

Detailed methods for this review have been published elsewhere (Thompson, Taylor, et al., 2018), and is registered with PROSPERO (registration number CRD42017079322).

The scope of the review was to locate studies relating to PA and its potential to impact our three outcome domains:

- Reduce the risk of progression to alcohol and other drug use; by preventing the initiation of use among those who are abstinent and preventing the progression to a disorder (PREVENTION);
- Support individuals to reduce alcohol and other drug use for harm reduction; among the general population who do not have a diagnosed disorder or are not seeking structured treatment programmes (REDUCTION), and;
- 3. Promote abstinence and relapse prevention during and after structured treatment programmes for SUD (including AUD) (TREATMENT).

To differentiate between reduction and treatment, studies involving participants who were diagnosed with SUD or who were actively seeking treatment were classified as 'treatment' studies. Studies involving participants who were neither seeking treatment nor diagnosed with SUD were classified as reduction studies. Prevention studies were those that involved an intervention that explicitly aimed to prevent participant initiation of use, or had outcomes reflecting progression from non-use to use in those who have previously not used alcohol and/or other drugs. The differentiation between these three categories was developed by an expert advisory group and consultation with practitioners and people with lived experience, based on differing population characteristics and different treatment pathways and options.

2.1 Eligibility criteria

Searches were not limited by country and 1978 was chosen as a cut-off point based on a frequency analysis on a subsample of relevant literature.

We included quantitative studies (RCTs, quasi-RCTs, non-randomised controlled trials, controlled before and after studies, prospective or retrospective cohort studies that include a control group, historically controlled trials, nested case-control studies, case-control studies, and before-and-after comparisons). No restriction was placed on the setting or country, who delivered an intervention or in what format, and the participant characteristics.

We included studies evaluating or comparing interventions that included the promotion of PA (either as a sole focus or a substantial part of a multi-component intervention) either explicitly or implicitly targeting alcohol and other drug use. The comparator could be no intervention, treatment as usual (e.g. pharmacotherapy and psychological therapies), or alternative PA interventions (e.g. running vs walking).

For prevention studies we looked at rates of progression from non-use to use (initiation) and prevalence rates of alcohol or other drugs. For reduction we included reductions in level of use measured and reported in various ways (e.g. drinks per day, percent days abstinent). For treatment outcomes we included reduction outcomes as well as abstinence and relapse rates.

Table 1 summarises population, intervention, comparator, and outcomes against our three domains of PA impact.

INSERT TABLE 1 ABOUT HERE

2.2 Information sources

A highly sensitive search strategy of published and grey literature was developed using background scoping searches, previously identified relevant research, and in consultation with subject experts and public and patient involvement. The strategy included searches of the following sources:

Database searching:

- MEDLINE (Ovid)
- MEDLINE (PubMed)
- Embase (Ovid)
- PsycINFO (Ovid)
- Cochrane Library (Wiley) (including Cochrane Database of Systematic Reviews; Cochrane Central Register of Controlled Trials; Database of Abstracts of Reviews of Effects; Health Technology Assessment Database; and, NHS Economic Evaluation Database)
- International Bibliography of the Social Sciences (ProQuest)
- Web of Science Core Collection
- CINAHL (EBSCO)
- AMED (EBSCO)
- Social Policy and Practice (Ovid)
- Applied Social Sciences Index and Abstracts (ProQuest)
- SocINDEX (EBSCO)
- Social Policy and Practice (EBSC)

Supplementary searching:

- Google Scholar
- Google
- Open Grey
- ProQuest Dissertations & Theses
- British Library EThOS
- Scottish Addiction Studies online library

- HRB National Drugs Library
- NIDA International Drug Abuse Research Abstract Database
- Tufts CEA Registry
- Database of promoting health effectiveness reviews (DoPHER)
- NHS Evidence (NICE)
- Big Lottery Fund Database

2.3 Search

The search strategy was intentionally kept broad to encompass the three aims of the review (i.e. prevention, reduction, and treatment). The strategy included searches of the above databases from Jan 1, 1975 to June 2, 2017 and was peer reviewed using the PRESS checklist (McGowan et al., 2016) prior to execution. No additional search filters or limiters were used. The strategy was translated for use in each database. An updated search was conducted on March 1, 2018. The updated search was refined based on included studies from the original search in line with best practices (Garner et al., 2016). A supplementary search was completed immediately prior to publication to identify any significant subsequent studies published after the updated search.

See Appendix 1 for a sample search strategy.

Grey literature search

Extensive grey literature searching was conducted to ensure maximum coverage of the subject area. The grey literature strategy encompassed focused searches in Google, Google Scholar, and several specialised databases. We also conducted backwards and forwards citation chaining of all included studies, and directly contacted known experts in the field and the lead authors of key publications for knowledge of any other relevant work. Any paper which described a relevant intervention and reported outcome data was considered for inclusion, including white papers, conference proceedings, or PhD theses. Masters theses were excluded

See Appendix 2 for sample grey literature search strategy.

2.4 Data management

Exported citations from traditional databases were imported and de-duplicated in EndNote X8 (Clarivate Analytics). Grey literature citations were manually imported into EndNote or, where

available, captured through a browser-based citation management plug-in (such as Zotero [https://www.zotero.org/]) then imported into EndNote. Using a structured and piloted data extraction form, we extracted relevant outcome data, study characteristics, and participant characteristics from each included paper. Data were extracted by one reviewer and checked by another (JH and TT).

2.5 Selection process

Two phases of study selection took place. Titles and abstracts were screened by two reviewers (TT/JH) independently and disagreements resolved by discussion or, where necessary, a third reviewer (AT). Title and abstract screening was conducted using Rayyan software (QCRI; Doha, Qatar; <u>https://rayyan.qcri.org/</u>)). Two initial subsets of 500 results were screened by two reviewers and inclusion and exclusion discrepancies discussed following each in order to ensure good agreement between reviewers. Following this, a set of 1000 were completed and discussed before the remaining results screened independently by 2 reviewers. This helped ensure reliable and consistent screening. Full texts were obtained for studies appearing to meet the criteria above and screened by two reviewers (each paper reviewed by one member of the team and checked by another (JH/TT).

2.6 Appraisal of Studies (Quality and Bias)

Studies were assessed for bias based on the primary outcome of interest within the aims of this review. Randomised controlled trials were assessed for quality and risk of bias using the Cochrane Risk of Bias Tool 2.0 (Higgins et al., 2016) which has been developed for assessing more appropriately behavioural interventions. Non-randomised studies assessed using the ROBINS-I (Sterne et al., 2016). The GRADE approach (Guyatt et al., 2008) was used to create indicate the overall quality of the evidence for each domain of prevention, reduction, and treatment.

2.7 Data Synthesis

Where data allowed (e.g. data on the same outcome from at least two studies of similar design, intervention, and population), we conducted meta-analyses to estimate the overall effect and consistency of the intervention effect across studies. As the population and setting of studies

were different, a random effects model was used to obtain the summary result as an estimate of the average intervention effect, rather than the common effect estimated from a fixed effects model (Borenstein, Hedges, Higgins, & Rothstein, 2010).

Data from non-randomised trials which used different study designs, or data from randomised trials and non-randomised trials, were not combined in meta-analyses (Higgins & Green, 2011). In these cases, where suitable numerical data were not available for pooling, or if pooling was considered inappropriate, we used other approaches to provide a systematic summary of the studies, including: tabulation, transformation of data into common rubric (e.g. days abstinent), groupings and clusters (e.g. different population to assess influence of country, age, socioeconomic status, type/intensity of intervention, setting), and textual descriptions including a detailed narrative synthesis (Popay et al., 2006).

We present dichotomous data as risk ratios with their associated 95% confidence intervals (CI).

For continuous data, we calculate the mean differences (MD) for outcomes measured by the same scale, or the standardised mean differences (SMD) for outcomes measured by different scales, and present both with a 95% CI.

If outcomes were collected at multiple time points, we attempt to present a summary effect over all time points.

Methods relating to issues of unit of analysis, dealing with missing data, assessing statistical heterogeneity, assessing reporting bias, sensitivity analysis, confidence in cumulative evidence, and external validity/generalisability are reported in the protocol (Thompson, Taylor, et al., 2018).

3. Results

3.1 Identification of studies (quantitative and qualitative)

Database searches (June 2017 and March 2018) resulted in 42,826 results after de-duplication. Grey literatures searching returned 672 results from un-indexed databases and 2,660 results were screened from search engines. Other sources (citation chasing and contacting experts) returned 14 results. Following title and abstract screening (and readings of grey literature without abstracts) by two reviewers (TT and JH) 45,996 results were excluded resulting in 176 full texts which were retrieved for further consideration. Following full text screening against the predefined inclusion criteria by two reviewers (TT and JH) with disputes resolved with the help of a third reviewer (AHT), 69 texts were included for review (See Figure 1 for a flow diagram of identification of studies). One other paper was included following an additional search immediately prior to submission, bringing the total number of studies to 70.

INSERT FIGURE 2 ABOUT HERE

3.2 Studies included in quantitative synthesis

Of the 70 identified texts, 32 are considered within this paper as containing quantitative data relating to the primary outcome of alcohol and other drug use use in relation to the three domains of PA.

Of the 32 studies considered within this paper, 11 studies present data on both alcohol and drug use (with the outcomes often being inseparable and measured via a single tool), 14 focus on just alcohol use, and seven focus on just other drug use. Table 2 presents a breakdown of the number of studies by domain and number of randomised controlled trials.

INSERT TABLE 2 ABOUT HERE

3.3 Prevention

Five studies were identified which were considered to meet the criteria for prevention (Butzer, LoRusso, Shin, & Khalsa, 2017; Collingwood, Reynolds, Kohl, Smith, & Sloan, 1991; Collingwood, Sunderlin, Reynolds, & Kohl 3rd, 2000; Velicer et al., 2013; Werch et al., 2003), three of which addressed both alcohol and other drug use (Butzer et al., 2017; Collingwood et al., 1991, 2000), and two focussed solely on alcohol (Velicer et al., 2013; Werch et al., 2003). The number of participants in each study ranged from 74 to 4,158.

Characteristics of included studies are given in Table 3.

INSERT TABLE 3 ABOUT HERE

3.3.1 Populations

All included studies took place in the USA and were conducted among adolescents. All participants were of middle or high school age (average age range 10.9-17.5 years), and

interventions were set within schools or in community settings such as community counselling agencies or National Guard community sites.

3.3.2 Interventions

Interventions varied greatly in terms of type, intensity, mode of delivery and duration. Some interventions contained no direct PA: One intervention (Werch et al., 2003) as part of a three arm experimental design consisted of a one of consultation promoting an active lifestyle emphasising the conflict between being active and consuming alcohol. This was added to by further consultation addressing risk/protective factors for alcohol use, and mailed cards sent once a week for five weeks to the parents of the adolescents as the comparator conditions. Another intervention (Velicer et al., 2013) was a 30-minute tailored computer based intervention accessed 5 times over a three year period aimed at increasing PA levels (as well as a partially tailored element for increasing fruit and vegetable consumption and decreasing time spent watching television). Two studies focussed on more vigorous physical fitness (Collingwood et al., 1991, 2000) consisting of exercise training for one and a half hours three times a week for 9-12 weeks, and one study (Butzer et al., 2017) examined the impact of 35 minute Kripala Yoga sessions delivered once or twice a week over six months.

3.3.3 Controls/comparators

Two studies were of pre-post within subjects design therefore had no control or comparison condition (Collingwood et al., 1991, 2000). The remaining three studies all utilised a randomised design: one comparing yoga to physical education as usual (Butzer et al., 2017), another a cluster (school) design comparing a computer based tailored substance use prevention (with no PA component) equal in contact time (Velicer et al., 2013), and the other a three arm individually randomised design comparing three versions of the same one off short counselling type intervention for increasing PA (Werch et al., 2003). None of the studies incorporated what could be considered a true control condition as they all either included experimental interventions as the comparator or an alternative PA intervention. It is not clear if one study actually decreased the level of PA completed by using yoga as an intervention in place of standard physical education (Butzer et al., 2017).

3.3.4 Outcomes

The main outcome of interest was subsequent levels of alcohol and other drug use representing a transition from not using to using (intitiation). We also included studies which reported levels of use across time to show a reduction in use.

Initiation

The three studies of random design reported measures relating to alcohol use initiation (Butzer et al., 2017; Velicer et al., 2013; Werch et al., 2003). One study collected data at the end of the intervention period (Velicer et al., 2013), one at three months post intervention (Werch et al., 2003), and the other at one year post intervention (Butzer et al., 2017). All three used a different inventory for collecting the status of participants. One study reported significantly lower levels of alcohol use initiation at 12, 24 and 36 months in the "energy balance" intervention aimed at increasing PA compared to a comparison intervention aimed explicitly at reducing other drug use (Velicer et al., 2013), with 10.1% of the energy balance group having initiated alcohol use compared to 14.4% in the other drug use prevention intervention. A study with three experimental arms reported a reduction in 30-day heavy drinking (F(1,441)=4.05, p=0.04) and alcohol initiation (F(1,441)=4.27, p=0.03) at 3 months post intervention across all groups with no effect of group (Werch et al., 2003). One preliminary randomised study investigating the effects of a yoga intervention reported no difference in the proportion of participants who reported having ever tried a sip of alcohol in either arm at any time point (Butzer et al., 2017).

Reduction

One study reported a reduction in 30-day heavy drinking (F(1,441)=4.05, p=0.04) across all three experimental arms of the study with no difference between groups (Werch et al., 2003). Two non-randomised studies examining physical fitness interventions with pre-post measures showed non-significant trends for reduction in alcohol and other drug use levels (Collingwood et al., 1991, 2000).

Secondary outcomes

The reporting of data relating to PA levels and adherence was poor. Generally, all studies reported increases in reported levels of PA as a result of different modalities of intervention. Adherence is unknown due to lack of reporting. One study observed greater reductions in self-reported substance use patterns amongst those who demonstrated quantifiable improvements in physical fitness (Collingwood et al., 1991) compared to those who showed no improvement.

No serious adverse events related to PA were reported in any of the studies

3.3.5 Meta-analyses

Of the five studies considered for prevention, only two studies had an outcome which could be combined for meta-analysis after conversion (Butzer et al., 2017; Velicer et al., 2013) and focussed on initiating alcohol use during or following intervention.

INSERT FIGURE 3 ABOUT HERE

Of the two studies included, one (Butzer et al., 2017) reported the number of participants who had ever used alcohol at the end of the intervention, and the other (Velicer et al., 2013) reported percentage of people who had initiated alcohol use in each group at the end of intervention. Multiplying the percentage with the total number of participants, we obtain the number of participants who had initiated alcohol use at the end of intervention for each group.

The summary data from these two studies are combined in a meta-analysis. The overall risk ratio of alcohol use initiation is 0.72 (95% CI: 0.61 to 0.85), estimating from the random-effect meta-analysis, and 0.72 (95% CI: 0.61, 0.84), estimating from the fixed-effect meta-analysis (Figure 3). There is evidence for the effect of the intervention on reducing the alcohol use initiation in middle school students. There is little between-study heterogeneity ($I^2 = 0.0\%$).

3.3.6 Risk of bias and quality appraisal

Two studies of randomised design were judged at high risk of bias (Butzer et al., 2017; Velicer et al., 2013), with some concerns over the risk of bias for the other (Werch et al., 2003). Two studies of non-random design (Collingwood et al., 1991, 2000) were judged to have a severe risk of bias. (*See Supplementary file 1*).

3.3.7 Quality of the evidence

Using the GRADE approach for assessing the quality of evidence (Guyatt et al., 2008), the evidence for PA and the prevention of alcohol and other drug use was consistently downgraded due to study limitations, inconsistency of results, indirectness of evidence and imprecision. Our confidence in the effect estimate is limited: The true effect may be substantially different from the estimate of the effect (Table 4). Further research is likely to have an important impact and change our findings.

INSERT TABLE 4 ABOUT HERE

3.4 Reduction

Eight studies were identified that were considered to meet the criteria for reduction where participants were not seeking treatment for, nor diagnosed with, a substance use disorder (including alcohol) (Correia, Benson, & Carey, 2005; Georgakouli et al., 2017; Murphy, Pagano, & Marlatt, 1986; Oaten & Cheng, 2006; Reddy, Dick, Gerber, & Mitchell, 2014; Scott & Myers, 1988; Weinstock, Capizzi, Weber, Pescatello, & Petry, 2014; Weinstock, Petry, Pescatello, & Henderson, 2016). Three focussed on both alcohol and other drug use (Correia et al., 2005; Reddy et al., 2014; Scott & Myers, 1988), and five focussed solely on alcohol use (Georgakouli et al., 2017; Murphy et al., 1986; Oaten & Cheng, 2006; Weinstock et al., 2014, 2016). No study focussed solely on PA for the reduction of other drug use. The number of participants in each study ranged from n=11 to n=133.

For details of included studies, see Table 5.

INSERT TABLE 5 ABOUT HERE

3.4.1 Populations

Five of the studies (four in the USA and one in Australia) recruited undergraduate university students (Correia et al., 2005; Murphy et al., 1986; Oaten & Cheng, 2006; Weinstock et al., 2014, 2016), one study conducted in Greece recruited heavy drinking male volunteers (Georgakouli et al., 2017), another study in the USA recruited females with at least sub-threshold post-traumatic stress disorder (Reddy et al., 2014), and another recruited "native" adolescents in Canada (Scott & Myers, 1988).

3.4.2 Interventions

Interventions varied in intensity and duration from a one off provision of oral and written instruction to increase and self-monitor PA in the next 28 days (Correia et al., 2005) to 8 weeks of three times weekly running session of 70 minutes with instructions to run "some other time of the week" on their own (Murphy et al., 1986). One study of within subject pre-post design reported no more information than an eight week supervised exercise intervention of moderate intensity at 50-60% of heart rate reserve (Georgakouli et al., 2017). Another intervention involving sedentary undergraduate students included three to four times per week over eight weeks of gym based exercise tailored to the individual (Oaten & Cheng, 2006) and also

incorporated a "thought suppression" task. Two interventions recruiting alcohol drinking college students in the USA utilised a counselling-based intervention; one compared motivational enhancement therapy (MET) with MET plus contingency management (Weinstock et al., 2014); the other (Weinstock et al., 2016) consisted of an intervention including two motivational interviewing (MI) sessions with eight weekly exercise contracting sessions. The study compared the impact of contingency management, in one group reinforcing the completion of physical activities and in the other reinforcement was offered for attending the exercise contracting sessions. One study recruited women with at least sub-threshold PTSD and offered twelve 75-minute sessions of trauma-sensitive hatha yoga incorporating elements of mindfulness and dialectical behavioural therapy.

3.4.3 Controls/comparators

Only three studies had what could be considered a true control condition. One three arm randomised trial (Murphy et al., 1986) compared running to either meditation or a no treatment control asked to keep journals of their behaviour. Another 3 arm randomised trial(Correia et al., 2005) compared oral and written advice to exercise with oral and written advice to reduce frequency of substance consumption and with a control group. Another two arm RCT compared hatha yoga with an assessment control group. One further study used a waiting list control phase (Oaten & Cheng, 2006). The remaining studies consisted of two experimental arms (Weinstock et al., 2014, 2016).

3.4.4 Outcomes

Two studies reported data collected using the timeline follow back method (Weinstock et al., 2014, 2016). Other studies report data collected using a variety of questionnaires designed to capture alcohol consumption on a daily or weekly basis, although one study collected data using the Alcohol Use Disorders Identification Test (AUDIT) and the Drug Use Disorder Identification Test (DUDIT) (Reddy et al., 2014). The majority of follow up data was collected at the end of the intervention period with the longest follow up at six months post baseline (Weinstock et al., 2016).

Of the randomised studies with a control group, one study of three times weekly running demonstrated a significant reduction in alcohol consumption of 60% at longest follow up compared to control, and a non-significant reduction compared to the meditation arm (Murphy et al., 1986). Providing written and oral information on increasing PA compared to information on other drug use reduction significantly reduced the number ofdrug use days (includes alcohol

and other drugs) from baseline to follow up (Correia et al., 2005) by approximately 2 days in activity group for the previous 28 days. An intervention comparing yoga to a control group (Reddy et al., 2014) saw improvements in both AUDIT and DUDIT scores one month post intervention, and although the scores worsened for the control group, the differences were not statistically significant. One study using a wait list control design with 3 cohorts saw a reduction of 5 standard drinks per week during the intervention phase compared to the control phase. One small within subjects study (n=11) reported a significant reduction in all variables at the end of the intervention relating to alcohol consumption, most notably a reduction of alcohol consumption from 19.00 (SD=3.20) alcohol units at baseline to 11.64 (SD=3.03) at follow up (Georgakouli et al., 2017). However, this study reported no change in variables related to desire to reduce or stop drinking. One study examining MET compared to MET plus contingency management found no differences on alcohol use for either time or condition (Weinstock et al... 2014) despite increases in self-reported levels of PA. However, this pilot study had a limited sample size (n=31) and a baseline imbalance (the MET plus contingency management had significantly more drinking days at baseline than the MET alone group. The other study comparing two experimental conditions involving PA (Weinstock et al., 2016) showed that reinforcing either attendance at an exercise contracting session or for completing contracted exercise activities made no difference, as significant reductions in number of weekly drinks and weekly binge drinking episodes at all follow ups was seen in both arms, with no difference between groups. They also report that changes in PA levels were not predictive of the changes observed in alcohol drinking behaviour.

Secondary outcomes

Several studies (Georgakouli et al., 2017; Murphy et al., 1986; Scott & Myers, 1988; Weinstock et al., 2014) reported improvements in physical fitness measures as a result of intervention at follow up. Self-reported levels of PA were also shown to increase across a variety of interventions (Correia et al., 2005; Georgakouli et al., 2017; Weinstock et al., 2014). Adherence data relating to PA was sparse and rarely reported. One study reports 100% completion of the intervention, with participants averaging running 3.4 times per week (Murphy et al., 1986) over an eight week intervention, and another reports an average attendance of 6.94 sessions out of a possible eight exercise contracting sessions over eight weeks, where subsequently around 60% of planned activities were verified completed. No studies report mediating effects of PA on alcohol and substance use outcomes.

No serious adverse events related to PA were reported in any of the studies

3.4.5 Meta-analyses

Only one analysis with four studies focussed on alcohol consumption was possible, presented as changes in total drinks per week at end of intervention.

INSERT FIGURE 4 ABOUT HERE

Correia (2005) reported a three-arm randomised trial with two intervention groups and one control group. Both intervention groups involved PA, thus, we combined two intervention groups into one group using the methods described in the Cochrane handbook.

Three studies (Correia et al., 2005; Weinstock et al., 2014, 2016) reported mean units of drinks per week at baseline and the end of intervention. We calculated the change in mean units of drinks per week and its associated standard deviation for both intervention and control groups. The standard deviation was calculated by assuming 0.5 as the correlation coefficients between baseline measurements and final measurements (Figure 4). We carried out a sensitivity analysis of assuming correlation coefficients to be 0.7 (Figure 5) and 0.9 (Figure 6).

INSERT FIGURES 5 AND 6 ABOUT HERE

The overall standardised mean difference (SMD) in total drinks per week was -0.27 (95% CI: -0.69 to 0.15) from the random-effect meta-analysis and -0.24 (95%CI: -0.51 to 0.03) from the fixed-effect meta-analysis, suggesting insufficient evidence for the effect of exercise on reducing the total drinks per week.

A subgroup analysis of three randomised controlled trials (Correia et al., 2005; Weinstock et al., 2014, 2016) showed an overall SMD of -0.15 (95% CI: -0.52 to 0.22), indicating insufficient evidence for the effect of the intervention on reducing total drinks per week. There was one within-subject study (Georgakouli et al., 2017), where the SMD is -1.01 (95%CI: -1.90 to -0.11).

3.4.6 Risk of bias and quality appraisal

Of five randomised controlled trials, one study was judged at high risk of bias (Murphy et al., 1986) and four had some concerns over risk of bias (Correia et al., 2005; Reddy et al., 2014; Weinstock et al., 2014, 2016). Of three studies of non-randomised design, two were judged to be at severe risk of bias (Oaten & Cheng, 2006; Scott & Myers, 1988), and one at critical risk of bias (Georgakouli et al., 2017). (*See supplementary file 1*).

3.4.7 Quality of the evidence

Using the GRADE assessment of quality (Guyatt et al., 2008), the evidence for PA and reduction of alcohol and other drug use was consistently downgraded due to study limitations, inconsistency of results, indirectness of evidence and imprecision. We have very little confidence in the effect estimate: the true effect is likely to be substantially different from the estimate of effect. Further research is needed to draw any conclusions (Table 6).

INSERT TABLE 6 ABOUT HERE

3.5 Treatment

Nineteen studies identified were considered to meet the criteria for PA in the treatment of alcohol and other drug use (Abrantes et al., 2017; Brown et al., 2014, 2010; Buchowski et al., 2011; Burling, Seidner, Robbins-Sisco, Krinsky, & Hanser, 1992; Colledge et al., 2017; Cutter et al., 2014; De La Garza et al., 2016; Donaghy, 1997; Giesen, Zimmer, & Bloch, 2016; Hallgren, Romberg, Bakshi, & Andréasson, 2014; Linke et al., 2019; Mamen, Pallesen, & Martinsen, 2011; Rawson et al., 2015; Kirsten K Roessler et al., 2017; Shaffer, Lasalvia, & Stein, 1997; Sinyor, Brown, Rostant, & Seraganian, 1982; Weinstock, Barry, & Petry, 2008). Five report on both alcohol and other drug use (Burling et al., 1992; Colledge et al., 2017; Linke et al., 2019; Mamen et al., 2011; Weinstock et al., 2008), 7 on solely alcohol use (Abrantes et al., 2017; Brown et al., 2014; Donaghy, 1997; Giesen et al., 2016; Hallgren et al., 2014; Kirsten K Roessler et al., 2016; Hallgren et al., 2014; Sinyor et al., 2017; Sinyor et al., 1982), and 7 on solely other drug use use (Brown et al., 2015; Shaffer et al., 2011; Cutter et al., 2014; De La Garza et al., 2016; Rawson et al., 2015; Shaffer et al., 1997; Trivedi et al., 2017). The number of participants in each study ranged from n=12 (Buchowski et al., 2011) to n=302 (Trivedi et al., 2017).

For details of included studies see Table 7.

INSERT TABLE 7 ABOUT HERE

3.5.1 Populations

All studies included adults who were either diagnosed as alcohol or substance dependent (SUD) or were engaged in specialist treatment programmes across a variety of settings (e.g. inpatient, outpatient, community, or residential programmes), one focussed solely on currently

abstinent patients with severe alcohol dependence (Giesen et al., 2016). Only one study included participants not receiving specialist alcohol or other drug treatment (non-treatment seeking cannabis dependent adults (Buchowski et al., 2011)). One study included people attending heroin assisted treatment (Colledge et al., 2017) and two studies those engaged in methadone maintenance therapy (Cutter et al., 2014; Shaffer et al., 1997). One study included inactive alcohol dependent women with depressive symptoms (Abrantes et al., 2017), one veterans of a residential programme for homelessness and other drug abuse (Burling et al., 1992), and one veterans attending an outpatient drug and alcohol programme (Linke et al., 2019). Along with alcohol, other drugs used included heroin, opioids, methamphetamine, cocaine, stimulants, and polysubstance use. The majority of the studies were conducted in the USA (n=12), with one study conducted in each of Switzerland, Scotland, Germany, Sweden, Norway, Denmark, and Canada.

3.5.2 Interventions

Interventions varied greatly across studies: including: supervised treadmill exercise sessions three times a week aimed at achieving a predefined 'dose' of PA for 12 weeks (Trivedi et al., 2017); ten supervised treadmill sessions at 60-70% of heart rate reserve over two weeks (Buchowski et al., 2011); three 30-minute treadmill session at 75% of maximum heart rate with concurrent computerised CBT modules and up to \$700 and new running shoes, socks, shorts and a t-shirt for attending all sessions (De La Garza et al., 2016); one to one consultations with a PA counsellor weekly or biweekly for 12 weeks and provision of a FitBit activity tracker to guide progressive goal setting (Abrantes et al., 2017); a 12 week multicomponent intervention of group psychoeducation for exercise, gym membership and weekly group activity, and provision of FitBit activity tracker (Linke et al., 2019); community based participation in a soft ball team playing matches once a week with training sessions twice a week for six months (Burling et al., 1992); a 12 week multicomponent intervention consisting of moderate intensity aerobic exercise, group behavioural treatment, and an incentive system (Brown et al., 2014); 12 weeks of parallel groups chosen by the participant including either moderate to vigorous varied activities (e.g. climbing, badminton, strength training, or dance) or walking and coordination games for those less physically abled or with a dislike of sports (Colledge et al., 2017); eight weeks of active video gameplay (Wii Fit Plus) for 20-25 minutes five times per week (Cutter et al., 2014): 10 weeks of weekly 90 minute yoga sessions combined with instruction to complete yoga at home once per day (Hallgren et al., 2014); and twice weekly supervised running sessions for 24 weeks (Roessler et al., 2017).

Adherence

3.5.3 Controls/comparators

Of the 10 randomised controlled trials (three of which had three-arms), six employed controlled conditions matched to the PA intervention in terms of time, frequency, and duration without a PA element (Colledge et al., 2017; Cutter et al., 2014; De La Garza et al., 2016; Donaghy, 1997; Rawson et al., 2015; Trivedi et al., 2017), one compared brief advice to exercise (Brown et al., 2014), and three included control arms consisting of treatment as usual (Hallgren et al., 2014; Roessler et al., 2017; Shaffer et al., 1997). Three prospective studies of non-randomised design compared PA with treatment as usual (Burling et al., 1992; Giesen, Zimmer, & Bloch, 2016; Sinyor et al., 1982); and one retrospective controlled study compared those who chose PA as a contingency management plan for preventing relapse with those who chose non-PA activities (Weinstock et al., 2008).

3.5.4 Outcomes

Of the 19 studies, seven included biochemical verification of abstinence (e.g. urine toxicology, blood samples, or breath tests) (Cutter et al., 2014; De La Garza et al., 2016; Donaghy, 1997; Hallgren et al., 2014; Rawson et al., 2015; Trivedi et al., 2017; Weinstock et al., 2008), nine studies relied on self-reported measures (Abrantes et al., 2017; Brown et al., 2014, 2010; Buchowski et al., 2011; Colledge et al., 2017; Linke et al., 2019; Mamen et al., 2011; Roessler et al., 2017; Sinyor et al., 1982), and three studies included data obtained from secondary sources such as hospital or clinical records (Burling et al., 1992; Giesen et al., 2016; Shaffer et al., 1997). The most commonly used measure for obtaining alcohol and other drug use use was the Timeline Follow Back (TLFB) method (Sobell & Sobell, 1992) used for the primary alcohol and other drug use outcome in nine studies (Abrantes et al., 2017; Brown et al., 2014, 2010; Buchowski et al., 2011; Colledge et al., 2017; Hallgren et al., 2014; Linke et al., 2019; Roessler et al., 2017; Trivedi et al., 2017; Trivedi et al., 2017; Trivedi et al., 2017; Hallgren et al., 2014; Linke et al., 2019; Roessler et al., 2017; Trivedi et al., 2017).

Alcohol

Of the studies with a control group, only one study (Brown et al., 2014) with 26 participants reported statistically significant beneficial effects of a multicomponent PA intervention on self-reported alcohol use (number of drinking and heavy drinking days) compared to usual care during the intervention period, but the difference was not sustained at 12 weeks follow up. Three other studies showed a non-significant trend in favour of a PA intervention compared to a

control (Giesen et al., 2016; Hallgren et al., 2014; Sinyor et al., 1982), and two studies showed no differences between arms. One study of pre-post design showed a significant reduction in drinking days following a multicomponent PA intervention (12 weeks) with 44% remaining abstinent throughout (Abrantes et al., 2017).

Other drugs

All other drug use studies (n=7) involved a control condition. Only one study reported significant reductions in levels of use of the targeted drug (cannabis) (Buchowski et al., 2011) at end of two weeks of ten treadmill running sessions among 12 participants compared to control. One threearm study showed a non-significant trend for lower levels of cocaine use throughout the study in favour of walking and running conditions compared to a sitting condition (De La Garza et al., 2016), however when data from the walking and running groups were combined, it showed significant differences in favour of the active group compared to passive sitting. One other study showed a non-significant trend in favour of a PA intervention on abstinent rates up to 6 months post discharge from residential care for methamphetamine use (Rawson et al., 2015). Four other studies reported no significant differences between arms (Colledge et al., 2017; Cutter et al., 2014; Shaffer et al., 1997; Trivedi et al., 2017).

Comorbid alcohol and other drug use

Two studies with a control condition reported significant results. One of which demonstrated a higher rate of abstinence at three months post discharge from outpatient care following participation in a softball team (Burling et al., 1992). The other, a retrospective control comparison, showed those who chose to participate in a range physical activities achieved longer periods of abstinence than those who didn't (Weinstock et al, 2008).

Two studies of pre-post design reported significantly lower levels of use following a 12 week multicomponent PA intervention compared to baseline (Brown et al., 2010; Linke et al., 2019), but in one of these studies with a three month follow up the effect diminished (Brown et al., 2010). One other pre-post study reported no effect on screening scores for alcohol and other drug use use of an adjuvant PA intervention during outpatient treatment (Mamen et al., 2011).

Secondary outcomes

PA levels were reported in a variety of ways, and in some cases not at all. Two studies using FitBit activity trackers reported significant increases in number of daily steps form baseline to

follow up (Abrantes et al., 2017; Linke et al., 2019). Two studies reported higher self-reported levels of PA in the experimental arm compared to a comparison group (Cutter et al., 2014; Donaghy, 1997). Four studies reported measures of improved physical fitness associated with the intervention (Brown et al., 2010; Donaghy, 1997; Linke et al., 2019; Sinyor et al., 1982).

Adherence data was reported in the majority of studies, but in a wide variety of formats. Some were very detailed (e.g. Fitbit was worn for 73% of days and participants completed an average of 4.7 out of 6 scheduled telephone PA counselling sessions)(Abrantes et al., 2017), and some were particularly vague (e.g. "the majority of participants attended twice a week") (Giesen et al., 2016). An adherence rate of around 60-70% of planned intervention sessions was the most commonly reported range (Abrantes et al., 2017; Brown et al., 2014, 2010; Cutter et al., 2014; Linke et al., 2019; Rawson et al., 2015; Trivedi et al., 2017). Some studies considered sensitivity analyses related to adherence to PA (regardless of allocation) or the intervention, and showed higher levels of adherence frequently associated with better outcomes related to alcohol or substance use (Brown et al., 2014, 2010; Rawson et al., 2015; Roessler et al., 2017; Trivedi et al., 2017).

One study reported that better outcomes were reported for the PA intervention in patients with less severe methamphetamine use compared to those with higher levels (Rawson et al., 2015).

A dose-response relationship between PA and alcohol use was suggested by another study, reporting a 4% reduction in alcohol use for each extra exercising day (Roessler et al., 2017).

No serious adverse events related to PA were reported in any of the studies

3.5.5 Meta-analyses

Only two studies had outcome data on alcohol abstinence suitable for the meta-analysis. One other study (Giesen et al., 2016) reported relapse rates but the data were too small to incorporate.

One study (Donaghy, 1997) reported the number of people who relapsed back to alcohol use at the end of intervention. The other study (Sinyor et al., 1982) reported the abstinence rate from alcohol, based on which we calculated the number of people who relapsed. The results from these two studies were consistent, with overlapping confidence intervals.

The estimated overall risk ratio for alcohol abstinence was 1.56 (95%CI: 0.78 to 3.14) from fixed-effect meta-analysis and 1.79 (95%: 1.29 to 2.47) from random-effect meta-analyses. There was substantial between-study heterogeneity ($I^2 = 67.1\%$) (figure 7).

INSERT FIGURE 7 ABOUT HERE

The results from random-effect meta-analysis accounted for the between-study heterogeneity, indicating insufficient evidence for the effect of PA interventions on alcohol abstinence.

3.5.6 Risk of bias and quality appraisal

Of the ten studies of randomised design, four were judged at high risk of bias (Donaghy, 1997; Hallgren et al., 2014; Roessler et al, 2017; Shaffer et al., 1997) and six with some concerns over risk of bias (Brown et al., 2014; Colledge et al., 2017; Cutter et al., 2014; De La Garza et al., 2016; Rawson et al., 2015; Trivedi et al., 2017). Of the eight studies of non-random design, six were judged to be at severe risk of bias (Buchowski et al., 2011; Burling et al., 1992; Giesen et al., 2016; Mamen et al., 2011; Sinyor et al., 1982; Weinstock et al., 2008), and two at moderate risk of bias (Abrantes et al., 2017; Brown et al., 2010). *(See supplementary file 1)*.

3.5.7 Quality of the evidence

Using the GRADE assessment of quality (Guyatt et al., 2008), the evidence for PA and the reduction of alcohol and other drug use was consistently downgraded due to study limitations, inconsistency of results, indirectness of evidence and imprecision, giving very little confidence in the effect estimate: The true effect is likely to be substantially different from the estimate of effect. Further research is needed to draw any conclusions (Table 8).

INSERT TABLE 8 ABOUT HERE

3.6 Economic Data

Whilst we had intended locating economic evaluations with a view to conduction an analysis of economic data, no usable data was found in any of the included studies.

4. Discussion

This is the most comprehensive review of evidence on the effects of PA interventions for the prevention, reduction, and treatment of alcohol and other drug use. The broad scope ensured maximum coverage of what is a relatively under researched field, while maintaining a clear

framework to help the reader identify how research links to specific questions and phases in developing an evidence-base for efficacy, effectiveness, and mechanisms.

Prevention.

The concept of using PA to prevent the initiation of alcohol and other drug use was the least well researched area with only five studies identified and all taking place in the USA. This is likely due to the challenges and cost of designing experimental studies requiring a long duration of follow up to evidence any effect. The multi-component nature of interventions which largely were targeted at younger people in education added to the complexity, as isolating the specific impact of PA was problematic. Whilst the meta-analysis completed within this review suggests a modest favourable effect of PA on subsequent initiation of alcohol and other drug use outcomes, this should be treated cautiously due to the heterogeneity of the interventions. One study focussed on "at risk" youth and showed favourable outcomes (Collingwood et al., 1991), particularly among those who increased their levels of physical fitness. It may be that interventions focussed on those who are at risk of initiating alcohol and other drug use are more beneficial than those that are broader in their aim. More robust larger studies accurately describing changes in PA levels (perhaps alongside structured exercise programmes) and subsequent outcomes are needed with appropriate statistical analysis to single out the effects of PA from other possible influences on outcomes.

The framework shown in Figure 1, highlights the current limited research available on which PA related behaviours can influence uptake of alcohol and other drug use, while also laying out future research questions to be answered. For example, do structured exercise programmes and/or daily physical activity help to reduce the risk of initiating alcohol and other drug use and if so, is there a dose response and what are the cognitive, affective and physiological mechanisms? Related questions emerge in terms of what interventions can have sustainable effects on behaviour, and how much support and of what type is needed to influence behaviour change processes?

Reduction

Research relating to PA and the reduction of alcohol and other drug use use among those not seeking treatment nor diagnosed with a use disorder was found to lack sufficient consistency to draw conclusions relating to its effect, highlighted by only four studies included in the metaanalysis for one common outcome. The studies identified were of different designs, and of low quality with all being considered at high risk of bias. The majority of studies included college students which limits generalisability, and the heterogeneity of interventions limits any inference about specific effective components and design.

With reference to Figure 1, there remains uncertainty about which PA related behaviours can help reduce alcohol and other drug use. There is insufficient data to address our secondary aims in terms of PA dose, mechanisms of change, and detail related to effective intervention components. There are indications that alcohol consumption increased during COVID-19 lockdown in some cultures (Da, Im, & Schiano, 2020) and future research may help to understand if those who were less sedentary and did more daily physical activity or exercise were less likely to increase alcohol consumption to harmful levels and if so, was there a dose response relationship and what mechanisms were involved? We may also learn more about if and how individuals developed strategies to use PA to self-regulate alcohol and substance use during lockdown, though these processes may be best understood through mixed methods.

Treatment

The most well researched area was for PA in the treatment of alcohol and other drug use amongst those seeking treatment or diagnosed with a use disorder, yet conclusions are again difficult to make due to heterogeneity of study design, populations, interventions, and outcomes. Studies were a mix of efficacy and effectiveness studies and of generally poor quality (no studies rated at low risk of bias). In the absence of any adverse events being reported, not any of the studies reporting increases in levels of use, there is no indication that PA intervention pose any risk to people using alcohol and other drugs. With reference to our framework in Figure 1, the intervention in only four studies included details of a tailored motivational element to the intervention (i.e. one to one or groups motivation sessions) (Abrantes et al., 2017; Brown et al., 2014; Brown, Prince, Minami, & Abrantes, 2016; Linke et al., 2019), rather than or in addition to a structured exercise programme. Such a tailored approach may offer those in the treatment setting greater scope to develop and use behaviour change skills to manage PA and an addiction when they are ready to make changes. In the studies that did report PA engagement during an intervention there appeared to be a dose response relationship, which implies interventions need a stronger focus on overcoming barriers to being physically active, especially for those with higher levels of drug use. From within subjects studies, only one did not report changes in levels of use at the end of intervention and was a yoga based intervention with no data on adherence to PA (Shaffer et al., 1997) suggesting the modality and dose of PA may be important in producing positive outcomes and the one study with longer term outcomes and reported a return to pre-intervention levels of use. More understanding of how to create

changes in PA long term is needed, and consideration for this should be built into intervention design. Only one RCT included appropriate power calculations to detect changes in the primary outcome (Trivedi et al., 2017) but failed to detect significant changes in levels of drug (stimulant) use. The intervention was prescriptive in nature with no tailored motivational support where participants required to exercise regularly on a treadmill to complete a 'dose' of PA equivalent to the weekly guidelines of 150 minutes of MVPA per week, which suggests empowering individuals to complete PA through tailored approaches outlined above may have more success. There was also limited evidence to suggest PA may be more effective for people with lower levels of drug use, which may have implications for when PA interventions are introduced and may be best suited to when levels of use are stable or under control. Studies varied in terms of setting, whether as adjunct to an inpatient or outpatient programme, and no clear trend was evident to suggest how an intervention might be best placed.

Considerable heterogeneity in study design, populations, interventions, and outcomes limits any firm conclusions on the effects of PA on alcohol and other drug use. The majority were pilot studies or exploratory in nature with speculative interpretation and conclusions.

The treatment studies included in this review represent a wide variety of PA modalities and approaches, the majority of which have shown potentially promising effects on alcohol and other drug use outcomes. However, no studies included in the review included an objective measure of physical activity. Some studies did assess fitness change as an indicator of exercise adherence (and these studies had a tendency to report positive outcomes on alcohol and other drug use) but further research is needed that can quantify both sedentary behaviour and different intensities of PA.

5. Limitations

The range of literature we identified, in terms of study and intervention design, added to the challenge of conducting this review. We hope the way the manuscript is presented adds clarity but we accept that the framework used and focus on prevention, reduction and treatment may have involved over simplification in describing which populations were involved, what the intervention and control conditions involved and how the outcomes were defined. Despite the inclusion of numerous studies under each of the aims, meta analyses were limited by the lack of comparable data reported in the literature meaning any findings should be treated with caution. Because the review identified some studies which involved a multi-component intervention, we had to make some difficult decision about whether or not to include the study in a review of the

effects of PA on our outcomes of interest. As a result, some multi-component interventions were excluded where PA was not deemed to be of sufficient focus or of sufficient intensity and participation was not evident.

6. Conclusions

This is the first rigorous systematic review of the effects of PA interventions for the prevention, reduction and treatment of alcohol and other drug use, and to determine if there is evidence for an optimal dose of PA, and any specific mechanisms involved in how PA influences alcohol and other drug use. Overall, the quality of evidence is limited, and only a few studies were adequately designed to provide any confidence in the findings. Firm conclusions are difficult to make due to the numerous limitations in the research identified. The review revealed that further research, with more rigorous approaches as outlined in this review, is need to understand how to make PA interventions acceptable and feasible (in terms of delivery mode and dose) in the context of prevention, reduction and treatment, and to test the effects of such interventions on alcohol and other drug use in well-designed studies.

7. Acknowledgements

Funding

This paper presents independent research funded by the NIHR under its Research for Patient Benefit (RfPB) Programme (Grant Reference Number PB-PG-0215-36117). The views expressed are those of the author(s) and not necessarily those of the NHS, the NIHR or the Department of Health & Social Care.

This report is independent research supported by the National Institute for Health Research Applied Research Collaboration South West Peninsula. The views expressed in this publication are those of the authors and not necessarily those of the National Institute for Health Research or the Department of Health and Social Care.

References

- Abrantes, A. M., Blevins, C. E., Battle, C. L., Read, J. P., Gordon, A. L., & Stein, M. D. (2017). Developing a Fitbit-supported lifestyle physical activity intervention for depressed alcohol dependent women. *Journal of Substance Abuse Treatment*, *80*, 88–97. https://doi.org/10.1016/j.jsat.2017.07.006
- Borenstein, M., Hedges, L. V., Higgins, J. P. T., & Rothstein, H. R. (2010). A basic introduction to fixed-effect and random-effects models for meta-analysis. *Research Synthesis Methods*, 1(2), 97–111. https://doi.org/10.1002/jrsm.12
- Brown, R. A., Abrantes, A. M., Minami, H., Read, J. P., Marcus, B. H., Jakicic, J. M., ... Stuart, G. L. (2014). A preliminary, randomized trial of aerobic exercise for alcohol dependence. *Journal of Substance Abuse Treatment*, 47(1), 1–9. https://doi.org/10.1016/j.jsat.2014.02.004
- Brown, R. A., Abrantes, A. M., Read, J. P., Marcus, B. H., Jakicic, J., Strong, D. R., ... Gordon,
 A. A. (2010). A pilot study of aerobic exercise as an adjunctive treatment for drug
 dependence. *Mental Health and Physical Activity*, *3*(1), 27–34.
 https://doi.org/10.1016/j.mhpa.2010.03.001
- Brown, R. A., Prince, M. A., Minami, H., & Abrantes, A. M. (2016). An exploratory analysis of changes in mood, anxiety and craving from pre- to post-single sessions of exercise, over 12 weeks, among patients with alcohol dependence. *Mental Health and Physical Activity*, *11*, 1–6. https://doi.org/10.1016/j.mhpa.2016.04.002
- Buchowski, M. S., Meade, N. N., Charboneau, E., Park, S., Dietrich, M. S., Cowan, R. L., & Martin, P. R. (2011b). Aerobic exercise training reduces cannabis craving and use in nontreatment seeking cannabis-dependent adults. *PLoS ONE*, *6*(3), e17465. https://doi.org/10.1371/journal.pone.0017465
- Burling, T. A., Seidner, A. L., Robbins-Sisco, D., Krinsky, A., & Hanser, S. B. (1992). Batter up!
 Relapse prevention for homeless veteran substance abusers via softball team participation.
 Journal of Substance Abuse, *4*(4), 407–413. Retrieved from
 http://www.ncbi.nlm.nih.gov/pubmed/1338187
- Butzer, B., LoRusso, A., Shin, S. H., & Khalsa, S. B. (2017). Evaluation of yoga for preventing adolescent substance use risk factors in a middle school setting: a preliminary group-

randomized controlled trial. *J Youth Adolesc*, *46*(3), 603–632. https://doi.org/10.1007/s10964-016-0513-3

- Colledge, F., Vogel, M., Dürsteler-Macfarland, K., Strom, J., Schoen, S., Pühse, U., & Gerber, M. (2017). A pilot randomized trial of exercise as adjunct therapy in a heroin-assisted treatment setting. *Journal of Substance Abuse Treatment*, *76*, 49–57. https://doi.org/10.1016/j.jsat.2017.01.012
- Collingwood, T. R., Reynolds, R., Kohl, H. W., Smith, W., & Sloan, S. (1991). Physical fitness effects on substance abuse risk factors and use patterns. *Journal of Drug Education*, *21*(1), 73–84. Retrieved from http://www.ncbi.nlm.nih.gov/pubmed/2016666
- Collingwood, T. R., Sunderlin, J., Reynolds, R., & Kohl 3rd, H. W. (2000). Physical training as a substance abuse prevention intervention for youth. *J Drug Educ*, *30*(4), 435–451. https://doi.org/10.2190/rvue-9xw7-tyrq-ejr8
- Correia, C. J., Benson, T. A., & Carey, K. B. (2005). Decreased substance use following increases in alternative behaviors: a preliminary investigation. *Addictive Behaviors*, *30*(1), 19–27. https://doi.org/10.1016/j.addbeh.2004.04.006
- Cutter, C. J., Schottenfeld, R. S., Moore, B. A., Ball, S. A., Beitel, M., Savant, J. D., ... Barry, D. T. (2014). A pilot trial of a videogame-based exercise program for methadone maintained patients. *Journal of Substance Abuse Treatment*, *47*(4), 299–305. https://doi.org/https://doi.org/10.1016/j.jsat.2014.05.007
- Da, B. L., Im, G. Y., & Schiano, T. D. (2020). COVID-19 hangover: a rising tide of alcohol use disorder and alcohol-associated liver disease. *Hepatology (Baltimore, Md.)*. https://doi.org/10.1002/hep.31307
- De La Garza, R., Yoon, J. H., Thompson-Lake, D. G. Y., Haile, C. N., Eisenhofer, J. D., Newton, T. F., & Mahoney, J. J. (2016). Treadmill exercise improves fitness and reduces craving and use of cocaine in individuals with concurrent cocaine and tobacco-use disorder.
 Psychiatry Research, 245, 133–140. https://doi.org/10.1016/j.psychres.2016.08.003
- Degenhardt, L., Bharat, C., Glantz, M. D., Sampson, N. A., Scott, K., Lim, C. C. W., ... Kessler,
 R. C. (2019). The epidemiology of drug use disorders cross-nationally: Findings from the
 WHO's World Mental Health Surveys. *International Journal of Drug Policy*, *71*, 103–112.
 https://doi.org/10.1016/j.drugpo.2019.03.002

- Donaghy, M. E. (1997). *The investigation of exercise as an adjunct to the treatment and rehabilitation of the problem drinker.* Retrieved from http://theses.gla.ac.uk/3250/1/1997donaghyphd.pdf
- Engelmann, A. J., Aparicio, M. B., Kim, A., Sobieraj, J. C., Yuan, C. J., Grant, Y., & Mandyam, C. D. (2014). Chronic wheel running reduces maladaptive patterns of methamphetamine intake: regulation by attenuation of methamphetamine-induced neuronal nitric oxide synthase. *Brain Structure & Function*, *219*(2), 657–672. https://doi.org/10.1007/s00429-013-0525-7
- Fareed, A., Casarella, J., Amar, R., Vayalapalli, S., & Drexler, K. (2009). Benefits of retention in methadone maintenance and chronic medical conditions as risk factors for premature death among older heroin addicts. *Journal of Psychiatric Practice*, *15*(3), 227–234. https://doi.org/10.1097/01.pra.0000351884.83377.e2
- Garner, P., Hopewell, S., Chandler, J., MacLehose, H., Schünemann, H. J., Akl, E. A., ...
 Wilson, E. C. (2016). When and how to update systematic reviews: Consensus and checklist. *BMJ (Online)*. https://doi.org/10.1136/bmj.i3507
- Georgakouli, K., Manthou, E., Georgoulias, P., Ziaka, A., Fatouros, I. G., Mastorakos, G., ...
 Jamurtas, A. Z. (2017). Exercise training reduces alcohol consumption but does not affect
 HPA-axis activity in heavy drinkers. *Physiology & Behavior*, *179*, 276–283.
 https://doi.org/https://doi.org/10.1016/j.physbeh.2017.07.003
- Giesen, E. S., Zimmer, P., & Bloch, W. (2016). Effects of an exercise program on physical activity level and quality of life in patients with severe alcohol dependence. *Alcoholism Treatment Quarterly*, 34(1), 63–78. https://doi.org/10.1080/07347324.2016.1113109
- Griswold, M. G., Fullman, N., Hawley, C., Arian, N., Zimsen, S. R. M., Tymeson, H. D., ...
 Gakidou, E. (2018). Alcohol use and burden for 195 countries and territories, 1990-2016: A systematic analysis for the Global Burden of Disease Study 2016. *The Lancet*, 392(10152), 1015–1035. https://doi.org/10.1016/S0140-6736(18)31310-2
- Guyatt, G. H., Oxman, A. D., Vist, G. E., Kunz, R., Falck-Ytter, Y., Alonso-Coello, P., ... GRADE
 Working Group. (2008). GRADE: an emerging consensus on rating quality of evidence and strength of recommendations. *BMJ (Clinical Research Ed.)*, 336(7650), 924–926.
 https://doi.org/10.1136/bmj.39489.470347.AD

- Hallgren, M., Romberg, K., Bakshi, A.-S., & Andréasson, S. (2014). Yoga as an adjunct treatment for alcohol dependence: A pilot study. *Complementary Therapies in Medicine*, 22(3), 441–445. https://doi.org/10.1016/j.ctim.2014.03.003
- Hallgren, M., Vancampfort, D., Giesen, E. S., Lundin, A., & Stubbs, B. (2017). Exercise as treatment for alcohol use disorders: systematic review and meta-analysis. *British Journal of Sports Medicine*, *51*(14), 1058. https://doi.org/10.1136/bjsports-2016-096814
- Hashemi Nosrat Abadi, T., Vaghef, L., Babri, S., Mahmood-Alilo, M., & Beirami, M. (2013).
 Effects of different exercise protocols on ethanol-induced spatial memory impairment in adult male rats. *Alcohol (Fayetteville, N.Y.)*, *47*(4), 309–316.
 https://doi.org/10.1016/j.alcohol.2013.01.008
- Higgins, J. P. T., & Green, S. (2011). Cochrane handbook for systematic reviews of interventions version 5.1.0 [updated March 2011]. In *The Cochrane Collaboration* (p. Table 7.7.a: Formulae for combining groups).
- Higgins, J., Sterne, J., Savovic, J., Page, M., Hrobjartsson, A., Boutron, I., ... Eldridge, S. (2016). A revised tool for assessing risk of bias in randomized trials. In J. Chandler, J. McKenzie, I. Boutron, & V. Welch (Eds.), *Cochrane Database of Systematic Reviews* (p. Issue 10 (Suppl 1)).
- Landale, S. A. (2012). *Trajectories, transitions and turning points: sports, substance misuse, and desistance*. Durham University. Retrieved from http://www.opengrey.eu/item/display/10068/991480
- Linke, S. E., Hovsepians, R., Schnebly, B., Godfrey, K., Noble, M., Strong, D. R., ... Lindamer,
 L. A. (2019). The Go-VAR (Veterans Active Recovery): An adjunctive, exercise-based intervention for veterans recovering from substance use disorders. *Journal of Psychoactive Drugs*, *51*(1), 68–77. https://doi.org/10.1080/02791072.2018.1560518
- Linke, S. E., & Ussher, M. (2015). Exercise-based treatments for substance use disorders: evidence, theory, and practicality. *The American Journal of Drug and Alcohol Abuse*, *41*(1), 7–15. https://doi.org/10.3109/00952990.2014.976708
- Lynch, W. J., Peterson, A. B., Sanchez, V., Abel, J., & Smith, M. A. (2013). Exercise as a novel treatment for drug addiction: a neurobiological and stage-dependent hypothesis. *Neuroscience and Biobehavioral Reviews*, *37*(8), 1622–1644.

https://doi.org/10.1016/j.neubiorev.2013.06.011

- Mamen, A., Pallesen, S., & Martinsen, E. (2011). Changes in mental distress following individualized physical training in patients suffering from chemical dependence. *Eur. J. Sport Sci.*, *11*(4), 269–276. https://doi.org/10.1080/17461391.2010.509889
- Maruyama, A., Macdonald, S., Borycki, E., & Zhao, J. (2013). Hypertension, chronic obstructive pulmonary disease, diabetes and depression among older methadone maintenance patients in British Columbia. *Drug and Alcohol Review*, *32*(4), 412–418. https://doi.org/10.1111/dar.12031
- McGowan, J., Sampson, M., Salzwedel, D. M., Cogo, E., Foerster, V., & Lefebvre, C. (2016). PRESS peer review of electronic search strategies: 2015 guideline statement. *Journal of Clinical Epidemiology*. https://doi.org/10.1016/j.jclinepi.2016.01.021
- McLellan, A. T., Lewis, D. C., O'Brien, C. P., & Kleber, H. D. (2000). Drug dependence, a chronic medical illness: implications for treatment, insurance, and outcomes evaluation. *JAMA*, *284*(13), 1689–1695. Retrieved from http://www.ncbi.nlm.nih.gov/pubmed/11015800
- Miller, W. R., Walters, S. T., & Bennett, M. E. (2001). How effective is alcoholism treatment in the United States? *Journal of Studies on Alcohol*, 62(2), 211–220. Retrieved from http://www.ncbi.nlm.nih.gov/pubmed/11327187
- Murphy, T. J., Pagano, R. R., & Marlatt, G. A. (1986). Lifestyle modification with heavy alcohol drinkers: effects of aerobic exercise and meditation. *Addictive Behaviors*, *11*(2), 175–186. Retrieved from http://www.ncbi.nlm.nih.gov/pubmed/3526824
- Oaten, M., & Cheng, K. (2006). Longitudinal gains in self-regulation from regular physical exercise. Br. J. Health Psychol., 11(4), 717–733. https://doi.org/10.1348/135910706X96481
- Peacock, A., Leung, J., Larney, S., Colledge, S., Hickman, M., Rehm, J., ... Degenhardt, L. (2018, October 1). Global statistics on alcohol, tobacco and illicit drug use: 2017 status report. *Addiction*. Blackwell Publishing Ltd. https://doi.org/10.1111/add.14234
- Popay, J., Roberts, H., Sowden, A., Petticrew, M., Arai, L., Rodgers, M., ... Duffy, S. (2006). Guidance on the Conduct of Narrative Synthesis in Systematic Reviews: A Product from the ESRC Methods Programme. Lancaster. Retrieved from

http://www.lancs.ac.uk/shm/research/nssr/research/dissemination/publications/NS_Synthe sis_Guidance_v1.pdf

- Public Health England. (2013). *Alcohol treatment in England 2012-13*. Retrieved from http://www.nta.nhs.uk/uploads/alcohol2012-13.pdf
- Public Health England. (2014). *Drug Treatment in England 2013-2014*. London. Retrieved from http://www.nta.nhs.uk/uploads/drug-treatment-in-england-2013-14-commentary.pdf
- Public Health England. (2017). *Health Profile for England*. Retrieved from https://www.gov.uk/government/publications/health-profile-for-england
- Ramo, D. E., & Brown, S. A. (2008). Classes of substance abuse relapse situations: a comparison of adolescents and adults. *Psychology of Addictive Behaviors : Journal of the Society of Psychologists in Addictive Behaviors*, 22(3), 372–379. https://doi.org/10.1037/0893-164X.22.3.372
- Rawson, R., Chudzynski, J., Gonzales-Castaneda, R., Ang, A., Dickerson, D., Mooney, L., ... Cooper, C. (2015). Impact of an exercise intervention on methamphetamine use outcomes post residential treatment care. *Drug and Alcohol Dependence*. https://doi.org/10.1016/j.drugalcdep.2015.07.501
- Reddy, S., Dick, A. M., Gerber, M. R., & Mitchell, K. (2014). The effect of a yoga intervention on alcohol and drug abuse risk in veteran and civilian women with posttraumatic stress disorder. *Journal of Alternative and Complementary Medicine (New York, N.Y.)*, 20(10), 750. https://doi.org/10.1089/acm.2014.0014
- Rehm, J., & Shield, K. D. (2019, January 1). Global burden of disease and the impact of mental and addictive disorders. *Current Psychiatry Reports*. Current Medicine Group LLC 1. https://doi.org/10.1007/s11920-019-0997-0
- Roessler, K K, Bramsen, R. H., Dervisevic, A., & Bilberg, R. (2017). Exercise based interventions for alcohol use disorder: A comment on motivational aspects of participation. *Scand J Psychol*, 58(1), 23–28. https://doi.org/10.1111/sjop.12334
- Roessler, K K, Bilberg, R., Sogaard Nielsen, A., Jensen, K., Ekstrom, C. T., & Sari, S. (2017). Exercise as adjunctive treatment for alcohol use disorder: A randomized controlled trial.(Research Article)(Report). *PLoS ONE*, *12*(10), e0186076. https://doi.org/10.1371/journal.pone.0186076

- Sanchez, V., Moore, C. F., Brunzell, D. H., & Lynch, W. J. (2013). Effect of wheel-running during abstinence on subsequent nicotine-seeking in rats. *Psychopharmacology*, 227(3), 403– 411. https://doi.org/10.1007/s00213-012-2964-x
- Scott, K. A., & Myers, A. M. (1988). Impact of fitness training on native adolescents' selfevaluations and substance use. *Can J Public Health*, *79*(6), 424–429.
- Shaffer, H. J., Lasalvia, T. A., & Stein, J. P. (1997). Comparing Hatha yoga with dynamic group psychotherapy for enhancing methadone maintenance treatment: a randomized clinical trial. *Alternative Therapies in Health and Medicine*, *3*(4), 57.
- Sinyor, D., Brown, T., Rostant, L., & Seraganian, P. (1982). The role of a physical fitness program in the treatment of alcoholism. *Journal of Studies on Alcohol*, *43*(3), 380–386. Retrieved from http://www.ncbi.nlm.nih.gov/pubmed/7121004
- Smith, M. A., & Lynch, W. J. (2013). The neurobiology of exercise and drug-seeking behaviour.In P. Ekkekakis (Ed.), *Handbook on Physical Activity and Mental Health*. New York:Routledge.
- Sobell, L. C., & Sobell, M. B. (1992). Timeline Follow-Back. In *Measuring Alcohol Consumption* (pp. 41–72). Totowa, NJ: Humana Press. https://doi.org/10.1007/978-1-4612-0357-5_3
- Sterne, J. A., Hernán, M. A., Reeves, B. C., Savović, J., Berkman, N. D., Viswanathan, M., ... Higgins, J. P. (2016). ROBINS-I: a tool for assessing risk of bias in non-randomised studies of interventions. *BMJ*, i4919. https://doi.org/10.1136/bmj.i4919
- Stinson, F. S., Grant, B. F., Dawson, D. A., Ruan, W. J., Huang, B., & Saha, T. (2005).
 Comorbidity between DSM-IV alcohol and specific drug use disorders in the United States:
 Results from the National Epidemiologic Survey on Alcohol and Related Conditions. *Drug* and Alcohol Dependence, 80(1), 105–116.
 https://doi.org/10.1016/j.drugalcdep.2005.03.009
- Taylor, A. H. (2014). Multiple behaviour change. In R. C. Eklind & G. Tenenbaum (Eds.), Encyclopedia of Sport and Exercise Psychology Vol. 2 (pp. 492–494). Thousand Oaks; CA: Sage.
- Taylor, A H., & Faulkner, G. (2014). Evidence and theory into practice in different health care contexts: A call for more translational science. *Mental Health and Physical Activity*, 7(1), 1–5. https://doi.org/10.1016/j.mhpa.2013.06.007

- Taylor, A H., Oh, H., & Cullen, S. (2013). Acute effect of exercise on alcohol urges and attentional bias towards alcohol related images in high alcohol consumers. *Mental Health* and Physical Activity, 6(3), 220–226. https://doi.org/10.1016/j.mhpa.2013.09.004
- Thanos, P. K., Stamos, J., Robison, L. S., Heyman, G., Tucci, A., Wang, G.-J., ... Volkow, N. D. (2013). Daily treadmill exercise attenuates cocaine cue-induced reinstatement and cocaine induced locomotor response but increases cocaine-primed reinstatement. *Behavioural Brain Research*, 239, 8–14. https://doi.org/10.1016/j.bbr.2012.10.035
- The Centre for Social Justice. (2013). *No Quick Fix: Exposing the depth of Britain's drugs and alcohol problem*. London.
- The National Treatment Agency for Substance Misuse. (2012). *Why Invest? How drug treatment and recovery services work for individuals, communities and society*. London. Retrieved from http://www.nta.nhs.uk/uploads/whyinvest2final.pdf
- Thompson, T. P., Lambert, J. D., Greaves, C. J., & Taylor, A. H. (2018). Intervention delivery fidelity assessment of a counseling-based intervention for promoting smoking reduction and increasing physical activity. *Health Psychology*, *37*(7), 627–637. https://doi.org/10.1037/hea0000613
- Thompson, T. P., Taylor, A. H., Wanner, A., Husk, K., Wei, Y., Creanor, S., ... Wallace, G. (2018). Physical activity and the prevention, reduction, and treatment of alcohol and/or substance use across the lifespan (The PHASE review): protocol for a systematic review. *Systematic Reviews*, 7(1), 9. https://doi.org/10.1186/s13643-018-0674-0
- Trivedi, M. H., Greer, T. L., Rethorst, C. D., Carmody, T., Grannemann, B. D., Walker, R., ... Nunes, E. V. (2017). Randomized controlled trial comparing exercise to health education for stimulant use disorder: Results from the CTN-0037 STimulant Reduction Intervention Using Dosed Exercise (STRIDE) Study. *J Clin Psychiatry*, 78(8), 1075–1082. https://doi.org/10.4088/JCP.15m10591
- United Nations Office on Drugs and Crime. (2012). *World Drug Report 2012*. New York. Retrieved from http://www.unodc.org/documents/data-andanalysis/WDR2012/WDR_2012_web_small.pdf
- Ussher, M. H., Faulkner, G. E. J., Angus, K., Hartmann-Boyce, J., & Taylor, A. H. (2019, October 30). Exercise interventions for smoking cessation. *Cochrane Database of*

Systematic Reviews. John Wiley and Sons Ltd. https://doi.org/10.1002/14651858.CD002295.pub6

- Velicer, W., Redding, C., Paiva, A., Mauriello, L., Blissmer, B., Oatley, K., ... Fernandez, A. (2013). Multiple behavior interventions to prevent substance abuse and increase energy balance behaviors in middle school students. *Practice, Policy, Research, 3*(1), 82–93. https://doi.org/10.1007/s13142-013-0197-0
- Volkow, N. D. (2011). Physical activity may prevent substance abuse. Retrieved February 18, 2015, from http://www.drugabuse.gov/news-events/nida-notes/2011/03/physical-activity-may-prevent-substance-abuse
- Wang, D., Wang, Y., Wang, Y., Li, R., & Zhou, C. (2014). Impact of physical exercise on substance use disorders: a meta-analysis. *PloS One*, *9*(10), e110728. https://doi.org/10.1371/journal.pone.0110728
- Weinstock, J., Barry, D., & Petry, N. M. (2008). Exercise-related activities are associated with positive outcome in contingency management treatment for substance use disorders. *Addictive Behaviors*, 33(8), 1072–1075. https://doi.org/10.1016/j.addbeh.2008.03.011
- Weinstock, J., Capizzi, J., Weber, S. M., Pescatello, L. S., & Petry, N. M. (2014). Exercise as an intervention for sedentary hazardous drinking college students: A pilot study. *Mental Health* and Physical Activity, 7(1), 55–62. https://doi.org/10.1016/j.mhpa.2014.02.002
- Weinstock, J., Petry, N. M., Pescatello, L. S., & Henderson, C. E. (2016). Sedentary college student drinkers can start exercising and reduce drinking after intervention. *Psychology of Addictive Behaviors*. https://doi.org/10.1037/adb0000207
- Werch, C., Moore, M., DiClemente, C. C., Owen, D. M., Jobli, E., & Bledsoe, R. (2003). A sportbased intervention for preventing alcohol use and promoting physical activity among adolescents.(Research Papers). *Journal of School Health*, *73*(10), 380.

World Health Organisation. (2011). *Global status report on alcohol and health*. Geneva. Retrieved from http://www.who.int/substance_abuse/publications/global_alcohol_report/msbgsruprofiles.pd f

World Health Organisation. (2014). *Global status report on alcohol and health 2014*. Geneva. Retrieved from

http://www.who.int/substance_abuse/publications/global_alcohol_report/msb_gsr_2014_1. pdf?ua=1

- World Health Organisation. (2017). WHO | Physical activity. *WHO*. Retrieved from http://www.who.int/topics/physical_activity/en/
- Xie, H., McHugo, G. J., Fox, M. B., & Drake, R. E. (2005). Substance abuse relapse in a tenyear prospective follow-up of clients with mental and substance use disorders. *Psychiatric Services (Washington, D.C.)*, *56*(10), 1282–1287. https://doi.org/10.1176/appi.ps.56.10.1282
- Zschucke, E., Heinz, A., & Strohle, A. (2012). Exercise and Physical Activity in the Therapy of Substance Use Disorders. *Sci. World J.* https://doi.org/10.1100/2012/901741

FIGURES

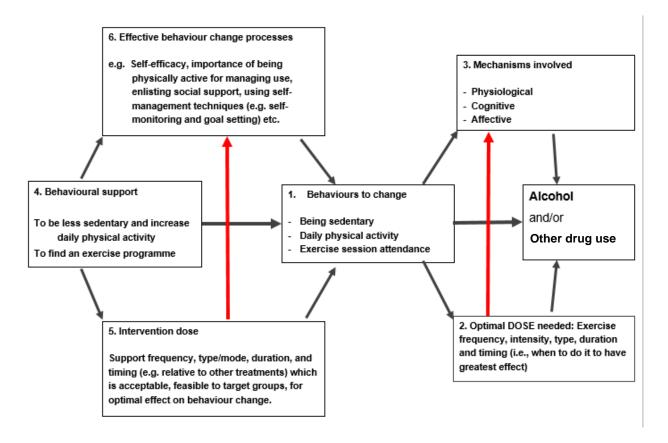


Figure 1 Showing 6 topics of interest in our systematic review (red lines represent where dose can influence mechanism)

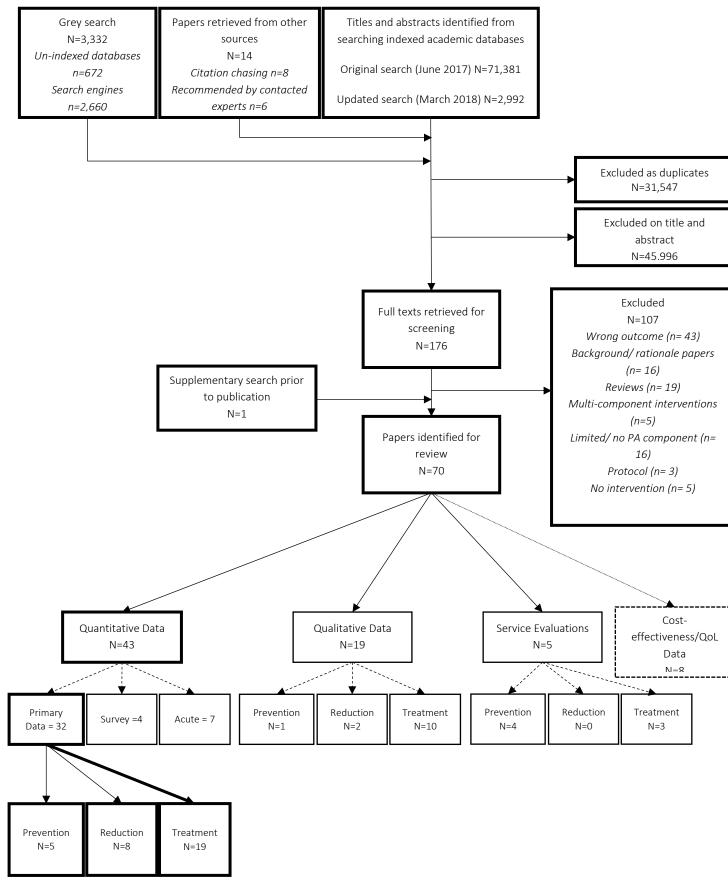


Figure 2 Identification of studies flow diagram

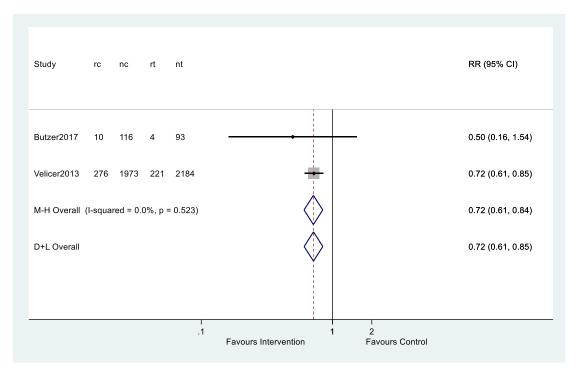


Figure 3 Alcohol Initiation at end of intervention

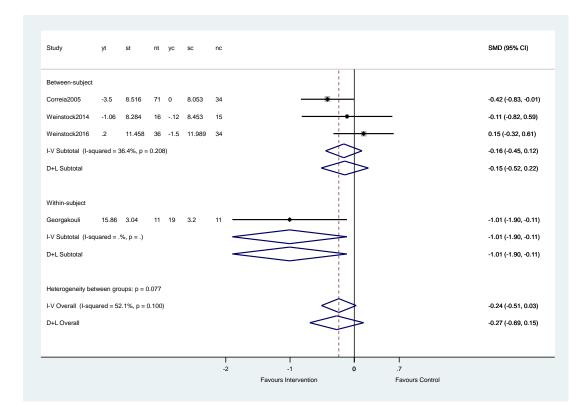


Figure 4 Change in total drinks per week (assuming correlation coefficient of 0.5)

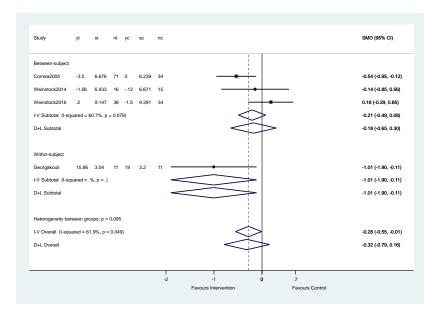


Figure 5 Sensitivity analysis. Change in total drinks per week (assuming correlation coefficient of 0.7)

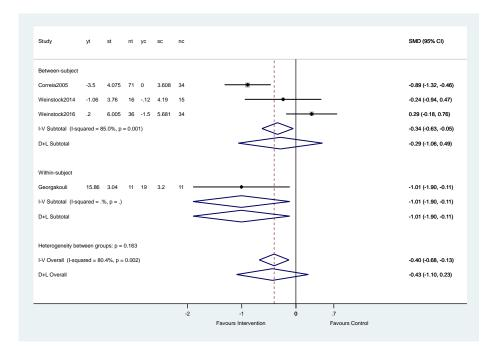


Figure 6 Sensitivity analysis. Change in total drinks per week (assuming correlation coefficient of 0.9)

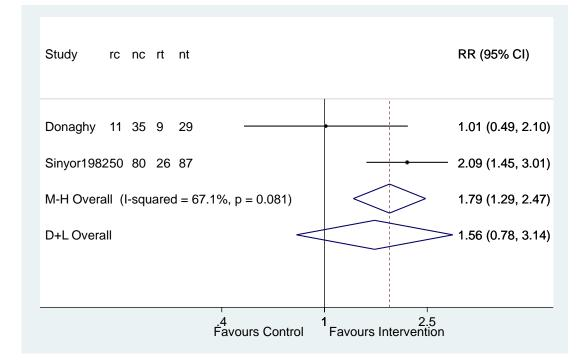


Figure 7 Abstinence from alcohol

	(1) Prevention	(2) Reduction	(3) Treatment (and relapse prevention)
Population	Adolescents, at risk groups	General population who use alcohol and other drugs but not receiving acute or long term care for a diagnosed SUD, at risk groups	Those receiving/have received acute or long term care for a diagnosed SUD
Intervention	Sport and PA based programmes (schools, community, public health interventions)	Public health level initiatives, targeted community and healthcare based interventions	Adjunct PA interventions, prescribed and supported PA interventions, motivational interventions
Control	Other non-PÁ control, usual care or no intervention	Other non-PA control, usual care or no intervention	Standalone usual care, non-PA control,
Outcome*	Levels of subsequent use of alcohol and other drugs, prevalence rates	% reduction in alcohol and other drug use, prevalence	Abstinence rates, % days abstinent, % reduction in alcohol and other drug use, relapse rates

Table 1 Population, Intervention, Control, and Outcomes (PICO) by review domain

*outcomes listed are indicative and not exhaustive

		Focus of	studies	Study designs		
Domain	Total Studies (N)	Alcohol (n)	Other Drugs (n)	Both (n)	RCTs (n)	Other designs (n)
Prevention	5	2	0	3	2	3
Reduction	8	5	0	3	3	5
Treatment	19	7	7	5	10	9

Table 2 Included studies by domain and study design

Table 3 Details of prevention studies

Study	Design	Focus	Population	Physical Activity Intervention	Comparison(s)/Control(s)	Outcomes and follow ups	Results	PA Data (including adherence)	Additional findings
Butzer,(2017) USA	RCT (preliminary)	Alcohol and other drugs	Seventh grade, middle school adolescents (N=211). Age (years); mean (SD): 12.64 (0.33) Male (36.8%)	Kripala Yoga (35 minutes, 1- 2 sessions/week over 6 months); n=117	Physical Education (including group sports); n=94	(Youth Risk Behaviour Survey) Have you ever had a drink of alcohol, other than a few sips? Have you ever used [various substances]? Post intervention; 6 months; 1 year	No differences	None	Yoga participants reported liking physical education significantly more than yoga.
Collingwood, (1991) USA	Pre-Post	Alcohol and other drugs	Adolescents (N=74) in either (1) a school based "at risk" prevention programme (n=54), (2) a community counselling agency substance abuse programme (n=11), or (3) a chemical dependency in- patient hospital-based programme (n=9). Age (years); mean: 16.8; (1) 17.5; (2) 15.1; (3) 15.1 Male (62.2%)	Physical fitness programme (1.5 hours, 1-2/week over 9 weeks + assignment for two individual exercise sessions/week); 3 modules delivered to parent groups in one session (behaviour contracting, family fitness activities, and personal walking programme); a computerised fitness assessment system with built in reinforcement for participants.	N/A	Modified questions from the "Pride Questionnaire". Post intervention	Non-significant trend for decreases in alcohol and marijuana use. Significant decrease in % of multiple users.	Significant improvement in total sample in fitness tests (1 mile run, 1 minute sit up, 1 minute pushup, percent fat, and flexibility).	Fitness improvers demonstrat ed a trend for greater improveme nts in all areas, including self- reported substance use patterns.
Collingwood (2000) USA	Pre-Post	Alcohol and other drugs	Youth (N=329 with complete data from a total of 3701) One senior high school (n=34), two junior high schools (n=77), three	"First Choice" physical fitness programme based on the staff training and dissemination model. Consists of three	N/A	Monthly usage questions from the American Drug and Alcohol Survey for 15	No significant changes, other than a reduction in % reporting using	Consistent trend of increased physical	

			National Guard community sites (n=218). (years); mean age range across sites: 10.9-15.5 Male % range across sites: 47.5-60.8	components: (1) adolescent fitness skills and exercise training programme (3/week over 9-12 weeks); (2) parent training module; and (3) peer fitness leader's training programme.		different substances. Post intervention	alcohol at one community site	activity levels and fitness.	
Velicer,(2013) USA	Cluster Randomised Trial	Alcohol	Sixth grade students (N=4,158). Age; mean (SD): 11.40 (0.69) Male (52.2%)	Energy Balance intervention: A fully tailored 30-minute computerised PA intervention, plus moderately or minimally tailored intervention for television watching habits and fruit and vegetable consumption (once in sixth grade, three times in seventh grade, and once in eight grade). (Transtheoretical Model)	Substance use Prevention: A tailored 30-minute computerised intervention aimed to reduce tobacco and alcohol use (once in sixth grade, three times in seventh grade, and once in eight grade). (Transtheoretical Model)	Stage of change for alcohol and substance acquisition and cessation. 12, 24, and 36 months	The energy balance arm had lower rates of alcohol acquisition at 12, 24, and 36 months compared to the substance use prevention arm. Too few reported using alcohol at baseline to measure cessation.	Energy balance group reported greater number of days doing at least 60 mins of PA at 24 and 36 months than the substance use prevention group.	
Werch, (2003) USA	Randomised Trial (3 arm)	Alcohol	Eighth grade school students (N=454); attending an inner city middle school (n=183), a suburban middle school (n=110), or a rural junior high school (n=161). Age; mean (SD) 13.2 (0.5) Male (37.9%)	Sport Consultation: consisting of a health and fitness screen followed by a consultation protocol promoting an active lifestyle and emphasising the conflict of an active lifestyle and consuming alcohol. One off, mean length; minutes, mean (SD): 8.92 (2.53).	Sport Consultation plus Alcohol Preventive Consultation: Sport Consultation: Sport Consultation followed by an alcohol preventive consultation addressing risk/protective factors including influenceability, social norms; negative/positive outcome expectancies, and self- efficacy and behavioural capability. One off; mean length; minutes, mean (SD): 25.87 (5.59). Sport Consultation plus Alcohol Preventive	The Youth Alcohol and Health Survey (30-day frequency and quantity of alcohol, heavy alcohol use). 3 month post intervention	Decreases in alcohol consumption, alcohol initiation, and alcohol related problems regardless of group.	All groups increased self- reported moderate and vigorous PA.	

		Consultation plus Parent		
		Print Materials: Sport		
		Consultation plus Alcohol		
		Preventive Consultation plus		
		five parental mailed SPORT		
		cards mailed once per week		
		containing 'check off' health		
		and fitness facts		

Table 4 Summary of Findings Table - Prevention

Intervention	ucational settin physical activ		intervention,	usual care		
Outcome		omparative risk Corresponding risk physical activity intervention	Relative effect (95% CI)	No. of participants (studies)	Quality of the evidence (GRADE)	Comment
Alcohol use initiation		A 28% lower rate of alcohol use initiation compared to comparator	RR 0.72 (0.61, 0.85)	5,226 (5)	⊕⊕⊖⊖ low ¹	A reduction represents fewer participants reporting having initiated alcohol use at follow up

¹High and severe risk of bias found in most studies related to confounding, missing data, and outcome measurement.

Table 5 Details of reduction studies

Study	Design	Focus	Population	Physical Activity Intervention	Comparison(s)/Control(s)	Outcomes and follow ups	Results	PA Data (including adherence)	Additional findings
Murphy, (1986) USA	RCT (3 arm)	Alcohol	Social drinkers recruited from undergraduate classes (N=60).	Running group. Met as a group 3/week for 70 minutes and asked to run 'some other time per week' on their own for 8	Meditation group. Instructed to meditate for 20 minutes twice a day. Met as a group 3/week for a group meditation session.	Daily journal recording alcohol intake. Weeks 1-2 (pre-	Running condition reduced consumption by 60% at longest follow up from baseline, significantly	Those in the running group showed significantly increased VO2 max levels post intervention	60 recruited, only 31 analysed
			Age range: 21-30 years Male (100%)	weeks.	No treatment control. Asked to keep journals of their behaviour.	intervention) mean, weeks 3-6 mean, and weeks 7-10 mean	lower than control, and a non-significant reduction compared to meditation.	compared to baseline. All subjects in the running group completed the 8 week intervention, running on average 3.4 times per week.	Those who ran less than 3.5 times per week reduced alcohol intake and increased VO2 max measure by the same amount as those who ran more than 3.5 times per week.
Correia, (2005) USA	RCT (3arm)	Alcohol and other drugs	Undergraduates at a large private university (N=133, n=105 randomised). Age, mean (SD) 19.76 (3.76) Male (31%)	Activity Increase (AI): Oral and written instructions to increase days engaged in physical activity and creative/artistic activity by 50% in next 28 days, including signing a contract with behavioural targets and asked to self-monitor behaviour	Substance use Reduction (SR): Oral and written instructions to reduce frequency of consumption during next 28 days including signing a contract with behavioural targets and asked to self-monitor behaviour. No change control.	Daily Drinking Questionnaire indicating frequency and quantity of alcohol in previous 28 days. 28 days	Both SR and AI significantly reduced number of substance use days (includes alcohol); and number of total standard drinks from baseline to follow up. AI did not significantly differ from control.	Al group reported significantly more exercise days at follow up compared to SR and control group. SR reported significant decrease in PA days, Al reported significant increase in PA days	
Georgakouli, (2017) Greece	Pre-Post	Alcohol	Heavy drinking male volunteers (N=11). Age, mean(SD): 30.3 (3.5)	8-week supervised exercise intervention of moderate intensity (50- 60% of Heart Rate Reserve). No more details.		Alcohol use questionnaire (not specified). How many alcohol units do you drink per day? How many AU did you drink last	Significant decreases in alcohol use across all questions other than desire to stop or reduce drinking and	Significant decreases found for weight and waist circumference and increases in flexibility and situps. Self-reported met minutes per week	No change in desire to drink, but changes in amount drunk.

	Pro Post	Alcohol	Male (100%)			night? How many times did you consume alcohol over the last month? How many AU did you drink per occasion over the last month? How many days do you usually drink alcohol? How many AU do you usually drink per week? Time until first drink after an exercise session. Mid and post intervention	amount drank last night.	(IPAQ) significantly increased form baseline to follow up.	
Oaten, M.; (2006) Australia	Pre-Post (within and between)	Alcohol	Sedentary undergraduates (N=24); cohort 1 (n=9), cohort 2 (n=6), cohort 3 (n=9). Age, mean (SD); 24 (6) Male (25%)	Exercise programme: 3-4 times per week over 8 weeks of cardio vascular exercise, tailored to suit the individual by gym staff, including aerobic classes, free-weights, and resistance training. **All participants were subjected to a thought suppression task not reported as part of the intervention	Waiting list control phase (no exercise)	7-day recall procedure with quantity the measure of interest (standard units of alcohol). Baseline, 1 month, and 2 months	Average decrease of 5 drinks per week during exercise phase compared to waiting list control phase	No data in relation to adherence rates, other than 100% retention, and that participants attended the gymnasium, and attendance increased over time.	Improvements in a wide range of regulatory behaviours observed.
Reddy, S.(2014) USA	Pilot RCT	Alcohol and other drugs	Females aged 18- 65 with at least sub-threshold PTSD (N=38). Age, mean (SD); 44.4 (12.4)	12 Kripalu-based Hatha yoga session of 75 minutes incorporating trauma-sensitive yoga. The intervention also incorporated elements of "mindfulness ad	An assessment control (n=18).	AUDIT and DUDIT. Baseline, end of intervention, and 1 month after intervention	AUDIT and DUDIT scores improved in the yoga group and worsened in the control group over time. Changes were not significantly		69% of yoga group reported noticing PTSD symptoms less at follow up, compared to 80% of the control group reporting

			Female (100%)	dialectical behavioural therapy, a specialized form of cognitive behavioural therapy". (n=20)			different between groups over time.		no difference or an increase in symptom perception.
Scott, & Myers,(1988) Canada	Non-RCT	Alcohol and other drugs	Native adolescents belonging to the River Desert Community of the Algonquin nation attending regular school gym classes (N=74). Age, mean (range); 14.6 (12- 18) Male (47.2%)	Treatment was administered during first 30 minutes of normally scheduled gym classes (every other day on a 4- day cycle for 70 minutes). Physical fitness training designed to enhance aerobic capacity, flexibility, and strength was delivered for 24 weeks, with students encouraged to set personal fitness goals. (n=30)	Regular physical education classes emphasizing sports- specific skills (n=44).	The Native American Drug Use Survey. Baseline, end of intervention	Within and between subject tests showed no difference in experience with alcohol and drugs, recent (past 2 months) or long term (past 12 months) substance use. Alcohol and drug use in past 12 months showed greater increase in comparison group but was not significantly different.	Treatment groups showed significant greater improvement in cardiovascular fitness than the comparison group	Consistent pattern of increased use across grades, and from pre-test to post-test suggesting age and aging may influence use.
Weinstock, (2014) USA	Pilot randomised trial	Alcohol	Sedentary hazardous drinking college students (N=31). Age, mean years (SD); MET: 20.1 (1.2); MET+CM: 21.0(2.3) Male; MET (26.7%); MET+CM (43.8%)	MET: 50-minute one off session framed as a "wellness intervention" for increasing exercise, providing personalised feedback on exercise habits in comparison to population norms and exercise guidelines. Along with developing a change plan to start exercising. Alcohol was not discussed.	MET+CM: MET intervention plus 8 weeks of contingency management. Weekly meeting with interventionist provided reinforcement for verified completion of activities in previous week and develop a new contract for the upcoming week. Verified completion of activities was rewarded with randomly drawn prizes averaging \$230 if they completed all activities. Activities included walking with a pedometer, jogging on a treadmill for 15 minutes, or attending an exercise class at the gym; all	TLFB for previous 60 days to assess alcohol use. Baseline, end of intervention	No significant effects were found on alcohol outcomes relating to time or condition.	Both groups increased PA, MET+CM exercised significantly more often. MET+CM attended an average of 6.94 (SD=2.24) sessions out of a possible 8, completing 17.9 (SD=8.8) verified completed activities. Both groups reported significant increases in exercise frequency, estimated weekly calorie expenditure,	MET+CM drinking significantly more days than MET at baseline.

Weinstock,	Randomised	Alcohol	Sedentary heavy	MI+EC (Motivational	activities were explicitly defined in terms of duration and length. MI+CM (Motivational	TLFB previous 60	Significant reduction	and VO2 max with no differences between groups. 89% of participants	Changes in
(2016) USA	trial		drinking college students (N=70). Age, mean years (SD); MI+EC: 19.9 (1.3); MI+CM 20.1(1.6)Male; MI+EC (37.1); MI+EC (37.1); MI+CM (51.4%)	Interviewing + Exercise contracting): Two 50- minute motivational interviewing sessions (one following baseline and 4 weeks later), plus eight weekly individually delivered exercise contracting sessions. Alcohol was not discussed unless raised by participant. Participants were reinforced (\$5 gift certificate) for each EC session they attended.	Interviewing + Contingency management): Two 50- minute motivational interviewing sessions (one following baseline and 4 weeks later), plus eight weekly individually delivered exercise contracting sessions. Alcohol was not discussed unless raised by participant. Participants were reinforced (draw from a prize bowl) for completing verified exercise activities as agreed in the EC sessions.	days. Baseline, 2 months (end of intervention), and 6 months post baseline	in total weekly standard drinks and weekly binge drinking episodes at 2 and 6 months compared to baseline with no differences between arms. Both arms significantly increased exercise frequency during intervention period, which decreased at 6 months but still higher than baseline. MI+CM showed greater	attended all eight exercise contracting sessions. An average of 30.4 activities were selected, of which 17.9 activities were verified completed. No change in cardiorespiratory fitness was observed.	exercise were not predictive of changes in drinking.
							increases in exercise frequency than MI+EC.		

Table 6 Summary of Findings Table - Reduction

Physical act	ivity and the	reduction of alco	hol and other dr	rug use			
alcohol and o Settings: co Intervention	other drugs bu mmunity : physical acti	t seeking individua t not diagnosed wi vity on-physical activity	th a use disorder	-		als using	
Outcome	Illustrative o risk	comparative	Relative effect (95% CI)	No. of participants (studies)	Quality of the evidence	Comment	
	Assumed Corresponding risk usual care activity intervention			(0.0.0.0)	(GRADE)		
Reduction in alcohol and /or substance use levels	See comment	See comment	Standardised mean difference - 0.27 (-0.69 to 0.15)	413 (8)	⊕OOO very low ¹	Effect is uncertain	

¹High and severe risk of bias found in most studies related to confounding, classification of interventions,

deviation form intended interventions, missing data, and outcome measurement.

Table 7 Details of treatment studies

Study	Focus	Design	Population	Physical Activity Intervention	Comparison(s)/Co ntrol(s)	Outcomes and follow up	Results	PA Data (including adherence)	Additional findings
Abrantes, (2017) USA	Alcohol	Pre-Post	Inactive women with depressive symptoms who were current patients in an alcohol and drug partial hospitalisation programme (N=20). Age, mean (SD); 39.5 (10.6) Female (100%)	An hour-long consultation session with a PA counsellor who provided short and long-term benefits of increasing PA, utilising PA as a way to manage difficult emotions and alcohol cravings, discussed local opportunities for PA and ways to build it into daily life. They were then oriented with a Fitbit activity tracker, offered tips for monitoring step counts, duration and frequency of PA goals and an initial goal of 4,500 steps per week (increasing 500 steps each week). Subsequent weekly/biweekly phone calls from PA counsellor to review progress, problem solve, encourage PA for managing cravings, and discuss maintaining increased PA.	N/A	TLFB (previous 90 days), alcohol use days, % days abstinent, drinks per drinking day End of intervention (12 weeks) (n=15)	Significant reductions in alcohol use days, % days abstinent, but not for drinks per drinking day (changes remained significant under ITT to assumptions (baseline carried forward)).	Participants significantly increased self-reported minutes of all activity from baseline to follow up, but not MVPA. Average steps per day increased from 5290 at baseline to 9174 at follow up. No statistically significant differences were observed for cardiorespiratory or body composition measures from baseline to follow up. Participants wore the FitBit for 73% of days and completed 4.7 of 6 scheduled phone PA counselling sessions	Measures of negative affect (PANAS) predicted session attendance.
Brown, (2014) USA	Alcohol	Preliminary RCT	Sedentary alcohol dependent adults (N=49) Age, mean (SD); 44.37 (10.75) Male (55%)	Group Aerobic Exercise (AE) (n=26): Consisting of 1) moderate intensity aerobic exercise, 2) group behavioural treatment, and 3) an incentive system. Weekly exercise group sizes ranged from 2-5 and were led by an exercise physiologist who provide	Brief advice to exercise (BA-E) (n=23): 20-minute discussion of the psychological and physical benefits of PA and provided a written summary of this information.	TLFB (previous 90 weeks) number of drinking days, and number of heavy drinking days. End of intervention (12	AE reported significantly fewer drinking days and heavy drinking days relative to BA-E, but this difference was not sustained during	Participants attended an average of 8.44 (SD=4.12) out of 12 sessions. 62% met criteria for adherence of attending 8 or more sessions. AE participants reported higher levels of PA during treatment and	Those who showed high adherence to PA in the AE group demonstrated significantly lower drinking days than those who had

				information on the benefits of PA. Sessions began at 20 mins increasing to 40 minutes (treadmill, elliptical machine, or recumbent bicycle) by week 12, and were also "prescribed" to engage in moderate PA on 2-3 other occasions each week. Group behavioural treatment consisted of weekly (20 minute) session based on cognitive and behavioural techniques for increasing motivation and maintaining PA. \$5 was given for each session attended, and for returning a completed weekly PA monitoring form.	Participants were reimbursed to monetary value similar to the AE group, but it was not contingent on attendance or completion of self- monitoring.	weeks), 24 weeks	the follow up period.	follow up compared to BA-E, but was not statistically significant. Adherent participants reported significantly greater levels of PA than BA-E during intervention, but not follow up.	low adherence and those in the BA-E group but had significantly higher heavy drinking days than the BA-E group.
Brown,(201 0) USA	Other drugs	Pre-Post	Sedentary drug dependent adults engaged in outpatient substance abuse treatment (N=16) Age, mean (SD); 38.3 (10.1) Male (69%)	3 components: 1) moderate intensity group exercise, 2) group behavioural treatment and 3) an incentive system. Weekly exercise sessions were led by an exercise physiologist. Sessions began at 20 mins increasing to 40 minutes (treadmill, elliptical machine, or recumbent bicycle) by week 12, and were also "prescribed" to engage in moderate PA on 2-3 other occasions each week. Group behavioural treatment consisted of weekly (20 minute) session based on cognitive and behavioural techniques for increasing motivation and maintaining PA. \$5 was given for each session	N/A	TLFB (previous 90 days) to collect alcohol and drug use outcomes (Percent days abstinent). End of intervention (12 weeks), 24 weeks	Two thirds of the sample remained abstinent throughout the intervention. Percent days abstinent significantly increased during the intervention period compared to the pre- treatment period and a trend for increased percent days abstinent at 3-month post intervention.	Participants attended an average of 8.6 (SD=3.9) weekly exercise sessions out of 12; averaged 3.9 (SD=1.1) days of exercise per week during the intervention; and engaged in 209 (SD=180) minutes of PA and 147 (SD=100) minutes of MVPA. Cardiorespiratory measure significantly improved from baseline to 3 month follow up.	Low-attenders (less than 75% of session) were significantly more likely to relapse than high attenders (80% vs 20% respectively).

				attended, and for returning a completed weekly PA monitoring form.					
Buchowksi, (2011) USA	Other drugs	Pre-Post	Sedentary non- treatment seeking cannabis dependent adults (N=12). Age, mean (SD); 25 (3) Female (66.7%)	10 supervised 30-minute treadmill exercise sessions (60-70% heart rate reserve) over 2 weeks	N/A	TLFB (previous 2 weeks) amount of cannabis used. End of intervention (2 weeks), 4 weeks	Daily cannabis use reduced significantly during the intervention and for follow up compared to the baseline.	The goal of 10 planned exercise sessions was met by all participants, with an average intensity of each exercise session in the moderate range (65- 75% of age-predicted heart rate).	Significant pre-post exercise reductions in cannabis craving (averaged over 10 sessions, no cumulative effect)
Burling, (1992) USA	Alcohol and other drugs	Non-RCT (3 arm)	Veterans of a residential program for homelessness and substance abuse (N=34). Age, mean (SD); 38.85 (6.87) Male (97.1%)	Voluntary participation (alongside the residential treatment program) in a softball team playing league games once a week over 6 months, with twice weekly practices, and a weekly team meeting to discuss individual and team issues such as attitudes and behaviours.	Comparison A: 102 veterans admitted to the same treatment program who chose not to participate in the softball team and remained in treatment for at least 30 days. Comparison B: 82 veterans admitted to the same treatment programme one year earlier and remained in treatment for at least 30 days	Length of stay, participation in outpatient treatment, dur/alcohol use. During residential treatment, and 3 months post- discharge	Softball team members (67.6% followed up) reported significantly higher abstinence rates at 3 months post discharge (91.3% compared to 55.74% in comparison B, not data for comparison group A). Even when assuming those lost to follow up as relapsed, softball team members still showed significantly higher abstinence rates at 3 months (61.76% vs 41.46%)	No data.	Softball team members stayed in treatment significantly longer than both comparison groups. They were also significantly more likely to complete a 13-week outpatient program after discharge.

Colledge, (2017)	Alcohol and other	Pilot RCT	People attending a	Exercise group (EX): 12 weeks offering two parallel	Comparison group: Scheduled	TLFB (previous 30 days) total	No differences were found for	Number of vigorous PA minutes per day	Comparison group showed
Switzerland	drugs		heroin assisted treatment clinic (N=24). Age, mean (SD), EX: 42.7 (6.5); Comparison: 45.8 (4.2), Male, EX (69.2%), comparison (62.5%)	exercise groups offered on two evenings a week following dispensing of diacetylmorphine. One group offered moderate to vigorous varied activities (including climbing, badminton, strength training and dance), the other group included walking with occasional coordination games for those less physically able for with a dislike of sports. Participation, not fitness, was the aim. (n=13)	at the same time as the EX group with the same frequency. Activities included board games, painting, cooking, museum visits, and billiard games. (n=11) Neither group received advice to change their exercise or substance consumption habits.	numbers of days consuming any alcohol or substances (including unprescribed medication). 6 weeks, 12 weeks	any substances between groups, across time, or group X time.	significantly increased in the EX condition compared to the comparison group. 38.5% of participants attended at least 18 of 23 sessions, 53.8% attended between 5 and 17 sessions, 7.7% attended fewer than 5 sessions.	higher levels on 'non- compliance'.
Cutter, (2014) USA	Other drugs	Pilot RCT	People attending a non- profit community- based organisation specializing in opioid dependence treatment receiving methadone maintenance therapy (N=29). Age, mean (SD) 43.4 (8.5) Female (59%)	Active video game play: Participants completed 5 active video games on the Wii Fit Plus (two aerobic, one strength, one balance, and one yoga) taking between 20-25 minutes 5 days per week for 8 weeks. (n=15)	Sedentary game play: Participants played inactive video games for a atched amount of time and frequency to the active video game play group. (n=14)	The Weekly Substance Use Inventory collected weekly detailed daily drug and alcohol use. Weekly urine toxicology screens tested for morphine, oxycodone, and cocaine. Baseline and weekly for 8 weeks	Significant reductions in self - reported levels of illicit opioid and cocaine use over time, but the reduction did not differ by group, nor was there a significant interaction with group by time.	Those in active video gameplay self- reported significantly higher levels overall of MVPA outside of the Wii Fit Plus sessions than those in the sedentary game play group. Participants in both arms attended over 65% of scheduled sessions.	There was no significant difference between groups for days retained in treatment.

De La	Other	RCT (3 arm)	Treatment	Running: Three 30-minute	Walking: Three	Daily measure of	Non-significant	All participants	Non
Garza,	drugs		seeking people	sessions per week for 4	30-minute	urine	increase in	achieved their	significant
(2016)	arago		with concurrent	weeks. Treadmill running at	sessions per	benzoylecgonine	negative cocaine	calculated target heart	reductions in
()			cocaine and	75% of maximum heart	week for 4 weeks.	(to indicate	urines and self-	rate during sessions.	pre-post
USA			tobacco use	rate. During each visit	Treadmill walking	cocaine use);	report cocaine	rate adming eccelerior	exercise self-
			disorder with no	individuals also completed	at 25% of	once daily self-	use in favour of		reported
			contraindication	computerised CBT	maximum heart	reported (yes/no)	exercising groups,		cravings (VAS
			s for vigorous	modules specifically	rate. Plus other	cocaine use in	with walking	Over 90% retention in	0-100).
			PA. (N=24).	designed for cocaine	components of	past 24 hours.	showing slightly	the exercise program.	0 .00).
				addiction. Contingency	running group.	Three times	larger		
			Age, mean (SD);	management: Up to \$700	(n=7)	weekly for 4	improvements.		
			Running 43.4	was reimbursed to	()	weeks	When walking and		
			(7.4); walking	participants if they attended	Sitting/Control:		running combined		
			45.6 (1.6); sitting	all session. All participants	Sitting passively		into one group,		
			45.7 (5.2); Male;	were given a new pair of	for a matched		significant		
			Running (90%),	running shoes, socks,	duration and		difference in		
			walking (71.4%),	running shorts, and t-shirt	frequency without		number of self-		
			sitting (71.4%)	at the beginning which they	access to reading		reported		
				could keep upon	materials, mobile		abstinence in		
				completion of the study	phone, or internet.		favour of exercise.		
				(n=10)	Plus other		No difference in		
					components of		pre-post craving.		
					running group.				
					(n=7)				
			.	-			D I I I		
Donaghy,	Alcohol	RCT	Problem	Trained physiotherapists	Participants were	Blood samples	Blood samples	The intervention	
(1997)			drinkers	led 30 minute supervised	instructed in a 30-	to test for alcohol	and self-report	group showed	
O a atlanad			attending an	group exercise sessions	minute	use, and self-	showed no	improved	
Scotland			abstinence	twice a week for three	programme twice	reported alcohol	improvement in	physiological fitness	
			rehabilitation	weeks. Participants	a week for 3	use. Baseline,	abstinence in the	at 1,2 amd 5 months	
			programme at 4	maintained aerobic activity	weeks that	1, 2, and 5	exercise group	compared to control.	
			sites (2 inpatient	at 70-75% of maximum	included some	months	from 1 month to 2	The intervention	
			and 2	heart rate for at least 20	gentle stretching		months, and from	group reported higher	
			outpatient)	minutes at each session.	exercises of trunk		2 months to 5	physical activity levels	
			(N=165).	Participants were	and limbs, and		months compared	at 2 months than	
			Original power	encouraged to engage in	breathing		to control. Chi	control, but not at 1 or	
			analysis aimed	walking, sports (such as	exercises. After 3		squared tests at	5 months.	
			for n=120.	badminton or football) and	weeks,		each time point		
				encouraged to use the gym	participants were		comparing the		
			Age, mean (SD);	facilities at the	given a tape with		proportion of		
			females, 41	physiotherapy department.	soft relaxation		participants in		
				After 3 weeks, participants	music and voice		each group	1	

Giesen, (2016) Germany	Alcohol	Non-RCT (3 arm)	(7.77), males, 41 (8.67) Male (76.4 Currently abstinent	were given a 12 week home based exercise programme consisting of a booklet comprising illustrations of exercises, instructions, tables for setting goals and monitoring heart rate, designed to enable the problem drinker to continue to exercise independently at home following discharge from the rehabilitation programme. A 30-minute tape with rhythmical music and voice over with the exercise instructions	over with instructions for trunk and limb stretching and breathing exercises.	Relapse to	reporting abstinence/control led drinking vs uncontrolled drinking showed no differences at any time point.		
(2016)	Alcohol		Male (76.4	programme consisting of a booklet comprising illustrations of exercises, instructions, tables for setting goals and monitoring heart rate, designed to enable the problem drinker to continue to exercise independently at home following discharge from the rehabilitation programme. A 30-minute tape with rhythmical music and voice over with the exercise instructions	trunk and limb stretching and breathing exercises.	Relapse to	led drinking vs uncontrolled drinking showed no differences at any time point.		
(2016)	Alcohol		Currently	booklet comprising illustrations of exercises, instructions, tables for setting goals and monitoring heart rate, designed to enable the problem drinker to continue to exercise independently at home following discharge from the rehabilitation programme. A 30-minute tape with rhythmical music and voice over with the exercise instructions	stretching and breathing exercises.	Relapse to	uncontrolled drinking showed no differences at any time point.		
(2016)	Alcohol		Currently	illustrations of exercises, instructions, tables for setting goals and monitoring heart rate, designed to enable the problem drinker to continue to exercise independently at home following discharge from the rehabilitation programme. A 30-minute tape with rhythmical music and voice over with the exercise instructions	breathing exercises.	Relapse to	drinking showed no differences at any time point.		
(2016)	Alcohol		-	instructions, tables for setting goals and monitoring heart rate, designed to enable the problem drinker to continue to exercise independently at home following discharge from the rehabilitation programme. A 30-minute tape with rhythmical music and voice over with the exercise instructions	exercises.	Relapse to	no differences at any time point.		
(2016)	Alcohol		-	setting goals and monitoring heart rate, designed to enable the problem drinker to continue to exercise independently at home following discharge from the rehabilitation programme. A 30-minute tape with rhythmical music and voice over with the exercise instructions		Relapse to	any time point.		
(2016)	Alcohol		-	monitoring heart rate, designed to enable the problem drinker to continue to exercise independently at home following discharge from the rehabilitation programme. A 30-minute tape with rhythmical music and voice over with the exercise instructions	Usual care	Relapse to			
(2016)	Alcohol		-	designed to enable the problem drinker to continue to exercise independently at home following discharge from the rehabilitation programme. A 30-minute tape with rhythmical music and voice over with the exercise instructions	Usual care	Relapse to	During the 42		
(2016)	Alcohol		-	problem drinker to continue to exercise independently at home following discharge from the rehabilitation programme. A 30-minute tape with rhythmical music and voice over with the exercise instructions Usual care plus VIVA-	Usual care	Relapse to	During the 42		
(2016)	Alcohol		-	to exercise independently at home following discharge from the rehabilitation programme. A 30-minute tape with rhythmical music and voice over with the exercise instructions	Usual care	Relapse to	During the 42		
(2016)	Alcohol		-	at home following discharge from the rehabilitation programme. A 30-minute tape with rhythmical music and voice over with the exercise instructions Usual care plus VIVA-	Usual care	Relapse to	During the 42		
(2016)	Alcohol		-	discharge from the rehabilitation programme. A 30-minute tape with rhythmical music and voice over with the exercise instructions Usual care plus VIVA-	Usual care	Relapse to	During the 42		
(2016)	Alcohol		-	rehabilitation programme. A 30-minute tape with rhythmical music and voice over with the exercise instructions Usual care plus VIVA-	Usual care	Relapse to	During the 42		
(2016)	Alcohol		-	30-minute tape with rhythmical music and voice over with the exercise instructions	Usual care	Relapse to	During the 42		
(2016)	Alcohol		-	rhythmical music and voice over with the exercise instructions Usual care plus VIVA-	Usual care	Relapse to	During the 42		
(2016)	Alcohol		-	over with the exercise instructions Usual care plus VIVA-	Usual care	Relapse to	During the 42		
(2016)	Alcohol		-	instructions Usual care plus VIVA-	Usual care	Relapse to	During the 12		
(2016)	Alcohol		-	Usual care plus VIVA-	Usual care	Relapse to	During the 12		
(2016)	Alcohol		-		Usual care	Relapse to	During the 12		
(2016)	Alcohol		-		Usual care	Relapse to	During the 10		
		arm)	abstinent				During the 12	14 out of 22 residents	Programme
Germany				Active Program: (1) aerobic	control: (1)	drinking at least	months among	attended over the 12-	contributed to
Germany			patients with	exercise (indoor and aqua	medical including	once during the	the active and	month observation	enhanced
			severe alcohol	cycling) Participants were	basic care and	12 months.	adherent	period.	quality of life.
			dependence in a	encouraged to exercise at	specialist care; (2)	Collected via	participants		
			long term	moderate to vigorous	resource-	data from the	(n=14) no one		
			residential	intensity. Each session	orientated social	residential	relapsed to	<i>"</i> —	
			facility (N=44)	lasted 60 minutes; (2)	treatment =,	facility.	drinking alcohol,	"The majority of	
				functional training	including		whereas four	participants attended	
			Age, mean (SD),	(strengthening,	counselling and		patients in the	twice a week".	
			EX: 52.14	coordination, and flexibility	milieu therapy;		control group		
			(8.08);	exercises; (3) experience	and (3)		(n=18) and three		
			Comparison:	orientated group events	occupational		of the dropout		
			54.63 (9.41),	(e.g. bicycle tours,	therapy, suburb or		candidates (n=8)	Data collected	
				canoeing, or other day	outside of the		had a relapse to	objectively via a	
			Male, EX	trips). Participant were	facility in		drinking alcohol.	sensory armband	
			(78.6%),	encouraged to attend twice	sheltered			showed a significant	
			comparison	a week, with two group	workshops.			increase in PA levels	
			(73.7%)	events per year. 12 months	(n=22)			(steps and kcal	
				intervention period. (n=22)				expenditure) per week	
					Healthy matched				
					control group with			follow up for the	
					no history of			intervention group,	
				1	alcohol	1	1	1	I I
				intervention period. (n=22)	control group with no history of			from baseline to follow up for the	

					dependence (n=24)			whereas both control remained the same.	
Hallgren, (2014) Sweden	Alcohol	Pilot RCT	Alcohol dependent adults attending an outpatient alcohol treatment clinic (N=18).	Treatment as usual plus 10-week yoga intervention (1.5 hour group sessions once per week led by an experienced yoga teacher). Participants were also given instructions on how to continue yoga practice at home and encouraged to complete it once per day.	Treatment as usual: individual counselling sessions with a CBT focus (1 hour per week with a medical doctor or psychologist) and the prescription of medication for alcohol dependence as required.	TLFB (time period not reported): drinks per drinking day and weekly consumption (in number of standard drinks equivalent to 12 grams of pure ethanol). Baseline and 6 months	Both groups decreased number of drinks per drinking day and drinks per week with greater reductions in the yoga group, but the differences were not statistically significant.	None reported.	
Linke, (2019) USA	Alcohol and other drugs	PrePost	Veterans seeking SUD treatment through an outpatient drug and alcohol programme at the VA San Diego Healthcare System (n=15). Age, mean (SD): 45 (9.67); Male (87%)	The 'Go-Var!' programme, grounded in the Socio- Ecological Model. A 12 week intervention consisting of (1) Weekly 90 minute psychoeducation classes led by a licensed psychologist focussed on how exercise can aid recovery, motivation and goal setting for exercise, barriers to exercise, and exercise maintenance, (2) YMCA memberships and weekly group exercise sessions, and (3) provision of a FitBit Charge HR for self-monitoring.	N/A	TLFB (previous 30 days prior to most recent decision to stop using at baseline; and previous 90 days at 12 week follow up). Baseline and end of intervention (12 weeks).	Significant reductions from baseline to follow up for days of alcohol use per month, number of drinks per day, and days of drug use per month.	Significant increases in number of steps as measured by FitBit and in two measures of physical fitness (push ups and sit ups) at follow up compared to baseline. Of 15 participants, 11 completed follow up, attending an average of 6.8 of 12 weekly psychoeducation groups. No data on gym use.	
Mamen, (2011) Norway	Alcohol and other drugs	Pre-Post	Substance dependent individuals all polyusers (including alcohol) admitted to an outpatient unit of	An intervention (mean length of training 7.5 months, range 2-15 months) with training conducted on an almost daily basis. Each participant had a training partner assigned to them	N/A	The Short Michigan Alcoholism Screening Test (SMAST): a 13 item "yes/no" response inventory where	No changes in mean scores for either measure from baseline to follow up.	Participants performed an average of 301 (±16) hours of physical training. 74% (±3%) was low intensity training below the lactate threshold. Participants	

			a hospital psychiatry department. (N=33). Age, mean (SD): 31.2 (9.9) Male (78.8%)	who had completed a course in applied physiology and psychiatry and helped with planning and monitoring. Training focussed on improving aerobic capacity/power and endurance strength and included jogging, cycling, cross-country skiing, and swimming; and group activities such as aerobics, mountain hiking, and ball games.		three or more "yes" responses indicate alcoholism. The Drug Abuse Screening Test- 20 (DAST); a 20- item self- administered screening inventory with "yes/no" responses where 11 or more "yes responses indicate a substantial level of use. Collected at baseline, and upon discharge from treatment		showed improvements in VO2 max relative to body weight. No change in BMI was observed.	
Rawson, (2015) USA	Other drugs	RCT	Methamphetami ne dependent individuals newly entered into residential treatment (N=135). Age, mean (SD): 31.7 (6.9) Male (80%)	Exercise intervention: Structured exercise programme 3 time a week for 8 weeks. Sessions consisted of 5 minutes warm up, 30 minutes of treadmill exercise to maintain heart rate at 60- 85% of maximum, followed by 15 minutes of incremental weight training, finished with a 5-minute cool down. (n=69)	Health education control: 55-minute health education sessions 3 times a week for 8 weeks delivered by a trained health educator covering topics including stress reduction, health screening, healthy relationships, and sexually transmitted diseases. Consisted of facilitator discussion,	MA urine drug screen, self- reported MA use (substance use inventory). 1, 3, and 6 months post residential care	Exercise group showed moderately lower MA use rates at all follow ups reported by both urine drug screens and self- report, however these differences were not significantly different.	Participants attended an average of 17.4 (SD=7.3 sessions. Participants who attended 16 or more sessions were significantly less likely to self-report MA use and 1, 3, and 6 months. Urine drug screens also showed high attenders more likely to be abstinent at all time points. There was no relationship between attendance at control sessions and MA use.	Lower severity MA use (<18 days in past 30 at baseline) group in exercise intervention showed significantly better outcomes in abstinence rates at all follow ups compared to lower use groups in health

					handouts and media. (n=66)			Those who were abstinent 1 month post discharge report significantly more PA than those who were not. Those with lower MA dependence more frequently engaged in PA.	education control.
Roessler, (2017) Denmark	Alcohol	RCT (3 arm)	Individuals with harmful of dependent alcohol drinking levels attending outpatient treatment centres. (N=175). Age, mean (SD): 45 (11.3) Male (68.6%)	Treatment as usual plus individual exercise: participants received a written training programme with running instructions encouraging twice weekly exercise during an individual session prior to start. This was followed up once or twice during the intervention period if requested. Participants requested to record exercise activity use wrist worn heart rate monitors. (n=60)	Treatment as usual plus supervised group exercise: provided with running instruction depending on level of experience and 24 weeks of group exercise twice a week supervised by running instructors with backgrounds in sport science and psychology. Participants requested to record exercise activity use wrist worn heart rate monitors. (n=62) Control group: participants were asked not to change their PA levels. (n=53)	TLFB (previous 30 days), % alcohol free days, number of drinks per day, number of heavy drinking days. Baseline, 6 months, 12 months	At six months all groups showed marked reduction in excessive drinking with no differences between groups. The OR for reduced drinks per drinking day for individual exercise group (0.39 [0.15; 1.01] approached significance (p=0.059)	No adherence data. A dose response effect was observed – alcohol consumption reduced by 4% for each increased exercising day in the intervention groups.	All participants (across groups) who reported completing moderate PA had significantly lower OR (0.12 [0.05; 0.31], p<0.001) for excessive drinking than those reporting low levels of PA. Dose response: amount of alcohol consumption in the intervention groups decreased by 4% [95% CI: 0.03-6.8%], p<0.0015, for each increased exercising day.

Shaffer, (1997) USA	Other drugs	RCT	Individuals enrolled in an outpatient methadone maintenance programme (N=59). Age, years: 35.92; range 23- 46. Male, n=25, female n=24	Usual care plus yoga intervention: 75-minute instructor led hatha yoga sessions over 22 weeks. Frequency not reported.	Usual care: (1) methadone maintenance for 5 months; (2) Individual psychotherapy, and (3) Group Psychotherapy	Weekly report cards from the clinic detailing illicit drug use. Up to 5 months post baseline.	Remaining in treatment longer was positively correlated with reduced drug use (r=.12, p<001) regardless of group. There were no differences on outcomes by group.	Participants attended an average of 8.18 intervention sessions compared to 10.42 usual care sessions.	
Sinyor, (1982) Canada	Alcohol	Non-RCT (3 arm)	Individuals resident an inpatient rehabilitation centre for alcoholics (N=58). Age, mean: 42. Male (79.3%)	All participants took part in usual care consisting of several hours of daily intensive group therapy and counselling and urged to become members of alcoholics anonymous following release from the programme. Fitness classes took place early each weekday morning for 6 weeks, consisting of 20 minutes stretching and warm up, progressing to light calisthenics, followed by a 12-minute walk/run (with residents encouraged to cover greater distances in shorter time spans) followed by 20 minutes of muscle strengthening exercises such as sit ups and push ups.	Cohort of patients who attended the same centre prior to the introduction of the fitness programme. (N=19) Cohort of patients attending other treatment centres without a fitness programme in Quebec at the same time as the intervention group (N=80)	Participants were contacted by a researcher 3 months after discharge to confirm abstinence. Abstinence was corroborated by work colleagues or family members. 3 months.	69.3% were still abstinent at 3 months who took part in the fitness programme, compared to 38% of those who were there before the fitness programme, and 36.9% of people who attended other treatment centres.	Intervention participants significantly reduced body fat %, increased VO2 max, and decreased basal heart rate.	
Trivedi(201 7) USA	Other drugs	RCT	Adult stimulant users in residential stimulant abuse treatment	Exercise intervention: Supervised treadmill exercise sessions 3 times a week for 12 weeks during the acute phase (at a dose	Health education intervention: Matching the exercise intervention for	TLFB for self reported drug use, and urine drug screens; % of stimulant	No difference in any outcome between groups in any planned analysis, including	Participants in the intervention group attended 64.0% (SD=30.4%) of expected intervention	Post hoc analysis, adjusting for percent of sessions

Weinstock,	Alcohol	Retrospectiv	(average stay just under 3 weeks) across 9 residential treatment addiction centres (N=302). Age, mean (SD): 39.0 (11) Male (60%)	of 12 kilocalories*kilogram of body weight*week). The maximum intensity for most participants was equivalent to walking at a moderate speed and incline for approximately 150 minutes per week. Extra sessions were scheduled for participants who needed extra sessions to achieve this dose.	contact time and frequency. One to one session in which informatin on health related topics (e.g. cancer, heart disease, mental health) was distributed via didactics, websites, audio, video, and written materials (exercise was not a topic).	abstinent days during weeks 4- 12 (after leaving residential treatment). Collected 3 times a week at all study visits	with ITT (imputing missing data as positive for stimulant use)	sessions. Participants completed 69.2% of the prescribed exercise dose (i.e. approximately 79 minutes per week).	attended (exercise group attended 64.0% (SD 30.4%) and health education control attended 74.7% (SD28.7%), the adjusted proportion of abstinent days was 78.7% (SE=0.02%) for the exercise group, and 73.9% (SE=0.02%) for the health education group, a modest significant difference in favour of the exercise group (p=0.03). Number needed to treat: 7.2.
Weinstock, (2008) USA	Alcohol and other drugs	Retrospectiv e controlled study	New admissions to intensive outpatient treatment for substance use disorders (including alcohol)	Exercisers: identified retrospectively from a study involving contingency management for remaining abstinent and for completing 3 goal related activities a week over a 12- week intervention. Goals	Non-exercisers: sampled from the same study but were individuals who did not complete any exercise-related goals as part of	Participants submitted breath and urine samples to confirm abstinence from alcohol, cocaine, and opioids to	After controlling for all other variables, those who completed at least one exercise related activity achieved a longer duration of	No data.	

	(N=187). Age,	were coded as "exercise-	the contingency	earn	abstinence (6.04	
	mean (SD):	related" or not, and those	management	reinforcement for	(SD=0.43) weeks)	
	Exercisers, 36	who completed at least one	intervention.	drug abstinence.	compared to	
	(6.2); Non-	exercise related goal	(n=142)	Collected every	those who did	
	exercisers, 35.4	(objectively verified) were		1 to 3 days	complete any	
	(7.2).	classed as exercisers.		during study	exercise activity	
		(n=45)		period.	(4.75 (SD=0.34)	
	Male: Exercisers				weeks) (p<0.01)	
	(53.3%), non-				during the 12	
	exercisers (38.7)				week study	
					period.	

Table 8 Summary of Findings Table - Treatment

alcohol and c Settings: con Intervention	other drug use mmunity : physical activ				Ū.	nent for
Outcome	Illustrative comparative riskAssumed risk usual careCorresponding risk physical activity intervention		Relative effect (95% CI)	No. of participants (studies)	Quality of the evidence (GRADE)	Comment
Abstinence from alcohol and /or substance use levels	See comment	See comment	RR 1.56 (0.78 to 3.14)	1,399 (19)	⊕OOO very low ¹	Effect is uncertain

¹High and severe risk of bias found in most studies related to confounding, classification of interventions,

deviation form intended interventions, reporting bias, and missing data.