ULTRASONIC VELOCITY AND OTHER PARAMETERS IN SULPHURIC ACID-SODIUM HYDROXIDE SOLUTIONS

VR. RAMANATHAN & N. RAMAN

Thiagarajar College of Engineering, Madurai

(Received 31 March 1969; revised 26 November 1969)

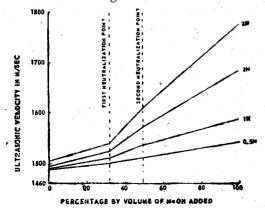
Ultrasonic velocity, adiabatic compressibility and refractive index have been determined in aqueous sulphuric acid=sodium hydroxide mixtures at different concentrations. Variation of these parameters with composition of the mixture was studied with a view to fix the end points of neutralization.

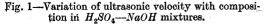
Recently it has been reported by Ramanathan & Raman¹ that from the measurements of ultrasonic velocity and other parameters in hydrochloric acid-sodium hydroxide mixtures, the end point of neutralisation could be fixed. In view of this observation, the method is extended to study sulphuric acid-sodium hydroxide mixtures. As sulphuric acid is dibasic, the neutralization takes place in two stages; first the replacement of one of the hydrogen atoms to form the acid salt Sodium hydrogen sulphate ($NaHSO_4$) followed by the replacement of the other Hydrogen atom to form the normal salt, sodium sulphate ($Na_2 SO_4$). Hence we expect to get two points of inflexion by ultrasonic studies.

The mixtures studied were aqueous solutions of sulphuric acid and sodium hydroxide of concentrations 0.5, 1.0, 2.0 and 3.0 N. Chemicals used were of analar quality. Acid and alkali solutions of the same normality were mixed in fixed ratios. Measurements were made after cooling the solution to room temperature of 32.5° C. Ultrasonic velocities were measured by Debye-Sears' light diffraction method² at a frequency of 2.980mc/sec. The experimental details are given elsewhere¹.

Variation of ultrasonic velocity, adiabatic compressibility, density and refractive index with composition of the mixture is shown in Fig. 1-4.

Ultrasonic velocity increases with the addition of alkali. The curve for all concentrations consists of two breaks corresponding to the neutralization points. But the variation in the different regions is linear. It is found that the slope of the line in the region between





the first and the second neutralization points is always greater than that of the line on either side of it (Fig. 1). As concentration increases the second break is less marked though the first one remains distinct. By this method it is possible to determine the end points within an error of ± 1 per cent. Below 0.5 Nthe two breaks are not distinct.

The variation of adiabatic compressibility with the addition of alkali is not linear. The curve has two breaks corresponding to the two endpoints. However the second break is not ma rked at all concentrations (Fig. 2).

201

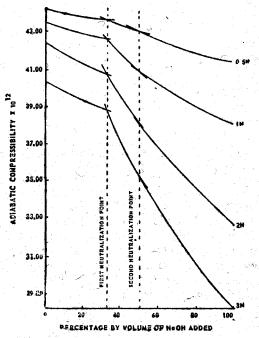
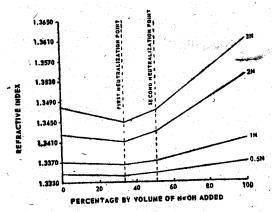
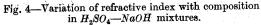
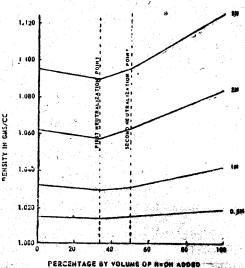
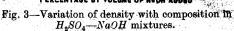


Fig. 2—Variation of adiabatic compressibility with composition in H_2SO_4 —NaOH mixtures.









Unlike the ultrasonic velocity, density and refractive index decrease linearly with the addition of alkali, reaching a minimum at the first end point and then increase up to the second end point where a break in the curve appears once again. In refractive index curves the end points are well defined at all concentrations (Fig. 3 & 4).

ACKNOWLEDGEMENTS

Thanks are due to Messrs. V. Krishnan and S. Pandiperumal for their assistance in the present work. The authors are grateful to Dr. V. Subramaniam, Head of the Department of Chemistry, Thiagarajar College of Engineering and Dr. D. Srinivasan, Director, Indian Naval Physical Laboratory, Cochin-4 for valuable discussions. One of the authors (N. Raman) takes this opportunity to thank the Ministry of Education for the award of a Government of India Scholarship.

REFERENCES

1. RAMANATHAN, VR. & RAMAN, N., Def. Sci. J. 9 (1969), 149.

2. DEBYE, P. & SEARS, F. W., Proc. U.S. Nat. Acad. Sci., 18 (1932), 409.

202