

# Spectral functions of charmonium with 2+1 flavours of dynamical quarks

Szabolcs Borsányi<sup>a</sup>, Stephan Dürr<sup>ab</sup>, Zoltán Fodor<sup>abc</sup>, Christian Hoelbling<sup>a</sup>, Sándor D. Katz<sup>cd</sup>, Stefan Krieg<sup>ab</sup>, Simon Mages<sup>e</sup>, Dániel Nógrádi<sup>cd</sup>, Attila Pásztor\*<sup>cd</sup>, Andreas Schäfer<sup>e</sup>, Kálmán K. Szabó<sup>ab</sup>, Bálint C. Tóth<sup>a</sup>, Norbert Trombitás<sup>cd</sup>

Finite temperature charmonium spectral functions in the pseudoscalar(PS) and vector(V) channels are studied in lattice QCD with 2+1 flavours of dynamical Wilson quarks, on fine isotropic lattices (with a lattice spacing of 0.057fm), with a non-physical pion mass of  $m_{\pi} \approx 545 \text{MeV}$ . The highest temperature studied is approximately  $1.4T_c$ . Up to this temperature no significant variation of the spectral function is seen in the PS channel. The V channel shows some temperature dependence, which seems to be consistent with a temperature dependent low frequency peak related to heavy quark transport, plus a temperature independent term at  $\omega > 0$ . These results are in accord with previous calculations using the quenched approximation. The details of the study can be found in [1].

The 32nd International Symposium on Lattice Field Theory - Lattice 2014 June 23-28, 2014 Columbia University, New York, New York

\*Speaker.

<sup>&</sup>lt;sup>a</sup>University of Wuppertal, Department of Physics, Wuppertal D-42097, Germany

<sup>&</sup>lt;sup>b</sup>Jülich Supercomputing Center, Jülich D-52425, Germany

<sup>&</sup>lt;sup>c</sup>Eötvös University, Budapest 1117, Hungary

<sup>&</sup>lt;sup>d</sup>MTA-ELTE Lendület Lattice Gauge Theory Research Group

<sup>&</sup>lt;sup>e</sup>University of Regensburg, Regensburg D-93053, Germany

#### 1. Introduction

#### 1.1 Mesonic spectral functions

The charmonium systems at finite T have been under heavy investigation, since the suppression of  $J/\Psi$  is regarded as an important experimental signal for the formation of the plasma state [2]. Charmonium states are expected to dissolve somewhat above the transition temperature, because of the screening of the inter-quark potential and collisions with the hot medium. In this paper, we investigate the in medium properties of the  $J/\Psi$  and  $\eta_c$  mesons from a lattice QCD perspective. The spectral function (SF) of a correlator of self-adjoint operators is the imaginary part of the Fourier-transform of the real time retarded correlator. In this article, we will deal with correlators between local charmonium meson currents, and the corresponding SFs. It can be shown, that the SF is related to the Euclidean correlator by an integral transform

$$G(\tau, \vec{p}) = \int_0^\infty d\omega A(\omega, \vec{p}) K(\omega, \tau), \tag{1.1}$$

where

$$K(\omega, \tau) = \frac{\cosh(\omega(\tau - 1/2T))}{\sinh(\omega/2T)}$$
 (1.2)

is the integral kernel, and  $G(\tau, \vec{p})$  is the Euclidean correlator (at zero chemical potential). Knowledge of the SFs is of great importance. In the SF a stable particle gives a  $\delta$  like peak, while an unstable particle in matter gives a smeared peak. Also, the Kubo-formula states that the heavy quark diffusion constant D is related to the V spectral function as  $D = \frac{1}{6\chi} \lim_{\omega \to 0} \sum_{i=1}^3 \frac{A_{ii}(\omega,T)}{\omega}$ , where  $\chi$  is the (heavy) quark number susceptibility and  $A_{ii}$  is the spectral function corresponding to the V channel. If the transport coefficient is non vanishing, we expect some finite value of  $\rho/\omega$  for small  $\omega$ . This implies the presence of a transport peak. We will investigate the anticipated melting of the heavy meson states  $J/\Psi$  and  $\eta_c$  in the quark gluon plasma.

# 1.2 The Maximum Entropy Method

To get the SFs from a lattice study one has to invert equation (1.1). This inversion however is ill-defined, since the number of frequencies for which one wants to reconstruct the SF is higher than the number of data points. In this case a  $\chi^2$  fit on the shape of the SF discretized to  $N_{\omega}$  points is degenerate. One has to regularize the problem in some way. <sup>1</sup> The determination of hadronic SFs via the Maximum Entropy Method (MEM) was first suggested in [4]. Here, one has to maximize:

$$Q = \alpha S - \frac{1}{2}\chi^2,\tag{1.3}$$

where as usual

$$\chi^{2} = \sum_{i,j=1}^{N_{\text{data}}} (G_{i}^{\text{fit}} - G_{i}^{\text{data}}) C_{ij}^{-1} (G_{j}^{\text{fit}} - G_{j}^{\text{data}}), \tag{1.4}$$

<sup>&</sup>lt;sup>1</sup>Note that the number of data points vs. parameters is not the only problem when trying to reconstruct SFs. Even if one has a large number of data points (e.g. on time anisotropic lattices), the Euclidean correlator is rather insensitive to fine details of the SF. Therefore the inversion introduces large uncertainties [3].

with  $C_{ij}$  being the covariance matrix of the data (in Euclidean time), and the Shannon–Jaynes entropy is

$$S = \int d\omega \left( A(\omega) - m(\omega) - A(\omega) \log \left( \frac{A(\omega)}{m(\omega)} \right) \right), \tag{1.5}$$

where the so called prior function  $m(\omega)$  is supposed to summarize our prior knowledge on the shape of the SF (such as the leading perturbation theory behaviour). After equation (1.3) is maximized at a given value of  $\alpha$ , and the optimal  $A_{\alpha}$  is obtained, the regularization parameter  $\alpha$  has to be averaged over, with the conditional probability from [4]. It can then be shown that the maximum of Q at a given  $\alpha$  lies in an  $N_{\text{data}}$  dimensional subspace of the  $N_{\omega}$  dimensional space of possible  $A(\omega_i)$  vectors, that can be parametrized as  $A(\omega) = m(\omega) \exp\left(\sum_{i=1}^{N_{\text{data}}} s_i f_i(\omega)\right)$ . The particular parametrization of the subspace we use is  $f_i(\omega) = K(\omega, \tau_i)$  and was introduced by Ref. [5]. In our experience this proved to be numerically more stable than the more widely known Bryan method[6]. The shape of the subspace is of course strongly dependent on the choice of the prior function. This is the source of a systematic uncertainty, that has to be considered. We don't carry out an error analysis of the full spectral function, since with the current statistics that would give huge errors. Instead, we only give errors to some physically interesting quantities related to the spectral function, that are more stable. Systematic errors have been estimated with varying the prior function shapes:  $m_0/a^2$ ,  $m_0\omega/a$ ,  $m_0\omega^2$ ,  $a^{-3}/(m_0/a+\omega)$  and the constant  $m_0=0.001,0.01,0.1,1.0$ . Stastical errors have been estimated with 10 jackknife samples. We use a modified version of the kernel for the reconstruction [7, 8]:  $\hat{K}(\tau, \omega) = \tanh(\omega/2) K(\tau, \omega)$ . This "cures" the low frequency divergent  $1/\omega$  behaviour of the kernel, without spoiling the high  $\omega$  behaviour. We also mention here, that the reliable use of the MEM, even with this method, which does not contain a SVD, still required arbitrary precision arithmetics in the implementation.

Lattice studies of charmonium SFs using the MEM have been carried out on numerous occasions, but so far not in 2+1 flavour QCD. A recent, detailed study of charmonium SFs in quenched QCD can be found in [9]. Results regarding spectral functions with 2 flavours of dynamical quarks can be found in Ref. [10].

# 1.3 Lattice configurations

We use the same lattice configurations as in [11], details can be found there. The gauge action used for the calculations was the Symanzik tree level improved gauge action, and for the fermionic sector the clover improved Wilson action. Six steps of stout smearing with smearing parameter  $\rho=0.11$  were used. The clover coefficient was set to its tree level value,  $c_{\rm SW}=1.0$ , which, for this type of smeared fermions, essentially leads to an  $\mathcal{O}(a)$  improved action. The full hadron spectrum using this action was determined in Ref. [12]. The bare masses of the u and d quarks were taken to be degenerate, therefore the configurations were generated using an  $N_f=2+1$  flavor algorithm. The u and d quarks were implemented via the Hybrid Monte Carlo (HMC) algorithm [13], whereas the strange quark was implemented using the Rational Hybrid Monte Carlo (RHMC) algorithm [14]. From the study in [11], we only used the finest lattices, with gauge coupling  $\beta=3.85$ , corresponding to a lattice spacing of a=0.057(1)fm. The bare light quark masses where choosen to be  $am_{ud}=-0.00336$  and  $am_s=0.0050$ , which, when fixing the scale with a physical  $\Omega$  baryon mass, corresponds to a pion mass  $m_{\pi}=545$ MeV. The lattices

had spatial extent  $N_s^3 = 64^3$  and temporal extent  $N_t = 28,20,18,16,14,12$ .  $N_t = 28$  corresponds to T = 123MeV,  $N_t = 12$  to T = 288MeV. As for the charm mass tuning, from ref. [15] the ratio  $m_c/m_s = 11.85$ . Since with Wilson fermions, there is an additive renormalization, it is not possible to use this ratio directly in setting the charm mass. However, we know that for ud and s the masses used in the simulation correspond to a mass ratio of 1.5 [16], from this we get  $(m_c - m_s)/(m_s - m_{ud}) = 35.55$  which gives the estimate for the charm mass that was used. To check if this is approximately the correct charm mass, we checked the masses of the different mesons states containing s and c quarks, and they were indeed in the right ballpark.

## 2. Results

## 2.1 Zero temperature analysis: stability test

Since the temperature is  $T = 1/(N_t a)$ , as the temperature increases we have less and less data points for our reconstruction of the SFs. That means that the reliability of the method decreases with increasing temperature. To the highest temperature, where the MEM results are still likely to be trusted, we drop points (starting from t = 0) from the lowest temperature correlators and do a MEM reconstruction with these limited number of points. We say that the reconstruction is no longer reliable when we can not reconstruct the first peak. The result is that  $N_t = 14$  seams reliable still, but  $N_t = 12$  does not.

## 2.2 MEM reconstructed spectral functions

So as far as our direct MEM analysis can tell, the PS SF is temperature independent in the given range. See Figures 1. The situation is a little bit more complicated in the V channel. Here, reconstruction of the SF shows some temperature dependence. The first peak appears to go down to lower energies at the highest temperature. Due to some properties of the analysis (i.e. possible merging of adjacent peaks and problems with the resolution of the transport peak) using MEM alone one cannot draw any firm conclusions about the nature of the change in the SF - at least at the current level of statistical errors.

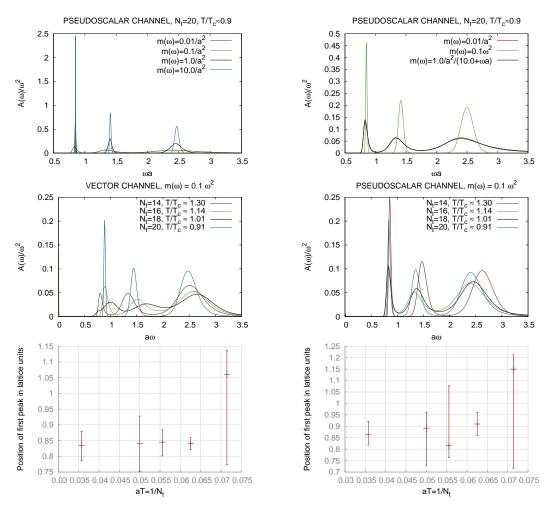
## **2.3** The ratio $G/G_{rec}$

An alternative approach to study spectral functions was suggested in [5]. The ratio:

$$\frac{G(t,T)}{G_{\text{rec}}(t,T)} = \frac{G(t,T)}{\int A(\omega, T_{\text{ref}})K(\omega, t, T)d\omega}$$
(2.1)

has a few advantages: MEM reconstruction is only needed at  $T_{\rm ref}$ , where we have the most data points, and so a more reliable reconstruction. We use  $N_t=28$  as reference temperature. We can calculate this ratio even at high temperatures, where the MEM reconstruction is already unreliable. Also, if the spectral function is temperature independent, then the trivial temperature dependence of the correlators, coming from the integral kernel will drop out, and the ratio will be  $G/G_{\rm rec}=1$ . It is also useful to study the same ratio with mid-point subtracted correlators [17].

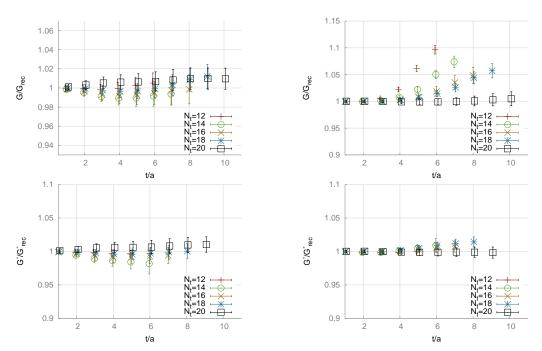
$$\frac{G^{-}}{G_{\text{rec}}^{-}} = \frac{G(t,T) - G(N_{t}/2,T)}{G_{\text{rec}}(t,T) - G_{\text{rec}}(N_{t}/2,T)} = \frac{G(t,T) - G(N_{t}/2,T)}{\int A(\omega,T_{\text{ref}}) \left[K(\omega,t,T) - K(\omega,N_{t}/2,T)\right] d\omega}$$
(2.2)



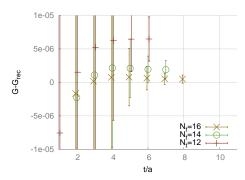
**Figure 1:** The sensitivity of the reconstruction on the prior function(top). Only PS channel is included in the figure, but the V channel looks similar. The temperature dependence of the reconstructed spectral functions(middle). The position of the first PS(left) and V(right) peak as a function of temperature(bottom).

This way, one can drop the zero-mode (constant) contribution to the correlators. These have to do with transport coefficients, or other low frequency ( $\omega \ll T$ ) features of the spectral functions. If the ratio of  $G/G_{\rm rec}$  is different from one, but the ratio with the middle-point substracted correlators is not, that means that the temperature dependence of the SFs should be well described by just a zero-mode contribution  $f(T) \cdot \omega \delta(\omega - 0^+)$ . The results of such an analysis can be seen in Figs. 2. As one can see, the results in the PS channel are consistent with a temperature independent SF, while the results in the V channel show a temperature dependent zero mode/low frequency contribution in the SF. We can also try to extract the zero mode contribution itself by considering the difference  $G-G_{\rm rec}$ . This is only plotted in the V channel, in Fig. 3 (in the PS channel it is always consistent with zero). The difference has big errors, but on the two highest temperatures it is non zero within  $1\sigma$ . At every temperature it is consistent with a time separation independent constant. With the ansatz  $A(\omega,T)=f(T)\omega\delta(\omega-0^+)+A(\omega,T_0)$  we get  $f(T)T\approx(3\pm1.5)\cdot 10^{-5}$  at  $1.4T_c$  in lattice units  $^2$ . This ansatz, taken strictly, would imply a diverging diffusion constant. However,

<sup>&</sup>lt;sup>2</sup>Since we are not using the conserved current on the lattice, but a local current, this will have a finite, lattice spacing dependent renormalization constant of  $\mathcal{O}(1)$ . We neglect this fact, since we don't do a continuum limit, and the



**Figure 2:** The ratio  $G/G_{rec}$  in the PS(left) and V(right) channels(). Also, the ratio  $G^-/G_{rec}^-$  (bottom).



**Figure 3:** The difference  $G - G_{rec}$  in the V channel at the 3 highest temperatures.

the data do not restrict the shape of the transport peak, they are only sensitive to the area. By using this ansatz, we do not mean to say that the diffusion constant diverges, we simply extract that area of the transport peak. To get a diffusion constant additional information is needed. (The width or the height of the peak, which is too narrow to resolve at this point.) The survival of  $J/\Psi$  up to such high temperatures is consistent with previous results in quenched and 2 flavour QCD (see eg. [9, 10]).

## 3. Summary

We have performed a lattice study of charmonium spectral functions with 2+1 dynamical Wilson quarks. The MEM reconstruction of the spectral functions is hampered by the limited number

renormalization is temperature independent.

of data points at higher temperatures, so the highest temperature we used for MEM reconstruction was approximately  $1.3T_c$ . The PS spectral functions did not show any noticable temperature variation. The V spectral functions showed a temperature variation, which, according to the analysis of the ratio  $G/G_{\rm rec}$  is consistent with a temperature dependent zero mode, and a temperature independent non-zero part in the SFs. In conclusion, we can say that we observed no melting of the  $\eta_c$  and  $J/\Psi$  mesons up to temperature of  $1.4T_c$ , and we observe no variations in the spectral functions of  $\eta_c$  whatsoever.

# Acknowledgment

Computations were carried out on GPU clusters at the Universities of Wuppertal and Budapest as well as on supercomputers in Forschungszentrum Juelich. This work was supported by the EU Framework Programme 7 grant (FP7/2007-2013)/ERC No 208740, by the Deutsche Forschungsgemeinschaft grants FO 502/2, SFB-TR 55 and by Hungarian Scientific Research Fund grant OTKA-NF-104034...

#### References

- [1] S. Borsanyi, S. Dürr, Z. Fodor et al., JHEP 1404, 132 (2014) [arXiv:1401.5940 [hep-lat]].
- [2] T. Matsui, H. Satz, Phys. Lett. **B178**, 416 (1986).
- [3] G. Aarts and J. M. Martinez Resco, JHEP **0204** (2002) 053 [hep-ph/0203177].
- [4] M. Asakawa, T. Hatsuda and Y. Nakahara, Prog. Part. Nucl. Phys. 46, 459 (2001) [hep-lat/0011040].
- [5] A. Jakovác, P. Petreczky, K. Petrov, A. Velytsky, Phys. Rev. D 75, 014506 (2007) [hep-lat/0611017].
- [6] R. K. Bryan, Eur. Biophys J. 18, 165 (1990)
- [7] G. Aarts, C. Allton, J. Foley, S. Hands, S. Kim, Phys. Rev. Lett. 99 (2007) 022002 [hep-lat/0703008].
- [8] J. Engels, O. Vogt, Nucl. Phys. **B832**, 538-566 (2010). [arXiv:0911.1939 [hep-lat]].
- [9] H. T. Ding, A. Francis et al. Phys. Rev. D 86, 014509 (2012) [arXiv:1204.4945 [hep-lat]].
- [10] A. Kelly, J.-I. Skullerud, C. Allton, D. Mehta and M. B. Oktay, arXiv:1312.0791 [hep-lat].
- [11] S. Borsányi, S. Dürr, Z. Fodor et al., JHEP 1208, 126 (2012) [arXiv:1205.0440 [hep-lat]].
- [12] S. Dürr, Z. Fodor et al., Science 322 (2008) 1224 [arXiv:0906.3599 [hep-lat]].
- [13] S. Duane, A. D. Kennedy, B. J. Pendleton and D. Roweth, Phys. Lett. B 195 (1987) 216.
- [14] M. A. Clark and A. D. Kennedy, Phys. Rev. Lett. 98 (2007) 051601 [arXiv:hep-lat/0608015].
- [15] C. T. H. Davies, C. McNeil et al., Phys. Rev. Lett. 104, 132003 (2010) [arXiv:0910.3102 [hep-ph]].
- [16] S. Dürr, Z. Fodor, C. Hoelbling et al., Phys. Lett. B 701 (2011) 265 [arXiv:1011.2403 [hep-lat]].
- [17] T. Umeda, Phys. Rev. D **75**, 094502 (2007) [hep-lat/0701005].