MaskMaker, MaskMaker:

Examining changes to employment status and maskmaking on the coping-to-affect relationship during the 2020 pandemic

Linda Montaño, Lynette Bikos

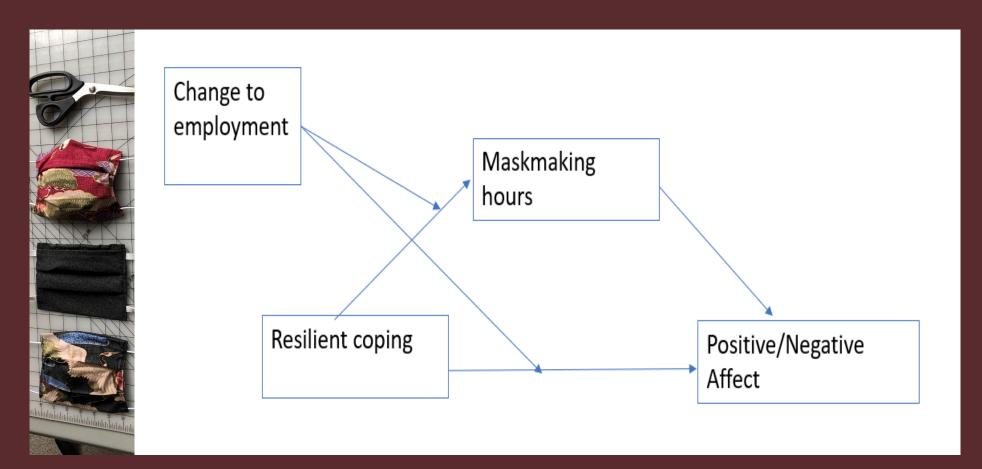
Volunteering confers a myriad of benefits, such as improvements in well-being and physical health to the volunteer (Mellor et al., 2009; Piliavin & Siegl, 2007; von Bonsdorff & Rantanen, 2011). We hypothesized that the specific, prosocial behavior of *maskmaking* would mediate the coping-to-positive/negative affect relationship. This conditional indirect effect was further hypothesized to differ as a function of changes to employment.


MODERATED MEDIATION (Hayes, 2018) 93 participants

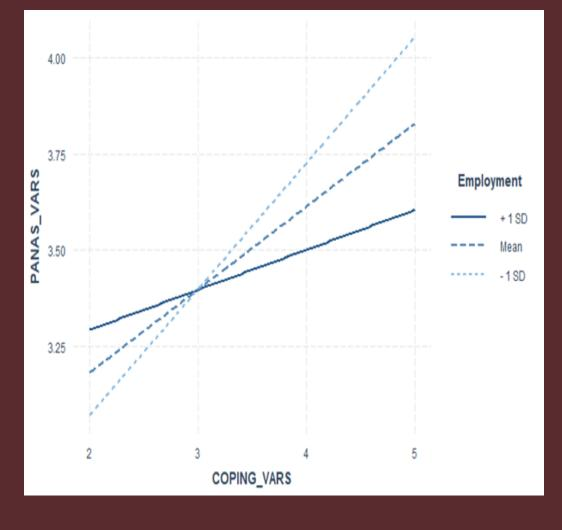
- 95% female, Age: M = 50 (SD = 15)
- volunteers making masks during the COVID19 pandemic
- recruited via social media, email, and snowballing
- https://www.facebook.com/MaskMadne ss-Research-Project-102222801445834/

Resilient coping's effect is strongest on positive affect when employment stayed the same or decreased.

Maskmaking made no contribution to the model.







MEASURES

Positive/negative affect (Russell & Daniels, 2018); 10-item short form; 5-point Likert scale, α = 0.82. Higher scores indicate positive affect.

Resilient coping (Sinclair & Wallston, 2004): 4-items; 5-point Likert scale, α = 0.76.

Maskmaking hours: number of hours spent making masks during the prior 7 days.

Employment: self-report change in employment during the past week a scale from -2 "disappeared altogether", 0 "no change", to 2 "increased a lot."

Table 1									
Model Coefficients for Moderated Mediation Model									
		Consequent							
						Y (Positive/Negative			
		M (MaskMaking Hours)				Affect)			
Antecedent		Coeff.	SE	р		Coeff.	SE	р	
Constant	i_M	19.302	8.009	0.016	iy	2.82	0.326	0.000	
X (Resilient Coping)	aı	-1.121	2.006	0.567	c'	0.189	7.258	0.037	
M (MaskMaking Hours)					b_I	0.002	0.005	0.733	
W (Employment)	a_2	-2.511	7.258	0.729	b_2	0.346	0.286	0.226	
XW (Coping*Empl.)	аз	0.574	1.884	0.761	bз	-0.115	0.079	0.144	
		$R^2 = 0.054$				$R^2 = 0.459$			
Conditional indirect effects at Employment Values									
	Boot	indirect						BootCI95	
a path	effect		Boot SE		BootCI95 lower		upper		
1 SD below	-0.003		0.018		-0.042		0.026		
Mean	-0.002		0.012		-0.033		0.017		
1 SD above	-0.001		0.015		-0.043		0.021		
c'path									
1 SD below	0.329		0.107		0.109		0.541		
Mean	0.217		0.086		0.028		0.567		
1 SD above	0.106		0.121		-0.137		0.318		
Note. $SE = standard error$. p	= alph	na at .95. Cl	[= 95% c	onfidenc	e interva	1			

