

# A stitch in time: narrative review of interventions to reduce preterm births in Malawi

#### **Rekha Batura\* and Tim Colbourn**

UCL Institute for Global Health, 30 Guilford Street, London WC1N 1EH, UK

\*Corresponding author: Tel: +44 7768 596859; E-mail: rekha.batura.16@ucl.ac.uk

Received 6 August 2019; revised 14 August 2019; editorial decision 20 October 2019; accepted 16 December 2019

**Background:** The rising rate of preterm births (PTBs) is a global concern, and Malawi has a high rate of PTBs (10.5%). The resulting neonatal and under-5 mortality, morbidity and lifelong disability represent a significant loss of human potential affecting individuals, families and society as a whole. This study aims to review the literature to determine the risk factors for PTB in Malawi and to identify effective interventions to prevent PTBs.

**Methods:** A literature search yielded 22 studies that were categorized according to risk factors implicated for PTBs and health interventions to reduce the risks.

**Results:** The study has shown that maternal pregnancy factors, infections, nutrition, anaemia and young maternal age are the main causes and risk factors of PTBs in Malawi. The literature revealed no evidence of community-based interventions for reducing the rates of PTBs in Malawi.

**Conclusions:** Any successful effort to reduce the rate of PTBs will require a multisector, multilevel strategy targeted at the community, homes and individuals as a package to improve the education, nutrition and reproductive health of girls and women as well as focus on improving the delivery of antenatal services in the community.

Keywords: Malawi, preterm birth, prevention, risk factors

# Introduction

Preterm birth (PTB) has emerged as a global and public health priority after the World Health Organization (WHO) published the global rates of PTB. According to the WHO, every year 15 million babies are born before 37 weeks of gestation and PTB is the leading cause of neonatal death and under-5 mortality.<sup>1,2</sup> The International Classification of Diseases 11th revision (ICD-11) defines PTB as 'childbirth before 37 weeks of pregnancy (259 days from the first day of the mother's last menstrual period, or 245 days after fertilization)'.

Based on the gestational age, PTBs are categorized as extremely preterm (<28 weeks [5%]), very preterm (28 to <32 weeks [10%]) and moderate to late preterm (32 to <37 weeks [85%]).<sup>3,4</sup> These categories are relevant for care protocols to improve the survival of babies born at different gestational ages. However, since all preterm babies are at increased risk of morbidity, mortality and lifelong sequelae,<sup>5</sup> this review does not differentiate between the subcategories of PTB. Malawi is estimated to have a very high PTB rate at 10.5% (uncertainty range 7.4–14.3).<sup>6</sup> In low- and middle-income countries (LMICs) like Malawi, the survival rate for babies born before 28 weeks of gestation is only 10%.<sup>3</sup> Half of the these survivors may suffer neurodevelopmental disorders and long-term health effects such as obesity, hypertension and diabetes.<sup>7</sup> The socio-economic impact includes the individual, their family and society, as the costs include healthcare and loss of human potential and productivity.<sup>8</sup>

#### Gaps in knowledge

Preterm delivery is the end outcome of the interplay of multiple factors that influence gestational age at birth directly or indirectly, but the complex array and interplay of the risk factors that trigger the pathways early to initiate preterm labour are not well understood.<sup>5</sup> Consequently, research is predominantly concentrated on managing premature labour and newborns rather than

© The Author(s) 2019. Published by Oxford University Press on behalf of Royal Society of Tropical Medicine and Hygiene. This is an Open Access article distributed under the terms of the Creative Commons Attribution Non-Commercial License (http://creativecommo ns.org/licenses/by-nc/4.0/), which permits non-commercial re-use, distribution, and reproduction in any medium, provided the original work is properly cited. For commercial re-use, please contact journals.permissions@oup.com prevention.<sup>5</sup> Even the WHO strategy to end preventable newborn deaths<sup>9</sup> lays out an action plan only to improve PTB outcomes. Unlike high-income countries (HICs), access to appropriate care for better survival is not widely available in low-income countries like Malawi.

Furthermore, multiple studies in HICs have not been able to identify interventions to prevent PTBs, as diagnosis and management of preterm labour is not sufficient to reduce the burden of PTBs.<sup>10</sup> Therapeutic agents and tocolytic drugs have been evaluated to manage preterm labour, but there is no robust evidence to indicate that they can effectively delay PTB beyond 24-48 h after the onset of preterm labour.<sup>11</sup> Progesterone therapy has shown protective benefit only in one-third of pregnancies with a history of preterm labour.<sup>11</sup> Even if these interventions are implemented on a larger scale, the PTB rate would only be lowered by 0.5%.<sup>12</sup>

Finally, there is a paucity of robust evidence that identifies the causes and preventive strategies to reduce PTBs, especially in low-resource settings. Available literature reports different variables and interventions in different contexts.<sup>13</sup> There is no evidence of community-based interventions to address the issue.<sup>14</sup>

In one of the poorest countries in the world with limited resources, the societal and socio-economic impact of the high rate of PTBs presents a persuasive argument to develop effective strategies to prevent and reduce the burden of PTBs. Our analysis is a step forward in this direction.

This review aims to determine the epidemiology of PTB in Malawi and identify population-based risk factors that are amenable to interventions at the individual, family and community levels.

# Methods

#### Setting

According to the Human Development Report 2018,<sup>15</sup> Malawi is one of the least developed countries in the world, ranking 171 out of 189. Total expenditure on health is US\$93 per capita and government spending on health is 11.4% of the GDP.<sup>16</sup>

A high incidence of diarrhoea, malaria and human immunodeficiency virus (HIV) and widespread malnutrition account for most of the morbidity and mortality<sup>17</sup> in Malawi. HIV prevalence among adults 15–49 y of age is 9.1%.<sup>18</sup> The *Plasmodium falciparum* parasite prevalence is 15.2%.<sup>19</sup>

The median age at sexual debut for women is 16.8 y compared with 18.5 y for men. The median age of marriage for women is 18.2 y and of first birth is 19.0 y.<sup>20</sup> Interpregnancy intervals are short and half of the births in Malawi occur within 36 months of the preceding birth. Although 97% of women attend at least one antenatal clinic, only 51% record four visits.<sup>20</sup>

#### Search strategy

On 30 May 2017 and repeated on 18 December 2018, a literature search was performed in Embase, Scopus, Web of Science, MEDLINE, CINAHL and the Cochrane Library. The keywords used were terms related to PTB, Malawi and sub-Saharan Africa (Appendix 1).

#### Inclusion criteria

Included studies were conducted in Malawi with PTB as a primary outcome and participants were pregnant women regardless of risk factors and comorbid conditions. Randomized controlled trials (RCTs), cross-sectional, case-control, cohort and nested case-control studies evaluating one or more risk factors of PTBs and reporting effect size and qualitative studies incorporating a transparent discussion of the methodology were selected. Studies of unsatisfactory quality using Grading of Recommendations Assessment, Development and Evaluation criteria<sup>21</sup> were excluded, as were studies directed at interventions to manage preterm labour.

The combined database search yielded 1536 articles that were imported into EndNote X8 (Clarivate Analytics, Philadelphia, PA, USA). After removing duplicates, 784 articles were scrutinized by title, keywords and abstract, and 713 were excluded. The full text of 69 eligible articles was read and 22 were selected for the analysis and synthesis (Figure 3).

The data were extracted into an Excel spreadsheet (Microsoft, Redmond, WA, USA) organized by author, date, location, type of study, number of subjects, analysis, risk factors and results. The studies were synthesized and analysed according to the risk factors. Meta-analysis was not done, as the studies had different designs and metrics and evaluated different risks. The study characteristics and findings are presented in appendix tables according to the risk factors identified in the literature review.

# A framework for risk factors and interventions to reduce PTBs

The causality of PTB is recognized as being multifactorial,<sup>22,23</sup> but there is no comprehensive framework to identify the risk factors and their interplay in the aetiology of PTBs. Based on the findings from the literature review, we developed a framework based on the categories of risk factors that influence PTB and potential areas for interventions to address the risk factors (Figure 1). Maternal pregnancy conditions and illness as well as behavioural and psychosocial factors are the proximal factors that influence PTBs directly or indirectly, independently or otherwise. For example, Kulmala et al.<sup>24</sup> identified primiparity and malaria as direct and independent risks, and noted their synergistic role in increasing the odds of PTB. The combination of poor nutrition and infection causes anaemia and, along with HIV infection, further increases the risk of PTB.<sup>25</sup> A low body mass index (BMI) and anaemia may be the result of poor nutrition, chronic infection or a combination of both.<sup>26</sup>

Distal risk factors are further removed from the causal pathway and may contribute to the risk of PTB by an interplay of genetic, environmental and sociodemographic influences on maternal conditions. Abrams et al.<sup>27</sup> identified low maternal weight as a risk factor for PTB and noted that it is also associated with undernutrition, poverty and low education, all of which reflect a low socio-economic status (SES). This association between the socio-economic determinants and low maternal weight (proximal risk factor) was also noted by van den Broek et al.<sup>26</sup>

The preventive strategies in the model (Figure 2) are based on evidence from the literature. $^{8,10,28}$  The interventions are

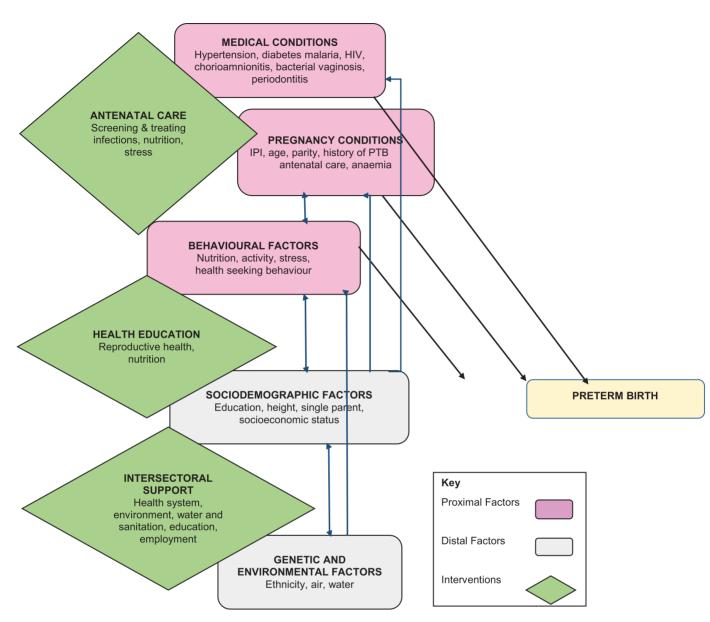


Figure 1. Framework for causes of PTB and interventions to reduce PTBs.

presented according to the known risks at the population level and include health education to modify behaviour; reproductive health before, during and between pregnancies; focused antenatal care (ANC) during pregnancy and social and health system support at the community level. Besides home visits to provide counselling and care during pregnancy, women's groups practising participatory learning and action are a cost-effective strategy to improve outcomes in low-resource settings.<sup>29</sup>

#### Limitations of the framework

The framework is structured using theory and limited evidence from the literature of associations between different risk factors and the effectiveness of preventive strategies that can be implemented at the community and facility level in Malawi. It does not include the individual-specific risks posed by short cervical length, as cervical cerclage has not been proven to provide any benefit in PTB<sup>14</sup>; progesterone therapy, as the evidence of effect has been demonstrated for only recurrent PTBs in HIC settings<sup>14</sup>; or smoking cessation programmes, as tobacco use is limited in Malawi.<sup>20</sup>

# Results

A total of 22 studies were included in this review: 5 crosssectional, 6 cohort, 6 RCTs or secondary data analysis from an RCT, 1 meta-analysis, 3 qualitative and 1 observational study (Appendix 2).

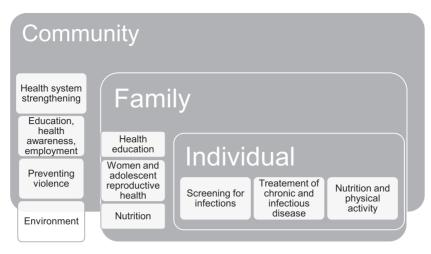


Figure 2. Preventive strategies at the individual, family and community level.

#### **Proximal factors**

#### Maternal pregnancy conditions

Primiparity<sup>24,30</sup> (Appendix 3), history of PTB<sup>24,26</sup> (Appendix 4) and age <20 y<sup>24,26,31</sup>, (Appendix 5) were considered as risks for prematurity. One study<sup>32</sup> documented a reduction in risk for every additional year of age. Abrams et al.<sup>27</sup> found no association between young age and prematurity, which may be explained by the small sample size.

Maternal anaemia was associated with an increased risk of PTB in four studies, and the risk increased with greater severity of anaemia (Appendix 6). Sullivan et al.<sup>33</sup> found no association of anaemia with PTB, possibly because of the small sample size.

One cohort and two cross-sectional studies reported the protective effect of ANC visits on the risk of preterm delivery (Appendix 7).

#### Maternal medical conditions

The only study on hypertension risk noted that an increase of 5 mm of mean arterial pressure was not associated with preterm delivery<sup>34</sup> (Appendix 8).

Six studies analysed HIV as a risk factor (Appendix 9). Four studies<sup>27,32,35,36</sup> reported HIV as a significant risk factor. Kalanda et al.<sup>31</sup> found no association that may be ascribed to the small sample size, or coexisting malaria, which may be an effect modifier. Van den Broek et al.<sup>26</sup> reported no association between HIV infection and PTB, possibly because the samples were tested on completion of the trial and there was no information on antiretroviral therapy (ART) among the participants who declined counselling and testing due to the stigma of HIV diagnosis.

Of the six studies that considered malaria (Appendix 10), only one<sup>27</sup> noted no association with PTB. Persistent parasitaemia<sup>26</sup> and placental and peripheral malaria<sup>24,33</sup> (Appendix 11) were identified as significant risks for PTB. Kalanda et al.<sup>31</sup> noted that taking sulphadoxine–pyrimethamine (SP) once instead of twice increased the odds of PTB.

Chorioamnionitis  $^{\rm 27,37}$  was identified on the pathway to PTB in two studies.

Of the three studies that considered syphilis, only Steketee et al.<sup>30</sup> reported a significant association (Appendix 12). Abrams et al.<sup>27</sup> ascribed the lack of association to a small sample size.

#### Behavioural and psychosocial factors

Five studies<sup>25–27,30,31</sup> found an association between poor nutritional status and the risk of PTB (Appendix 13).

#### **Distal factors**

Of the social and demographic factors, only maternal education was assessed as a risk (Appendix 14). A cross-sectional<sup>32</sup> and a cohort study<sup>33</sup> associated low or no education as a risk for PTB. Single mothers and unwanted pregnancy were not assessed as variables in any study in Malawi. Two studies<sup>31,37</sup> have linked short stature to the risk of PTB (Appendix 15).

Qualitative studies (Appendix 16) established that physical stress and spousal violence were risk factors recognized by community and healthcare personnel in Malawi. Respondents in one study<sup>38</sup> identified cultural influences, dependent decision-making by women, financial considerations and distance to a healthcare facility as barriers to seeking ANC.

#### Interventions

The studies on interventions to reduce the incidence of PTB in Malawi focused on prophylaxis and treatment of maternal infections (Appendix 17). Marazzi et al.<sup>39</sup> concluded that the administration of triple ART to mothers at 25 weeks gestation was protective and reduced the odds of PTBs by 85%. Chagomerana et al.<sup>40</sup> found mothers who had not received ART had a 2.33 times greater risk of very early PTB and that HIV-positive women who received ART before conception had the lowest risk of PTB.

In an RCT comparing cotrimoxazole treatment prophylaxis (CTP) for malaria in HIV-positive women with SP, Dow et al.<sup>41</sup> observed that the efficacy of CTP for the prevention of malaria and PTB was comparable to that offered by SP prophylaxis.

Prophylactic azithromycin given to women for infections of the reproductive tract did not show a difference in the rates of PTBs

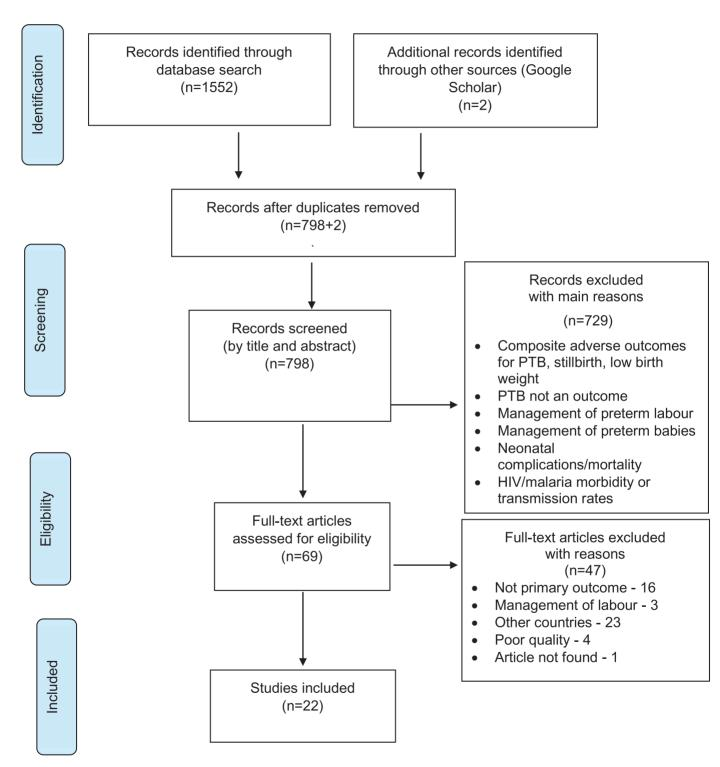


Figure 3. Literature selection flow chart.

in the intervention and control groups in the Azithromycin for the Prevention of Preterm Labor RCT.<sup>42</sup> Luntamo et al.<sup>43</sup> observed a significantly reduced risk of PTB with repeated administration of SP and azithromycin.

# Discussion

While no single cause has been identified for the high rate of PTB in Malawi in this review, maternal pregnancy factors, infections, nutrition, anaemia and young age have emerged as the main risk factors of PTB. Interventions to reduce PTB have addressed maternal HIV, malaria and reproductive tract infections, for which the evidence has been ambivalent.

#### **Proximal risk factors**

The Born Too Soon Report<sup>10</sup> has identified adolescent pregnancy, short interpregnancy interval and a history of PTB as risk factors for PTB from four studies<sup>14,44-46</sup> and cited weak evidence of risk from maternal anaemia. In Malawi, the median age of first pregnancy is 16.8 y,<sup>20</sup> which carries a 60% higher risk of PTB than in women >20 y of age.<sup>24</sup> The association is also borne out in studies from sub-Saharan Africa (SSA)<sup>47,48</sup> and explained by physiological immaturity, social and economic challenges and behavioural factors. A short interpregnancy interval causing maternal nutritional and physiological depletion is another risk factor relevant in Malawi, where more than half the babies are born within 3 y of the preceding birth.<sup>20</sup> This cohort of young women is amenable to reproductive health interventions at the school and community level to encourage abstinence, later sexual debut and regulated fertility.<sup>28</sup>

While 97% of pregnant mothers in Malawi record at least one ANC visit, only 51% complete four visits as recommended in the WHO model.<sup>20</sup> Cultural beliefs and advice from elders, traditional birth attendants and spiritual healers, and delayed disclosure of pregnancy are all barriers to accessing ANC. Distance, travel costs and better value and benefits in later visits are also important factors for fewer ANC visits overall (earlier visits are often missed).<sup>38</sup> Low attendance and limited monitoring of anaemia, malaria, malaria prophylaxis and nutrition, and low maternal weight compound the risk for PTB. Interventions to strengthen the delivery of high-quality ANC, facilitating regular attendance from the first trimester, provide an opportunity to modify risk factors due to maternal conditions.<sup>49</sup>

Literature from Malawi also associates maternal anaemia with a higher risk of PTB. In a meta-analysis, Haider and Bhutta<sup>50</sup> noted the effect of iron supplementation on PTB in 44 cohort studies, but concluded this was not significant in 48 RCTs (relative risk 0.84 [confidence interval 0.68–1.03]). However, prevention and treatment of anaemia during ANC are effective interventions for preventing stillbirth and low birthweight,<sup>51</sup> and iron supplements are therefore mandatory for ANC.

The role of malaria as a risk for PTB has been established in studies from high transmission areas<sup>24</sup> in Malawi. The protective effect of appropriate malaria prophylaxis, particularly monthly SP, on premature delivery is significant.<sup>43</sup> The regimen could potentially be introduced by monthly visits for ANC or home visits by community health workers.

Apart from in conjunction with antimalarial prophylaxis, there is no evidence for the role of prophylactic antibiotics in preventing maternal infections to reduce PTB in Malawi.<sup>42,52</sup> However, histological evidence of persistence of chorioamnionitis after treatment is indicative of an ineffective antibiotic regimen.<sup>53</sup> This could explain why treatment of infections has not shown an effect on PTB rates despite the evidence of causality.<sup>54,55</sup> Antenatal treatment of specific infections in early pregnancy with appropriate antibiotics may reduce the chemical trigger for preterm labour<sup>42,56</sup> to modify this risk.

Undernutrition and low BMI have been implicated as determinants of PTB in Malawi. However, there is no evidence of a significant effect of protein-energy supplementation on rates of PTB in the literature.<sup>57</sup> Variables such as low SES may be effect modifiers in the association between undernutrition and PTB,<sup>58</sup> and need to be considered when designing a risk reduction strategy.

#### **Distal factors**

Low SES and education, environmental and even genetic factors have been implicated as indirect risks for PTB.<sup>59</sup> However, there are no studies to evaluate the impact of education, socioeconomic and environmental influences.

#### Interventions

There is strong evidence of effect for only two interventions to prevent PTB in HICs: progesterone therapy and smoking cessation.<sup>14</sup> While evidence from HICs cannot be directly translated to low-income settings, this evidence is not useful in the current context for two reasons. First, progesterone therapy is effective in only one-third of women with a history of PTB.<sup>11</sup> Second, the rate of tobacco use in Malawi is <1% among women in the reproductive age group.<sup>20</sup>

The Ministry of Health in Malawi has developed the country's first National Community Health Strategy (NCHS) for the period 2017–2022.<sup>60</sup> The NCHS aims to identify gaps in support for the community health system and resources for an integrated implementation of multiple interventions such as education, employment, water and sanitation, and high-quality service delivery for improved community health outcomes.

There are opportunities to address the multiple risk factors of PTB through these community- and family-oriented interventions designed to affect the entire population of women of childbearing age in a resource-limited country like Malawi. Sensitization of the risks posed by early sexual debut, early marriage and teenage pregnancy through family and community education and access to contraception have the potential to improve PTB rates.<sup>51</sup> Education to improve nutrition and care-seeking behaviour is a strategy that may be effective in modifying the risks of PTB.<sup>61</sup> Finally, better access to ANC with a focus on early attendance, nutritional assessment and management, rigorous screening and treatment for infections and care of maternal conditions is an effective strategy to reduce the burden of PTB. Changing the focus of prenatal care from a strictly medical model to a more comprehensive one that includes social, educational and economic support will further reduce the risk of PTB.

#### Strengths and limitations

This is the first review exploring the evidence of aetiology and preventive strategies for PTB in Malawi. The review is not systematic and could have missed articles, although the risk of impacts on conclusions is low.

This study found limited data pertinent to the research question, especially for interventions to reduce the incidence of PTB in a low-resource setting. The published studies are mostly based in hospitals or health centres, with heterogeneous populations, risk factors and parameters, which limits the scope of generalization and replicability. Most studies evaluated populations with different characteristics (e.g. malaria or HIV comorbidity) and have not adjusted for confounders (multiple gestation, maternal reproductive tract anomalies and foetal defects) or effect modifiers (infections and SES). While maternal health interventions are documented, there is no available evidence of preconception care or community-based interventions (e.g. supplementation and fortification, cash transfers and incentives, and behaviour change interventions)<sup>62</sup> to reduce PTBs in any country to serve as models for future research in Malawi.

#### **Directions for future research**

The main issue for policy planning in Malawi has been the limited data and literature to evaluate causality. There is a need for country-specific high-quality data on the incidence and aetiology of PTBs, including gestational age, multiple or singleton birth, as well as specific maternal parameters, comorbidities and socioeconomic information.

Second, the less understood multifactorial causality of PTB poses a unique challenge, particularly in a resourcechallenged setting like Malawi. It appears unlikely that a single intervention can reduce the rate of PTBs. Research could include the evaluation of interventions targeting a set of risk factors that is delivered at the community and home level or integrated with the health system and ANC programme at the facility level.

# Conclusions

Synthesizing the evidence from Malawi and related studies from other countries, it is clear that PTB is the final outcome of the complex interaction of medical, obstetric, behavioural and social factors. Interventions have addressed only single risk factors, such as infections, nutrition or anaemia, and have had negligible or only moderate effects on outcomes. Interventions to improve maternal nutrition, access to ANC and diagnosis, and treatment of specific infections have the potential to modify most of the identified risk factors and reduce the incidence of PTBs. In addition, the broad range of socio-economic and environmental factors associated with PTBs require measures to address education and adolescent health in socially vulnerable groups to reduce PTBs.

The most beneficial strategy may be a multipronged package of interventions for girls and women from the early and teenage years through to the reproductive years. The broader challenge lies in identifying the most cost-effective mix of strategies at the individual, household, community and facility levels to reduce the risk of PTBs. The strategy will also need to focus on strengthening healthcare delivery, particularly ANC, and building capacity among the scarce healthcare workforce in Malawi in light of limited resources.

# Supplementary data

Supplementary data are available at International Health online (http://inthealth.oxfordjournals.org).

**Authors' contributions:** RB and TC conceived the study. RB and TC carried out the literature search. RB drafted the manuscript. TC critically revised the manuscript for intellectual content. Both authors read and approved the final manuscript. RB and TC are guarantors of the paper.

Acknowledgements: None.

Funding: None.

Competing interests: None declared.

Ethical approval: Not required.

# References

- 1 Lawn JE, Gravett MG, Nunes TM, Rubens CE, Stanton C. Global report on preterm birth and stillbirth (1 of 7): definitions, description of the burden and opportunities to improve data. BMC Pregnancy Childbirth. 2010;10(Suppl 1):S1.
- 2 Liu L, Oza S, Hogan D et al. Global, regional, and national causes of under-5 mortality in 2000–15: an updated systematic analysis with implications for the Sustainable Development Goals. Lancet. 2016;388(10063):3027–3035.
- 3 Blencowe H, Cousens S, Chou D, et al. Born too soon: the global epidemiology of 15 million preterm births. Reprod Health. 2013;10(Suppl 1):S2.
- 4 Blencowe H, Cousens S, Oestergaard MZ, et al. National, regional, and worldwide estimates of preterm birth rates in the year 2010 with time trends since 1990 for selected countries: a systematic analysis and implications. Lancet. 2012;379(9832):2162–2172.
- 5 Rubens CE, Sadovsky Y, Muglia L, Gravett MG, Lackritz E, Gravett C. Prevention of preterm birth: harnessing science to address the global epidemic. Sci Transl Med. 2014;6(262):262sr5.
- 6 Chawanpaiboon S, Vogel JP, Moller A-B, et al. Global, regional, and national estimates of levels of preterm birth in 2014: a systematic review and modelling analysis. Lancet Glob Health. 2019;7(1):e37– e46.
- 7 Blencowe H, Lee AC, Cousens S, et al. Preterm birth-associated neurodevelopmental impairment estimates at regional and global levels for 2010. Pediatr Res. 2013;74(Suppl 1):17–34.
- 8 Newnham JP, Dickinson JE, Hart RJ, Pennell CE, Arrese CA, Keelan JA. Strategies to prevent preterm birth. Front Immunol. 2014;5:584.
- 9 World Health Organization. Every newborn: an action plan to end preventable deaths. Geneva: World Health Organization; 2014.
- 10 World Health Organization. March of Dimes; Partnership for Maternal, Newborn & Child Health; Save the Children. Born too soon: the global action report on preterm birth. Geneva: World Health Organization, 2012.
- 11 Norwitz ER, Caughey AB. Progesterone supplementation and the prevention of preterm birth. Rev Obstet Gynecol. 2011;4(2):60–72.
- 12 Chang H, Larson J, Blencowe H, et al. Born too soon preterm prevention analysis group preventing preterm births: analysis of

trends and potential reductions with interventions in 39 countries with very high human development index. Lancet. 2013;381(9862): 223–234.

- 13 Medley N, Vogel JP, Care A, Alfirevic Z. Interventions during pregnancy to prevent spontaneous preterm birth: an overview of Cochrane systematic reviews. Cochrane Database Syst Rev. 2017;1: CD012505.
- 14 Barros FC, Bhutta ZA, Batra M, Hansen TN, Victora CG, Rubens CE. Global report on preterm birth and stillbirth (3 of 7): evidence for effectiveness of interventions. BMC Pregnancy Childbirth. 2010;10 (Suppl 1):S3.
- 15 United Nations Development Programme. Human Development Reports 2018. Malawi. Lilongwe: United Nations Development Programme Malawi; 2018.
- 16 World Health Organization. Malawi. http://www.who.int/countries/ mwi/en.
- 17 United Nations Children's Fund. Malawi overview. https://www.unice f.org/malawi/overview\_4360.html.
- 18 World Health Organization. Global Health Observatory country views. Malawi. http://apps.who.int/gho/data/node.country.country-MWI.
- 19 Chipeta MG, Giorgi E, Mategula D, et al. Geostatistical analysis of Malawi's changing malaria transmission from 2010 to 2017. Wellcome Open Res. 2019;4:57.
- 20 National Statistical Office, ICF. Malawi Demographic and Health Survey 2015–16. Zomba, Malawi: National Statistical Office; 2017.
- 21 Guyatt GH, Oxman AD, Vist GE, et al. Rating quality of evidence and strength of recommendations: GRADE: an emerging consensus on rating quality of evidence and strength of recommendations. BMJ. 2008;336(7650):924–6.
- 22 Romero R, Dey SK, Fisher SJ. Preterm labor: one syndrome, many causes. Science. 2014;345(6198):760–765.
- 23 Butler AS, Behrman RE. Preterm birth: causes, consequences, and prevention. Washington, DC: National Academies Press, 2007.
- 24 Kulmala T, Vaahtera M, Ndekha M, et al. The importance of preterm births for peri- and neonatal mortality in rural Malawi. Paediatr Perinat Epidemiol. 2000;14(3):219–226.
- 25 Mehta S, Manji KP, Young AM, et al. Nutritional indicators of adverse pregnancy outcomes and mother-to-child transmission of HIV among HIV-infected women. Am J Clin Nutr. 2008;87(6): 1639–1649.
- 26 van den Broek NR, Jean-Baptiste R, Neilson JP. Factors associated with preterm, early preterm and late preterm birth in Malawi. PLoS One. 2014;9(3):e90128.
- 27 Abrams ET, Milner DA Jr, Kwiek J, et al. Risk factors and mechanisms of preterm delivery in Malawi. Am J Reprod Immunol. 2004;52(2): 174–183.
- 28 Bhutta ZA, Das JK, Bahl R, et al. Can available interventions end preventable deaths in mothers, newborn babies, and stillbirths, and at what cost? Lancet. 2014;384(9940):347–370.
- 29 Prost A, Colbourn T, Seward N, et al. Women's groups practising participatory learning and action to improve maternal and newborn health in low-resource settings: a systematic review and meta-analysis. Lancet. 2013;381(9879):1736–1746.
- 30 Steketee RW, Wirima JJ, Hightower AW, Slutsker L, Heymann DL, Breman JG. The effect of malaria and malaria prevention in pregnancy on offspring birthweight, prematurity, and intrauterine growth retardation in rural Malawi. Am J Trop Med Hyg. 1996;55(1 Suppl): 33–41.
- 31 Kalanda BF, Verhoeff FH, Chimsuku L, Harper G, Brabin B. Adverse birth outcomes in a malarious area. Epidemiol Infect. 2006;134(3): 659–666.
- 32 Taha TE, Dadabhai SS, Rahman MH, Sun J, Kumwenda J, Kumwenda NI. Trends in birth weight and gestational age for infants born to HIVinfected, antiretroviral treatment-naive women in Malawi. Pediatr Infect Dis J. 2012;31(5):481–486.

- 33 Sullivan AD, Nyirenda T, Cullinan T, et al. Malaria infection during pregnancy: intrauterine growth retardation and preterm delivery in Malawi. J Infect Dis. 1999;179(6):1580–1583.
- 34 Kilewo C, Natchu UCM, Young A, et al. Hypertension in pregnancy among HIV-infected women in sub-Saharan Africa: prevalence and infant outcomes. Afr J Reprod Health. 2009;13(4):25–36.
- 35 Taha TET, Dallabetta GA, Canner JK, et al. The effect of human immunodeficiency virus infection on birthweight, and infant and child mortality in urban Malawi. Int J Epidemiol. 1995;24(5): 1022–1029.
- 36 Turner AN, Tabbah S, Mwapasa V, et al. Severity of maternal HIV-1 disease is associated with adverse birth outcomes in Malawian women: a cohort study. J Acquir Immune Defic Syndr. 2013;64(4): 392–399.
- 37 Ashorn P, Poelman B, Dewey KG, , et al. Pathways leading to adverse birth outcomes in rural Malawi. Washington, DC: Food and Nutrition Technical Assistance III Project; 2017.
- 38 Gondwe A, Munthali A, Ashorn P, Ashorn U. Perceptions and experiences of community members on caring for preterm newborns in rural Mangochi, Malawi: a qualitative study. BMC Pregnancy Childbirth. 2014;14:399.
- 39 Marazzi MC, Palombi L, Nielsen-Saines K, et al. Extended antenatal use of triple antiretroviral therapy for prevention of mother-to-child transmission of HIV-1 correlates with favorable pregnancy outcomes. AIDS. 2011;25(13):1611–1618.
- 40 Chagomerana MB, Miller WC, Pence BW, et al. PMTCT option B+ does not increase preterm birth risk and may prevent extreme prematurity: a retrospective cohort study in Malawi. J Acquir Immune Defic Syndr. 2017;74(4):367–374.
- 41 Dow A, Kayira D, Hudgens MG, et al. The effect of cotrimoxazole prophylactic treatment on malaria, birth outcomes, and postpartum CD4 count in HIV-infected women. Infect Dis Obstet Gynecol. 2013;2013:340702.
- 42 van den Broek NR, White SA, Goodall M, et al. The APPLe study: a randomized, community-based, placebo-controlled trial of azithromycin for the prevention of preterm birth, with meta-analysis. PLoS Med. 2009;6(12):e1000191.
- 43 Luntamo M, Kulmala T, Mbewe B, Cheung YB, Maleta K, Ashorn P. Effect of repeated treatment of pregnant women with sulfadoxinepyrimethamine and azithromycin on preterm delivery in Malawi: a randomized controlled trial. Am J Trop Med Hyg. 2010;83(6): 1212–1220.
- 44 Bhutta Z, Dean S, Imam A, Lassi Z. A systematic review of preconception risks and interventions. Karachi: Aga Khan University, 2011.
- 45 Goldenberg RL, Culhane JF, Iams JD, Romero R. Epidemiology and causes of preterm birth. Lancet. 2008;371(9606):75–84.
- 46 Iams JD, Romero R, Culhane JF, Goldenberg RL. Primary, secondary, and tertiary interventions to reduce the morbidity and mortality of preterm birth. Lancet. 2008;371(9607):164–175.
- 47 Mombo-Ngoma G, Mackanga JR, González R, et al. Young adolescent girls are at high risk for adverse pregnancy outcomes in sub-Saharan Africa: an observational multicountry study. BMJ Open. 2016;6(6): e011783.
- 48 Watson-Jones D, Changalucha J, Gumodoka B, et al. Syphilis in pregnancy in Tanzania. I. Impact of maternal syphilis on outcome of pregnancy. J Infect Dis. 2002;186(7):940–947.
- 49 Lincetto O, Mothebesoane-Anoh S, Gomez P, Munjanja S. Antenatal care. In: Lawn J, Kerber K, editors. Opportunities for Africa's newborns: practical data, policy and programmatic support for newborn care in Africa. Geneva: World Health Organization, 2006; p. 55–62.
- 50 Haider BA, Bhutta ZA. Multiple-micronutrient supplementation for women during pregnancy. Cochrane Database Syst Rev. 2015;11: CD004905.

- 51 World Health Organization. WHO recommendations on antenatal care for a positive pregnancy experience. Geneva: World Health Organization; 2016.
- 52 Thinkhamrop J, Hofmeyr GJ, Adetoro O, Lumbiganon P, Ota E. Antibiotic prophylaxis during the second and third trimester to reduce adverse pregnancy outcomes and morbidity. Cochrane Database Syst Rev. 2015;6: CD002250.
- 53 Goldenberg RL, Mwatha A, Read JS, et al. The HPTN 024 study: the efficacy of antibiotics to prevent chorioamnionitis and preterm birth. Am J Obstet Gynecol. 2006;194(3):650–661.
- 54 Zhou X, Brotman RM, Gajer P, et al. Recent advances in understanding the microbiology of the female reproductive tract and the causes of premature birth. Infectious Dis Obstet Gynecol. 2010;2010:737425.
- 55 Mendz GL, Kaakoush NO, Quinlivan JA. Bacterial aetiological agents of intra-amniotic infections and preterm birth in pregnant women. Front Cell Infect Microbiol. 2013;3:58.
- 56 Ashorn P, Vanhala H, Pakarinen O, Ashorn U, De Costa A. Prevention of intrauterine growth restriction and preterm birth with presumptive antibiotic treatment of pregnant women: a literature review. In: Embleton ND, Katz J, Ziegler EE, editors. Low-birthweight

baby: born too soon or too small, vol. 81. Basel: Karger, 2015; p. 37-50.

- 57 Kramer MS, Kakuma R. Energy and protein intake in pregnancy. Cochrane Database Syst Rev. 2003;4: CD000032.
- 58 Honest H, Bachmann LM, Ngai C, Gupta JK, Kleijnen J, Khan KS. The accuracy of maternal anthropometry measurements as predictor for spontaneous preterm birth—a systematic review. Eur J Obstet Gynecol Reprod Biol. 2005;119(1):11–20.
- 59 Newnham JP, Kemp MW, White SW, Arrese CA, Hart RJ, Keelan JA. Applying precision public health to prevent preterm birth. Front Public Health. 2017;5:66.
- 60 Ministry of Health. National Community Health Strategy 2017–2022. Lilongwe: Ministry of Health, 2017.
- 61 Dean SV, Mason EM, Howson CP, Lassi ZS, Imam AM, Bhutta ZA. Born too soon: care before and between pregnancy to prevent preterm births: from evidence to action. Reprod Health. 2013;10 (Suppl 1):S3.
- 62 Barker M, Dombrowski SU, Colbourn T, et al. Intervention strategies to improve nutrition and health behaviours before conception. Lancet. 2018;391(10132):1853–1864.