

This is a repository copy of *Influence of activator type on reaction kinetics*, setting time, and compressive strength of alkali-activated mineral wools.

White Rose Research Online URL for this paper: http://eprints.whiterose.ac.uk/159891/

Version: Published Version

Article:

Yliniemi, J., Walkley, B., Provis, J.L. et al. (2 more authors) (2020) Influence of activator type on reaction kinetics, setting time, and compressive strength of alkali-activated mineral wools. Journal of Thermal Analysis and Calorimetry. ISSN 1388-6150

https://doi.org/10.1007/s10973-020-09651-6

Reuse

This article is distributed under the terms of the Creative Commons Attribution (CC BY) licence. This licence allows you to distribute, remix, tweak, and build upon the work, even commercially, as long as you credit the authors for the original work. More information and the full terms of the licence here: https://creativecommons.org/licenses/

Takedown

If you consider content in White Rose Research Online to be in breach of UK law, please notify us by emailing eprints@whiterose.ac.uk including the URL of the record and the reason for the withdrawal request.





Influence of activator type on reaction kinetics, setting time, and compressive strength of alkali-activated mineral wools

J. Yliniemi¹ · B. Walkley^{2,3} · J. L. Provis² · P. Kinnunen¹ · M. Illikainen¹

Received: 28 June 2019 / Accepted: 27 March 2020 © The Author(s) 2020

Abstract

Alkali activation is a promising utilisation route for mineral wool wastes, due to suitable chemical composition, high reactivity, and surface area. One key factor in the development of alkali-activated binders is the selection of the suitable alkali activator. Here, the effect of sodium hydroxide, sodium silicate, sodium aluminate, and sodium carbonate solution on the alkali-activation kinetics of two main types of mineral wools, stone wool and glass wool, is investigated. Setting time and compressive strength development results are presented, which are explained and discussed in the context of isothermal calorimeter data obtained at temperature of 40 °C. Sodium hydroxide and sodium silicate solutions provided fast reaction with both mineral wools, evidenced by high heat release, high early strength, and fast setting. The reaction with sodium aluminate solution took several days to initiate, but it produced high compressive strength after 28 days of curing with both mineral wools. Glass wool reacted and hardened rapidly with sodium carbonate solution, but stone wool reacted slowly with sodium carbonate and exhibited a low extent of reaction, likely due to lower extent of reaction of stone wool under less alkaline conditions. These results show that mineral wool alkali activation kinetics and binder gel formation are controlled by the activator type and highlight the importance of choosing the most appropriate activator for each desired application.

Keywords Alkali-activated binders · Geopolymer · Isothermal calorimetry · Stone wool · Glass wool · Sustainability

Introduction

Alkali-activated binders based on industrial side streams can represent a viable and sustainable alternative to Portland cement in many applications [1]. Alkali-activated binders can be generated from a wide range of aluminosilicate precursors with differing availability, reactivity, and cost worldwide, with blast furnace slag and coal fly ash being the most common ones used [2]. The implementation of a new type of binder from a new type of precursor encounters many

technical and commercial challenges, including the need for careful control of formulation and curing [1, 3].

There are some general requirements for all new sustainable construction binders. First, suitable raw materials (precursors and activators) should be locally available in order to minimise the costs and the environmental burden of material transportation. Moreover, the precursor must be sufficiently reactive under the preparation conditions and the chemical composition should promote the formation of strong and durable binder gels. Preferably, the precursor should have constant quality regarding its chemical composition and particle size distribution, thus eliminating extra processing steps in practical use.

Mineral wool wastes meet many of the above-mentioned requirements for alkali-activated binder precursors. Mineral wool waste is generated during construction and demolition (C&D) of buildings and also from mineral wool manufacturing. It is currently a largely unutilised mineral waste, with an annual production of 2.5 million tonne in the European Union alone [4]. The volume of mineral wool waste is expected to increase worldwide due to emerging energy efficiency in building design which will increase the amount

Published online: 08 April 2020



Fibre and Particle Engineering Research Unit, University of Oulu, P.O. Box 4300, 90014 Oulu, Finland

Department of Materials Science and Engineering, The University of Sheffield, Sir Robert Hadfield Building, Mappin St, Sheffield S1 3JD, UK

Department of Chemical and Biological Engineering, The University of Sheffield, Sir Robert Hadfield Building, Mappin St, Sheffield S1 3JD, UK

of mineral wool used, but also as old mineral wool thermal insulation in buildings needs to be renew over time, it becomes spoiled, thus losing its durability and performance [5]. Mineral wool waste has high specific surface area, and it is X-ray amorphous, both of these factors increasing its reactivity under alkaline conditions [6, 7]. Finally, as mineral wool is originally a product of an industrial process that depends on carefully designed chemical composition and fibre width, its quality is relatively constant with respect to location and time of production compared to many other industrial by-products such as coal fly ash.

The two main types of mineral wools, stone wool and glass wool, differ greatly in their chemical composition. The main components of typical stone wool are SiO₂ 40–45 mass%, Al₂O₃ 16–18 mass%, CaO 16–18 mass%, and MgO 9–12 mass%, representing quite a different composition from any other major alkali-activated binder precursors. The main components of glass wool are 60–65 mass% SiO₂, 16 mass% Na₂O, and 7 mass% CaO, which is similar to everyday soda-lime glass. The above-mentioned oxides under alkali activation can promote the formation of binder gels such as calcium-(sodium-)aluminate-silicate-hydrates (C–(N–)A–S–H), sodium-aluminate-silicate-hydrates (N–A–S–H), and layered double hydroxides (LDHs) that have been shown to give excellent mechanical strength and durability [2].

One key development step with each new precursor is a well-formulated mix design with particular consideration of the alkali activator. The alkali activator provides a high pH and largely controls precursor dissolution, hydration kinetics, and precipitation of reaction products, which again control the setting and development of compressive strength of the binder, which are critical parameters in their practical use. Here, the heat release profile during the setting and hardening becomes particularly useful as it is a sensitive measure of the kinetics of the reaction [8-11]. The most commonly used activators are sodium-based solutions, including silicates, hydroxides, sulphates, and carbonates. Additionally, a major part of the environmental footprint of an alkali-activated binder results from the production of the alkali activator [12], which further emphasises the importance of careful selection of the alkali activator.

For major alkali-activated binder precursors such as metakaolin, ground granulated blast furnace slag (GGBFS), and coal fly ash, the effect of activator has been studied widely over the past several decades [13]. To briefly summarise, silicate activators provide generally high strength and durable binders with slags, calcined clays, and fly ashes, whereas the use of hydroxide activators can generate valuable binders, but there are significant drawbacks in terms of strength development, durability, and/or workability. Carbonate and sulphate activators are much less studied,

and strength development is generally insufficient for most applications [14, 15].

Furthermore, it has been shown that even a seemingly small difference in MgO (8–13 mass%) or Al₂O₃ (7–17 mass%) content in GGBFS results in different reaction kinetics, degree of reaction, compressive strength, and porosity when activated with NaOH and sodium silicate activators [16, 17]. This emphasises the fact that assumptions about the reactivity between an activator and precursor based on previous work may not be valid, even if similar precursors have been used. Currently, there are only three papers regarding alkali activation of mineral wools [6, 7, 18], none of which have considered the effect of activator type on reaction kinetics and hardening.

Thus, there is a clear and important gap in the scientific literature regarding detailed assessment of the nature of the alkali activator on alkali activation reaction kinetics, setting time, and development of compressive strength of alkaliactivated mineral wools. Such investigation is presented in this paper, using sodium silicate, sodium hydroxide, sodium aluminate, and sodium carbonate solutions as activators for stone wool and glass wool.

Materials and methods

Mineral wool samples were collected from a mineral wool manufacturing line before the addition of organic resins or other additives, to eliminate any possible effect of those additives on the activation and hardening reactions. We chose to use generic terms 'mineral wool', 'stone wool', and 'glass wool' throughout the paper for simplicity, even though one could argue that these organic-free materials are in fact mineral fibres. The chemical compositions of the samples (Table 1) were determined using a 4 kV wavelength-dispersive X-ray fluorescence (XRF) spectrometer (PANalytical AxiosmAX). XRF analyses were performed from fused samples: 1.5 g of sample was melted at 1150 °C with 7.5 g of X-ray Flux Type 66:34 (66 mass% $\text{Li}_2\text{B}_4\text{O}_7$ and 34 mass% LiBO₂) to obtain melt-fused tablets. In addition to the major oxides given in Table 1, glass wool typically contains ~ 2–4 mass% of B₂O₃ [7], which is not quantifiable using XRF. Moisture content and loss-on-ignition were measured with thermogravimetric analysis (TGA) at static air using Prepash Precisa Gravimetrics AG: 'prepASH automatic drying and ashing system'. The temperature program in TGA was 30 min ramp from 22 to 105 °C with 4 h hold and then 2 h 30 min ramp to 525 °C with 3 h hold. The negligible result for loss-on-ignition at 525 °C confirmed that the samples were free of organic additives.

Before alkali activation, the mineral wools were ground with a Germatec ball mill in a 10-L milling chamber for



Table 1 Major oxides, milled fibre dimensions, and surface area of the stone wool (SW) and glass wool (GW) used in this study

	Stone wool (SW)	Glass wool (GW)
SiO ₂ mass/%	40.5	63.3
Al ₂ O ₃ mass/%	16.0	1.5
CaO mass/%	18.3	8.2
MgO mass/%	11.9	3.1
Fe ₂ O ₃ mass/%	6.7	0.5
Na ₂ O mass/%	1.4	16.5
K ₂ O mass/%	0.9	0.5
TiO ₂ mass/%	1.5	0.0
Moisture content mass/%	0.06	0.02
Loss-on-ignition 525 °C mass/%	0.01	0.06
Average fibre length/µm	28	32
Average fibre width/µm	8	10
Surface area/cm ² g ⁻¹	7241 ± 18	6528 ± 22

three hours. Steel balls (150 pcs.) 25-40 mm in diameter were used.

The average lengths and widths of the fibres were analysed using a large tube flow fractionation method as described previously [19]. The camera resolution of large tube flow fractionation method is 6.4 µm [19]; thus, the finest fraction of the milled mineral wool particles is not detected, which increases the measured average fibre length and width. Specific surface area measurement was based on the physical adsorption of gas molecules on a solid surface using a physisorption analyser (ASAP 2020, Micromeritics Instrument Corp.), and the results were reported in the form of a BET isotherm.

Preparation of alkali activators

NaOH solution (NaOH) was prepared by mixing 20 mass-% reagent grade NaOH pellets [VWR Chemicals] and 80 mass-% deionised water to give a 6.25 mol/L solution.

Sodium silicate solution $(Na_2O\cdot 2SiO_2)$ with a SiO_2/Na_2O molar modulus (Ms) of 2.0 was prepared by mixing 87.6 mass-% sodium silicate solution (Betol 50 T [Wöllner], 31.8 mass-% SiO_2 , 12.7 mass-% SiO_2 , and 55.5 mass-% SiO_2 with 9.6 mass-% deionised water and 2.8 mass-% reagent grade NaOH pellets [VWR Chemicals]. The final $SiO_2O\cdot 2SiO_2$ solution contained 24.5 mass-% SiO_2 , 12.3 mass-% SiO_2 , and 63.3 mass-% SiO_2 , 12.3

Sodium aluminate solution (2Na₂O·Al₂O₃) was prepared by mixing 5.1 mass-% of reagent grade NaOH pellets [VWR Chemicals] with 71.2 mass-% of deionised water and then adding 23.7 mass-% of anhydrous sodium aluminate powder (NaAlO₂) [Sigma-Aldrich].

Na₂CO₃ solution (Na₂CO₃) was prepared by mixing 25.9 mass-% anhydrous sodium carbonate powder [Sigma-Aldrich] with 74.1 mass-% of deionised water.

Preparation of alkali-activated samples

Milled mineral wool was added continuously into the alkali activator according to the amounts outlined in Table 2. Mixing was done with a high shear mixer [RW20, IKA Labortechnik] at 800 rpm with 5-min mixing time. For compressive strength measurements, sample pastes were cast into $2\times2\times8$ cm metal moulds. Moulds were vibrated to remove entrained air bubbles, sealed with plastic to prevent water evaporation, and put into a 40 °C curing chamber. Samples were demoulded after curing for one day and kept sealed at 40 °C until compressive strength measurement.

Table 2 Mix designs of the alkali-activated samples

Sample name	Stone wool mass/%	Glass wool mass/%	NaOH mass/%	Na ₂ O·2SiO ₂ mass/%	2Na ₂ O·Al ₂ O ₃ mass/%	Na ₂ CO ₃ mass/%	Water-to- binder*/mass ratio
SW_NaOH	67.4		32.6				0.35
$SW_Na_2O{\cdot}2SiO_2$	59.0			41.0			0.31
$SW_2Na_2O\cdot Al_2O_3$	63.9				36.1		0.35
SW_Na ₂ CO ₃	65.3					34.7	0.35
GW_NaOH		67.4	32.6				0.35
$GW_Na_2O{\cdot}2SiO_2$		59.0		41.0			0.31
$GW_2Na_2O\cdot Al_2O_3$		63.9			36.1		0.35
$GW_Na_2CO_3$		65.3				34.7	0.35

^{*}Water-to-binder ratio. Binder includes mineral wool and all the other components in alkali activator except water



Fresh and hardened state properties of pastes

For fresh pastes, isothermal calorimetry experiments were conducted using a TAM Air isothermal calorimeter at a base temperature of 40 ± 0.02 °C. The fresh paste was prepared as explained above, weighed into an ampoule, and immediately placed in the calorimeter to record heat flow. All results were normalised by the total mass of paste. An equal amount of water as present in the paste samples was used as a reference sample for each measurement.

Initial and final setting times were determined with a Vicat apparatus (Vicatronic Matest) by taking the sample out of the curing chamber (40 $^{\circ}$ C) at fixed intervals and then putting the sample back into the curing chamber after each measurement. The interval used depended on the predetermined final setting time.

The compressive strengths of each mix were determined on 2–4 replicates using a Zwick/Roell Z100 testing machines with loading rate 2.4 kN/s at room temperature (22 \pm 2 °C) and 35 \pm 5% relative humidity.

Results and discussion

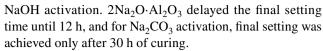
In this section, first setting time and compressive strength development results are presented, which are then explained and discussed in the context of isothermal calorimeter results.

a. Setting time

The activator type has a large effect on the setting times determined for both mineral wools (Table 3). The fastest setting was measured for stone wool activated by NaOH solution, for which the final setting was identified after 3 h of curing. For Na₂O·2SiO₂-activated stone wool, the final setting time was slightly longer (4 h 10 min) compared to

Table 3 Setting times of alkali-activated mineral wool samples at $40\,^{\circ}\mathrm{C}$

Sample name	Initial setting time/h	Final setting time/h
SW_NaOH	2.5	3.17
SW_Na ₂ O·2SiO ₂	3.17	4.17
$SW_2Na_2O\cdot Al_2O_3$	8.17	11.83
SW_Na ₂ CO ₃	28	30
GW_NaOH	8	10.5
$GW_Na_2O\cdot 2SiO_2$	4.17	5.67
GW_2Na ₂ O·Al ₂ O ₃	30–47	>47
GW_Na ₂ CO ₃	4.5	6.33



In contrast, for glass wool the fastest final setting times were achieved by using Na_2CO_3 and $Na_2O\cdot2SiO_2$ activators. With $2Na_2O\cdot Al_2O_3$ activation of glass wool, final setting was not achieved within two days. During the setting time measurements, it was observed that $GW_2Na_2O\cdot Al_2O_3$ sample had an uneven setting. The penetration depth of the Vicat needle into the paste did not decrease steadily, and there seemed to be areas in the sample with more progressed setting than in other areas. Thus, for the initial setting time, a period is reported.

b. Compressive strength development

The development of compressive strength of the alkali-activated stone wool samples follows the trend observed with setting times (Fig. 1). Activation of stone wool by NaOH resulted in high early strength (20 MPa after 1 day), which is in line with the fast setting (Table 3). Also, Na₂O·2SiO₂ produced high early strength (26 MPa), again consistent with the setting time, but the 28-day compressive strength (38 MPa) falls below that reached by NaOH activation. For the 2Na₂O·Al₂O₃-activated stone wool sample, the strength development was slow compared to NaOH and Na₂O·2SiO₂-activated samples, as was the setting time, but the 28-day strength reached 59 MPa. From the four activators studied here, the lowest performance was demonstrated by Na₂CO₃-activated stone wool samples, with a final 28-day strength of only 1 MPa.

All activators studied produced good compressive strengths (48–70 MPa after 28 days of curing) for alkaliactivated glass wool pastes (Fig. 2). However, with the exception of Na₂O·2SiO₂, the compressive strength after 1 day was low (< 3 MPa) with all activators. Particularly, a delayed compressive strength development was observed for the GW_2Na₂O·Al₂O₃ as the sample was still soft after curing for 3 days, consistent with the setting time result. However, this mix reached over 60 MPa after 28 days.

c. Kinetics of reaction

NaOH and Na₂O·2SiO₂ solutions provided a fast reaction with stone wool (Fig. 3), as measured by isothermal calorimetry, which is in line with the setting time and compressive strength results. With these activators, only one heat flow peak is observed, indicating a one-stage reaction. However, it is possible that the elevated temperature (40 °C), under which the measurements were conducted, accelerated the reaction and consequently merged the two peaks



Fig. 1 Unconfined compressive strength of alkali-activated stone wool paste samples between 1 and 28 days

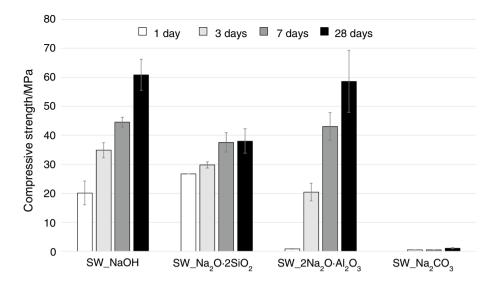
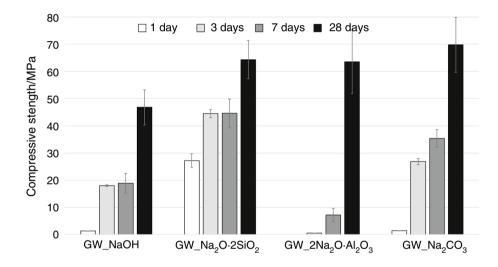


Fig. 2 Unconfined compressive strength of alkali-activated glass wool samples between 1 and 28 days



(pre-induction peak and acceleration/deceleration peak) that are often observed in alkali-activated binders, e.g. those based on GGBFS [16, 17, 20, 21].

The heat release curve of stone wool activated by $\rm Na_2CO_3$ exhibited a pre-induction period during the first 3 h of reaction, corresponding to wetting and dissolution of stone wool particles, and possibly also to the adsorption of some ions onto the surface of the stone wool particles. The pre-induction period was followed by a period of low heat release and reduced reaction. After 24 h, an acceleration/deceleration peak is observed, which reaches its highest rate of heat release after 30 h, corresponding to nucleation, growth, and precipitation of reaction products, as supported by the setting time results.

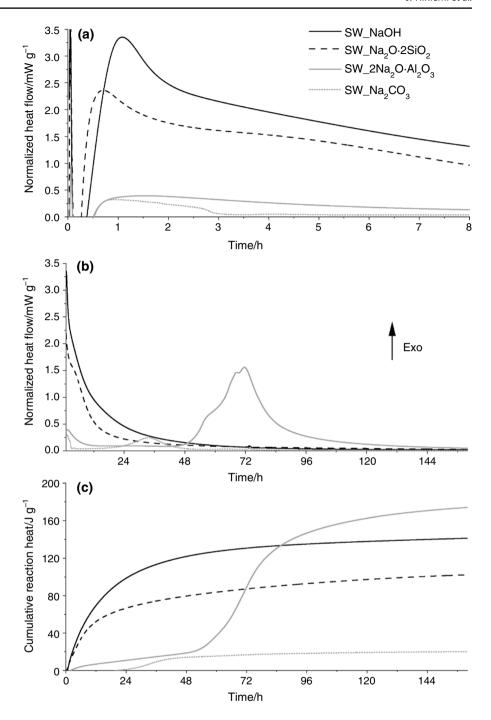
2Na₂O·Al₂O₃-activated stone wool exhibited a small preinduction peak, followed by a low heat release for 48 h. It is likely that some nucleation, growth, and precipitation of reaction products occur during the first 12 h as the final setting was observed after this period. Between 48 and 96 h, high heat release is observed, and the main reaction products must precipitate during this period as a high increase in compressive strength was determined (Fig. 1). The heat release curve has a shoulder on the left side of the peak and two small peaks on the top, which implies that the reaction has multiple stages.

The cumulative heat release data after 168 h (equal to 7 days) of the alkali-activated stone wool mixes (Fig. 3c) are consistent with the 7-day compressive strength results, i.e. high heat release corresponds to high compressive strength. The only exception is observed with $2Na_2O \cdot Al_2O_3$ which has higher heat release than NaOH, despite the samples having similar compressive strength.

The efficiency of an alkali activator is strongly influenced by the pH, as this controls the initial dissolution of the precursor and the consequent precipitation reactions [22, 23]. Here, the order of the pH of the activators



Fig. 3 Heat of reaction of alkali-activated stone wool with different activators at 40 °C, as measured by isothermal calorimetry. **a** Normalised heat flow of the first 8 h of reaction; **b** normalised heat flow of the first 150 h of reaction; **c** cumulative reaction heat



is $pH_{NaOH} > pH_{2Na2O \cdot Al2O3} > pH_{Na2O \cdot 2SiO2} > pH_{Na2CO3}$, and reactivity approximately follows this order.

However, the anionic component of the activator also plays a major role in dissolution of the precursor and the hardening process. Particularly, silicate and aluminate species affect the binder gel formation. Silicate ions can react with dissolved Ca²⁺ and form dense C-(N-)A-S-H reaction products as observed in GGBFS-based binders [24] in the early stages of the hardening process. It therefore also promotes Ca dissolution from the precursor by maintaining

a low Ca concentration in the solution through precipitation. In contrast, aluminate species in the solution may inhibit silica dissolution by adsorption to surface sites of silica [25, 26]. This prevents the approach of hydroxyl ions to the silica surface, rendering it inactive and significantly slowing down the dissolution process [27].

Based on previous studies with alkali-activated GGBFS, as a close point of comparison for stone wool, the rapid setting and high early strength observed with NaOH and $Na_2O\cdot 2SiO_2$ are due to the formation of C-(N-)A-S-H gel



[24]. The formation of C-(N-)A-S-H gel in alkali-activated stone wool under similar mix design and curing conditions as used in this study was identified by diffractometric and spectroscopic techniques [18]. In contrast, NaOH activation produced quintinite (Mg₄Al₂(OH)₁₂CO₃·3H₂O) in addition to C-(N-)A-S-H gel [18]. The precipitation of Mg-Al LDH phases is associated with the latter stage of the acceleration/deceleration peak in alkali-activated GGBFS [20], which could explain the higher heat release between 12 and 36 h compared to Na₂O·2SiO₂ activation.

Compared to alkali-activated GGBFS, the effect of the alkali activator on the compressive strengths of alkaliactivated stone wool follows a similar trend. High early strength is obtained with $\rm Na_2O\cdot2SiO_2$, followed by NaOH, whereas $\rm Na_2CO_3$ activators tend to give extremely slow strength development in low-Ca alkali-activated systems due to their lower alkalinity [28]. The reaction of GGBFS with $\rm Na_2CO_3$ can be accelerated by the addition of LDHs in the reaction mixture [21]; thus, this approach could be feasible also with stone wool. Also a combination of activators, for example NaOH and $\rm Na_2O\cdot2SiO_2$ or NaOH and $\rm Na_2CO_3$, warrants further investigation [22].

The setting times of the alkali-activated stone wool binders studied here are longer than determined for alkali-activated GGBFS when taking into account the curing temperature (40 °C), assuming that the elevated temperature affects only the reaction rate. This may be due to the lower Ca content in stone wool compared to typical GGBFS (18 mass-% vs. ~40 mass-%), as high Ca has been observed to cause faster setting. Slow setting under Na₂CO₃ activation has also been detected with GGBFS sources of varying compositions [29].

The heat release curves of alkali-activated glass wool pastes are presented in Fig. 4. A high early heat release peak is observed for samples activated with Na₂O·2SiO₂ and Na₂CO₃, implying rapid dissolution of glass wool, but also coagulation and precipitation of reaction products, as fast setting was determined for these samples (Table 3). NaOH-activated glass wool has a wide heat release peak ranging from 1 to 36 h, after which heat release continues with decreasing intensity for at least 10 days. The setting time of GW_NaOH was 10 h, which would roughly match the highest point of the heat release peak.

The reaction of the GW_2Na₂O·Al₂O₃ mix occurs in two stages, with the initiation of the first stage not occurring until 72 h of curing, consistent with the long setting time and low early strength. After 72 h, there is a constant rate of heat release lasting until 168 h of curing, again congruent with the low, but improved, compressive strength. The main heat release peak is observed between 168 and 216 h, with the heat release continuing for more than 10 days. The late main precipitation reaction, depicted as a late main heat release peak for GW_2Na₂O·Al₂O₃,

is in line with the high increase in compressive strength between 7 and 28 days (Fig. 2).

The cumulative heat release data (Fig. 4c) for the GW samples after 168 h (i.e. 7 days) are congruent with the 7-day compressive strength results for activation by $2Na_2O \cdot Al_2O_3$ and Na_2CO_3 , but not for NaOH and $Na_2O \cdot 2SiO_2$. This indicates that despite the greater extent of reaction (depicted by the higher cumulative heat release) by NaOH, the binder gel formed is weaker compared to the reaction products of $Na_2O \cdot 2SiO_2$ activation. This is likely due to the extra silicate provided by the $Na_2O \cdot 2SiO_2$ activator, which can form sodium silicate gel with higher connectivity at a low extent of reaction of glass wool. The lower extent of reaction of glass wool with $Na_2O \cdot 2SiO_2$ after 7-day curing compared to reaction with NaOH is supported by the supplementary data provided in a previous study [18].

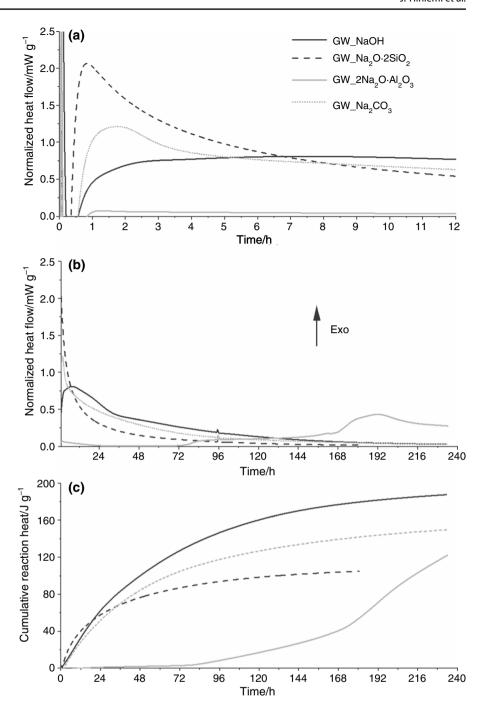
The chemistry of glass wool is very different from the chemistry of stone wool (Table 1), the main differences being in the Si, Ca, Al, Mg, and Na contents, which results in a different type of reaction pathway and binder gels. Previous studies showed that NaOH- and Na₂O·2SiO₂-activated glass wool binders consist of amorphous sodium silicate gel, with a partially Ca-substituted N-(A-)S-H gel as an additional phase [18], whereas $3Na_2O \cdot Al_2O_3$ -activated glass wool contains amorphous and crystalline N-A-S-H phases [7]. The short setting time, high early strength, and high early heat release of GW_NaOH, GW_Na₂O·2SiO₂, and GW_Na₂CO₃ samples are likely due to precipitation of amorphous sodium silicate gel and Ca-substituted N-(A-)S-H gels [18]. In the case of $GW_2Na_2O\cdot Al_2O_3$, the rate of reaction is slow. As explained earlier, aluminate species provided by the 2Na₂O·Al₂O₃ may inhibit silica dissolution by Al₂O₃ adsorption on the surface sites of silica [25, 26], which is in line with the long setting time, low early strength, and long induction period of the GW_2Na₂O·Al₂O₃ sample. As the reaction progresses, a metastable high-Al N-A-S-H gel is formed, which evolves with time into a higher-Si gel, responsible for the mechanical performance of the paste at longer curing times [30].

Among the activators studied here, Na₂CO₃ performed much better with glass wool than with stone wool. This could be due to the higher extent of dissolution and reactivity of glass wool in near-neutral pH conditions, as demonstrated by the high early heat release of GW_Na₂CO₃. A study by Campopiano et al. [31] showed that glass wool dissolves more rapidly at pH 7.4 compared to stone wool due to its lower Al content. Al₂O₃ is essentially insoluble in water solutions at near-neutral pH, and thus, stone wool with a high Al content will have lower solubility at less alkaline pH [32].

The environmental footprint is an important parameter when choosing the most appropriate activator for a specific binder mix. The lowest embodied CO_2 emissions are



Fig. 4 Heat of reaction of alkali-activated glass wool with different activators at 40 °C, as measured by isothermal calorimetry. **a** Normalised heat flow of the first 12 h of reaction; **b** normalised heat flow of the first 240 h of reaction; **c** cumulative reaction heat



likely for NaOH and Na₂CO₃, particularly if sodium carbonate is obtained from natural mineral sources [1]. Also very low emissions could be obtained if waste Bayer liquor from the Al industry can be used as the 2Na₂O·Al₂O₃ activator [33]. Na₂O·2SiO₂ usually yields the highest emissions [12], but could be acceptable if used in low dosages or derived from sustainable sources.

Conclusions

The nature of the activator plays a major part in the alkali activation process of mineral wools. Stone wool activated by sodium hydroxide or sodium silicate solution initiates a fast reaction, characterised by fast setting times, high



early compressive strength, and high heat release during the first hours of reaction. In contrast, the hardening reaction of stone wool with sodium aluminate solution occurs only after 3 days of curing, but the reaction proceeds for a longer period, consequently yielding good compressive strength. The reaction rate and intensity of stone wool activation by Na₂CO₃ is low, appearing as long setting time and low compressive strength.

All activators studied produce high compressive strength (48–70 MPa) after 28 days of curing for glass wool. Activation with sodium silicate, sodium hydroxide, and sodium carbonate solutions initiated fast reaction, whereas with sodium aluminate solution, the main hardening reaction occurs only after 7 days of curing. The results presented here show that many activator types are suitable for mineral wools, but the nature of the activator plays a key role in the reaction kinetics. This enables several possible options for industrial operators depending on specific needs.

Acknowledgements Open access funding provided by University of Oulu including Oulu University Hospital. The authors gratefully acknowledge the financial support received from the project "Geodesign—Design geopolymers from mineral side streams" funded by Business Finland and companies Boliden Harjavalta Oy, Destaclean Oy, Fortum Power and Heat Oy, Paroc Group Oy, Saint-Gobain Finland Oy, and Suomen Erityisjäte Oy (Grant No. 1251/31/2015). The authors would like to thank Jani Kivelä for performing part of the experimental work as part of his bachelor thesis. The authors would like to thank Jarno Karvonen, Jani Österlund, Kaisu Ainassaari, and Elisa Wirkkala at the University of Oulu for their help with precursor analyses. Oday Hussain and Dan Geddes at the University of Sheffield are acknowledged for their help with calorimetry measurements. The authors thank Permakem AS for generously supplying the sodium silicate solution used in this investigation.

Open Access This article is licensed under a Creative Commons Attribution 4.0 International License, which permits use, sharing, adaptation, distribution and reproduction in any medium or format, as long as you give appropriate credit to the original author(s) and the source, provide a link to the Creative Commons licence, and indicate if changes were made. The images or other third party material in this article are included in the article's Creative Commons licence, unless indicated otherwise in a credit line to the material. If material is not included in the article's Creative Commons licence and your intended use is not permitted by statutory regulation or exceeds the permitted use, you will need to obtain permission directly from the copyright holder. To view a copy of this licence, visit http://creativecommons.org/licenses/by/4.0/.

References

- Provis JL. Alkali-activated materials. Cem Concr Res. 2018:114:40-8.
- Provis JL, van Deventer JSJ. Alkali Activated materials: state-ofthe-art report, RILEM TC 224-AAM. Dordrecht: Springer; 2014.

- van Deventer JSJ, Provis JL, Duxson P. Technical and commercial progress in the adoption of geopolymer cement. Miner Eng. 2012;29:89–104.
- Väntsi O, Kärki T. Mineral wool waste in Europe: a review of mineral wool waste quantity, quality, and current recycling methods. J Mater Cycles Waste Manag. 2013;16:62–72.
- Nagy B, Simon TK, Nemes R. Effect of built-in mineral wool insulations durability on its thermal and mechanical performance. J Therm Anal Calorim. 2020;139:169–81.
- Kinnunen P, Yliniemi J, Talling B, Illikainen M. Rockwool waste in fly ash geopolymer composites. J Mater Cycles Waste Manag. 2017;19:1220–7.
- Yliniemi J, Kinnunen P, Karinkanta P, Illikainen M. Utilization of mineral wools as alkali-activated material precursor. Materials. 2016;9:312.
- 8. Nath SK, Mukherjee S, Maitra S, Kumar S. Kinetics study of geopolymerization of fly ash using isothermal conduction calorimetry. J Therm Anal Calorim. 2017;127:1953–61.
- Nocuń-Wczelik W. Heat evolution in alkali activated synthetic slag-metakaolin mixtures. J Therm Anal Calorim. 2006;86:739-43.
- Sun J, Chen Z. Effect of silicate modulus of water glass on the hydration of alkali-activated converter steel slag. J Therm Anal Calorim. 2019;138:47–56.
- Alonso S, Palomo A. Calorimetric study of alkaline activation of calcium hydroxide-metakaolin solid mixtures. Cem Concr Res. 2001;31:25–30.
- 12. Habert G, Ouellet-Plamondon C. Recent update on the environmental impact of geopolymers. RILEM Tech Lett. 2016;1:17–23.
- Provis JL. Chapter 1 Introduction and scope. Alkali Act Mater State—Art Rep RILEM TC 224-AAM. Dordrecht: Springer; 2014. p. 1–9.
- Wang S-D, Scrivener KL, Pratt PL. Factors affecting the strength of alkali-activated slag. Cem Concr Res. 1994;24:1033–43.
- Fernández-Jiménez A, Puertas F. Setting of alkali-activated slag cement. Influence of activator nature. Adv Cem Res. 2001;13:115-21.
- Ben Haha M, Lothenbach B, Le Saout G, Winnefeld F. Influence of slag chemistry on the hydration of alkali-activated blast-furnace slag—Part I: effect of MgO. Cem Concr Res. 2011;41:955–63.
- Ben Haha M, Lothenbach B, Le Saout G, Winnefeld F. Influence of slag chemistry on the hydration of alkali-activated blast-furnace slag—Part II: effect of Al₂O₃. Cem Concr Res. 2012;42:74–83.
- Yliniemi J, Walkley B, Provis JL, Kinnunen P, Illikainen M. Nanostructural evolution of alkali-activated mineral wools. Cem Concr Compos. 2020;106:103472.
- Yliniemi JH, Laitinen O, Kinnunen P, Illikainen M. Pulverization of fibrous mineral wool waste. J Mater Cycles Waste Manag. 2018;20:1248–56.
- Criado M, Walkley B, Ke X, Provis JL, Bernal SA. Slag and activator chemistry control the reaction kinetics of sodium metasilicate-activated slag cements. Sustainability. 2018;10:4709.
- Ke X, Bernal SA, Provis JL. Controlling the reaction kinetics of sodium carbonate-activated slag cements using calcined layered double hydroxides. Cem Concr Res. 2016;81:24

 –37.
- Fernández-Jiménez A, Puertas F. Effect of activator mix on the hydration and strength behaviour of alkali-activated slag cements. Adv Cem Res. 2003;15:129–36.
- Shi C, Day RL. Selectivity of alkaline activators for the activation of slags. Cem Concr Aggreg. 1996;18:8–14.
- Fernández-Jiménez A, Puertas F, Sobrados I, Sanz J. Structure of calcium silicate hydrates formed in alkaline-activated slag: influence of the type of alkaline activator. J Am Ceram Soc. 2003;86:1389–94.



- Abraitis PK, McGrail BP, Trivedi DP. The effects of silicic acid, aluminate ion activity and hydrosilicate gel development on the dissolution rate of a simulated British Magnox waste glass. Mater Res Soc Symp Proc. 1999;556:401.
- Iler RK. Effect of adsorbed alumina on the solubility of amorphous silica in water. J Colloid Interface Sci. 1973;43:399–408.
- Rees CA, Provis JL, Lukey GC, van Deventer JSJ. The mechanism of geopolymer gel formation investigated through seeded nucleation. Colloids Surf Physicochem Eng Asp. 2008;318:97–105.
- Fernández-Jiménez A, Palomo A. Composition and microstructure of alkali activated fly ash binder: effect of the activator. Cem Concr Res. 2005;35:1984–92.
- Bernal SA, Provis JL, Fernández-Jiménez A, Krivenko P, Kavalerova E, Palacios M, et al. Binder chemistry—high-calcium alkali-activated materials. Alkali Act Mater: State—Art Rep RILEM TC 224-AAM. Dordrecht: Springer; 2014. p. 59–91.
- Fernández-Jiménez A, Palomo A, Sobrados I, Sanz J. The role played by the reactive alumina content in the alkaline activation of fly ashes. Microporous Mesoporous Mater. 2006;91:111–9.

- 31. Campopiano A, Cannizzaro A, Angelosanto F, Astolfi ML, Ramires D, Olori A, et al. Dissolution of glass wool, rock wool and alkaline earth silicate wool: Morphological and chemical changes in fibers. Regul Toxicol Pharmacol. 2014;70:393–406.
- Guldberg M, Christensen VR, Perander M, Zoitos B, Koenig AR, Sebastian K. Measurement of in-vitro fibre dissolution rate at acidic pH. Ann Occup Hyg. 1998;42:233–43.
- Jamieson E, McLellan B, van Riessen A, Nikraz H. Comparison of embodied energies of Ordinary Portland Cement with Bayerderived geopolymer products. J Clean Prod. 2015;99:112–8.

Publisher's Note Springer Nature remains neutral with regard to jurisdictional claims in published maps and institutional affiliations.

