

#### Valparaiso University

#### ValpoScholar

Symposium on Undergraduate Research and Creative Expression (SOURCE)

Office of Sponsored and Undergraduate Research

Spring 5-1-2020

#### Vaping Prevalence on College Campuses

Emma Kamp Valparaiso University

Kayleigh Willett Valparaiso University

Madison Ling Valparaiso University

Keegan Maris Valparaiso University, keegan.maris@valpo.edu

Isabella Portugal Valparaiso University

See next page for additional authors

Follow this and additional works at: https://scholar.valpo.edu/cus

#### **Recommended Citation**

Kamp, Emma; Willett, Kayleigh; Ling, Madison; Maris, Keegan; Portugal, Isabella; Meyer, Alaina; Przybylski, Lexi; and Woolever, Kaylinn, "Vaping Prevalence on College Campuses" (2020). *Symposium on Undergraduate Research and Creative Expression (SOURCE)*. 887. https://scholar.valpo.edu/cus/887

This Poster Presentation is brought to you for free and open access by the Office of Sponsored and Undergraduate Research at ValpoScholar. It has been accepted for inclusion in Symposium on Undergraduate Research and Creative Expression (SOURCE) by an authorized administrator of ValpoScholar. For more information, please contact a ValpoScholar staff member at scholar@valpo.edu.

#### Authors

Emma Kamp, Kayleigh Willett, Madison Ling, Keegan Maris, Isabella Portugal, Alaina Meyer, Lexi Przybylski, and Kaylinn Woolever




#### **Significance of Problem**

- The college-aged demographic is especially at risk for adverse effects surrounding the usage of electronic vaping devices given the deficit in published research regarding the use of vaping products (Kenne, Fishbein, Tan, & Banks, 2017).
- Vaping rates in college students have more than doubled between 2017 – 2018 (vaping nicotine from 6% to 16%; and marijuana 5% to 11%); the greatest one-year increase for any substance since 1975 (Monitoring the Future, 2019).
- Many users do not understand the extent of potential harm they are exposed to through vaping usage, given that many perceive it as less risky because of the product's original role as a cessation product (Katz, Erkinnen, Lindgren, Hatuskami, 2019).

### Purpose

The main objectives of this study were to:

- Assess the attitudes and beliefs related to the use of electronic vaping devices held by college students at a private university
- Better understand the use of vaping devices on college campuses
- Compare findings with those reported in the literature



Approva Setting: Design: Sample:

Quantita

Analysis

# Methods

al:	University IRB
:	Private, faith-based, Midwestern university
	Cross-sectional, descriptive
:	Undergraduate students
	Fall 2019: N = 489, response rate 61%
tative:	Online investigator-developed survey via
	SurveyMonkey®
s:	Survey data were analyzed using SPSS 25
	for statistical testing

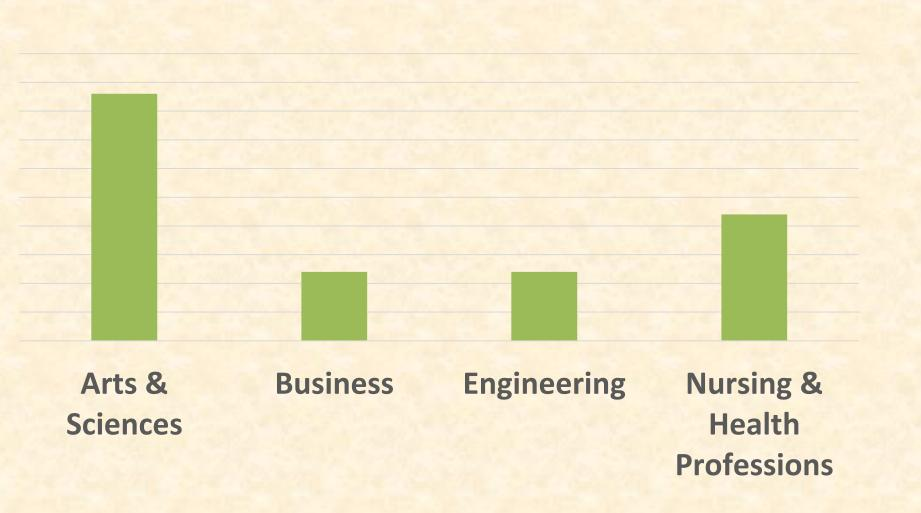
# Vaping Prevalence on College Campuses

BSN Students: Emma Kamp, Kayleigh Willett, Madison Ling, Keegan Maris, Isabella Portugal, Alaina Meyer, Lexi Przybylski, Kaylinn Woolever Theresa A. Kessler, PhD, RN, ACNS-BC Lynette Rayman, DNP, RN, CNE College of Nursing & Health Professions

# **Sample Characteristics (n = 489)**

Female:	66%
White:	82%
Greek-affiliated:	23%
Student athlete:	23%
Vaped: (Last 30 days)	18%

# **Percent of Vaping Use by College**



#### **Campus Policy:**

63% of students saw vaping on campus

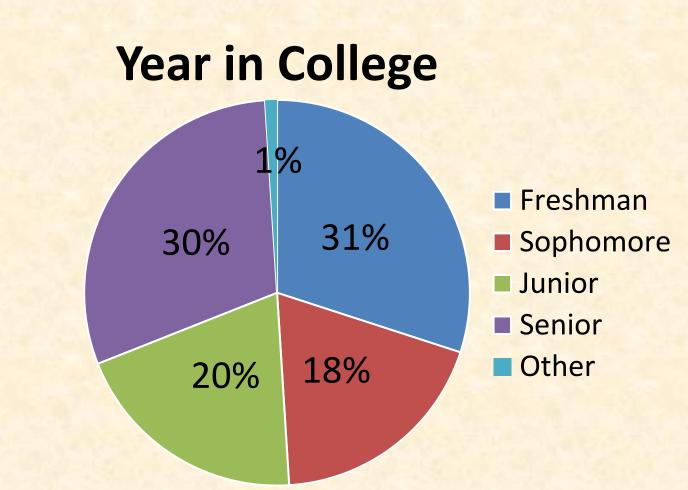
- 79% reported receiving information about the tobacco free policy (includes vaping)

De	scription	of V
Social Aspect		M
Alone & with others	48%	So
With others	45%	Fri
Alone	8%	At

#### **Characteristics of Those Who Reported Ever Using Vaping Devices**

- Year in school provided differences in vaping use Freshmen – 39%, Sophomore – 53%, Junior – 61%, Senior – 52%,  $X^2 = 8.523, p = .074$
- GPA demonstrated significant differences in vaping use GPA < 2.49 = 64%, 2.5 - 2.99 = 66%, 3.0 - 3.49 = 61%, 3.5 - 3.99 = 35%,  $4.0 = 30\%, X^2 = 23.586, p = <.000$
- 30% of those in Greek life, fraternity or sorority, used significantly more vaping devices than those not in Greek life (18%),  $X^2 = 6.344$ , p = .012

Stages of Change	
Already quit – 21%	Th
Quitting in 30 days – 14%	Do
Have plan to quit in 6 months – 12%	No
Think of quitting, no plan – 10%	



# aping Use

ost Common Places of Use ocial gatherings 72% 60% riend's residence 46% home

hink of cutting back – 12% o not want to stop – 19% lot a problem, not quitting – 12%

**Reasons for** "Relax and "Curiosity "Cigarette **Vaping Perce** "I will feel "I will bec "I will lose "I am disa **Usage in last** Used dail Used bety Used only

- - Friends

  - Peers
- Location of exposure: - Social settings
  - Someo
  - Outside
- use
- Students with a lower GPA reported more vaping use than those with a higher GPA
- Half of the participants in the survey have tried a vaping device
- Vaping use differed significantly by college
- Students used vaping devices due to curiosity and to feel more relaxed
- 41% were unaware of the university's vaping policy • 31% of current vapers do not want to quit or do not see vaping as harmful

- More research is needed about the long-term effects of vaping use
- Nurses are well-suited to provide health promotion and education about vaping use



### **Vaping Behaviors**

Use		
nd enjoy"	41%	
y"	20%	
e cessation"	16%	
eptions		
el more relaxed"	71%	
come less healthy"	69%	
se friends"	8%	
appointed if a friend vapes	s" 65%	
st 30 days		
ly	41%	
ween 6 – 29 days	25%	
y between 1 – 5 days	27%	

#### Vaping Exposure

63% of students reported they were exposed to someone who uses an electronic vaping device Most prevalent vaping exposures: 86% 64% - Students on campus 62% 84%

e campus buildings	52%
ne else's home	59%
bettings	0470

# Conclusions

Those in Greek life reported higher rates of vaping

# Recommendations

 Putting an emphasis on university smoking and vaping policies may help to spread awareness about vaping use