We are IntechOpen, the world's leading publisher of Open Access books Built by scientists, for scientists

4,800 Open access books available 122,000

135M



Our authors are among the

TOP 1%





WEB OF SCIENCE

Selection of our books indexed in the Book Citation Index in Web of Science™ Core Collection (BKCI)

Interested in publishing with us? Contact book.department@intechopen.com

Numbers displayed above are based on latest data collected. For more information visit www.intechopen.com



Entomophagy: Insects as Food

Tiencheu Bernard and Hilaire Macaire Womeni

Additional information is available at the end of the chapter

http://dx.doi.org/10.5772/67384

Abstract

Due to the increasing cost of animal proteins, food and feed insecurity, population growth, and increasing need for protein-rich food in the developed and less developed countries, alternative sources of protein-rich food are highly needed. Scientific research has shown that edible insects are a very rich source of proteins and other nutrients. Hence, insect consumption might help revolutionaries' food and feed insecurity and thus replace the conventional animal source. This work assesses the potential of insects as food for humans and feed for animals and gathers existing information and research on edible insects. The assessment is based on the most recent and complete data available from various sources and experts around the world, because lack of a complete data on edible insects reduces consumer confidence and limits integration of edible insect consumption with other food sources. Considering the nutritional, economic, and ecological advantages of edible insects over conventional livestock, much attention should therefore be given to their method of collection as this will help improve their availability. This could be achieved by improved conservation or by raising them as a minilivestock. Considering the economic, nutritional, and ecological advantages of this traditional food source, its promotion deserves more attention both from national governments and assistance programs.

Keywords: edible insects, entomophagy, minilivestock, food and feed security, conservation

1. Introduction

Entomophagy, the consumption of insects, is rooted in human evolutionary history [1]. Insects have played an important part in the history of human nutrition in Africa, Europe, Asia, and Latin America. Over 1900 species of insects are known worldwide to be part of human diets;

open science open minds

© 2017 The Author(s). Licensee InTech. This chapter is distributed under the terms of the Creative Commons Attribution License (http://creativecommons.org/licenses/by/3.0), which permits unrestricted use, distribution, and reproduction in any medium, provided the original work is properly cited. [cc] BY some important groups include grasshoppers, caterpillars, beetle grubs, wringed termites, bees, worms, ant brood, cicadas, and a variety of aquatic insects [2]. It is interesting to know that more than two billion people consume insects on a regular basis, and insect eating provides a significant proportion of the animal proteins consumed in some regions [3]. Because entomophagy is widely practiced, and because it compares favorably with nutrient and environmental aspects of conventional livestock rearing, it has the potential to contribute substantially to reducing undernutrition among an expanding global population [3].

2. Diversity of edible insect species in the world

Insects have been in existence for at least 400 million years, making them among the earliest land animals. They diverged as members of one of the largest subphyla in arthropods more than 390 million years ago experiencing a rapid evolution and radiation that is considered faster than any other group [4]. The class insects are the largest animal group on earth and constitute as much as 80% of the animal kingdom. Because of the nutritional importance of edible insects and their huge availability, this has attracted their consumption by more than two billion people on a daily basis [5].

Over 1900 species of edible insects in 300 ethnic groups in 113 countries worldwide have been recorded by various authors to be part of human diet (**Table 1**) [6]. According to Van Huis et al. [3], 246 species of edible insects have been reported in 27 countries in Africa. Another study

| Order | Species | Location | | |
|-------------|-------------------------------------|---|--|--|
| Lepidoptera | Anaphe panda (Boisduval) | DRC, Zambia, Cameroon, Congo, CA Republic, Zimbabwe, Nigeria, Tanzania | | |
| | Cirina forda (Westwood) | DRC, Zambia, South Africa, Botswana, Burkina Faso, Nigeria, Mozambique, Namibia, Ghana, Togo, Chad | | |
| | Dactyloceras lucina (Drury) | DRC, Zambia, South Africa, Botswana, Burkina Faso, Nigeria, Mozambique, Namibia, Ghana, Togo, Chad | | |
| | Gynanisa ata Strand | DRC, Zambia, South Africa, Botswana, Burkina Faso | | |
| | Anaphe venata Butler | Zambia, Nigeria, Ivory Coast, Sierra Leone, Guinea, Liberia, Guinea Bissau | | |
| Orthoptera | Acanthacris ruficornis (Fabricius) | DRC, Zambia, South Africa, Botswana, Burkina Faso, Nigeria, Mozambique, Namibia, Ghana, Togo, Chad | | |
| | Ruspolia differens (Serville) | DRC, Zambia, South Africa, Cameroon, Congo, CA Republic, Zimbabwe, Burkina Faso, Malawi, Mali | | |
| | Zonocerus variegatus Linnaeus) | DRC, Zambia, South Africa, Cameroon, Zimbabwe, Kenya, Uganda, Tanzania, Malawi | | |
| Coleoptera | Oryctes boas (Fabricius) | DRC, Cameroon, Congo, CA Republic, Nigeria, Ivory Coast, Sao Tomé, Guinea, Ghana, Liberia | | |
| | Rhynchophorus phoenicis (Fabricius) | Thailand, Australia, Nigeria, Ivory Coast, Sierra Leone, Guinea, Liberia, Guinea Bissau DRC, Congo, Botswana | | |

| Order | Species | Location |
|-------------|-----------------------------------|---|
| Hymenoptera | Apis mellifera (Linnaeus) | Mexico, Cameroon, Congo, CA Republic, Nigeria, Angola, Ivory Coast, Niger, Sao Tomé, Guinea |
| | Carebara vidua (Smith) | DRC, Zambia, South Africa, Zimbabwe, Botswana, Malawi, Sudan, Kenya, South Sudan |
| | Carebara lignata Westwood | Zambia, South Africa, Zimbabwe, Botswana, Sudan, Mozambique, Namibia, South Sudan |
| Isoptera | Macrotermes subhyalinus (Rambur) | Zambia, Angola, Kenya, Togo, Burundi, Ivory Coast, Canada, the USA |
| | Macrotermes falciger (Gerstäcker) | Zambia, Zimbabwe, Burkina Faso, Burundi, Benin, Australia, the Netherlands |
| | Macrotermes natalensis (Haviland) | DRC, Cameroon, Congo, CA Republic, Nigeria, Burundi, South Africa, Zimbabwe, Nigeria, Malawi |

Table 1. Diversity and location of the most consumed edible insects in the world.

carried out 2 years later by Ramos-Elorduy noted that Africa is one of the most important hot spots of edible insect biodiversity in the world with 524 species recorded from 34 African countries [7]. These species are mostly of the orders Orthoptera, Lepidoptera, Coleoptera, Hymenoptera, and Isoptera. Below is a checklist of the most consumed edible insect species in the world and their orders and locations (**Figure 1**).

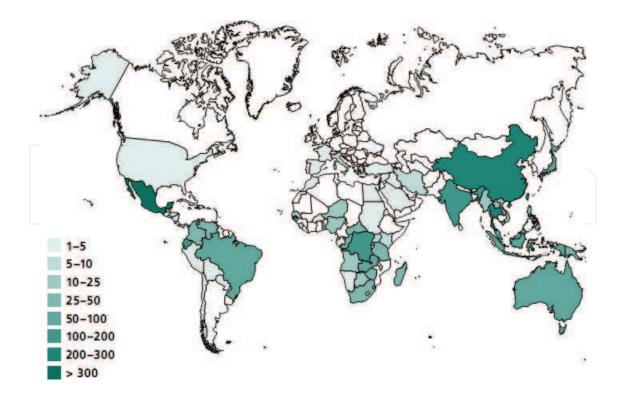


Figure 1. Recorded number of edible insect species, by country. Source: Centre for Geo Information, Wageningen University, based on data compiled by Jongema, 2012 [21]. Banjo et al, [8]; Igwe et al, [9]; Opera et al, [10]; Kelemu et al, [11].

3. Why eat insects?

Hunger and malnutrition is a serious problem in the ever-expanding human population. With the high rate at which the world population is growing, the world food supply should grow at the same rate, if not faster. Therefore, the search for new food sources including the identification and development of localized ethnic ones continues [3].

In most part of the world, particularly in Africa and Latin America, food resources are becoming increasingly scarce and the importing of foods is becoming more expensive. It is thus imperative to identify and develop indigenous food resources. To effectively respond not just to rapid population growth but also to other pressing challenges, researchers have turned their attention to insects not only because of their abundance, enormous biomass, and highquality protein but also because of the time-honored practice among many culturally diverse peoples of Africa and Latin America of consuming live, roasted, and fried insects, providing them with a nutritious protein of good quality and high digestibility [12, 13]. The choice of insects as food is further strengthened by the fact that they also constituted rich sources of fat, vitamins, and minerals, especially iron and zinc [14].

4. Edible insects as food for humans and feed for animals

Insects are the most abundant and most diverse multicellular organisms on planet earth and are thought to account for about 80% of all species [15]. Numerous crops rely on them for pollination, and their importance extends into their other agricultural and human health benefit [16].

Over 1900 species of insects are known to be part of human diets, more than 2 billion people consume insects on a regular basis, and insect eating provides a significant proportion of the animal protein consumed in some regions [3, 17]. In fact, in many developing countries and among various cultures scattered throughout the world, insects remain a vital and preferred food and an essential source of protein, fat, minerals, and vitamins [18]. This is because some edible insects have been shown to have nutritional value that can be compared with meat and fish, while others have higher proportion of proteins, fat, and energy value [19]. This has become especially important as the need for alternative protein sources increases due to rapid urbanization in developing countries and the shifts in the composition of global food demand. Among the most important orders of insects consumed in the world are the Coleoptera, Hymenoptera, Isoptera, Lepidoptera, Odonata, and Orthoptera, and they are highly priced (**Figure 2**) [20]. Notable examples of these are the locusts, termites, worms, grasshoppers, caterpillars, palm weevils, and beetle grubs, among others.

Although insects were mainly recognized as pests affecting humans, plants, and animal health, insects play an essential role in minimizing food insecurity in addition to provide ecosystem services (such as pollination, waste degradation, and biological control). Insects also represent an important food source for a wide variety of animal species. Van Huis et al. outlined the important role of insects in assuring food and feed security. Below is a list of pictures showing the various edible insects consumed around the world (**Figure 3**) [3].

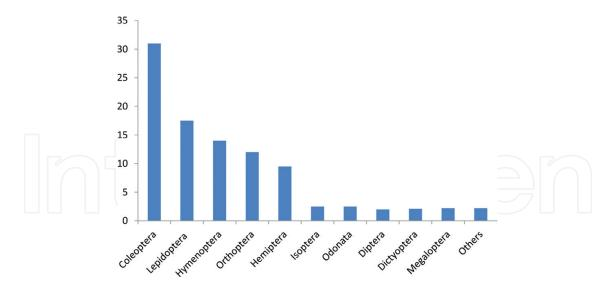


Figure 2. Number of insect species, by order, consumed worldwide. Source: Jongema [21].



Figure 3. Examples of edible insects.

5. Medicinal value of edible insects

Scientific validation of traditional wisdom in bioprospecting has assured greater significance. Edible insects have long been a significant dietary factor and remedy for illnesses in many regions of the world [22]. Traditional healers have used insects as medicine to treat various diseases in human beings and animals successfully. Some of these diseases include common fever, scabies, epilepsy, violent headaches, bronchitis, hemorrhage, and dog bite. Insects are also used to treat wound, to prevent gangrene, and to increase milk flow in lactating women, among others [23]. This treatment is finding modern usage in many hospitals. Also, chemicals produced by edible insects against self-defense have also been exploited by many researchers for the production of antibacterial and anticancer drugs. For instance, pierisin, a protein purified from pupa of cabbage butterfly, exhibits cytotoxic effects against human gastric cancer. Cecropin has also been reported to be cytotoxic against mammalian lymphoma and leukemia cells [22]. Despite the fact that edible insects have a high nutritional, economic, and medicinal value, they are often neglected. It is high time that scientists recognize this fact and begin to build on it given the benefits of these creatures to the environment and to human health.

6. Market value of edible insects

Many rural communities like those in Africa, Asia, and South America know that eating insects provides a valuable source of protein, minerals, and vitamins as well as a tasty snack and therefore must be in high demand. Crickets, grasshoppers, and locusts, for example, are a seasonal delicacy, while the giant water beetles are used in salads [22].

Considering the popularity of edible insects, it is not surprising that scores of species have been and are prominent items of commerce in the town and village markets of Africa and tropical and semitropical regions of the world [24]. In several areas in Africa, particularly in Zimbabwe, Nigeria, South Africa, Ivory Coast, and Zambia, many families make fairly good living from selling insects [25, 26]. These insects are mostly gathered from bushes and farmland by women and children (**Figure 4**), processed, and eaten or sold in school premises and



Figure 4. A picture showing women and children selling edible insects in local markets.

local and urban markets. Some of these insects are also processed and exported to shops and restaurants in cities in and out of the country [20, 27]. The commercialization of edible insects therefore provides significant income to many households in Africa. However, poorly understood and poorly organized market chains severely limit agribusiness in Africa. The market constraints encountered by farmers when attempting to diversify the production of edible insect business should therefore be documented.

7. Nutritional value of edible insects

The part played by insects in human nutrition cannot be underestimated [28]. Substantial evidence suggests that insects are a highly nutritious and healthy food source with high content of nutrients such as fats, proteins, amino acids, carbohydrates, vitamins, fibers, and minerals required by humans and animals [3]. However, the nutritional compositions of edible insects between and within species are highly variable depending upon the metamorphic stage, habitat, and diet of the insect as well as the preparation and processing methods applied before consumption [29]. Although the nutritional composition of some edible insects has previously been investigated in a number of countries, for example, India, the USA, Mexico, and Thailand, very few authors have reported a compiled nutritional composition of edible insects in the world. The lack of nutritional data on most edible insects may result in a reduction in consumer confidence and limits integration of insect consumption with other food sources. Hence, this work seeks to compile nutritional data of edible insects consumed in the world.

7.1. Dietary energy content of edible insects

With the growing world population, there are now more than 3.7 billion people suffering from malnutrition, mainly due to lack of protein and energy from food [30]. Also, new agricultural land is scarce to produce food for humans, and as such a greater proportion of people are eating resource-intensive animal protein than ever before. Livestock production is very expensive because it requires a large input of energy compared to the energy output [31]. These livestock also compete for nutrients and energy with humans.

Utilization of insects as a protein source could benefit insect conservation through habitat protection [32]. Insects are essential agents because they are able to exploit all organic sources in nature and are able to recycle organic waste and provide nutrients to farm animals and humans [33, 34]. Furthermore, edible insects have high quantities of polyunsaturated fat which provides majority of the energy for sustaining life. The energy contents of edible insects vary according to the species and region found and have also been found to be significantly higher than those of livestock and vegetables [19, 35]. Hence, edible insects may efficiently provide the necessary energy for the vital functions and survival of organisms.

Ramos Elorduy et al. [36] analyzed 78 insects from Oaxaca State, Mexico, and determined that caloric content was 293–762 kcal per 100 g of dry matter as shown in **Table 2**.

| Location | Common name | Scientific name | Energy content kcal/100 g fresh weight |
|-----------------------|---|--------------------------|---|
| Australia | Australia plague locust, raw | Chortoicetes terminifera | 499 |
| Australia | Green (weaver) ant, raw | Oecophylla smaragdina | 1272 |
| Canada, Quebec | Red-legged grasshopper, whole, raw | Melanoplus femurrubrum | 160 |
| The USA, Illinois | Yellow mealworm, larva, raw | Tenebrio molitor | 206 |
| The USA, Illinois | Yellow mealworm, adult, raw | Tenebrio molitor | 138 |
| Ivory Coast | Termite, adult, dewinged, dried, flour | Macrotermes subhyalinus | 535 |
| Mexico Veracruz State | Leaf-cutter ant, adult, raw | Atta mexicana | 404 |
| Mexico Hidalgo State | Honey ant, adult, raw | Myrmecocystus melliger | 116 |
| Thailand | Field cricket, raw | Gryllus bimaculatus | 120 |
| Thailand | Giant water bug, raw | Lethocerus indicus | 165 |
| Thailand | Rice grasshopper, raw | Oxya japonica | 149 |
| Thailand | Grasshopper, raw | Cyrtacanthacris tatarica | 89 |
| Thailand | Domestic silkworm, pupa, raw | Bombyx mori | 94 |
| The Netherlands | Migratory locust, adult, raw | Locusta migratoria | 179 |

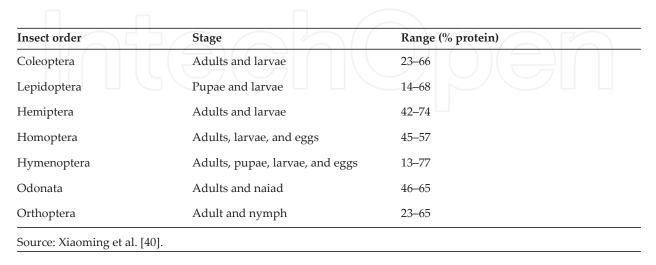
Table 2. Examples of energy content of different processed insect species, by regions.

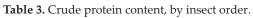
7.2. Protein and amino acid composition of edible insects

Proteins are organic compounds consisting amino acids which are the building blocks and could be either essential or nonessential. Protein is the basis of all organism activity and constitutes many important materials such as enzyme, hormones, and hemoglobin. Proteins are the most abundant biological macromolecules, occurring in all cells and all parts of cells. Proteins also occur in great variety; thousands of different kinds, ranging in size from relatively small peptides to huge polymers with molecular weights in the millions, may be found in a single cell. Moreover, proteins exhibit enormous diversity of biological function and are the most important final products of the information pathways. Proteins are the molecular instruments through which genetic information is expressed. Therefore, ensuring a steady source of protein is very important in providing energy for humans and animals.

Insects are potentially an important energy efficient source of protein in humans (**Table 3**), either through a direct consumption or as food supplements for stock [17]. Many local communities in

the world, particularly in the Amazon region, attain about 8–70% of their dietary protein from insects [39]. The highest amount of crude protein is found in insects in the order Lepidoptera followed by Coleoptera, while the order Hymenoptera has the least. The high protein content is an indication that edible insects can be of value to man and animal ration and can eventually replace higher animal protein usually absent in the diet of rural dwellers in developing countries [8].





Xiaoming et al. [40] evaluated the protein content of 100 species from a number of insect orders. He showed that protein content was high and in the range of 13–77% of dry matter and that there was a large variation between and within the insect orders.

Edible insects have also been shown to have higher protein content, on a mass basis, than other animal and plant foods such as beef, chicken, fish, soybeans, and maize [41]. FAO compared protein content of insects, reptiles, cattle, and fish (**Table 4**) [42]. Results showed that the protein content of the selected insect species had higher protein contents than the fish and mammals. This strongly suggests that insects are an important source of protein and as such their consumption should be encouraged.

Many studies have also shown that edible insects are important source of amino acids (tryptophan and lysine). The inclusion of these insect species in diets could be of immense benefit in complementing lysine-poor staple cereals [43–45], and a host of others were able to demonstrate that an insect species *Tenebrio molitor* had a significant amount of essential and nonessential amino acids compared to beef (**Table 5**).

7.3. Fat and carbohydrate composition of edible insects

Fats and carbohydrates are important nutritive elements in the human body. They are the main energy source in the body, can reduce consumption of proteins, and help for detoxification [38].

Edible insects are also a good source of carbohydrates. In fact, the carbohydrate content of edible insects ranged from 6.71% in sting bug to 15.98% in cicada [47]. Carbohydrates in insects

are formed mainly by chitin. Chitin is a macromolecular compound that has a high nutritional and health value. This chitin reduces serum cholesterol [48]. Also, recent report showed that considerable amounts of polysaccharide in edible insects might improve immune functioning of human body [49].

| Animal group | Species and common name | Edible product | Protein content (g/100 g fresh weight) |
|--------------|---|------------------|---|
| Insect (raw) | Locusts and grasshoppers: Locusta migratoria, Anacridium melanorhodon, Ruspolia differens | Larva | 14-18 |
| | Locusts and grasshoppers: Locusta migratoria, Anacridium melanorhodon, Ruspolia differens | Adult | 13–28 |
| | Sphenarium purpurascens (chapulines, Mexico) | Adult | 35–48 |
| | Silkworm (Bombyx mori) | Caterpillar | 10–17 |
| | Palm worm beetles: Rhynchophorus palmarum, R. phoenicis, Callipogon barbatus | Larva | 7–36 |
| | Yellow mealworm (<i>Tenebrio</i> molitor) | Larva | 14–25 |
| | Crickets | Adult | 8–25 |
| | Termites | Adult | 13–28 |
| Cattles | Turtles: <i>Chelodina rugosa</i> , | Flesh | 25–27 |
| | Chelonia depressa | Intestine | 18 |
| | | Liver | 11 |
| | | Heart | 17–23 |
| | | Liver | 12–27 |
| Fish (raw) | Finfish | Tilapia | 16–19 |
| | | Mackerel | 16–28 |
| | | Catfish | 17–28 |
| | Crustaceans | Lobster | 17–19 |
| | | Prawn (Malaysia) | 16–19 |
| | | Shrimp | 13–27 |
| | Mollusks | Cuttlefish | 15–18 |

Table 4. Comparison of average protein content among insects, fish, reptiles, and cattle.

Fat is the most energy-dense macronutrient in food. It consists of triglycerides and three fatty acid molecules which are the backbone. Fatty acid can either be saturated, unsaturated, or essential. Dietary intervention and epidemiological studies showed that fatty acid intake

| Amino acid | T. molitor g/kg dry matter | Beef g/kg dry matter |
|-----------------------|----------------------------|----------------------|
| Essential | | |
| Isoleucine | 24.7 | 16 |
| Leucine | 52.2 | 42 |
| Lysine | 26.8 | 45 |
| Methionine | 6.3 | 16 |
| Phenylalanine | 17.3 | 24 |
| Threonine | 20.2 | 25 |
| Tryptophan | 3.9 | - |
| Valine | 28.9 | 20 |
| Semi-essential | | |
| Arginine | 25.5 | 33 |
| Histidine | 15.5 | 20 |
| Methionine + cysteine | 10.5 | 22 |
| Tyrosine | 36.0 | 22 |
| Nonessential | | |
| Alanine | 40.4 | 30 |
| Aspartic acid | 40.0 | 52 |
| Cysteine | 4.2 | 5.9 |
| Glycine | 27.3 | 24 |
| Glutamic acid | 55.4 | 90 |
| Proline | 34.1 | 28 |
| Serine | 25.2 | 27 |
| Taurine | 210 | - |

Table 5. Average amino acid content in *Tenebrio molitor* and beef in g/kg dry matter.

played a key role in human health. Reduction in dietary saturated fatty acids can decrease factor VII coagulant activity, which was implicated as a risk factor of cardiovascular disease [50]. Scientific literature has shown that consumption of PUFAs has several health benefits to humans such as reduction of glucose tolerance, thus reducing risk of diabetes and blood pressure [51], and prevention of insulin resistance [52], decreasing thrombotic tendency by inhibition of thromboxane A_2 formation [53] and lowering blood pressure [51, 54]. Womeni et al. [55] investigated the content and composition of fat extracted from several insects (**Table 6**). They showed that their oils are rich in polyunsaturated fatty acids and frequently contain the essential linoleic and α -linolenic acids. The nutritional importance of these two essential fatty acids is well recognized, mainly for the healthy development of children and infants [56].

Many recent studies have shown that edible insects are a rich source of fatty acids, particularly polyunsaturated fat [19, 57]. These fatty acids differ and depend on many factors such as species reproduction stages [58, 59] and season or life stage [59].

| Edible insect species | Fat content (% of dry matter) | Composition of main fatty acids (% of oil content) | Type of fatty acid |
|----------------------------|-------------------------------|--|--------------------|
| African palm weevil | 54% | Palmitoleic acid 38% | MUFA |
| (Rhynchophorus phoenicis) | | Linoleic acid 45% | PUFA |
| Edible grasshopper | 67% | Palmitoleic acid 28% | MUFA |
| (Ruspolia differens) | | Linoleic acid 46% | PUFA |
| | | a-Linolenic acid | PUFA |
| Termites (Macrotermes sp.) | 49% | Palmitic acid | SFA |
| | | Oleic acid | MUFA |
| | | Stearic acid 9% | SFA |
| Saturniid caterpillar | 24% | Palmitic acid 8% | SFA |
| (Imbrasia sp.) | | Oleic acid 9% | MUFA |
| | | Linoleic acid 7% | PUFA |
| | | a-Linolenic acid 38% | PUFA |
| Variegates grasshopper | 9% | Palmitoleic acid 24% | MUFA |
| (Zonocerus variegates) | | Oleic acid 11% | MUFA |
| | | Linoleic acid 21% | PUFA |
| | | a-Linolenic acid 15% | PUFA |
| | | g-Linolenic acid 23% | PUFA |

Source: Womeni et al. [55]. PUFA= Polyunsaturated Fatty Acids; MUFA= Monounsaturated Fatty Acids; SFA= Saturated Fatty Acids.

Table 6. Fat content and randomly selected fatty acids of several edible insect species consumed in Cameroon.

7.4. Mineral composition of edible insects

Minerals are known to play important metabolic and physiologic roles in the living system. Iron, zinc, copper, and manganese strengthen the immune system as antioxidant and cofactors of enzyme [60]. Similarly, magnesium, zinc, and selenium prevent cardiomyopathy, muscle degeneration, growth retardation, impaired spermatogenesis, immunologic dysfunction, and bleeding disorder [61]. Iron deficiency is a major problem in women's diets in the developing world, particularly among pregnant women, and especially in Africa [62]. Magnesium is needed for more than 300 biochemical reactions in the body. It helps to maintain normal muscle and nerve function, keeps the heart rhythm steady, and regulates blood sugar levels [63].

Analysis of normal elements showed that edible insects are rich in nutritious elements such as potassium and sodium (cricket nymph), calcium (adult cricket), copper (mealworm), iron (axayacatl), zinc (cricket), manganese (cricket), and phosphorus [3]. Therefore, edible insects

| can supply the necessary nutritive elements for human body functions and could be consumed |
|---|
| along with other food and animals rich in other essential minerals to further complement the |
| diet of these insects. The mineral contents of some edible insects in Nigeria are shown in Table 7. |

| Insect species | Ca | Р | Fe | Mg | Ash |
|---------------------------|-------|--------|-------|--------|-------|
| Megachile nigeriensis | 1.00* | 14.90* | 9.56* | 60.96* | 7.60* |
| Macrotermes bellicosus | 21 | 136 | 27 | 0.15 | 2.90 |
| M. natalensis | 18 | 114 | 29 | 0.26 | 1.90 |
| Brachytrupes spp. | 9.21 | 126.9 | 0.68 | 0.13 | 1.82 |
| Circus aeruginosus | 4.40 | 100.2 | 0.35 | 0.09 | 2.10 |
| Z. variegatus | 42.40 | 131.2 | 1.96 | 8.21 | 1.20 |
| Argiope trifasciata | 61.28 | 136.4 | 18.2 | 6.14 | 4.21 |
| Anaphe infracta | 8.56 | 111.3 | 1.78 | 1.01 | 1.60 |
| Annona reticulata | 10.52 | 102.4 | 2.24 | 2.56 | 2.50 |
| Lepidoptera litoralia | 12.00 | 9.00 | 19.50 | 0.50 | 4.30 |
| A. venata | 8.57 | 100.5 | 2.01 | 1.56 | 3.20 |
| C. forda | 8.24 | 111.0 | 1.79 | 1.87 | 1.50 |
| A. mellifera | 15.4 | 125.5 | 25.2 | 5.23 | 2.20 |
| O. boas | 45.68 | 130.2 | 2.31 | 6.62 | 1.50 |
| Oryctes monoceros | NA | NA | 85.00 | 175.00 | 10.50 |
| Gymnelia lucens | NA | NA | NA | NA | 6.40 |
| R. phoenicis | 54.1 | 685.0 | 30.80 | 131.8 | 2.70 |
| Aphodius rufipes | 42.16 | 131.2 | 30.82 | 11.72 | 2.74 |

*mg/kg body weight; NA, not available.

Sources: Banjo et al. [8], Ifie and Emeruwa [64], Finke [45]; Paiko et al. [65]; Solomon and Pisca [66], Johnson [67].

Table 7. Mineral and ash (mg/100 g) contents in some edible insect species.

7.5. Vitamin composition of edible insects

Vitamins are a group of organic compounds that are necessary for metabolism in human bodies. Vitamins cannot be synthesized in the human body; they must be supplied constantly by food [38]. Vitamin C, also called ascorbic acid, serves as a reducing agent (an antioxidant), while vitamin B comprises of components of coenzymes. Vitamins K and A are required for normal blood clotting and proper vision, respectively. Many studies have shown that edible insects contain appreciable amounts of vitamins [9, 44]. The high vitamin content of edible insects presents them as a highly potentially good source of food supplement for malnour-ished people and animals. The vitamin contents of some insect orders are shown in **Table 8**. Each of the orders contains appreciably high amounts of vitamins A, B2, and C.

| Order | Ν | Vitamin A | | Vitamin B2 | Vitamin B2 | | Vitamin C | |
|-------------|---|-------------|------|------------|------------|------------|-----------|--|
| | | Range | Mean | Range | Mean | Range | Mean | |
| Isoptera | 3 | 0.026-0.05 | 0.14 | 1.54-1.98 | 1.69 | 3.01-17.76 | 8.06 | |
| Coleoptera | 3 | 0.086-0.125 | 0.11 | 0.08-2.62 | 1.64 | 4.25-7.59 | 5.75 | |
| Orthoptera | 3 | 0.0-0.068 | 0.03 | 0.03-0.08 | 0.06 | 0.0-8.64 | 3.21 | |
| Lepidoptera | 5 | 0.028-0.034 | 0.09 | 0.09–2.21 | 1.50 | 1.95–4.52 | 2.83 | |
| Hymenoptera | 1 | | | | 3.24 | | 10.25 | |

 Table 8. Vitamin (mg/100 g) contents in some edible insects in Nigeria.

8. Edible insects as an engine for improving/replacing livestock rearing

Land, water, and energy resources are declining, so these resources need to be conserved and managed to produce more food [68]. Also, animal husbandry competes for these vital resources, as the land is occupied by the production of feed and cannot be used to produce more food for humans [32]. It is very expensive to carry out livestock farming. This is because they consume large amounts of energy than they produce [68]. For example, livestock consume 77 million tons of protein in feedstuff that is potential for human nutrition to produce 58 million tons of protein [69]. Insect culture, on the other hand, requires little areas [70]. Also, many of the edible insect species do not compete with human beings for food resources. Equally, insect farming requires little water, which is significant because water shortages already exist throughout the world and are likely to increase. Hence, insects are nick named "minilivestock" [71].

9. Environmental (ecological) opportunities of insect rearing

Insects deliver a host of ecological services fundamental to the survival of humankind. Utilization of insects as a protein source could benefit insect conservation through habitat protection [32]. Insects are essential agents feeding on organic matter in nature, and they efficiently exploit all organic sources. Insects also recycle organic waste and provide nutrients for farm animals [33, 34]. Many insect species are absolutely necessary to improve soil fertility. This is because insects play an important role in breaking down waste products until it is fit to be consumed by fungi and bacteria, thus releasing minerals and nutrients which become readily available in the soil for plant uptake, hence improving soil fertility. Animal carcasses, for example, are consumed by fly maggots and beetle larvae. Dung beetles — of which there are about 400 known species — also play a significant role in decomposing manure. Hence, insects could be used as efficient bio-transformers to convert abundant, low-cost organic wastes into animal biomass rich in proteins and suitable for use in animal nutrition [72].

10. Beneficial roles of insects for humans

Besides serving as sources of food, edible insects provide humans with a variety of other valuable products. A huge variety of insect species are known to have remarkable commercial and pharmaceutical values. For example, bees and silkworm have been shown to produce massive tons of honey and silk, respectively. These products can be sold in the local as well as in the international markets [72], while silkworms produce more than 90,000 tons of silk [73]. Also carmine, a red dye produced by scale insects of the order Hemiptera, is used to color foods, textiles, and pharmaceuticals. Resilin, a rubberlike protein that enables insects to jump, has been used in medicine to repair arteries because of its elastic properties [74]. In addition to this, other products produced by edible insects such as honey, propolis, royal jelly, and venom have been used in treating traumatic and infected wounds and burns [75]. Furthermore, insect products have also been used in engineering methods in the production of biomaterials [76].

11. Conclusion

Sustainably meeting global food demands is one of humanity's greatest challenges and has attracted considerable attention in the past few years [77]. There is general consensus on agriculture's positive contribution to food security through its role in increasing availability of affordable food and the incomes of the poor. Within the context of sustainable diet, the use of insects as food and feed has a significant role to play in assuring food security and improving livelihood of the African people. Edible insects are rich in protein and amino acids, especially essential amino acids which are necessary for the human body. They can also supply unsaturated fatty acids, minerals, vitamins, and carbohydrates, which have an excellent nutritive value. They are also of valuable importance medically, commercially, and ecologically. These edible insects should therefore be taken into consideration for a world in which human nutrition has been a huge problem.

12. The way forward

Recent studies have identified four important challenges that must be addressed in order to tap the huge potentials that edible insects offer for enhancing food and feed security.

To begin with, more work on the nutritional values of edible insects is needed in order to establish insects as food. Also, insect farming should be compared with livestock farming in order to determine which one of them is more environmentally damaging or environmentally friendly. Furthermore, there should be a further clarification on the socioeconomic importance of edible insects in enhancing food security. Lastly, clear comprehensive legal framework at (inter)national levels is needed to pave the way for more investment, leading to the full development of production and international trade in insect products as food and feed sources.

Author details

Tiencheu Bernard^{1,2*} and Hilaire Macaire Womeni²

- *Address all correspondence to: tiencheu.bernard@ubuea.cm
- 1 Department of Biochemistry, Faculty of Science, University of Buea, Buea, Cameroon
- 2 Department of Biochemistry, Faculty of Science, University of Dschang, Dschang, Cameroon

References

- [1] Fontaneto D, Tommaseo-Ponzetta M, Galli C, Risé P, Glew RH, Paoletti MG. Differences in fatty acid composition between aquatic and terrestrial insects used as food in human nutrition. Ecol. Food Nutr. 2011; 50:351–367. doi: 10.1080/03670244.2011.586316.
- [2] Bodenheimer FS. Insects as Human Food: A Chapter of the Ecology of Man. 1951. The Hague: Dr. W. Junk Publishers. doi: http://dx.doi.org/10.1007/978-94-017-6159-8.
- [3] Van Huis A et al. Edible Insects: Future Prospects for Food and Feed Security. 2013. Roma: FAO: 1–201.
- [4] Gaunt MW, Miles MA. An insect molecular clock dates the origin of the insects and accords with palaeontological and biogeographic landmarks. Mol. Biol. Evol. 2002; 19:748–761.
- [5] Premalatha M, Abbasi T, Abbasi T, Abbasi SA. Energy efficient food production to reduce global warming and ecodegradation: the use of edible insects. Renew. Sustain. Energ. Rev. 2011; 15:4357–4360.
- [6] MacEvilly C, Bugs in the system. Nutr. Bull. 2000; 25:267–268.
- [7] Ramos-Elorduy J. Insects a hopeful food. In: Paoletti M, editor. Ecological Implications of Minilivestock for Sustainable Development. USA: Science Publishers Inc:2005. pp. 263–291.
- [8] Banjo AD, Lawal OA, Songonuga EA. The nutritional value of fourteen species of edible insects in Southwestern Nigeria. Afr. J. Biotechnol. 2006; 5(3):298–301.
- [9] Igwe CU, Ujowundu CO, Nwaogu LA, Okwu GN. Chemical analysis of an edible African termite, *Macrotermes nigeriensis*; a potential antidote to food security problem. Biochem. Anal. Biochem. 2011; 1:105. doi: 10.4172/2161-1009.1000105.
- [10] Opara MN, Sanyigha FT, Ogbuewu IP, Okoli IC. Studies on the production trend and quality characteristics of palm grubs in the tropical rainforest zone of Nigeria. J. Agric. Technol. 2012; 8(3):851–860.
- [11] Kelemu S, Niassy B, Torto B, Fiaboe K, Affognon H, Tonnang H, Maniania NK, Ekesi S. African edible insects for food and feed: inventory, diversity, commonalities and

contribution to food security. J. Insects Food Feed. 2015; 1(2):103–119. doi: http://dx.doi. org/10.3920/JIFF2014.0016.

- [12] Conconi JRE. Insects as a source of proteins in the future (prospective). Reg. Sec. Educ. Pub. 1974: 1639/74.
- [13] Wang, D, Bai YT, Li JH, Zhang CX. Nutritional value of the field cricket (Gryllus testaceus Walker). J. Entomol. Sin. 2004; 11:275–283. doi: 10.1111/j.1744-7917.2004.tb00424.x
- [14] Oliveira JFS, de Carvalho JP, de Sousa RFXB, Simao MM. The nutritional value of four species of insects consumed in Angola. Ecol. Food Nutr. 1976; 5:91–97.
- [15] Scaraffia PY, Miesfeld RL. Insect Biochemistry/Hormones. BCH2 00093. 2012. Tuczon, AZ, USA: University of Arizona.
- [16] Dzerefos CM, Witkowski ETF, Toms R. Comparative ethnoentomology of edible stinkbugs in southern Africa and sustainable management considerations. J. Ethnobiol. Ethnomed. 2013; 9:20. doi: 10.1186/1746-4269-9-20.
- [17] De Foliart GR. The human used of insects as food and feed. Bull. Entomol. Soc. Am. 1989; 35:22–35.
- [18] Durst PB, Shono K. Edible forest insects: exploring new horizons and traditional practices. In: Durst PB, Johnson DV, Leslie RL, Shono K. Forest Insects as Food: Humans Bite Back, Proceedings of a Workshop on Asia-Pacific Resources and Their Potential for Development. 2010: pp. 1–4. Bangkok: FAO Regional Office for Asia and the Pacific.
- [19] De Foliart GR. Insects as human food. Crop Prot. 1992; 11:395–399.
- [20] Fasoranti JO, Ajiboye DO. Some edible insects of K Wara State, Nigeria. Am. Entomol. 1993; 39(2):116.
- [21] Jongema Y. List of Edible Insect Species of the World. 2012. Wageningen: Laboratory of Entomology, Wageningen University. (available at www.ent.wur.nl /UK/Edible +insects/Worldwide+species+list/).
- [22] Srivastava JK, Gupta S. Health promoting benefits of chamomile in the elderly population. In: Watson Ronald R, editor. Complementary and Alternative Therapies in the Aging Population. 2009. Elsevier Inc, Academic Press.
- [23] Tango M, Insect as human food, Published in 1981, reviewed in Food Insects Newslett, (1994); 7(3):3–4.
- [24] DeFoliart GR. The Human Use of Insects as Food Resource: A Bibliographic Account in Progress. 2002. Wisconsin, USA: Department of Entomology, University of Wisconsin-Madison. (also available at: www.foodinsects.com/book7_31/The%20 Human %20 Use%20of%20Insects%20as%20a%20Food%20Resource.htm).
- [25] Balinga MP, Mapunzu PM, Moussa JB. And N'gasse G, Contribution of forest insects to food security - The example of Central African caterpillars. Food and Agriculture Organization of the United Nations, Rome, Italy, 2004. 117 pp. Available at: http://www. fao.org/docrep/019/j3463e/j3463e.pdf

- [26] Agbidye FS, Ofuya TI, Akindele SO. Marketability and nutritional qualities of some edible forest insects in Benue State. Nigeria. Pak. J. Nutr. 2009; 8:917–922. doi: 10.3923/ pjn.2009.917.922.
- [27] Chavunduka DM. Insects as source of food the African. Rhod. Sci. News. 1975; 9:217–220.
- [28] Sirithon S, Pornpisanu T. Insects as a delicacy and a nutritious food in Thailand. Chapter 16 from Using Food Science and Technology to Improve Nutrition and Promote National Development. In: Robertson, GL, Lupien, JR (Eds). © International Union of Food Science & Technology. 2008.
- [29] Rumpold BA, Schlüter OK. Mol nutritional composition and safety aspects of edible insects. Nutr. Food Res. 2013; 57(5):802–823. doi: 10.1002/mnfr.201200735.
- [30] Olaf M, Michael K. Malnutrition and health in developing countries. CMAJ. 2005; 173(3):279–286.
- [31] Mlcek J, Rop O, Borkovcova M, Bednarova M. A comprehensive look at the possibilities of edible insects as food in Europe – a review. Pol. J. Food Nutr. Sci. 2014; Vol. 64(3. pp. 147–157.
- [32] Steinfeld H, Gerber P, Wassenaar T, Castel V, Rosales M, deHaan C. Livestock's Long Shadow, Environmental Issues and Options. 2006. 1st ed. Rome, Italy, cap: FAO. Livestock as a major player in global environmental issues, 24 p.
- [33] Myers HM, Tomberlin JK, Lambert BD, Kattes D. Development of black soldier fl y (*Diptera: Stratiomyidae*) larvae fed dairy manure. Evniron. Entomol. 2008; 37:11–15.
- [34] Diener S, Zurbrügg C, Tockner K. Conversion of organic material by black soldier fl y larvae: establishing optimal feeding rates. Waste Manag. Res. 2009; 27:603–610.
- [35] Krause M, Mahan LM. Food, Nutrition and Diet Therapy. 2003. 11th ed. St. Louis, CA, USA: W. B. Saunders Co..
- [36] Ramos-Elorduy J, Pino JM, Prado EE, Perez MA, Otero JL, deGuevara OL. Nutritional value of edible insects from the state of Oaxaca, Mexico. J. Food Compos. Anal. 1997; 10(2):142–57.
- [37] FAO, 2012. FAOSTAT. Food and Agriculture Organization of the United Nations FAO. 2009. The State of Food and Agriculture: Livestock in the Balance. Rome: Food and Agriculture Organization of the United Nations (FAO).
- [38] Alamu OT, Amao AO, Nwokedi CI, Oke OA, Lawa IO. Diversity and nutritional status of edible insects in Nigeria: a review. Int. J. Biodivers. Conserv. 2013; 5(4):215–222.
- [39] Paoletti MG, Dufour DL. Edible invertebrates among Amazonian Indians: a critical review of disappearing knowledge. 2005. In: Paoletti MG, ed. Ecological Implications of Minilivestock. Enfield, NH, USA: Science Pub. 648 p.
- [40] Xiaoming C, Ying F, Hong Z, Zhiyong C. Review of the nutritive value of edible insects. In Durst PB, Johnson DV, Leslie RL, Shono K, eds. Forest Insects as Food: Humans Bite

Back, Proceedings of a Workshop on Asia-Pacific Resources and Their Potential for Development. 2010. Bangkok: FAO Regional Office for Asia and the Pacific.

- [41] Teffo LS, Toms RB, Eloff JN. Preliminary data on the nutritional composition of the edible stink-bug, Encosternum delegorguei Spinola, consumed in Limpopo province, South Africa. South Afr. J. Sci. 2007; 103:434–436.
- [42] FAO. 2004. Contribution of forest insects to food security. The example of the Central African caterpillars (available at: www.fao.org/docrep/007/j3463e/j346 3f00.htm)
- [43] Elemo BO, Elemo GN, Makinde MA, Erukainure OL. Chemical evaluation of African palm weevil, *Rhynchophorus phoenicis*, larvae as a food source. J. Insect Sci. 2011; 11:146. available online: insectscience.org/11.146.
- [44] Ekpo KE, Onigbinde AO. Nutritional Potentials of the larva of *Rhynchophorus phoenicis* (F). Pak. J. Nutr. 2005; 4(5):287–290.
- [45] Finke MD, Complete nutrient composition of commercially raised invertebrates used as food for insectivores. Zoo Biol. 2002; 21:269–285.
- [46] Oonincx DGAB, Dierenfeld ES, An investigation into the chemical composition of alternative invertebrate prey. Zoo Biol. 2012; 31:40–54.
- [47] Raksakantong P, Meeso N, Kubola J, Siriamornpun S. Fatty acids and proximate composition of eight Thai edible terricolous insects. Food Res. Int. 2010; 43:350–355.
- [48] Burton OT, Zaccone P. The potential role of chitin in allergic reactions. Trends Immunol. 2007; 28:419–422.
- [49] Sun L, Feng Y, He Z, Ma T, Zhang X. Studies on alkaline solution extraction of polysaccharide from silkworm pupa and its immunomodulating activities. Forest Res. 2007; 20:782–786.
- [50] Lefevre M, Krisetherton PM, Zhao G, Tracy RP. Dietary fatty acids, hemostasis, and cardiovascular disease risk. J. Am. Diet Assoc. 2004; 104:410–419.
- [51] Sirtori CR, Galli C. N-3 fatty acid and diabetes. Biomed. Phamacother. 2002; 56:397–406.
- [52] Mori Y, Murakawa Y, Katoh S, et al. Influence of highly purified eicosapentaenoic acid ethyl ester on insulin resistance in the Otsuka Long-Evans Tokushima Fatty rat, a model of spontaneous non-insulin-dependent diabetes mellitus. Metabolism. 1997; 46:1458–1464.
- [53] Nieuwenhuys CM, Hornstra G. The effects of purified eicosapentaenoic and docosahexaenoic acids on arterial thrombosis tendency and platelet function in rats. Biochim. Biophys. Acta. 1998; 1390:313–322.
- [54] Asaf AQ, Saeed AS, Farooq AK. Effects of stabilized Rice bran, its soluble and fiber fractions on blood glucose levels and serum lipid parameters in humans with diabetes mellitus types I and II. J. Nutr. Biochem. 2002; 13:175–187.
- [55] Womeni HM, Linder M, Tiencheu B, Mbiapo, FT, Villeneuve P, Fanni J, Parmentier, M. Oils of insects and larvae consumed in Africa: potential sources of polyunsaturated fatty acids. OCL – Oléagineux, Corps Gras, Lipides. 2009; 16(4):230–235.

- [56] Michaelsen KF, Lauritzen L, Mortensen EL. Effects of breast-feeding on cognitive function, in Breast-feeding: early influences on later health. 2009. In: Goldberg G, Prentice A, Prentice A, Filteau S, Simondon K, eds. (Netherlands: Springer):199–215. 10.1007/978-1-4020-8749-3_15.
- [57] Feng Y, Chen XM, Wang SY, Ye SD, Chen Y. The nutritive elements analysis of bamboo insect and review on its development and utilization value. Forest Res. 2000; 13:188–191.
- [58] Stanley-Samuelson DW, Jurenka RA, Cripps C, Blomquist JG, De Renobales M, Loher W, Blomquist JG. Fatty acids in insects: composition, metabolism, and biological significance. J. Insect Biochem. Physiol. 1988; 9:1–33.
- [59] Pennino M, Dierenfeld ES, Behler JL. Retinol, alpha-tocopherol and proximate nutrient composition of invertebrates used as feed. Int. Zoo Yearb. 1991; 30:143–149.
- [60] Talwar GP, Srivastava LM, Mudgil KD. Textbook of Biochemistry and Human Biology. 1989. India: Prentice Hall of India Private Limited.
- [61] Chaturvedi VC, Shrivastava R, Upreti RK. Viral infections and trace elements: a complex interaction. Curr. Sci. 2004; 87:1536–1554.
- [62] Orr B. (Improvement of women's health linked to reducing widespread anemia. Int. Health News. 1986; 7:3.
- [63] Saris NE, Mervaala E, Karppanen H, Khawaja JA, Lewenstam A. Magnesium: an update on physiological, clinical, and analytical aspects. Clin. Chim. Acta. 2000; 294:1–26.
- [64] Ifie I, Emeruwa CH. Nutritional and anti-nutritional characteristics of the larva of *Oryctes monoceros*. Agric. Biol. J. N. Am. 2011; 2(1):42–46
- [65] Paiko YB, Dauda BEN, Salau RB, Jacob JO. Preliminary data on the nutritional potentials of the larvae of edible dung beetle consumed in Paikoro Local Government Area of Niger State. Nigeria. Cont. J. Food Sci. Technol. 2012; 6(2): 38–42.
- [66] Solomon M, Prisca N. Nutritive value of Lepidoptara litoralia (edible caterpillar) found in Jos Nigeria: implication for food security and poverty alleviation. Afr. J. Food Agric. Nutri. Develop. 2012; 12(6):6737–6747.
- [67] Johnson DV. The contribution of edible forest insects to human nutrition and to forest management. Proceedings of a Workshop on Asia-Pacific Resources and their Potential for Development, 19–21 February 2008, Chiang Mai, Thailand. Bangkok. 2010. United Nations: Food Agriculture Organisation:5–22.
- [68] Pimentel D, Livestock production and energy use. ENC Energ. 2004; 3:671–676.
- [69] Ramos-Elorduy J. Energy supplied by edible insects from Mexico and their nutritional and ecological importance. Ecol. Food Nutr. 2008; 47:280–297.
- [70] Pimentel D, Energy and land constraints in food production. Science. 1980; 190:754–761.

- [71] Paoletti MG, Dreon AL. Minilivestock, environment, sustainability, and local knowledge disappearance. In: Paoletti MG, ed. Ecological Implications of Minilivestock. 2005. Enfield, NH, USA: Science Pub.: pp. 1–18. doi: 10.1038/ncomms5151.
- [72] FAO. The State of Food and Agriculture: Livestock in the Balance. 2009. Rome: Food and Agriculture Organization of the United Nations (FAO).
- [73] Yong-woo L. Silk Reeling and Testing Manual. 1999. Rome: Publishers, FAO Agric Services. No. (136). pp. 5–35. Iron, zinc, copper and manganese strengthen the immune system as antioxidant and cofactors of enzyme.
- [74] Elvin CM, Carr AG, Huson MG, Maxwell JM, Pearson RD, Vuocolo T, Liyou NE, Wong DCC, Meritt DJ, Dixon NE. Synthesis and properties of crosslinked recombinant proresilin. Nature. 2005; 437:999–1002. doi: :10.1038/nature04085.
- [75] Van Huis A, Insects as food in Sub-Saharan Africa. Insect science and its application. 2003; 23:163–185. doi: 0191-9040/03.
- [76] Lewis SE. Insects of the Klondike Mountain Formation. 1992. Republic Washington: Washington geo; 20(3):15–19.
- [77] West PC, Gerber JS, Engstrom PM, Mueller ND, Brauman KA, Carlson KM, Cassidy ES, Johnston M, MacDonald GK, Ray DK, Siebert S. Leverage points for improving global food security and the environment. Science. 2014; 345:325–328. DOI: 10.1126/ science.1246067.





IntechOpen