## We are IntechOpen, the world's leading publisher of Open Access books Built by scientists, for scientists

4,800

122,000

International authors and editors

135M

Downloads

154
Countries delivered to

Our authors are among the

**TOP 1%** 

most cited scientists

12.2%

Contributors from top 500 universities



#### WEB OF SCIENCE

Selection of our books indexed in the Book Citation Index in Web of Science™ Core Collection (BKCI)

Interested in publishing with us? Contact book.department@intechopen.com

Numbers displayed above are based on latest data collected.

For more information visit www.intechopen.com



# Diversity of Common Bean (*Phaseolus vulgaris* L.) Landraces and the Nutritional Value of their Grains

José Luis Chávez-Servia, Elena Heredia-García, Netzahualcoyotl Mayek-Pérez, Elia N. Aquino-Bolaños, Sanjuana Hernández-Delgado, José C. Carrillo-Rodríguez, Homar R. Gill-Langarica and Araceli M. Vera-Guzmán

Additional information is available at the end of the chapter

http://dx.doi.org/10.5772/63439

#### **Abstract**

Grain legumes are considered major sources of dietary proteins, calories, certain minerals and vitamins, and they are the most widely cultivated and consumed crops worldwide. Among them are the common beans, whose major production volumes came from landraces cultivated in traditional farming systems. The objective of this study was to evaluate the phenotypic diversity of a set of common bean landraces from Mexico based on the agromorphological traits and nutritional composition of the grain in the context of traditional farming systems. Different field and laboratory data were collected and complemented with secondary information published in refereed journals and research reports. The results showed that there are significant differences in the morphological and physiological traits of the plant, pod and grain among groups of common bean landraces of different geographic origins, which were associated with different indigenous groups. Similar patterns were observed in the contents of anthocyanins, polyphenols, flavoinds and minerals as well as antioxidant activity. In the evaluated population groups in each region, there are outstanding populations in terms of agromorphological traits and the nutritional value of the grain that can enable a participatory breeding initiative guided by regional objectives. Some populations from Sierra Norte, Oaxaca, presented higher values in Zn and Fe, and populations from Estado de Mexico exhibited high polyphenol and flavonoid values but stable agronomic behaviour.



**Keywords:** Biochemical characterization, crop evolution, local seed systems, morphological traits, on farm conservation

#### 1. Introduction

The greatest genetic diversity of wild and cultivated beans is distributed throughout the Americas from northern Mexico through Central America and the Andes to northwest Argentina [1]. Domesticated beans are commonly separated into Andean and Mesoamerican genepools [2], but Mexico has been established as the centre of origin, diversification and domestication of the common bean based on archaeological, ethnobotanical, morphological, biochemical, genetic and isoenzyme evidence [3–6]. The distribution pathways of beans into and across Europe were very complex and occurred through several introduction events from the New World combined with direct exchange between European and Mediterranean countries [5].

Currently, the common bean is distributed in Europe, Asia and Africa, where it presents similarities to Andean and Mesoamerican genepools or forms hybrids between both genepools. For example, it was determined that there is a high hybridization frequency in central Europe but low frequencies in Spain and Italy [5]. In Africa, the landraces are frequently grouped into Andean and Mesoamerican genepools with few introgressions among these groups [6], and this pattern of diversity was also detected in China and India [7, 8]. However, the diversity of the common bean has been studied less in Asia and Africa than in Europe and the Americas.

The landrace concept is useful for naming or distinguishing among cultivated varieties through simple traits that are locally adapted to traditional farming systems [9]. In this context, we use the landraces of the common bean as the unit of diversity of the farm or farm-managed population, which farmers select and sow during every crop cycle. In Latin America, the bean landraces contribute 70–90% of the seed planted by farmers for the production of food grain [10], and according to the Asian Pacific Seed Association, the seed saved by farmers accounts for 80–90% of all of the seeds used in Asia [11]. Therefore, it is important to understand the contribution of such landraces to phenotypic and genetic diversity as well as their contribution to on-farm conservation of diversity and traditional diets.

The phenotypic and genetic diversity of common bean landraces is typically evaluated through morphological traits, phaseolin seed proteins, allozymes, the biochemical-nutritional traits of the grain and DNA markers, with the local populations that are preserved on-farm as references, to describe the population structure, to understand diversification processes and biogeographic distributions, and to define strategies for conservation and utilization [5, 6, 7, 12]. Farmers manipulate common bean populations through the use of the traits of the plants or seeds, which influences the population structure as well as grain quality, i.e., chemical composition [13]. Despite the increasing use of DNA-based markers to estimate the genetic

diversity of different landrace collections, the evaluation of phenotypic variation is still crucial for determining the adaptation and agronomic potential as well as the breeding and nutritional values of landraces.

South-central Mexico is part of the Mesoamerican region that is considered one of the world's biodiversity hotspots, and 28 ethnic groups are concentrated in this region, including the Otomi, Mazahua, Nahuatl, Popolucas, Zapoteco, Mixteco, Mixe, Amuzgo, Triqui, Mazateco, Chinanteco, Mayas, Chontales, Huaves, Chatino, Cuicateco, Chontal, Tzetzal, Tzotzil, Purepecha, Totonaco, Ocuilteco and Matlazinca among others. Various studies of common bean in this region have indicated that it contains the greatest genetic diversity of Phaseolus vulgaris in a biocultural diversity context [14–16], a fact documented by the diversity hotspot designation [17]. According to passport data from Mexican genebanks and genetic diversity studies, the highest P. vulgaris genetic diversity is being preserved in the fields of indigenous farmers distributed along the south-central part of the region, which includes the Mesoamerican, Jalisco and Durango races.

A wide variety of nutritional compounds with multiple positive effects for human health are contained in bean seeds with the high contents of protein, fibre, polyphenols, flavonoids, carotenoids, saponins, oligosaccharides, condensed tannins, lectins, trypsin inhibitors and phytic acid considered to be the most important components. Polyphenols, anthocyanins and flavonoids, among other phytochemical compounds, are particularly related with antioxidant biological activities and preventive effects against cardiovascular or chronic degenerative diseases, such as cancer, obesity and diabetes as well as other conditions related to the metabolic syndrome, triglycerides and cholesterol [18–23].

In East Africa, the per capita consumption rate of the common bean is above 40 kg/year [24], and in Mexico, it is 10.38 kg/person a year with an overall food intake of 5.43 g protein/person a day [25, 26]. As reported by Aguirre-Arenas et al. [27], an annual per capita consumption ranging from 9.8 to 25.9 kg has been estimated in four communities from Morelos, Tamaulipas, San Luis Potosi and Michoacan, Mexico. Additionally, the highest bean production (86.4%) comes from marginal agrosystems with lower fertility, unirrigated soils on slopes where the landraces are usually planted by small-scale farmers [28].

Interest in the use of grain legumes and their constituents in food is growing in many developed countries, and the factors contributing to this trend include access, legumes are cultivated in almost all climatic conditions, as well as their reported nutritional and health benefits. Despite changes in consumer preferences, pulses have a long history of use as human food in many developing countries from the Mediterranean region, Africa, Latin America and Asia, and in some cases, the demand exceeds national production volumes. Peas, chickpeas, lentils, beans, soybeans, mung beans, faba beans and other grain legumes are important sources of food proteins, amino acids, minerals and bioactive substances (phenolic compounds, lectins, enzyme inhibitors, phytates, oligosaccharides), all of which have functional properties that benefit human health and are modified by processing or physical treatments [29-31]. It is necessary to know the nutritional composition and to test these functional properties of the common bean landraces as well as their contribution to traditional rural diets to increase the consumption volume. The main objective of this research was to evaluate the phenotypic diversity of a set of common bean landraces from Mexico through agromorphological traits and the nutritional composition of the grain in the context of traditional farming systems and on-farm seed selection.

### 2. Diversity of common bean landraces using agro-morphological traits and the criteria of farmers

Diverse researchers around the world use local populations or samples of common bean landraces as reference sets to study their genetic diversity and population structure [6, 7, 32, 33, 34]. Nevertheless, such on-farm crop genetic diversity is highly dynamic as a result of the agroecological conditions of cultivation, the preferences of farmers in seed selection and the management of seed lots, among other factors, that have important impacts on the population structure and chemical composition of the grain, which change across time [5, 24, 33, 35]. In Latin America, from 70 to 90% of the common bean seed that is planted is produced by farmers [10], and in Asia, from 80 to 90% of all seeds used by farmers came from local supplies instead of seed companies [12]. In this context, famers play an important role in the evolutionary process of common beans under domestication, and it is necessary to understand the reasons and criteria for the on-farm management of the bean landraces. In cases where the study samples came from genebanks, such diversity remained static for years, and the genetic diversity estimators differ from those of places where on-farm population dynamics exist, which are primarily in the centres of genetic diversity.

The current genetic and phenotypic variation in the common bean in Mexico in terms of plant and physiological characters and grain and chemical composition is based on the genetic diversity preserved by pre-Colombian cultures, contemporary farmers and the genepools of related wild species [14, 34, 35]. The variety of the shapes, sizes and colours of the grains in several regions where beans are grown is an example of the still poorly documented genetic diversity in the fields of traditional farmers that is usually characterized by agro-morphological descriptors [36], molecular markers [37], and protein [38], anthocyanin [39] and polyphenol [40] contents among others.

The characters that are most commonly used by farmers to differentiate their landraces include grain colour, colour brightness (shiny black, dirty black, etc.), growth type when planted alone (type I and II) or with corn (growth III and IV), time from planting to the harvest of green beans and grain, and the size, shape and colour of the grain and pod. Other more accurate descriptive characters are sometimes used by farmers aiming to distinguish their landraces that are most commonly related to field and post-harvest behaviour, such as high yield, the quantity of harvested pods, tolerance to biotic and abiotic factors, grain hardness and grain-cooking time, among others. This is all local information related to the knowledge shared by local farmers concerning their landraces.

An agromorphological characterization was required to describe the phenotypic variability in native beans collected from populations from different states and regions in Mexico as well as the phenotypic differences among and within the sources of the different landraces. As revealed by the results, significant differences exist among bean landraces from different geographical origins as well as within each geographical location (**Table 1**). Consequently, despite the phenotypic similarities in colour and seed dimensions, the different common bean populations are subject to patterns of isolation in addition to artificial selection, which leads to divergence in the characteristics of agronomic importance.

Descriptive traits	Mexican states (5)	Populations/states	CV (%)	Min.	Max.	Average	
Days to flowering	193.43**	66.4**	5.6	49.3	74.3	63.7	
Pod length (cm)	8.72**	4.84**	10.4	9.0	15.4	12.8	
Pod width (cm)	0.30**	0.07**	7.9	0.8	1.6	1.14	
Grains/pod	11.06**	4.22**	6.4	3.9	8.9	6.5	
Number of pods/plant	557.31**	149.7**	17.2	2.7	36.7	19.5	
Number of pods/exp. parcel	488499**	115605**	16.7	19.7	900.0	471.5	
Wet yield/parcel (kg)	144.82**	38.34**	18.4	0.20	17.2	7.4	
Dry yield/parcel (kg)	3.06**	0.83**	18.6	0.03	2.31	1.12	
Wet weight/pod (g)	51.88**	37.7**	14.0	3.91	20.81	14.9	
Dry weight/pod (g)	1.27**	0.88**	10.3	0.59	3.16	2.3	
Wet yield/plant (g)	164898.4**	58479**	19.2	26.7	694.0	299.1	
Dry yield/plant (g)	3173.88**	1257.1**	18.8	4.2	88.6	45.7	
Wet weight/30 pods (g)	46719.49**	33999**	14.0	117.3	624.3	446.4	
Dry yield/ 30 pods (g)	1147.61**	799.2**	10.3	17.3	94.7	68.6	

\_\_\_\_\_

**Table 1.** Mean squares of the analyses of variance, coefficients of variation (CV), minimums, maximums, and average values of agromorphological traits evaluated in common bean landraces from five Mexican states.

An average of 6.5 grains per pod were quantified among the landraces in Mexico, which exceeds the 3.9 grains per pod estimated in 25 native bean populations from different regions of Italy [41], 4–5 grains per pod from 14 common bean varieties in Turkey [42], and 4.2 grains per pod from different varieties of Andean origin in Asturias, Spain [43]. Such observations indicate that most of the landraces evaluated in this study have the dual purpose of consumption as green pods or as dry grain, depending on the length and number of grains per pod, and they are in high demand in regional markets. The level of demand is very important to farmers because they have opportunity to sell their surplus in local markets after fulfilling their food needs.

Overall, there is great variability in the various morphological traits reported for 49 bean populations from different regions of Mexico, and significant differences were detected in bean populations grouped by their state of origin as well as within each state, such as Oaxaca, Puebla, Tlaxcala, Guerrero and the State of Mexico (**Table 2**). In particular, there are differences in plant vigour and the number of days to flowering (from 49 to 74 days), which influence the

timing from planting to first harvest. For instance, the populations with a shorter time from planting to harvest were those from Puebla and Guerrero, and this precocity was observed in all of the Puebla bean populations evaluated by Ramírez-Pérez et al. [44] with flowering intervals ranging from 41 to 57 days. The results showed that one fraction of the genetic and phenotypic diversity of common bean landraces is preserved in every region of Mexico, and this diversity is being increased through agro-morphological and physiological traits such as time to flowering, yield per plant and plant development.

Descriptive traits	Mexican states								
	Oaxaca	Puebla	Tlaxcala	Guerrero	Mexico				
Days to flowering	62.1 <sup>b</sup>	66.0ª	60.3 <sup>b</sup>	66.4ª	62.6 <sup>b</sup>				
Pod length (cm)	12.7 <sup>a,b</sup>	$12.4^{\rm b}$	12.4 <sup>b</sup>	13.6ª	12.6 <sup>b</sup>				
Pod width (cm)	$1.0^{d}$	1.1 <sup>c</sup>	1.2 <sup>b</sup>	1.1°	1.3ª				
Grains/pod	7.2ª	6.6 <sup>b</sup>	5.9 <sup>c</sup>	6.6 <sup>b</sup>	5.7°				
Number of pods/plant	$20.4^{a}$	21.0 <sup>a</sup>	14.4 <sup>b</sup>	24.5ª	14.7 <sup>b</sup>				
Number of pods/experimental parcel	474.1 <sup>b</sup>	456.6 <sup>b,c</sup>	349.0 <sup>c,d</sup>	653.2ª	345.0 <sup>d</sup>				
Wet yield/exp. parcel (kg)	$7.0^{\rm b}$	6.7 <sup>b</sup>	5.3 <sup>b</sup>	10.7 <sup>a</sup>	$5.8^{b}$				
Dry yield/exp. parcel (kg)	$1.03^{b}$	$1.06^{b}$	$0.85^{b}$	1.60a	$0.88^{b}$				
Wet weight/pod (g)	13.1°	14.3 <sup>b,c</sup>	14.8 <sup>a,b</sup>	16.3ª	15.7 <sup>a,b</sup>				
Dry weight/pod (g)	$2.0^{\rm c}$	$2.2^{\rm b}$	2.4 <sup>a,b</sup>	2.4ª	2.4ª				
Wet yield/plant (g)	281.7 <sup>b,c</sup>	308.1 <sup>b</sup>	212.9°	$404.0^{a}$	242.7 <sup>b,c</sup>				
Dry yield/plant (g)	42.5 <sup>b,c</sup>	48.4 <sup>a,b</sup>	34.9 <sup>c</sup>	60.0ª	37.0 <sup>b,c</sup>				
Wet weight/30 pods (g)	392.6°	428.9 <sup>b,c</sup>	443.5 <sup>a,b</sup>	488.4ª	472.4 <sup>a,b</sup>				
Dry yield/30 pods (g)	59.0°	67.3 <sup>b</sup>	71.7 <sup>a,b</sup>	73.3ª	72.7ª				

In rows, means with similar letters are not significantly different (Tukey's test, P < 0.05).

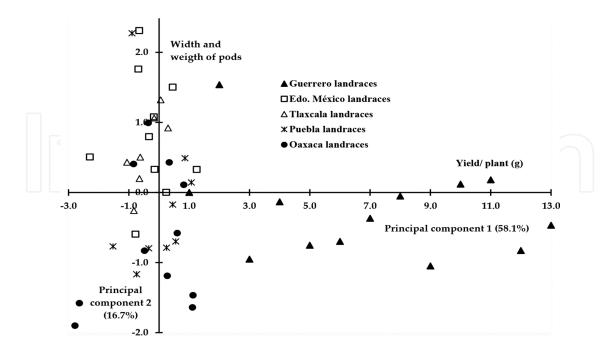
**Table 2.** Comparison of the means of agromorphological traits evaluated in common bean landraces from different Mexican states.

The bean populations originating in Guerrero had a greater pod length (12.7 cm) than those from Mexico, which had the greatest width (1.3 cm). Hence, the highest numbers of pods per plant were yielded in the Oaxaca, Puebla and Guerrero landraces and ranged from 20.4 to 24.5. It is noteworthy that the highest average quantity of grains per pod was reported in the Oaxaca populations (7.2), from which higher pod and grain yield expectations were derived (**Table 2**). The Tlaxcala, Guerrero and Mexico populations had a statistically higher average weight, both fresh and dry, per pod (> 14.5 g), which yielded higher pod and grain yields (**Table 2**). This means that the Oaxaca bean grains are thinner and smaller than those reported in other states, as classified by Espinosa-Pérez et al. [28] using a collection of native common bean populations from the south-central region of Mexico. The common beans from Tlaxcala

and Guerrero have a high potential for use in a breeding programme or for direct consumption and regional cultivation, but the Oaxaca beans can be used as sources of genes due to their resilience in environments with limited soil moisture.

One of the limitations to grain legume performance is the low flower sets in environments with moisture stress in the soils and coldness. In addition to the flower sets being low, approximately 70–80% in the floral phase of the buds, the pods fall prematurely with only a fraction reaching maturity. A decrease in the number of pods per plant and final yield occurs in these cases, which affects the adaptability of a bean population to different agroecological production niches [45].

A principal components (PC) analysis was performed once the population morphological characterization from the different states of Mexico had been completed, and 74.9% of the total phenotypic variance in the bean populations was captured in the first two PC. The traits that described the first component (PC1) were pod number and weight per plant, both fresh and dry, and pod width and the weight of 30 pods for PC2. The spatial distribution of the bean population with the highest pod number and weight per plant is in the upper and lower right quadrant (II and III) in **Figure 1**, corresponding to the landraces from Guerrero, Puebla, and Oaxaca as well as some others from the State of Mexico. The phenotypic divergences among geographic groups, shown in **Figure 1**, confirm the previous results in the context of the biogeographic and cultural manipulation of the traditional farming systems by the farmers. For example, the indigenous groups from Oaxaca have a particular form of cultivation related to rainfall conditions and the sowing depth, among other practices, that differ from the management by the farmers of Puebla and Guerrero.



**Figure 1.** Dispersion of populations of common bean landraces in the states of Oaxaca, Puebla, Tlaxcala, Guerrero and Estado de Mexico based on two principal components of agromorphological traits.

A total of 70 native common bean populations from different geographical regions of Oaxaca, Mexico, which are occupied by the Zapotec, Mixtec, Mixes and Chinantec indigenous groups, were evaluated and compared with 10 improved varieties. Significant differences were detected in the common bean landraces both among and within the geographical regions of origin. Distinctive plant and grain characters were revealed in the bean populations originating from the Mixtec region and cultivated by the Mixtec indigenous group when compared to those grown in the Central Valley (Zapotecs of the Valley) and Sierra Norte (Zapotecs of the Sierra), indicating that differences among native common bean populations are induced by the natural and artificial selection pressures exerted by indigenous groups (**Table 3**). The result highlights the differences in management practices among regions inhabited by indigenous groups that are conferred to their common bean landraces because the agroecological conditions are different in each region.

Descriptive traits	Regions of	Populations/	CV (%)	Min.	Max.	Average	
	Oaxaca (5)	regions					
Days to flowering	15247.1**	609.3**	7.4	38.2	101.0	79.6	
Pod length (cm)	143.1**	11.70**	6.8	9.8	17.5	13.8	
Grains/pod	52.79**	7.85**	10.3	3.4	8.9	6.8	
Dry weight of 60 pods (g)	0.040**	0.004**	17.1	40.0	240.0	136.2	
Dry weight of grains/60 pods (g)	0.024**	0.002**	18.2	30.0	170.0	101.0	
No. of pods/experimental parcel	215499.7**	37456.5**	33.2	44.5	502.7	235.4	

<sup>\*\*</sup>Significant at P < 0.01.

**Table 3.** Mean squares of the analyses of variance, coefficients of variation (CV), minimums, maximums, and average values of agromorphological traits evaluated in common bean landraces from different regions of Oaxaca, Mexico.

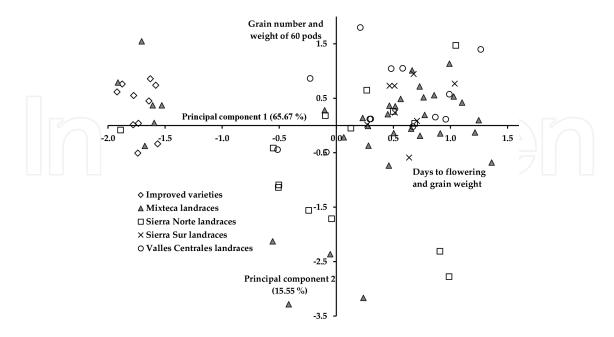
Descriptive traits	Landraces	of			Improved varieties		
	Sierra Sur	Sierra Norte	Valles Centrales	Mixteca			
Days to flowering	92.7 <sup>a,1</sup>	87.8 <sup>b</sup>	84.7 <sup>b,c</sup>	81.7 <sup>c</sup>	44.3 <sup>d</sup>		
Pod length (cm)	15.5ª	12.9 <sup>c</sup>	15.2ª	14.0 <sup>b</sup>	10.9 <sup>d</sup>		
Grains/pod	7.8 <sup>a</sup>	6.1°	7.7ª	6.9 <sup>b</sup>	5.1 <sup>d</sup>		
Dry weight of 60 pods (g)	145.9a	149.5ª	138.9ª	144.7ª	77.5 <sup>b</sup>		
Dry weight of grains/60 pods (g)	109.1ª	106.5ª	107.6ª	107.8ª	55.1 <sup>b</sup>		
No. of pods/experimental parcel	279.0a	234.9ª	278.4ª	247.3ª	104.3 <sup>b</sup>		

In rows, means with the same letter are not significantly different (Tukey's test, P < 0.05).

**Table 4.** Comparison of the means of agromorphological traits among common bean landraces from different geographic origins in Oaxaca, Mexico.

It is noteworthy that the bean populations from different regions of Oaxaca were ranked significantly higher in terms of several agronomic and morphological characteristics in comparison with 10 improved varieties used by commercial producers (**Table 4**). The bean populations from the Sierra Sur were late to flower, but they have a similar pattern to that of the bean populations from the Central Valley in relation to grain number per pod and pod length, with averages of 7.8 and 15.5, respectively. These values are higher than those estimated in 15 bean populations from different regions of Jalisco and Nayarit, as reported by Lépiz et al. [35], and moreover, they exceeded the average calculated for 21 common bean genotypes from Tabasco of 4.2 grains per pod [37]. Therefore, the quality of the bean populations from Oaxaca significantly exceeded that of the improved varieties, which means that there is high variability in their agronomic traits, so these populations may be useful as raw materials for a breeding programme.

Additionally, a PC analysis was also carried out to evaluate the overall variability, and in this case, 81.2% of the total variation was captured in the first two PC (**Figure 2**). The descriptive variables of the first component were days to flowering and dry grain weight, and for the second component, they were grain number per pod and average dry weight of 60 pods. Hence, in addition to there being phenotypic differences among bean populations from different states, significant divergences are also denoted among bean populations located in different geographic regions within the same state (such as Oaxaca). All of the local bean populations represent a feasible strategy for bean planting and harvesting by small farmers who plant less than 3 ha in the south-central and south-eastern regions of Mexico. Regionally, the zone of origin of each common bean landrace determines its adaptability; subtropical and tropical row materials have difficulty adapting and producing grain in temperate regions and vice versa.



**Figure 2.** Dispersion of common bean landraces and improved varieties from different regions of Oaxaca, Mexico, based on two principal components of agromorphological traits.

#### 3. Grain nutritional composition in common bean landraces

In terms of the chemical composition of the common bean, it is an outstanding protein source with a low carbohydrate level. Thus, approximately 15 % of the required daily protein intake for a 70-kg adult [46] is provided by a 100-g daily portion of beans. The amino acid content differs from one genotype to another, and it also depends on the ecological conditions for planting, farm management and grain storage conditions, among other factors [23, 47].

The proximal analysis of the common bean indicates that grains contain 14–33% protein, 1.5–6.2% lipids, 14–19% total fibre (from 10.1 to 13.4% insoluble and from 3.1 to 7.6% soluble), 2.9–4.5% ash and 52–76% carbohydrate [48]. Derived and non-derivative (dietary fibre) polysaccharides plus a variety of mono-, di- and polysaccharides are among the carbohydrates that occur in greater proportions. Thus, the grain contains a variety of low and non-digestible carbohydrates, but their functional structure changes through soaking and cooking, increasing the amount of soluble fibre and the digestibility [49, 50].

As assessed by cooking time, there is high variability in protein content and grain hardness among improved varieties and landraces. The protein content in native beans from Hidalgo, Mexico, ranged from 16.0 to 26.9%, as reported by Muñoz-Velázquez et al. [38], with variations in cooking time from 43 to 81 minutes for wine- and creamy yellow-coloured beans, and higher protein content plus a 95% in vitro digestibility rate was observed in light brown Canario and Flor de Mayo varieties. Protein contents ranging from 16.3 to 29.2% with cooking times from 50 to 141 min were reported by Ramírez-Pérez et al. [44] in local, brown-coloured bean populations from Puebla, and protein levels ranging from 21.0 to 25.8% with cooking times from 54 to 118 minutes were reported in local bean varieties from Guerrero by Solano-Cervantes et al. [51]. Certain variations are induced by agroecological or grain management conditions, but such changes are not significant. A constant high protein content through cultivation cycles and years is a characteristic of outstanding genotypes [52].

Regarding essential amino acid content, it has been reported previously that the limiting amino acids in corn grain are apparently complemented by those contained in beans. Phenylalanine, isoleucine, leucine, lysine, methionine, cysteine, threonine, tryptophan and valine are among the main essential amino acids in beans with a range from an average of 1.2 to 1.5 g methionine/ 100 g of protein and 4.9 to 9.9 g cysteine/100 g of protein. Most amino acids in the grain are found in sufficient quantities to meet the daily requirements of 1.1–6.6 g/100 g of protein [48], and it is noteworthy that the amounts of isoleucine, leucine, lysine, methionine, phenylalanine, threonine and valine contained in the grain do not change significantly after cooking [49].

A rather important and underestimated input provided by human consumption of beans is the portion of minerals, and several authors have reported that the environment has little influence on the differences from genotype to genotype. Instead, differences likely correspond to genetic diversity among and within improved varieties, either wild or cultivated, and landraces [53–55]. The intake of both macro- and micro-minerals is associated with the prevention of prostate cancer [56], and beneficial effects against colon cancer have also been found experimentally in Sprague-Dawley rats [57]. There are other beneficial effects for human

health [58], yet the inhabitants of rural and urban communities are deficient in Fe and Zn, which are elements that are mainly associated with malnutrition in children and pregnant women [51]. The mineral content in the common bean varies depending on the genetic material, crop management and grain storage conditions [53, 54, 59].

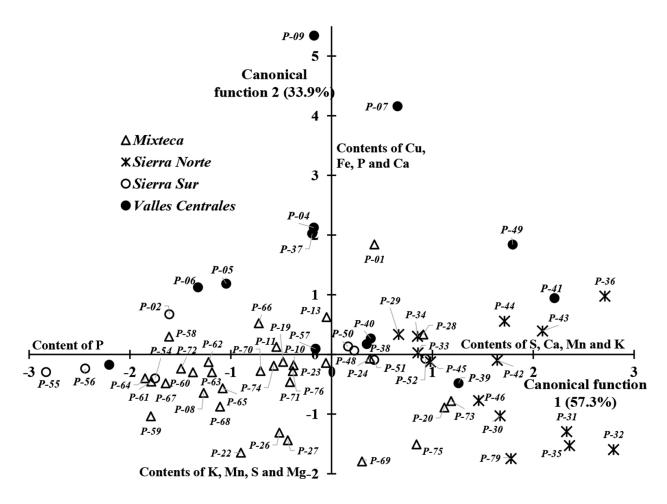
Significant differences with regards to the S, P, Na, K, Mg, Ca, Fe, Zn, Cu and Mn contents among groups of native bean populations of different geographical origins were recently determined in studies carried out by the authors. The contents were evaluated by means of atomic absorption spectrometry and UV-vis using germplasm from Oaxaca that was planted in an experimental plot, and differences among bean populations from the same geographic region were also determined (**Table 5**). Low S, Na, Ca and Zn contents were presented by the populations originating from the Mixtec region as opposed to the populations from Sierra Norte that had higher S, K, Fe, Zn and Mn contents, which in turn differed from those that originated in the Central Valley with high levels of P, Na, Zn and Cu (**Table 5**). Hence, a relevant fraction of the Mexican *P. vulgaris* genetic pool is in the Oaxaca regions in Mexico, so the genetic pools of the different Oaxaca regions differ in the contents of both mineral macro- and micro-elements. Therefore, the data suggest that common beans provide an important fraction of essential minerals and not only proteins and carbohydrates, and this information is relevant to consumers because the specialized and organic markets demand products with major contents of these minor dietary components.

Sources of	Groups	Populations/	Error	Coef. var.	Groups (			
variation		groups		(%)				
					Mixteca	Sierra Norte	Sierra Sur	Valles Centrales
Macro-elemen	nts				,			
S	8094.6**	667.2**	11.7	7.5	39.4 <sup>c1</sup>	67.1ª	41.9 <sup>b</sup>	40.5 <sup>bc</sup>
P	106769.3*	*52431.2**	137.1	3.6	341.7 <sup>b</sup>	266.0°	267.5°	359.8ª
Na	4327.4**	1017.9**	52.3	10.1	63.9 <sup>c</sup>	74.2 <sup>b</sup>	70.6 <sup>b</sup>	85.1ª
K	73606.6**	26151.9**	1017.4	3.5	918.4 <sup>b</sup>	946.6ª	909.0 <sup>b</sup>	846.4°
Mg	746.9**	730.5**	3.8	1.6	117.7 <sup>b</sup>	118.6 <sup>b</sup>	125.9ª	113.7 <sup>c</sup>
Ca	998.3**	1353.7**	2.8	7.2	91.3 <sup>d</sup>	98.3 <sup>b</sup>	93.6°	100.1ª
Micro-elemer	nts							
Fe	1.83**	2.22**	0.1	6.4	5.24 <sup>a</sup>	5.11ª	5.11a	4.87 <sup>b</sup>
Zn	4.11**	0.90**	0.17	9.7	4.1 <sup>b</sup>	4.5 <sup>a</sup>	4.0 <sup>b</sup>	4.7ª
Cu	6.89**	0.97**	0.01	7.4	1.23 <sup>b</sup>	1.14 <sup>c</sup>	1.25 <sup>b</sup>	2.02 <sup>a</sup>
Mn	0.17**	0.10**	0.001	2.9	$1.24^{\rm b}$	1.32ª	1.17 <sup>c</sup>	1.18 <sup>c</sup>

\*\*Significant at P < 0.01. <sup>1</sup> In rows, means with the same letter are not significantly different (Tukey's test, P < 0.05).

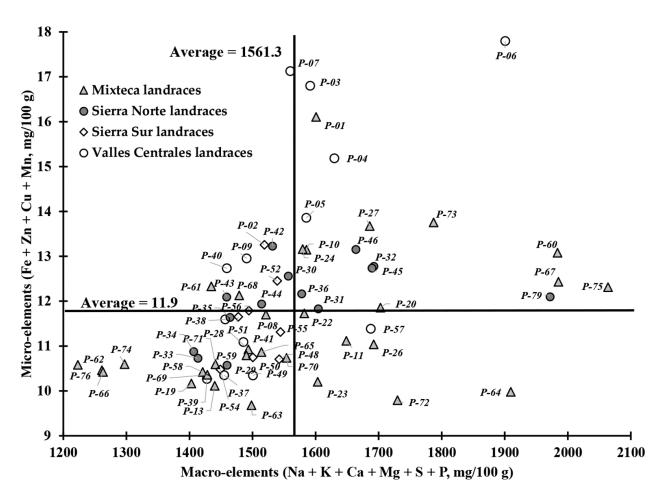
**Table 5.** Significance of the mean squares of the analyses of variance and comparison of means among groups of common bean landraces from Oaxaca, Mexico, in relation to the mineral contents in the grain.

Significant differences among collections from the groups of different origin were determined by a canonical discriminant analysis (Pillai's trace F = 3.36, and Wilks' lambda F = 3.52; P < 0.01). The collection dispersion in reference to the first two canonical discriminant functions is shown in **Figure 3**, and the patterns of differences by geographic origin indicate divergences. For instance, the populations from the Mixtec region are dispersed in the lower left quadrant, very close to those of the Sierra Sur; those from the Sierra Norte are in the lower right quadrant, and the Central Valley has a higher dispersion in all the quadrants. It is also relevant that the samples with high Fe, Cu, Ca, P, S, Mn and K contents exist in the upper right quadrant (**Figure 3**). As a result, the outstanding samples with high mineral contents might be used in a breeding scheme as proposed by Welch and Graham [60], Welch et al. [61] and Teixeira et al. [62] in *P. vulgaris* germplasm. Therefore, as suggested by these authors, more than high yields and adaptability ought to be the main criteria for bean selection.



**Figure 3.** Scatterplot of common bean landraces from different regions of Oaxaca based on two principal canonical functions and the mineral contents in the grain.

The dispersion of the evaluated populations based in the amount of total macro- and microelement content is shown in **Figure 4**. A total of four scenarios for the populations of particular interest were generated by the creation of four quadrants based on the average content of both macro- and micronutrients. For instance, populations with a higher microelement content are scattered in the upper left quadrant, but these were low in macronutrients. On the other hand, populations that are scattered in the lower right were high in macro- but low in micro-elements. The outstanding populations with higher averages of both macro- and micro-elements are located in the right upper quadrant, where populations from the Mixtec, Sierra Norte and Central Valleys appear. Specifically, the P-06 population is characterized by a high content of both micro- and macro-elements, whereas the P-60, P-67, P-75 and P-79 contain a higher amount of only macro-elements. Consequently, we believe that a set of native bean populations with high macro- and micro-element contents can be identified in every region of Mexico, and they are preserved by farmers and used directly as food (**Figure 4**).



**Figure 4.** Dispersion of common bean landraces from different regions of Oaxaca in relationship to the total contents of the macro- and micro-elements in the grain.

Another relevant aspect of the bean is its functional compounds and potential nutraceutical content, so 25 native bean populations were collected from Oaxaca, Mexico and experimentally cultivated. At harvest time, a sample ranging from 200 to 500 individuals per population was taken and analysed in a laboratory for the contents of monomeric anthocyanins, polyphenols and flavonoids as well as antioxidant activity by DPPH and a colour index (**Table 6**).

Accesion <sup>1</sup>	An <sup>2</sup>	Seed coat		Seed				Seed colour		
		Po	Fl	AA	Po	Fl	AA	L*	Chrome	h°
EDOMEX-011-11 <sup>p</sup>	0.04	82.2	20.9	564.5	2.5	0.70	13.8	59.5	8.0	46.2
EDOMEX-011-7 <sup>mc</sup>	0.04	94.6	9.3	751.3	2.5	0.37	14.1	53.5	17.1	58.6
EM-01-01 <sup>pr</sup>	1.13	89.5	12.3	667.9	2.7	0.40	11.8	54.4	10.2	50.7
Average-Mexico	$0.4^{c2}$	88.7¢	$14.2^{b}$	661.2°	$2.6^a$	$0.49^{a}$	$13.2^{b}$	$55.8^{b}$	11.7 <sup>ab</sup>	$51.8^a$
GRO-01-103 <sup>pr</sup>	0.41	67.9	12.8	621.7	2.1	0.33	12.0	51.6	9.4	33.7
GRO-011-15°	0.05	61.2	6.5	132.5	2.3	0.30	13.8	68.2	10.7	65.3
GRO-011-16 <sup>r</sup>	0.25	55.7	16.8	610.1	2.6	0.78	13.5	50.5	15.5	51.7
GRO-01-118 <sup>pr</sup>	0.25	92.5	12.9	724.4	1.3	0.33	10.4	36.9	5.1	21.5
GRO-011-19 <sup>pr</sup>	0.34	51.0	12.8	512.9	2.7	0.77	11.0	56.7	8.9	47.0
GRO-011-20 <sup>r</sup>	0.07	57.9	14.1	520.7	1.6	0.18	7.1	50.0	9.7	42.5
GRO-011-23 <sup>p</sup>	0.22	51.2	19.6	639.4	1.3	0.63	16.6	59.7	9.5	40.8
GRO-10-120 <sup>p</sup>	0.53	70.2	15.0	631.4	2.3	0.32	13.1	48.1	11.4	43.6
GRO-10-129 <sup>r</sup>	0.42	80.9	8.5	735.9	2.5	0.48	10.9	53.4	7.6	35.2
GRO-10-87 <sup>r</sup>	0.59	62.1	21.5	779.2	1.4	0.61	10.2	49.1	12.4	40.3
GRO-10-99 <sup>r</sup>	0.24	52.2	11.6	459.7	2.3	0.42	9.1	60.7	6.3	36.4
Average-Guerrero³	$0.3^{d}$	$63.9^{d}$	13.8°	578.9 <sup>d</sup>	$2.0^{c}$	$0.47^{b}$	11.6°	$53.2^{b}$	$9.7^{ab}$	$41.6^b$
OAX-011-07 <sup>pr</sup>	0.38	87.9	15.7	750.8	2.7	0.56	8.3	47.8	11.6	44.9
OAX-011-12 <sup>y</sup>	0.37	71.4	10.0	615.7	3.3	0.54	20.3	47.7	13.1	48.7
OAX-011-28 <sup>b</sup>	2.14	57.0	5.9	534.7	1.9	0.38	10.5	51.7	5.6	67.7
OAX-011-29 <sup>mc</sup>	1.54	108.2	7.3	1021.7	2.3	0.30	15.9	63.6	7.7	61.2
OAX-011-30 <sup>b</sup>	3.47	127.0	11.0	973.8	1.9	0.35	12.5	49.1	4.8	81.3
Average-Oaxaca	$1.6^b$	$90.3^{b}$	$9.9^e$	779.3 <sup>b</sup>	$2.4^{b}$	$0.43^{c}$	$13.5^{b}$	$52.0^{b}$	$8.6^b$	60.7ª
PUE-011-13 <sup>p</sup>	0.25	104.5	15.7	713.4	2.0	0.27	11.2	48.5	12.1	35.7
PUE-011-14 <sup>y</sup>	0.04	39.2	8.9	389.4	1.3	0.10	7.4	62.1	25.4	72.1
PUE-011-15 <sup>cp</sup>	9.07	27.7	7.9	321.6	5.4	0.64	32.4	59.5	11.1	62.0
PUE-011-20 <sup>b</sup>	1.94	31.3	8.0	240.4	1.3	0.28	23.0	45.5	4.8	79.4
PUE-011-34 <sup>mc</sup>	1.32	80.2	11.1	728.0	1.5	0.32	25.3	56.3	9.2	64.1
PUE-11-33	0.05	70.6	9.8	603.6	2.7	0.49	15.9	53.7	10.5	41.4
Average-Puebla	$2.1^{a}$	58.9°	$10.2^{d}$	$499.4^e$	$2.4^{b}$	$0.35^{e}$	19.2ª	$54.3^{b}$	12.2ª	59.1ª

Accesion <sup>1</sup>	An <sup>2</sup>	Seed coat			Seed				Seed colour	
		Po	Fl	AA	Po	F1	AA	L*	Chrome	h°
TLA-10-5 <sup>c</sup> (average-Tlaxcala)	$0.2^{e}$	$123.4^{a}$	$14.8^{a}$	985.3ª	2.6ª	$0.41^{d}$	$13.4^{b}$	62.2ª	$9.8^{ab}$	$60.6^{a}$
DHS-Tukey	0.02	1.03	0.21	5.9	0.10	0.02	0.65	5.01	3.0	7.52

<sup>1</sup>Origin of groups: EDOMEX/EM= Estado de México; GRO = Guerrero; OAX = Oaxaca; PUE = Puebla; TLA = Tlaxcala. <sup>2</sup>An = anthocyanins (mg of Cynidin-3-Glucoside-C3G-/g DW); Po = polyphenols (mg gallic acid equivalents-GAE-/g DW); FI = flavonoids (mg catequine equivalents -CE-/g DW); AA = antioxidant activity (µmol ETrolox/g DW).  $^{3}$ among groups, means with the same letter are not significantly different (Tukey's test, P < 0.05). Visual colour of the grains: p = pink; mc = mixture of seed colours; pr = pink-red; c = cream; cp = cream pink; r = red; b = black; y = yellow.

Table 6. Average values of anthocyanins, polyphenols, antioxidant activity and colour index in a Mexican collection of common bean landraces.

The variation among populations in the monomeric anthocyanin content in grains ranged from 0.04 to 9.07 mg cianidine-3-glucoside (C3G)/g on a dry basis, and among groups, the highest average was presented by samples from Puebla (2.1 mg C3G/g) followed by the Oaxaca group (1.6 mg C3G/g) and Tlaxcala (0.2 mg C3G/g). The variation in anthocyanins among the study populations was slightly greater than that described by Gola-Masum-Akond et al. [63] in 29 common bean genotypes of different colours: 0.05 to 0.45 mg C3G/g. Although no specific determinations of anthocyanin types were carried out in this study, it was evident that collections of intense black and red as well as multicoloured beans (a grain mixture of different colours) presented a higher anthocyanin content (>1 mg C3G/g); these included EM-01-01, OAX-011-28, OAX-011-29, OAX-011-30, PUE-011-15, PUE-011-20 and PUE-011-34. As determined by Tsuda et al. [64], delphinidin-3-O-β-D-glucoside, petunidin-O-β-D-glucoside and malvidin-3-O-β-D-glucoside were mostly associated with black bean anthocyanins. However, as reported by Xu et al. [65], the dephinidin-3-glucoside and petunidin-glucoside were the compounds most commonly related to the black grain bean. The highest anthocyanin content in red grain beans was of pelargonidin 3-glucoside, as reported by Choung et al. [66], and higher anthocyanin content was reported in brown, black spotted and pinto grain beans (0.45 a 0.59 mg C3G/g) by Dzomba et al. [67]. As a result, the highest anthocyanin contents in the common bean are associated with beans with a dark seed coat with brown, red and black grain variations.

The anthocyanin contents in black beans reported in this study (1.94 to 3.47 mg C3G/g) were higher than those reported by Salinas-Moreno et al. [39] in 15 black bean varieties, which varied from 0.38 to 0.72 mg C3G/g. Variations are partly attributed to the types of laboratory procedures used, yet differences among genotypes can not be ignored. This was confirmed by the evaluation performed by Xu and Chang [68], who did not find any anthocyanins in the pinto variety but identified delphinidin-3-glucose, malvidin-3, 5-diglucose, petunidin-3-glucose, malvidin-3-galactoside, and malvidin-3-glucose in the black variety (Turtle Eclipse).

Regarding polyphenol and flavonoid contents, important differences were found among the types of seed coats and seeds without seed coat, and the first was favoured in both cases. Among population groups, polyphenol content varied from 58.9 to 123.4 mg GAE/g and from 2.0 to 2.6 mg GAE/g, respectively, plus the variation in flavonoids among groups differed from 9.9 (Puebla) to 14.8 (Tlaxcala) mg CE/g and from 0.35 to 0.49 mg CE/g. These higher polyphenol and flavonoid concentrations provided major antioxidant activity in the seed coat (499.4 to 985.3  $\mu$ mol ETrolox/g) than in the seed (11.6 a 19.2  $\mu$ mol ETrolox/g), **Table 5**.

These patterns of high antioxidant activity were repeatedly found among populations within groups such as the PUE-011-15 (27.7  $\mu$ mol ETrolox/g) and PUE-011-20 (31.3  $\mu$ mol ETrolox/g) collections, which had the lowest polyphenol contents in the seed coat. Nevertheless, they were higher than the highest seed contents of 20.3 and 32.4  $\mu$ mol ETrolox/g in the OAX-011-12 and PUE-011-15 collections, respectively (**Table 5**).

Regarding flavonoid contents among populations, the variation ranged from 5.9 (OAX-011-28) to 21.5 (GRO-10-87) mg CE/g in the seed coat and from 0.1 (PUE-011-14) to 0.77 (GRO-011-19) mg CE/g in the seed (**Table 5**). Consequently, the greatest flavonoid content and highest antioxidant activity in the seed coat made us conclude that, with regard to nutraceutical properties, attention should be focused on this fraction, as well as on the grain covering, because of its high potential.

The variation in the total polyphenol content in the grain ranged from 1.3 to 5.4 mg GAE/g in this work, which was slightly lower than that reported by Golam-Masum-Akond et al. [63] in different bean varieties (from 5.9 to 14.1 mg GAE/g) and even lower that the contents in the seed coat (from 27.7 to 127.0 mg GAE/g). These latter values are similar to those reported by Espinosa-Alonso et al. [40] in different common bean populations in Mexico, which ranged from 49.6 to 131 mg GAE/g. Differences in the laboratory methodology could have influenced the results, but populations with potential nutraceutical value due to high flavonoid content in both the seed coat and seed were still detected, such as the OAX-011-29 and TLA-105 among others.

A variation in total flavonoid content ranging from 0.82 to 10.6 mg CE/g in 62 bean populations, both wild and cultivated, was reported by Espinosa-Alonso et al. [40]. The lowest values were similar to those determined for grain but, in several cases, were higher than those revealed for the seed coat for a group of 15 populations, up to 11 mg CE/g. An estimated variation in flavonoids ranging from 0.6 to 1.2 mg CE/g was reported by Boateng et al. [69]. Regardless of the differences in methodology and the estimate derived from the results, the populations under evaluation have important flavonoid levels in the seed coat compared to other genotypes, both cultivated and wild. This fact indicates that the farmers in the study area have a deep knowledge of their bean seeds and continue cultivating the most valued landraces.

The use of combined grain colour indexes (L\*: chromaticity, and h°: tone) helps to differentiate populations by the colour of the seed coat or any other characteristic that can be visually appreciated, such as the luminosity index (L\*). These indexes became rather useful in the present study for distinguishing the visual colours: pink, cream, yellow or red from other visual variants. Those denominated red and those denominated black were distinguished by the Chroma index, but the tone hue index (h°) was the most accurate because a gradient value was assigned to each colour or variant. Thus, all of the evaluated bean pop-

ulations were classified in a quantitative way, and in this case, the lowest values correspond to perceptions of pink or red and the highest to black (Table 5). These indexes can be used as physical parameters to differentiate between local bean varieties of different grain colour.

The antioxidant activity in the seed coat (132.5 a 1021.7 µmol ETrolox/g) was considerably higher compared to that reported in the seed (7.1 a 32.4 µmol ETrolox/g). It was significantly correlated (r > 0.36, P < 0.05) with total polyphenol content in the seed coat and seed as well as to the anthocyanins in the grain. As a result, the differentiation among bean groups of origin and bean populations was rather clear. As confirmed by the results of this study, anthocyanins and polyphenols confer high antioxidant activity to the bean grain and seed coat; similar results were reported by Golam-Masum-Akond et al. [63], Dzomba et al. [67], and Oomah et al. [70].

#### 4. Contribution of farmers to on-farm conservation of common bean germplasm

The on-farm conservation of common bean landraces by Mexican small farmers is a basic survival strategy aimed at meeting the daily feeding requirements of rural families. As a consequence, the strategic conservation in situ landraces within indigenous, non-indigenous and marginalized communities becomes a way to access food that is not discussed but only conducted to grow and produce beans to eat. However, when there are surpluses, they are sold through either local or regional markets [15, 16, 71]. In several cases, landraces are only regionally or sporadically known nationwide [28] even when remarkable potential has been fully identified in local genetic pools through agronomic, molecular and biochemical assessments [36, 72, 73].

The cultivated wild species Phaseolus sp., Zea mays ssp. parviglumis H. H. Iltis & Doebley (teosinte) and Cucurbita sp. [74–77] are also distributed in the Mexican region within Mesoamerica. Possibilities for crossing or genetic flow are generated by the spatial convergence of the genetic pools of wild and cultivated species despite some degree of geographical isolation, differences in flowering time or low crossing rates (<1%). This occurs in beans [78], even though crosses are sometimes high (20-70%) when large numbers of pollinators prevail in the agroecosystems [79].

Beans are grown under different agroecological conditions and for multiple purposes, as we documented in different visits though several regions in the south and southeast of Mexico. The cultivation variants depend on growth rate, both fresh and dry harvest purposes and the levels of precocity. For instance, bean population types III and IV of indeterminate growth, which are most commonly referred to as either climbers or 'frijol de guia', are usually associated with corn and harvested as fresh green beans or dry grain. In these cases, the bean climbs and tangles itself in the corn plant, which being a late flowering and fruiting plant supports the bean. Determinate growth bean types I and II are grown in small plots or backyard gardens to harvest in green beans, and a pink, purple, green with mottled burgundy or simply green colourations characterize the pods, depending on the landraces sold in the local and regional markets. Dry cultivation is performed, and higher yields per unit area are also obtained in such cases.

The bean populations referred to as bush bean plants or determinate growth type I and II are preferred for monoculture planting, most frequently in large areas and in northern Mexico. They are precocious, and the populations display more uniform flowering and fruiting. The grain colour is uniform solid to mottled and variegated, pale white, pink purple, marbled, cream, red, wine, brown, grey, black, white, as well as mottled in different combinations, and it is not surprising to find farmers planting different physical seed mixtures in terms of colour and species. *P. vulgaris* with *Phaseolus coccineus* and *P. vulgaris* with *Phaseolus lunatus* are among the most productive mixtures. All of these observations are consistent with the management of *Phaseolus* sp. diversity described by Worthington et al. [80] and Soleri et al. [81] in Oaxaca, Mexico.

The local bean supply system differs from region to region and from one community to another, and it was revealed through field trips that beans are planted in larger areas by the farmers in the north-central region (>3 ha/producer) than in the south-southeast region (<3 ha/producer) of Mexico. As a consequence, the seed requirement for improved varieties or landraces in both volume and diversity are different in such cases. Improved varieties, and sometimes landraces, are most commonly used by north-central farmers, and often in contrast, landraces, and sometimes improved varieties or even a mixture of both, are most commonly used by the farmers located in the south-southeast. It is a rather common practice for farmers to turn to other communities or regions to obtain seed in years when losses occur due to weather events, such as droughts, storms, floods or hurricanes, or even buy improved varieties. However, they are always looking to find germplasm that suits their agroecological niches [82].

Estimates have been made concerning the movement of seeds within communities in Oaxaca, Mexico, and it was revealed that over 90% of farmers either keep and cultivate their own landrace seed or obtain it from their neighbours or farmers in nearby communities or from traditional local markets [80].

More than a single local bean population has been planted in each agricultural cycle by farmers in Yucatan and some other states in the south-eastern region of Mexico. Some of the reasons underlying the decisions regarding which bean landraces to grow include growth type (I, II, II or IV) because it is directly related with the number of management practices that need to be performed (e.g., Type IV requires more practices); days from planting to the harvest of green beans or dry grain pods; the adaptability to the ecological conditions of the plots or backyard of the producer; tolerance to soil water deficits or low temperature; consumption of fresh forms (as green beans) or dry forms, flowers and/or dry pods; tolerance to insects during storage; grain hardness or consistency with regard to cooking time and flavour and the related organoleptic characteristics, among others [83]. It is appropriate to note that such seed exchange systems are not closed because new seed lots always arrive in the communities being sown, but the sowing continuity of such batches relies on both adaptability and productivity levels in the new places where they are used.

The local seed beans from small farmers are often stored in closed plastic containers and packages, and occasionally, the seed is treated with calcium hydroxide (lime), ash, dried epazote plants (*Dysphania ambrosioides* (L.) Mosyakin et Clemants), chilli pods (*Capsicum* sp.) and chemical insecticides. Additionally, the bean grain is handled differently depending on the harvest volume and the need for storage in the medium term; when only small amounts are harvested (<100 kg), it is generally used for immediate consumption. As a consequence, bags are used and placed in dry spots that are regularly used in the kitchen, but when the harvest is good (>100 kg), the surplus is usually sold at either local or regional markets or even stored in plastic containers with capacities of 100–200 kg that must be perfectly closed. The necessary seed treatments are applied in such cases.

Frequently, farmers from a given region in Mexico or a community have apparently similar bean populations because the beans are alike in grain coat colour, size, shape, growth type, flower and even the local name, as when the Spanish names, such as "negro delgado", "frijol de milpa" or "frijol de cerro", are used or when the local names are used, such as "daá yel-la", "daá laá", "daá tupií" and "daá ya-áá" [81] in the Zapoteca de la Sierra language; "xcolibu'ul" and "tzamá" in the Mayan language [83]; "ndutji" in Mixtec; "etl", "iztac etl", "yahoetl", "pitzahuaqetl" or "itza acaletl" in Nahuatl; "tatsuniutul" in Purepecha; "tsjúú" in Mazahua; "chenek" in Tzotzil; "m'jnai" in Chinanteco; "rune" in Triqui [84], among other indigenous languages. This means that even if the beans are visually or morphologically equal or identified by the same landrace name, they cannot be assumed to be from similar populations. Additionally, the landraces in the *Phaseolus* regions and communities of geographical origin cannot be assumed to have low levels of genetic diversity, mainly in the region known as Lerma-Santiago where a high genetic diversity prevails, based on the documented genetic profiles, geographical origin, phylogeny and ethnohistory of the local bean populations.

The south-southeast regions of Mexico are recognized as the centres of the origin, domestication and genetic diversity of the common bean [4, 77, 85] and where, even today, in indigenous communities, knowledge of the germplasm, crop and seed management [16] is transferred from parents to their children. As a result, the management of genetic diversity in the hands of farmers has established a certain group of features in each bean population that is adapted to each particular agro-ecological niche that is influenced by consumer preferences [85]. Some evidence of such facts was confirmed by the analysis of genetic diversity among different seed samples from farmers in the region of Santa Maria Jaltianguis in the state of Oaxaca, México, where, using SSRs and RFPs markers, significant differences (F<sub>ST</sub>) were revealed among farmers with similar bean seed lots of the Mesoamerican and Jalisco races [80, 81].

The bean genepools in Mexico can be classified into four groups: a) a total of 85 improved varieties that are currently registered in the Catalogo Nacional de Variedades Vegetales del Sistema Nacional de Inspección y Certificación de Semillas [86] for marketing to farmers; b) approximately 7000 Mexican *P. vulgaris* accessions that are mainly preserved in the germplasm banks from the Instituto Nacional de Investigaciones Forestales, Agricolas y Pecuarias (INIFAP), Universidad Autónoma Chapingo (UACH) and Universidad de Guadalajara; c) out of the 70 *Phaseolus* wild and cultivated species that are distributed in Mexico, the Mexican germplasm banks have the seed of 28 wild species that are distributed throughout the country

from sea level to an altitude of 3000 m (**Table 7**). It should be considered that even though both wild and cultivated species exist, five species have already been domesticated in the region including *P. vulgaris*, *P. coccineus*, *P. lunatus*, *P. acutifolius* and *P. dumosus* [35, 87]. d) Finally, the genepools composed of wild species, landraces and heirlooms in the hands of farmers from different Mexican regions; a single farmer may usually hold from 1 to 3 landraces [81, 83]. Now, taking into account that there were 609,342 small family bean production units in 2008 [88], it can be estimated that there are currently 609,342 to 1,828,026 seed lots with a certain degree of differentiation induced by the handling that each farmer provides to his bean populations. As a consequence, each seed lot is designated as the unit of physical diversity that is shaped by all of the bean grains used by each farmer for the next crop, which is treated as independently reproducing a particular type of bean [89, 90]. The highest *P. vulgaris* genetic diversity, which is generally classified as the Mesoamerican, Jalisco and Durango races, is preserved in the fields of small Mexican farmers [2, 4, 14, 77, 91].

Phaseolus species¹ Phaseolus distribution by Mexican state

xanhtotrichus Hidalgo, Chiapas

vulgaris Most of the country

tuerckheimii Chiapas

ritensis Chihuahua, Durango

polymophus Aguascalientes, Coahuila, Durango, Guanajuato, Jalisco, Nuevo León

pluriflorus Durango, México, Jalisco, Michoacán, Morelos, Nayarit, Sinaloa

pedicellatus Guanajuato, Guerrero, Hidalgo, Jalisco, México, Michoacán, Morelos, Nayarit, Querétaro, San Luis

PotosÍ, Tamaulipas, Veracruz

pauciflorus Chihuahua, Durango, Guerrero, Jalisco, México, Michoacán, Morelos, Nayarit, Sinaloa, Sonora,

Zacatecas

parvulus Chihuahua, Durango, Nayarit, Sinaloa, Sonora, Zacatecas

oligospermus Chiapas

oaxacanus Oaxaca

nesonii Chiapas, Jalisco, México, Michoacán, Oaxaca, Zacatecas

neglectus Nuevo León, Tamaulipas

microcarpus Chiapas, Guanajuato, Durango, Guerrero, Jalisco, Michoacán, Oaxaca, Puebla

micranthus Jalisco, Michoacán, Nayarit, Sinaloa, Sonora

maculatus Aguascalientes, Chihuahua, Coahuila, Durango, Guanajuato, Hidalgo, Puebla, Querétaro, San Luis

PotosÍ, Sonora, Tlaxcala, Zacatecas

lunatus Baja California, Campeche, Chiapas, Colima, Guerrero, Jalisco, México, Michoacán, Morelos,

Nayarit, Oaxaca, Sinaloa, Tabasco, Tamaulipas, Veracruz, Yucatán

leptostachyus Chiapas. Chihuahua, Colima, Durango, Guanajuato, Guerrero, Hidalgo, Jalisco, México,

Michoacán, Morelos, Nayarit, Nuevo León, Oaxaca, Puebla, Querétaro, San Luis PotosÍ, Sinaloa,

Sonora, Tamaulipas, Veracruz, Zacatecas

jaliscanus Jalisco, Nayarit, Sinaloa, Michoacán

hintonii Oaxaca, Morelos, Michoacán

grayanus Chihuahua, Coahuila, Durango, San Luis PotosÍ, Sonora, Zacateca

glabellus Chiapas, Hidalgo, Oaxaca, Puebla, San Luis PotosÍ, Tamaulipas, Veracruz

filiformis Baja California, Chihuahua, Coahuila, Sonora

esperanzae Hidalgo, México, Michoacán, Puebla

coccineus Template regions from states of México, Chiapas, Oaxaca, Guerrero, Morelos, Puebla, Veracruz,

Tlaxcala, Hidalgo, Guanajuato, Michoacán, Jalisco, Nayarit, Zacatecas, Durango, Nuevo León,

Tamaulipas, Sinaloa

chiapasanus Chiapas, Oaxaca

albescens Jalisco, Michoacán

acutifolius Baja California, Chihuahua, Durango, Sonora, Sinaloa. Nayarit, Jalisco, Querétaro, Colima,

Coahuila, Guerrero, Michoacán, Oaxaca, Chiapas, Veracruz, Tabasco

<sup>1</sup>Species with seed available at the INIFAP germplasm banks, Universidad Autonoma Chapingo and/or Universidad de Guadalajara.

**Table 7.** Gene pools of wild species of *Phaseolus* distributed in Mexico [34, 73, 91].

## 5. Perspectives on the implementation of strategies for the participatory breeding of landraces at the community level

Common bean landraces are an important component of Mexican small-scale farms, and there are numerous landraces that are often highly variable in the plant, physiological, seed, biochemical, genetic and nutritional traits and which usually distinguished by local names or characters. The landraces have particular properties or reputational characteristics for adaptation to local climatic conditions and consumer demand for regional dishes.

The demand for seeds by local farmers depends on the market demand for each improved variety. Improved varieties of grains with light colours are regularly demanded by farmers in the north-central region (i.e., Flor de Mayo, Flor de Junio, Bayo, Cacahuate, Canario, Garbancillo, Mayocoba, Ojo de Cabra, Pinto and some others), and dark-coloured or black varieties (i.e., Jamapa, Negro, etc.) are less likely to be in demand. Small farmers in the south-central-southeastern communities, on the other hand, request a higher number of landraces than improved varieties because they farm plots with a great diversity of agroecological, orographic and altitudinal production niches where improved varieties do not usually thrive. Specific

genetic differences have been determined among the seed lots of farmers in the same community [80, 81], who thus provide a high genetic diversity grouped in three common bean races, which are the Mesoamerican, Jalisco and Durango, that are conserved *in situ* by small farmers [2, 4, 78].

Efforts to supply improved bean varieties to farmers who have their products sold in domestic and international markets are being made by INIFAP, research centres and universities. Such farmers can pay from \$20 to \$100 dls for the amount of seed required to sow a single hectare with a last generation variety or imports. Conversely, small farmers in the south, central and south-eastern regions of Mexico lack economic resources to buy the seeds of improved bean varieties and are more likely to supply themselves with their own seed or to borrow it from their neighbours in either the same community or nearby [81, 82, 92]. Therefore, decentralized plant breeding or a strategy different to the traditional scheme is required to improve bean landraces, which means that breeding programmes need to be either participatory or collaborative to implement *in situ* breeding with the cooperation of breeders and farmers or farmer communities to achieve local and regional objectives in the fields of local farmers. A relevant lack of genetic improvement programmes prevails in Mexico because there is also a lack of bean breeders.

Unique opportunities to use the gene sources of more than 20 wild species distributed throughout Mexico are offered by the many *Phaseolus* landraces and heirlooms and wild or cultivated germplasm genepools, even though the interspecific crossings have not yet been tested. There are also ways to break through the barriers that prevent crosses among species or any other gene transfer strategies of agronomic and biochemical-nutritional relevance among related or different species in terms of genetic divergences. These underutilized or underexplored opportunities require further study. Genetic markers help to both locate and identify specific groups of genes of agronomic and nutritional biochemistry importance, thus making the genetic selection more efficient. However, investment in laboratory infrastructure as well as equipment and human resources is still required to make assisted breeding with genetic markers a reality. Recent improvements include the generation of advanced lines with varying degrees of resistance to pests and diseases through interspecific hybridization [93].

Evidence of the nutritional and nutraceutical potential of landraces as protein sources (essential amino acids), carbohydrates, minerals and polyphenols (anthocyanins, flavonoids, phenols, carotenoids and some other compounds) with high antioxidant activity were previously above. Small farmers, in several cases, take direct advantage of landraces despite little knowledge of the enormous nutritional contribution that comes from the consumption of common bean landraces. The data generated in universities and research centres must be disseminated to consumers because of the decreasing tendency in *per capita* consumption in Mexico from 18.9 kg in 2000 to 10.2 kg/person/year in 2008 [85, 94]. Important progress was achieved by Welch et al. [61], Blair et al. [95] and Gelin et al. [96] with regards to common bean improvement with the selection of elite germplasm with high Zn and Fe contents. However, despite having a quantitative inheritance, such characters interact with the environment and crop management. The most remarkable outcomes were realized using germplasm from the Andes and Mesoamerica.

One challenge for common bean breeding is the generation of improved varieties, which requires the exploitation of genetic variability and the application of local knowledge. At local and regional levels, a farmer is aware that genotypes or landraces respond favourably to abiotic and biotic stresses, including future scenarios of climate change. As previously reported, most breeding for drought resistance has been within the Mesoamerican gene pool and based on grain yield under stress. The sources for drought resistance originated from Jalisco and Durango, Mexico [97]. The impacts of both abiotic and biotic stresses on the common bean crop are influenced by interactions with other environmental components, such as soil texture characteristics, organic matter content, the degree to which aggregate stability affects water infiltration, soil water-holding capacity, and the ability of the roots to acquire moisture and nutrients.

The highest phenotypic and genetic diversity of the landraces is in the custody and preserved in the plots, backyards and homes of small farmers in Mexico. Such self-generated seed producers are able to exchange this diversity among neighbours and relatives who require only small quantities, which is a different scheme than that employed by seed companies or institutions that provide improved seed varieties because the demand in the communities is lower than the minimum required by a business aiming to multiply the improved varieties. Furthermore, the latter are not always adapted to the agroecological niches of small traditional producers, so the local seed exchange systems become the only sources of supply for small farmers, who require different breeding strategies than those used in commercial agriculture.

#### 6. Conclusions

To understand the diversity of common bean landraces, to take advantage of the nutritional value of the grain, and to promote strategies for on-farm conservation and utilization, it is necessary to characterize and evaluate the phenotypic and genetic variation managed by traditional farmers, which provides us with a better understanding of the dynamic and structure of cultivated populations. The farmers modify landrace diversity through management practices in accordance with the diverse reasons or criteria used to satisfy their food needs, the agroecological production conditions, cultural factors and, sometimes, market demands.

The results of this study showed that two patterns of diversity in the common bean landraces can be distinguished in Mexico in terms of the geographic area being represented; at the level of states and regions within a state, the landraces are defined by the agromorphological characteristics and chemical composition of the grain, such as the contents of minerals, flavonoids, polyphenols and antioxidant activity as well as grain colour indexes (L\*, chrome and hue). The agroecological conditions of cultivation and farm management influence the high variability in the agromorphological and chemical composition of the grain in the common bean landraces.

In each collection of the evaluated common bean landraces, populations were detected with high agronomic and grain composition potential. For example, there were populations with a high number of grains and yield per plant and/or populations with high contents of microand macro-elements, polyphenols, flavonoids and antioxidant activity within each level of diversity represented, the Mexican states and the regions in the state of Oaxaca. Therefore, there is germplasm available at both diversity levels to start a breeding programme at the national level or for on-farm seed selection. In addition, different populations were identified with a dual purpose, the production of both green and dry beans.

In developing countries such as Mexico, consumer preferences are changing towards a decrease in the consumption of common beans, but contradictorily, the incidence of diabetes, obesity and others chronic degenerative diseases is increasing in the population. Therefore, in countries with the major genetic diversity of the species, the common bean is losing its social role. Currently, different researchers are publishing articles demonstrating the protective effect of green or dry beans in the prevention of diverse diseases, including cancer, and other research groups are demonstrating the functional properties. However, there is scarce or no research oriented towards solving the social problem of malnutrition, which is also associated with the reduction in the information available to consumers and non-experts. Today, it is not enough to demonstrate that high genetic diversity exists in common beans with the accompanying nutritional and nutraceutical potential; we must test its utility to solve social problems.

#### Acknowledgements

The authors are grateful for the financial support provided by the National Polytechnic Institute (project nos. 1636 and 1752); CONACYT-Ciencia Basica (project no. 181756); and COFAA-IPN, EDI-IPN, and S.N.I. fellows.

#### **Author details**

José Luis Chávez-Servia<sup>1\*</sup>, Elena Heredia-García<sup>2</sup>, Netzahualcoyotl Mayek-Pérez<sup>3</sup>, Elia N. Aquino-Bolaños<sup>4</sup>, Sanjuana Hernández-Delgado<sup>3</sup>, José C. Carrillo-Rodríguez<sup>5</sup>, Homar R. Gill-Langarica<sup>3</sup> and Araceli M. Vera-Guzmán<sup>1</sup>

- \*Address all correspondence to: jchavezs@ipn.mx
- 1 National Polytechnic Institute, CIIDIR-Oaxaca, Mexico
- 2 National Institute of Forest, Agricultural and Livestock Research (INIFAP), Experimental Station-El Bajio, Celaya, Mexico
- 3 National Polytechnic Institute, Center of Genomic Biotechnology, Reynosa, Mexico
- 4 Basic Sciences Institute-Universidad Veracruzana, Jalapa, Mexico
- 5 Technologic Institute of the Oaxaca Valley, Oaxaca, Mexico

#### References

- [1] Singh BD, Gutierrez JA, Molina A, Urrea C, Gepts P. Genetic diversity in cultivated common bean: II. Marker-based analysis of morphological and agronomic traits. Crop Science. 1991a;31:23–29. DOI: 10.2135/cropsci1991.0011183X003100010005x
- [2] Singh BD, Gepts P, Debouck DG. Races of common bean (*Phaseolus vulgaris*, Fabaceae). Economic Botany. 1991b;45:379–396. DOI: 10.1007/BF02887079.
- [3] Papa R, Gepts P. Asymmetry of gene flow and differential geographical structure of molecular diversity in wild and domesticated common bean (*Phaseolus vulgaris* L.) from Mesoamerica. Theoretical and Applied Genetics. 2003;106:239–250. DOI: 10.1007/s00122-002-1085-z.
- [4] Bitocchi E, Nanni L, Bellucci E, Rossi M, Giardini A, Zeuli PS, Logozzo G, Stougaard J, McClean P, Attene G, Papa R. Mesoamerican origin of the common beans (*Phaseolus vulgaris* L.) is revealed by sequence data. In: Proceedings of the National Academy of Sciences of the USA; 2012. 109:E788–E796.
- [5] Angioi SA, Rau D, Attene G, Nanni L, Bellucci E, Logozzo G, Negri V, Spagneoletti-Zeuli PL, Papa R. Beans in Europe: origin and structure of the European landraces of *Phaseolus vulgaris* L. Theoretical and Applied Genetics. 2010;121:829–843. DOI: 10.1007/ s00122-010-1353-2
- [6] Asfaw A, Blair MW, Almekinders C. Genetic diversity and population structure of common bean (*Phaseolus vulgaris* L.) landraces from the East African highlands. Theoretical and Applied Genetics. 2009;120:1–12. DOI: 10.1007/s00122-009-1154-7
- [7] Zhang X, Blair MW, Wang S. Genetic diversity of Chinese common bean (*Phaseolus vulgaris* L.) landraces accessed with simple sequence repeat markers. Theoretical and Applied Genetics. 2008;117:629–640. DOI: 10.1007/s00122-008-0807-2.
- [8] Kumar V, Sharma S, Sharma AK, Kumar M, Sharma S, Malik S, Singh KP, Sanger RS, Bhat RS. Genetic diversity in indicant common bean (*Phaseolus vulgaris* L.) using random amplified polymorphic DNA markers. Physiology and Molecular Biology of Plants. 2008;14:383–387. DOI:
- [9] Camacho TC, Maxted N, Scholten M, Ford-Lloyd B. Defining and identifying crop landraces. Plant Genetic Resources: Characterization and Utilization. 2006;3:373–384. DOI: 10.1079/PGR200591
- [10] Arenas WC, Cardozo CI, Baena M. Analysis of seed systems in Latin American countries. Acta Angronomica 2015;64:223–229. DOI: http://dx.doi.org/10.15446/ acag.v64n3.43985
- [11] GRAIN. New mega-treaty in the pipeline: what doses RCEP means for farmers' seeds in Asia? GRAIN, 07 March 2016. DOI: URL:/e/5405

- [12] Blair MW, Soler A, Cortés AJ. Diversification and population structure in common beans (*Phaseolus vulgaris* L.). PLoS One 2012;7:e49488. DOI: 10.1371/journal-pone. 0049488
- [13] Piergiovanni AR, Lioi L. Intalian common bean landraces: history, genetic diversity and seed quality. Diversity. 2010;2:837–862. DOI: 10.3390/d2060837
- [14] Hernández-López VM, Vargas-Vásquez MLP, Muruaga-Martínez JS, Hernández-Delgado S, Mayek-Pérez N. Origin, domestication and diversification of common beans: advances and perspectives. Revista Fitotecnia Mexicana. 2013;36:95–104.
- [15] Bermeo A, Couturier S, Galeana PM. Conservation of traditional smallholder cultivation systems in indigenous territories: Mapping land availability for milpa cultivation in the Huasteca Poblana, Mexico. Applied Geography. 2014;53:299–310. DOI: 10.1016/j.apgeog.2014.06.003.
- [16] Boege E. The Biocultural Patrimony of the Indigenous Villages from Mexico. Toward *in situ* conservation of the biodiversity and agrobiodiversity in the indigenous territories. Instituto Nacional de Antropología e Historia y Comisión Nacional para el Desarrollo de los Pueblos Indígenas, Mexico, D.F.; 2010. 342 p.
- [17] Gorenflo LJ, Romaine S, Mittermeier RA, Walker-Painemilla K. Co-occurrence of linguistic and biological diversity in biodiversity hotspots and high biodiversity wilderness areas. In: Proceedings of National Academy of Science of the USA; 2002. 109:8032–8037.
- [18] Leterme P. Recommendations by health organizations for pulse consumption. British Journal of Nutrition. 2002;88:S239–S242.
- [19] Leterme P, Muñoz LC. Factors influencing pulse consumption in Latin America. British Journal of Nutrition. 2002;88:S251–S254.
- [20] Aparicio-Fernández X, García-Gasca T, Yousef GG, Lila MA, González-de Mejía E, Lorca-Piña G. Chemopreventive activity of polyphenolics from black Jamapa bean (*Phaseolus vulgaris* L.) on HeLa and HaCaT Cells. Journal of Agricultural and Food Chemistry. 2006;54:2116–2122. DOI: 10.1021/jf052974m.
- [21] Reynoso-Camacho E, Ramos-Gomez M, Loarca-Pina, G. Bioactive components in common beans (*Phaseolus vulgaris* L.). In: Guevara-González RG, Torres-Pacheco I, editors. Advances in Agricultural and Food Biotechnology. Research Signpost, Kerala, India; 2006. 217–236.
- [22] Hernández-Saavedra A, Mendoza-Sánchez M, Hernández-Montiel HL, Guzmán-Maldonado HS, Loarca-Piña GF, Salgado LM, Reynoso-Camacho R. Cooked common beans (*Phaseolus vulgaris*) protect against β-cell damage in streptozotocin-induced diabetic rats. Plant Foods for Human Nutrition. 2013;68:207–212.

- [23] Suárez-Martínez SE, Ferriz-Martínez RA, Campos-Vega E, Elton-Punete JE, de la Torre-Carbot K, García-Gasca T. Bean seeds: leading nutraceutical source for human health. CyTA-Journal of Food. 2015: DOI: 10.1080/19476337.2015.1063548.
- [24] Blair MW, González LF, Kimani PM, Butare L. Genetic diversity, inter-gene pool introgression and nutritional quality of common bean (Phaseolus vulgaris L.) from Central Africa. Theoretical and Applied Genetics. 2010;121:237–248. DOI: 10.1007/ s00122-010-1305-x
- [25] FAOSTAT. Production by crops and country 2013: Dry beans [Internet]. 2013. Statistics Division, Food and Agriculture Organization of the United Nations. Rome, Italy. Available from: http://faostat3.fao.org/download/Q/QC/E [accessed: 2015-11-28].
- [26] Service of Agro-food and Fishing Information (SIAP). Statistics of Agricultural production 2014 in Mexico [Internet]. 2015. Servicio de Información Agroalimentaria y Pesquera (SIAP), Secretaria de Agricultura, Ganadería, Desarrollo Rural, Pesca y Alimentación (SAGARPA). Mexico, D.F. Available from: http://www.siap.gob.mx/ cierre-de-la-produccion-agricola-por-cultivo/ [accessed: 2015–11–28].
- [27] Aguirre-Arenas J, Escobar-Pérez M, A. Chávez-Villasana A. Evaluation of the food consumption and nutrition in four rural communities. Salud Pública en México 1998;40:398-407.
- [28] Espinosa-Pérez EN, Ramírez-Vallejo P, Crosby-Galván MM, Estrada-Gómez JA, Lucas-Florentino B, Chávez-Servia JL. Classification of common dry bean landraces from the south-center of Mexico by seed morphology. Revista Fitotecnia Mexicana. 2015;29:29-38.
- [29] Khattab RY, Arnfield SD, Nyachoti CM. Nutritional quality of legume seeds as affected by some physical treatments, part 1: protein quality evaluation. LWT-Food Science and Technology. 2009;42:1107–1112. DOI: 10.1016/j.lwt.2009.02.009
- [30] Campos-Vega R, Loarca-Piña G, Oomah BD. Minor components of pulses and their potential impact on human health. Food Research International. 2010;43:461–482. DOI: DOI: 10.1016/j.foodres.2009.09.004
- [31] Boye J, Zare F, Pletch A. Pulse proteins: processing characterization, functional properties and applications in food and feed. Food Research International. 2010;43:414-431. DOI: 10.1016/j.foodres.2009.09.003
- [32] Móller BSF, Pappas GJ, Valdisser PAMR, Coelho GRC, de Menezes IPP, Abreu AG, Borba TCO, Sakamoto T, Brondani C, Barros EG, Vianello RP. An operational SNP panel integrated to SSR marker for the assessment of genetic diversity and population structure of the common bean. Plant Molecular Biology Reporter. 2015;33:1697–1711. DOI: 10.1007/s11105-015-0866-x
- [33] Bitocchi E, Bellucci E, Giardiani A, Rau D, Rodriguez M, Biagetti, Santilocchi R, Spagneoletti-Zeuli PL, Logozzo, Attene G, Nanni L, Papa R. Molecular analysis of the

- parallel domestication of the common bean (Phaseolus vulgaris) in Mesoamerica and the Andes. New Phytologist. 2013;197:300–313. DOI: 10.1111/j.1469-8137.2012.04377.x
- [34] Lépiz R, Ramírez D. The Wild Relatives of Common Beans in the Western of Mexico. Universidad de Guadalajara, México; 2010. 64 p.
- [35] Lépiz R, López JJ, Sánchez JJ, Santacruz-Ruvalcaba F, Nuño R, Rodríguez E. Morphological traits of cultivated, wild and weedy forms in climbing common bean. Revista Fitotecnia Mexicana. 2010;33:21-28.
- [36] Vargas-Vázquez MLP, Muruaga-Martínez JS, Pérez-Herrera P, Gill-Langarica HR, Esquivel-Esquivel G, Martínez-Damián MA, Rosales-Serna R, Mayek-Pérez N. Morphoagronomic characterization of the INIFAP core collection of the cultivated from common bean. Agrociencia. 2008;42:787–797.
- [37] Vidal-Barahona A, Lagunes-Espinoza LC, Valadez E, Ortiz-García CF. Morphological and molecular variability among native and commercial cultivars of black bean in Tabasco, Mexico. Revista Fitotecnia Mexicana. 2006;29:273–281.
- [38] Muñoz-Velázquez EE, Rubio-Hernández D, Bernal-Lugo I, Garza-García R, Jacinto-Hernández C. Characterization of native bean genotypes from the state of Hidalgo based on its grain quality. Agricultura Técnica en México. 2009;35:426–435.
- [39] Salinas-Moreno Y, Rojas-Herrera L, Sosa-Montes E, Pérez-Herrera P. Anthocyanin composition in black bean (Phaseolus vulgaris L.) varieties grown in Mexico. Agrociencia. 2005;39:385-394.
- [40] Espinosa-Alonso LG, Lygin A, Widholm JM, Valverde ME, Paredes-López O. Polyphenols in wild and weedy Mexican common beans (Phaseolus vulgaris L.). Journal of Agricultural and Food Chemistry. 2006;54:4436-4444. DOI: 10.1021/jf060185e.
- [41] Scarano D, Rubio F, Ruiz JJ, Rao R, Corrado G. Morphological and genetic diversity among and within common bean (Phaseolus vulgaris L.) landraces from the Campania region (Southern Italy). Scientia Horticulturae. 2014;180:72–78. DOI: 10.1016/j.scienta. 2014.10.013.
- [42] Ceylan A, Necip Öcal N, Mikail Akbulut M. Genetic diversity among the Turkish common bean cultivars (Phaseolus vulgaris L.) as assessed by SRAP, POGP and cpSSR markers. Biochemical Systematics and Ecology. 2014;54:219-229. DOI: 10.1016/j.bse. 2014.01.014.
- [43] Rivera A, Roselló S, Casañas F. Seed curvature as a useful marker to transfer morphologic, agronomic, chemical and sensory traits from Ganxet common bean (Phaseolus vulgaris L.). Scientia Horticulturae. 2015;197:476–482.DOI: 10.1016/j.scienta.2015.10.006.
- [44] Ramírez-Pérez AR, Díaz-Ruiz R, Jacinto-Hernández C, Paredes-Sánchez JA, Garza-García R. Diversity of native beans from different regions of the state of Puebla. Revista Mexicana de Ciencias Agrícolas. 2012;3:467–480.

- [45] Cruz-Balarezo J, Camarena-Mayta F, Pierre-Baudoin J, Huaringa-Joaquín A, Blas-Sevillano R. Agromorphological evaluation and molecular characterization of ñuña (*Phaseolus vulgaris* L.). IDESIA (Chile), 2010;27:29–40.
- [46] Paredes M, Becerra V, Tay J. Inorganic nutritional composition of common beans (*Phaseolus vulgaris* L.) genotypes race Chile. Chilean Journal of Agricultural Research. 2009;69:486–495.
- [47] Prolla IRD, Garcia-Barbosa R, Veeck APL, Augusti PR, da Silva LP, Ribeiro ND, Emanuelli T. Cultivar, harvest year and storage conditions affecting nutritional quality of common beans (*Phaseolus vulgaris* L.). Ciência e Tecnologia de Alimentos. 2010;30(Supl. 1): 96–102. DOI: 10.1590/S0101-20612010000500016.
- [48] Guzmán SH, Acosta JA, Álvarez-Muñoz MA, García-Delgado S, Loarca-Piña G. Food quality and nutraceutical potential of bean (*Phaseolus vulgaris* L.). Agricultura Técnica en México. 2002;28:159–173.
- [49] Barampama Z, Simard RE. Effects of soaking, cooking and fermentation on composition, in-vitro starch digestibility and nutritive value of common beans. Plant Foods for Human Nutrition. 1995;48:349–365. DOI: 10.1007/BF01088494.
- [50] Reynoso R, Ríos MC, Torres I, Acosta JA, Palomino AC, Ramos M, González E, Guzmán SH. Common bean (*Phaseolus vulgaris* L.) consumption and its effects on colon cancer in Sprague-Dawley rats. Agricultura Técnica en México. 2007;33:43–52.
- [51] Solano-Cervantes F, Díaz-Ruíz R, Jacinto-Hernández J, Aguirre-Álvarez L, Huerta-de la Peña A. Agricultural practices, morphologic, proteinic and culinary description of the grain of beans cultivars sowed in the region of Tlatzala, Guerrero. Ra Ximhai. 2009;5:187–199.
- [52] Santalla M, Fueyo MA, Rodino AP, Montero I, de Ron AM. Breeding for culinary and nutritional quality of common bean (*Phaseolus vulgaris* L.) in intercropping systems with maize (*Zea mays* L.). Biotechnology, Agronomy and Society and Environment. 1999;3:225–229.
- [53] Moraghan JT, Grafton K. Genetic diversity and mineral composition of common bean seed. Journal of the Science of Food and Agriculture. 2001;81:404–408. DOI: 10.1002/1097-0010(200103)81:4<404::AID-JSFA822>3.0.CO;2-H.
- [54] Beebe S, Gonzalez A, Rengifo J. Research on trace minerals in the common bean. Food and Nutrition Bulletin. 2000;21:387–391. DOI: 10.1177/156482650002100408.
- [55] Guzmán-Maldonado SH, Acosta-Gallegos J, Paredes-López O. Protein and mineral content of a novel collection of wild and weedy common bean (*Phaseolus vulgaris* L.). Journal of the Science of Food and Agriculture. 2000;80:1874–1881. DOI: 10.1002/1097-0010(200010)80:13<1874::AID-JSFA722>3.0.CO;2-X.

- [56] Bidoli E, Talamini R, Bosetti C, Negri E, Maruzzi D, Montella M, Franceschi S, La Vecchia C. Macronutrients, fatty acids, cholesterol and prostate cancer risk. Annals of Oncology. 2005;16:152–157. DOI: 10.1093/annonc/mdi010.
- [57] Campos-Vega R, Loarca-Piña G, Oomah BD. Minor components of pulses and their potential impact on human health. Food Research International. 2010;43:461–482. DOI: 10.1016/j.foodres.2009.09.004.
- [58] Welch RM. Linkages between trace elements in food crops and human health. In: Alloway BJ, editor. Micronutrients Deficiencies in Global Crop Production. Springer Netherlands, Heidelberg, Germany; 2008. p. 287–309.
- [59] Gouveia CSS, Freitas G, de Brito JH, Slaski JJ, Pinheiro-de-Carbalho MAA. Nutritional and mineral variability in 52 accessions of common bean varieties (*Phaseolus vulgaris* L.) from Madeira Island. Agricultural Sciences. 2014;5:317–329. DOI: 10.4236/as. 2014.54034.
- [60] Welch RM, Graham RD. Breeding for micronutrients in staple food crops from human nutrition perspective. Journal of Experimental Botany. 2004;55:353–364. DOI: 10.1093/jxb/erh064.
- [61] Welch RM, House WA, Beebe S, Cheng Z. Genetic selection for enhanced bioavailable levels of iron in bean (*Phaseolus vulgaris* L.) seeds. Journal of Agricultural and Food Chemistry. 2000;48:3576–3580. DOI: 10.1021/jf0000981.
- [62] Teixeira RKS, Lima DC, Abreu AFB, Ramalho MAP. Implications of early selection for grain color on iron and zinc content and productivity of common beans. Plant Breeding. 2015;134:193–196. DOI: 10.1111/pbr.12241.
- [63] Golam-Masum-Akond ASM, Khandaker L, Berthold J, Gates L, Peters K, Delong H, Hossain K. Anthocyanin, total polyphenols and antioxidant activity of common bean. American Journal of Food Technology. 2011;6: 385–394. DOI: 10.3923/ajft.2011.385.394.
- [64] Tsuda T, Watsnabe M, Ohshima K, Norinobu S, Choi S, Kawakishi S, Osawa T. Antioxidative activity of the anthocyanin pigments cyaniding 3-O-β-D-glucoside and cyaniding. Journal of Agricultural and Food Chemistry.1994;42: 2407–2410. DOI: 10.1021/jf00047a009.
- [65] Xu BJ, Yuan SH, Chang SKC. Comparative analyses of phenolic composition, antioxidant capacity, and color of cool season legumes and other selected food legumes. Journal of Food Science. 2007;72:S167–S177. DOI: 10.1111/j.1750-3841.2006.00261.x.
- [66] Choung M, Choi B, An Y, Chu Y, Cho Y. 2003. Anthocyanin profile of Korean cultivated kidney bean (*Phaseolus vulgaris* L.). Journal of Agricultural and Food Chemistry. 2003;51: 7040–7043. DOI: 10.1021/jf0304021.
- [67] Dzomba P, Togarepi E, Mupa M. Anthocyanin content and antioxidant activities of common bean species (*Phaseolus vulgaris* L.) grown in Mashonaland Central, Zim-

- babwe. African Journal of Agricultural Research. 2013;8:3330-3333. DOI: 10.5897/ AJAR12.225.
- [68] Xu B, Chang SKC. Total phenolic, phenolic acid, anthocyanin, flavan-3-ol, and flavonol profiles and antioxidant properties on pinto and black beans (Phaseolus vulgaris L.) as affected by thermal processing. Journal of Agricultural and Food Chemistry. 2009;57:4754–4764. DOI: 10.1021/jf900695s.
- [69] Boateng J, Verghese M, Walker LT, Ogutu S. Effect of processing on antioxidant contents in selected dry beans (Phaseolus spp. L.). LWT-Food Science and Technology. 2008;41:1541–1547. DOI: 10.1016/j.lwt.2007.11.025.
- [70] Oomah BD, Cardador-Martínez A, Loarca-Piña G. Phenolics and antioxidative activities in common beans (Phaseolus vulgaris L.). Journal of the Science of Food and Agriculture. 2005;85:935–942. DOI: 10.1002/jsfa.2019.
- [71] Romero-Arenas O, Damian MA, Rivera JA, Baez A, Huerta M, Cabrera E. The nutritional value of beans (Phaseolus vulgaris L.) and its importance for feeding of rural communities in Puebla-Mexico. International Research Journal of Biological Science. 2013;2:59–65.
- [72] Rocha-Guzman NE, Gallegos-Infante JA, González-Laredo RF, Cardoza-Cervantes V, Reynoso-Camacho R, Ramos-Gomez M, García-Gasca T, de-Anda-Salazar A. Evaluation of culinary quality and antioxidant capacity for Mexican common beans (Phaseolus vulgaris L.) canned in pilot plant. International Food Research Journal. 2013;20:1087– 1093.
- [73] Hernández-Delgado S, Muruaga-Martínez JS, Vargas-Vázquez MLP, Martínez-Mondragón J, Chávez-Servia JL, Gill-Lagarica HR, Mayek-Pérez N. Advances in genetic diversity analysis of *Phaseolus* in Mexico. In: Caliskan M, Oz GC, Kavakli IH, Ozcan B editors. Molecular Approaches to Genetic Diversity. Vol. 1, InTech, Rijeka, Croacia; 2015. p. 47-73. DOI: 10.5772/60029.
- [74] Freytag GF, Debouck DG. Taxonomy, distribution, and ecology of the genus *Phaseolus* (Leguminosae-Papilionoidea) in North America, Mexico, and Central America. Botanical Research Institute of Texas, Forth Worth, TX, USA; 2002. 298 p.
- [75] Wilkes G. Corn, strange and marvelous: But is a definitive origin known. In: Smith, editor. Corn: Origin, History, Technology, and Production. John Wiley & Sons, New Jersey, USA; 2004. 3–63.
- [76] Montes-Hernandez S, Eguiarte LE. Genetic structure and indirect estimates of gene flow in three taxa of Cucurbita (Cucurbitaceae) in western Mexico. American Journal of Botany. 2002;89:1156–1163. DOI: 10.3732/ajb.89.7.1156.
- [77] Kwak M, Kami JA, Gepts P. The putative Mesoamerican domestication center of Phaseolus vulgaris is located in the Lerma-Santiago basin of Mexico. Crop Science. 2009;49:554–563. DOI: 10.2135/cropsci2008.07.0421.

- [78] Ferreira JJ, Alvarez E, Fueyo MA, Roca A, Giraldez R. Determination of the outcrossing rate of *Phaseolus vulgaris* L. using seed protein markers. Euphytica. 2000;113:259–263. DOI: 10.1023/A:1003907130234.
- [79] Ibarra-Perez FJ, Ehdaie B, Waines JG. Estimation of outcrossing rate in common bean. Crop Science. 1997;37:60–65. DOI: 10.2135/cropsci1997.0011183X003700010009x.
- [80] Worthington M, Soleri D, Aragón-Cuevas F, Gepts P. Genetic composition and spatial distribution of farmer-managed Phaseolus bean planting: An example from a village in Oaxaca, Mexico. Crop Science. 2012;52:1721–1735. DOI: 10.2135/cropsci2011.09.0518.
- [81] Soleri D, Worthington M, Aragón-Cuevas F, Smith SE, Gepts P. Farmers' varietal identification in a reference sample of local Phaseolus species in the Sierra Juárez, Oaxaca, Mexico. Economic Botany. 2013;67:283–298. DOI: 10.1007/s12231-013-9248-1.
- [82] Castiñeras L, Cristóbal R, Pinedo R, Collado L, Arias L. Seed supply networks and limitations from the informal system. In: Hermann M, Amaya K, Latournerie L, Castiñeras L, editors. How farmers preserve their seeds in the humid tropics of Mexico, Cuba, and Peru?, Experiences in a research project on informal seed systems. Bioversity International, Rome, Italy; 2009. p.73–83.
- [83] Latournerie L, Yupit EC, Tuxill J, Mendoza M, Arias LM, Castañón G, Chavez-Servia JL. Traditional systems of seed bean and squash storage in Yaxcaba, Yucatan. Revista Fitotecnia Mexicana. 2005;28:47–53.
- [84] Brown CH. Prehistoric chronology of the common bean in the new world: The linguistic evidence. In: Staller JE, Carrasco MD, editors. Pre-Columbian Fooways: Interdisciplinary Approaches to Food, and Markets in Ancient Mesoamerica. Springer Science, New York, USA; 2010.273-291. DOI: 10.1007/978-1-4419-0471-3\_11.
- [85] Angioi SA, Desiderio F, Rau D, Bitocchi E, Attene G, Papa R. Development and use of chloroplast microsatellites in *Phaseolus* spp. and other legumes. Plant Biology 2009;11:598-612. DOI: 10.1111/j.1438-8677.2008.00143.x.
- [86] National Service of Inspection and Certification of Seeds (SNCS). National Catalog of Plant Varieties 2014. Secretaria de Agricultura, Ganadería, Desarrollo Rural, Pesca y Alimentación (SAGARPA), Mexico D.F.; 2014. 82 p.
- [87] Delgado-Salinas A, Bibler R, Lavin M. Phylogeny of the genus *Phaseolus* (Leguminosae): A recent diversification in an ancient landscape. 2006;31:779–791. DOI: http:// dx.doi.org/10.1600/036364406779695960.
- [88] González-Estrada A. Estimation of the agrarian and economic structures of corn and bean production in Mexico. Revista Mexicana de Economía Agrícola y de los Recursos Naturales. 2009;2:7–29.
- [89] Louette D, Charrier A, Bethaud J. In situ conservation of maize in Mexico: Genetic diversity and maize seed management in a traditional community. Economic Botany. 1997;51:20-38. DOI: 10.1007/BF02910401.

- [90] Díaz LM, Blair MW. Race structure within Mesoamerican gene pool of common bean (*Phaseolus vulgaris* L.) as determined by microsatellite markers. Theoretical and Applied Genetics. 2006;114:143–154. DOI: 10.1007/s00122-006-0417-9.
- [91] López JL, Ruiz JA, Sánchez JJ, Lépiz R. Climatic adaptation of 25 species of wild bean (*Phaseolus* spp) in Mexico. Revista Fitotecnia Mexicana. 2005;28:221–230.
- [92] Latournerie L, Moreno V, Fernández L, Pinedo R, Tun JM, Tuxill J. Traditional system of seed storage: Importance and implications for the agrobiodiversity conservation. In: Hermann M, Amaya K, Latournerie L and L. Castiñeras L, editors. How farmers preserve their seeds in the humid tropics of Mexico, Cuba, and Peru?, Experiences in a research project on informal seed systems. Bioversity International, Rome, Italy; 2009. p. 61–72.
- [93] Beaver JS, Osorno JM. Achievements and limitations of contemporary common bean breeding using conventional and molecular approaches. Euphytica. 2009;168:145–175. DOI: 10.1007/s10681-009-9911-x.
- [94] Sangerman-Jarquín DM, Acosta-Gallegos JA, Schwenstesius-de-Rindermann R, Damian-Huato MA, Larqué-Saavedra BS. Considerations and social importance of the bean crop in Central Mexico. Revista Mexicana de Ciencias Agrícolas. 2010;1:363–380.
- [95] Blair MW, Astudillo C, Beebe S. Analysis of nutritional quality traits in an Andean recombinant inbred line population. Annual Report of Bean Improvement Cooperative. 2005;48:52–53.
- [96] Gelin JR, Forster S, Grafton KF, McClean PE, Rojas-Cifuentes GA. Analysis of seed Zn and other minerals in a recombinant inbred population of navy bean (*Phaseolus vulgaris* L.). Crop Science. 2007;47:1361–1366.
- [97] Teran H, Singh SP. Comparison of sources and lines selected for drought resistance in common bean. Crop Science. 2002;42:64–70.



# IntechOpen

IntechOpen