# Stability of patterns of behavior in the butterfly technique of the elite swimmers

Hugo Louro <sup>1,2</sup>, António J. Silva <sup>2,3</sup>, Teresa Anguera <sup>2,4</sup>, Daniel A. Marinho <sup>2,5</sup>, Conceição Oliveira <sup>2,4</sup>, Ana Conceição <sup>1,2</sup> and Jorge Campaniço <sup>2,3,4</sup>

<sup>1</sup> Sports Sciences School of Rio Maior, Polytechnic Institute of Santarém, Portugal, <sup>2</sup> Centre of Research in Sports, Health and Human Development, Vila Real, Portugal, <sup>3</sup> University of Trás-os-Montes and Alto Douro, Department of Sport Sciences, Exercise and Health, Vila Real, Portugal, <sup>4</sup> University of Barcelona, Barcelona, Spain, <sup>5</sup> University of Beira Interior, Department of Sport Sciences, Covilhã, Portugal

#### Abstract

The purpose of this study was to find patterns in the butterfly swimming technique, with an adaptation of the Behavioral Observation System Tech. This, as an instrument for ad-hoc qualitative analysis, enables the study of the stability of the technical implementation. When used in the training of swimmers, analysis can reduce the variability of behavioral tuning swimming technique. Through the analysis of temporal patterns (T-pattern) and a sequence of five cycles running at hand maximum speed, the behavior of four technical Portuguese elite swimmers, with a record of 259 alphanumeric codes and a total of 160 configurations, were studied. The structure of the original instrument, based on a mixed system of categories and formats Field, can record technical features, observed during the execution of hand cycles. The validity was ensured through the index of intra-observer reliability (95%) and inter-observer accuracy (96%). To detect patterns in each swimmer, the Theme 5.0 software was used, which allowed to identify the stable structures of technical performance within a critical interval of time (p < 0.05) - t-patterns. The patterns were different, adjusting to the characteristics of technical implementation of the swimmers. It was found that the swimmer can create settings with different levels of structure complexity, depending on the implementation of changes within the hand cycle. Variations of codes in each configuration obtained using the SOCTM, allowed determining the differences between swimmers. However, the records showed a clear behavioral similarity when comparing the result with a general pattern of the butterfly technique. The potential quality of this instrument seems to be important due to the patterns obtained from a temporal sequence.

Key words: Technical analysis, patterns, butterfly, chronology.

## Introduction

The sports technique aimed to achieve an optimum resolution of the tasks of competition in a particular sport (Grosser and Neumaier, 1986). It is defined as a rational process, appropriate and economic, for a sport result (Bompa, 1983; 1990). Generally, it is described by a set of characteristics and dynamics of cinematic form: verbal, graphic design, mathematics, biomechanics, anatomy, functional, or other.

To analyze the sport movements of a swimmer, the level of swimming in a cinematic perspective and in terms of technical effectiveness should be carried-out (Barbosa et al., 2008; Marinho et al., 2009). Thus, we have to take into account the differences between the model and the individual response (Counsilman, 1968; Campaniço et al., 2006). In this context, we must also remember that the stagnation in technical (Knapp, 1980), stems from the acquisition of engines weak habits that the swimmer use to achieve the proposed objective in terms of efficiency, are not the most profitable and efficient.

The butterfly technique is characterized by models and variants identified (Colman and Persyn 1993; Persyn et al., 2000; Silva and Alves, 2000). These models can be observed, described and analyzed with high accuracy compared to existing technological resources. The demand of the particular hand champions, so often discussed in technical terms in the scientific community, is the main reason why the procedures used in this study can be used to know the actual reason for its success.

Persyn et al. (2000) compared and characterized the main variants of the butterfly technique in wave and flat styles, accurately defining the phases and sub-phases in each cycle of swimming. Silva and Alves (2000) reinforced some aspects of the new variants associated to wave criteria, focusing in particular on the importance of lumbar hyper-extension and torso arched position. Sanders et al. (1995), Sanders (1996), Scheihauf et al. (1988), Togashi and Nomura (1992), Mason et al. (1992), Maglischo (2003), Barbosa et al. (2003), Barbosa et al. (2005), Silva and Alves (2000), Platonov (2005), Chollet et al. (2005) confirm the technical standard as a typical set of actions: (i) position of the body wave, (ii) action of the upper limbs, (iii) ascending and descending action of the lower limbs, (iv) coordination between actions of the upper and lower limbs and, (v) coordination between these and the breathing action.

The observational methodology, particularly as a strategy of scientific method, used for analyzing the behaviour situation, involves the fulfilment of an ordered series of tasks to collect and process data (Sackett, 1978; Bakeman and Gottman, 1989; Anguera 1993; Anguera et al., 2001). In swimming, we can note the importance of such scientific procedures to study the technical performance (Campaniço et al., 2006; Oliveira et al., 2006; Cardoso et al., 2008; Louro et al., 2009a).

According to Anguera et al. (2001), there are advantages in using this method because not only can the user take the procedures of the laboratory into the field, but also can provide data without interfering with or manipulating the behaviour of the observed subjects. To examine the technical performance (Campaniço and Anguera, 2001), using the observation as a tool for coding (Anguera and Blanco-Villaseñor, 2003), one must: (i) isolate the object of observation, (ii) create a system suitable for the purpose of research, (iii) develop criteria and specifications in relation to the observed behaviour (categories and formats of the field), (iv) involve a process of rating and measurement and, (v) ensure and validate the instrument of observation.

In this context, the objective of this study was to introduce a method to examine the data and to analyse the inter-temporal relationship between the structures of events (movements) in the butterfly technique. This method of analysis is based on the detection of patterns using the software THEME, developed by Magnusson (1996; 2000). This instrument intend to identify consistent patterns that exist within a flow of conduct and thus to provide a different view of the complex relationships between movements. The detection of the pattern is based on the theory of probability and, more specifically, the binomial distribution (Magnusson, 2000). The major advantage of this software lies on the identification of hidden patterns allowing a different approach of the complex relationships continuously established during a sequence of actions. According to Magnusson (2000), the algorithm used in the detection of temporal patterns is based on a binominal theory of probabilities allowing identifying the sequential and temporal data systems. Hence, observational methods applied to sport are scientific procedures that reveal the occurrence of perceptible motor behaviours, allowing them to be formally recorded and quantified. In addition, they also allow the analysis of the relations between these behaviours, such as sequentiality, association and covariation. Theme software was used to determine behaviour patterns in sports, rendered precisely around the process of observation of sport events guided by ad-hoc instruments, answering to several problems, such as performance in collective sport games (e.g. Anguera and Jonsson, 2003; Anguera et al., 2003) or recording and reproduction of technical actions for visualization of flows of conduct in individual sports (e.g. Castañer et al., 2009; Louro et al., 2009a; Lyon et al., 1994).

## Methods

Our study was based on observational methodology. In this context the design of this study was classified as punctual, nomotetic, multidimensional (Anguera et al., 2001). Punctual, since the acquired data were obtained in a single moment, or a single session. Nomotetic, since our sample comprised four subjects with a common bond, cycles of the butterfly swim. It also seeks to investigate the conduct in which several dimensions of technical execution occur simultaneously (multidimensional character).

In the exploratory phase, we defined the behavior to be observed, based on deductive explanation. The units of measurements were defined as units of events, or events.

## **Participants**

The sample comprised four international level swimmers, all with a male performance sports with more than 750 points in the table of FINA for 100m butterfly. The athletes involved were representative of the national team of Portugal in absolute Olympics in butterfly.

## Instruments

## **Instrument for measurement**

For the record of the image a Sony Mini-DV Camera (50 Hz) was used, and recorded in real time, connected via Firewire to the hard disk of a laptop (Centrino Airis, 1700 Mhz). The camera had been protected by a sealed housing Ikelite. To perform the capture of the image to digital format the MovieMaker software was used and the display of images was carried out using Quintic Software. All procedures were conducted in an indoor 50m swimming pool.

## Instruments of observation

We used an Ad-hoc reference (Anguera et al., 2000). The instrument has been configured by the nature of research: (i) criteria, (ii) system of codes and, (iii) units of coding. The structure of the observation was taken as individual events at the discretion of time and order (Anguera, 1990; Anguera and Blanco, 2003), representing one or more specific technical behavior of a hand cycle.

The adaptation of the Observing System Performance in Butterfly Technique (SOCTM) was conducted based on four core criteria: EMA, PAP, SAP and SMRB, as Table 1 (Louro et al., 2009a), characterizing the conduct considered critical in the cycle of the butterfly swim. Each criterion represents a stage of a complete cycle gesture, adding movements and actions that represent the technical conduct, independent of any existing variant. Each criterion is divided into two phases, comprising a few frames of video sequence.

The conduct was in accordance with the temporal characterization delimiting the beginning and end of each stage. In each of these stages a list of key points were defined, being critical to the implementation in the exploratory phase. To each of them an alphanumeric code was assigned.

In this context, the analysis of data was conducted based on the following settings on two occasions: (i) for the moment that determines the entry in the time period and, (ii) relating to the movement performed by the first moment that marks the entrance to the following criterion. This means that we have a characterization of temporal sub-events, characterizing the technical achievement of the swimmer for a given time of the swimming cycle. Table 1 represents the four criteria.

For this study the instrument was set with 83 alphanumeric codes. Each swimmer can get 40 different settings by examining a hand cycle, i.e., eight settings, or events, per cycle, making 40 in all the five cycles.

## **Observational Sample**

The sample was represented by many observational records, 259 alphanumeric codes and a total of 160 configurations, or lines of code per event, used to catalog the

## Table 1. Moments of observation and description of observation instrument used in hoc – SOCTM.

ЕМА	Input your hand in the water	Focuses on aspects of the relationship cycle with another gesture, particularly when that occurs the entry of the hands in water, associated with the position of the head, torso and legs. The transitional approach is marked by the beginning of flexion of the arms and below the point of the leg. This is divided into two stages: Entry 1 of the hands in water, coinciding with the onset of action of the kick-down, 2 extending out of the arms and the end of the downward action of the legs.
РАР	First propulsive support	Focuses on critical aspects of the generation of propulsive support the arms as they performed in front of the line of the shoulders, associated with new positions of the head, trunk and legs during the movement. The transitional approach is the deepest point of the hands. It is divided into two stages: 1 Flexion of the forearm in relation to the long arm and onset of action upwards legs 2 The deepest point of the hands occurring in front of the head and shoulder line.
SAP	Second propul- sive support	Focuses on critical aspects of the second generation of the propulsive support of the arms as they planned for behind the line of the shoulders, associated with new positions of the head, trunk and legs during the movement. The criterion is the transition from hands on the vertical line of the thigh. It is divided into two stages: 1 The hands are on the vertical line of the shoulder, at the commencement of the action; 2 hands are on the vertical line of the thigh.
SMRB	Out of the hands and arms recovery	Focuses on critical aspects of the arms and out as they planned ahead for the recovery carrier. The transitional approach is the entry point of the hands in the water, which coincides with the moment of departure the effect of two-foot vertical climb of the legs. It is divided into two stages: 1 out of the hands in water and rising action of the legs, 2 during the immersion of the head and in the 2nd half (after the vertical shoulder) and recovery of arms.

performance of each swimmer during the five hand cycles.

## **Review procedures**

Each subject performed the overall butterfly swimming technique in a distance of 25m. The filming was conducted in a sagital plane with rotation from right to left, following the motion of swimming, to permit the viewing of five complete cycles of swimming. The camcorder had been fixed, protected by a sealed housing and was placed perpendicular to the direction of displacement at a 6m distance from the swimmer and about 30cm deep, protected by a sealed housing.

Five cycles were extracted to ensure the behavioral sequence, taken from closer to the midline of the focal center, 8 to 10m after finishing between 18 and 20m.

The descriptive analysis was performed by the number of codes, settings and levels of stability (I) and variable (Iv). The stability is given by the ratio between the highest point on the frequency of occurrence and the total on each moment of observation. The closer to 1, the greater the stability is and was used to interpret each of the moments in study, or parts of the movement. This index is important for analysis of a single subject, or several subjects. The variability was given by the ratio of n-frequency settings recorded and the maximum possible settings for time of observation. For all the swimmers analysis, n = 20 was performed. The lower the index, the more similarity between swimmers executions in each moment of observation is observed.

To detect the patterns, the software first identifies the relationship between the two types of events and then detects the most complex patterns, using simple combinations. After detecting simple patterns, the user can then add up these patterns and simple patterns become more complex, since it combine with each other. Throughout the process of detection, a selection of models is done by deleting the less complete versions (Magnusson, 1996, 2000).

It is important to note that to interpret behavioral patterns hidden by the hierarchical structures of the graph obtained in the output, in this study it was defined that it would be only subjected to analysis the patterns whose events represent the four phases, regardless the use, or not, of the eight moments of integrated observation of the four criteria.

This filtering options selected in the software, also took into account the temporal distances of each event and the context of sequences during the swim.

The results of the patterns, that are found for the time period of five cycles and to find a pattern to the events, must occur at least twice during this period. Not all the events that occur are mentioned twice, because the software filters them and exposes only the events that have a higher chance, in the critical time.

The representation of this information differs from swimmer to swimmer; a type case study. Natural condition of implementation, the maximum speed, regardless of each swimmer, compels us to explore different types of settings.

## Results

The results that are presented refer to the table of frequency events, and analysis of the behaviour pattern of relationships through the sequential and critical intervals.

## **Descriptive analysis**

Noting, for example, the table of frequencies of a swimmer, representing a codification of the system of

Table 2. Humber of codes for				nmer 1	Swimn		Swimn			mer 4
Quantity	Absolute (A)	IOS (i.e.)	Α	I E	А	IE	Α	IE	Α	IE
Criteria recorded			67		69		64		59	
Diferents criteria recorded	30	1	38	.79	38	.79	35	.86	36	.83
Settings	8	1	16	.50	17	.47	15	.53	15	.53

Table 2. Number of codes found by each swimmer and settings of each swimmer and the index of stability (IOS).

Criteria	Times of Observation	Settings(moles)	Ν	IE
		1b2,1b4,1c3,1t2,1p4	3	,60
	1st time	<b>1b1</b> ,1b4,1c3,1t2,1p4	1	,20
EMA		1b1,1b4,1c3,1t2,1p3	1	,20
LIVIA		1b8, <b>1t5,</b> 1t7	1	,20
	2nd time	<b>1b8</b> ,1t6,1t7	1	,20
		1b9,1t6,1t7	3	,60
	1st time	2b2,2b5,2c2,2t1,2t4,2p4	5	1
PAP		<b>2b6</b> ,2p9	1	,20
rAr	2nd time	2b6,2p8	1	,20
		2b7,2p9	3	,60
		3b1,3b4, <b>3c1,3t2</b> ,3p3	1	,20
CAD	1st time	3b1,3b4, <b>3c1</b> ,3t3,3p3	1	,20
SAP		3b1,3b4,3c2,3t3,3p3	3	,60
	2nd time	3t5,3t8	5	1
	1st time	4b1, <b>4c1</b> ,4t2,4t4,4p7	2	,40
CMDD	ist time	4b1,4c2,4t2,4t4,4p7	3	,60
SMRB	Ou d times	4t7,4t12	3	,60
	2nd time	<b>4t8</b> ,4t12	2	,40

Table 3. Characterization of the events and the occurrence frequency of swimmer 1 in the eight times of observation.

gestures over five cycles (Table 2). One can easily visualize the structure of the settings of each criterion and its variations in performance.

In terms of technical description of the conduct, we can observe the conduct stable (I) and the overall implementation from the configurations obtained. Values less than or equal to 0.5 are considered weak, between 0.5 and 0.75 reasonable, less than 0.75 very reasonable, and 1.0 is considered excellent.

We can observe that the swimmers had a high stability. All values are above 0.79, i.e. very close to 1.

In Table 3 we can verify the events and changes occurred. At the entrance of the hand in the water (EMA) in the 1st time, there was a variation in the position of the hands relative to shoulders position being near (i.e. 0.40) or distant (i.e. 0.60), with variation of the heels being below the water line (i.e. 0.20) or above (i.e. 0.80). In the 2nd time the change happens in the path of the hands ranged from down (i.e. 0.40) and down and out (i.e. 0.60).

During the first propulsive support (PAP), there were variations in the second swirl around the hand (i.e. 0.60) and vorticity (i.e. 0.40), and changes from below the knee (i.e. 0.80) or near the surface of the water (i.e. 0.20). During the second propulsive support (SAP), the behaviour change occurred between cycles, due to the position of the head for breathing, above (i.e. 0.40) and below (i.e.0.60) the waterline. We also found a variation in the position of the *gluteus*, near the waterline (i.e. 0.20) or below (i.e. 0.80). In the last criterion, on the output of the recovery of the arms and hands (SMRB), the variation was due to the head being above (i.e. 0.40) and below (i.e. 0.60) and in the 2nd time, due to the posture of the trunk, showing a dorsi-flexion (i.e. 0.40) or a flat position (i.e. 0.60).

The patterns displayed by the software Theme give us an overview of the behavioural interaction between times and between cycles. The output gives us three levels to view the same graph. The lower representation allows the visualization of time in which the default occurs, in

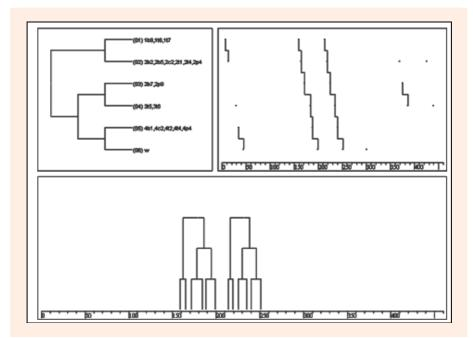


Figure 1. Swimmer 1 - Schematic representation of incomplete behavioural pattern, with five events in consecutive cycles 2 and 3.

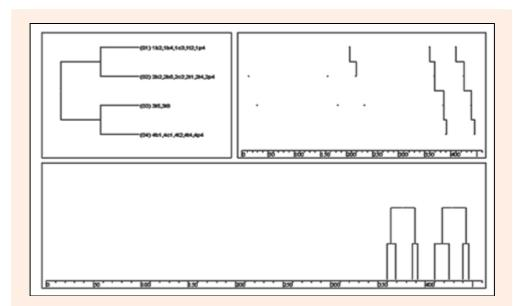


Figure 2. Swimmer 1 - Schematic representation of incomplete behavioural pattern, with four events in consecutive cycles with breathing.

the total sample time, and vertically, as characterized the diagram. The top right gives the relationship between time cycles. In the upper left corner we find the tree structures corresponding to the cycle times and the lines of events and their relationships within cyclical.

In terms of data description in a swimmers' study, the pattern was classified as incomplete (five lines of events). In terms of general description of the technical conduct, interpreting Table 1, we can describe that we also obtained the settings, but now all related through a critical time interval (t-pattern) for the five cycles. Figure 1 the first class has two settings: 1b9, 1t6, 1t7 (Ic 0.60) for the 2nd time of EMA. These data give a trajectory of the hand downwards, with the trunk in flexion, tilted and below the hip. Its stability is considered reasonable. Regarding the second configuration, 2b2, 2b5, 2C2, 2t1, 2t4, 2p4 (Ic 1) refers to 1 when considered the PAP, indicating that the hands are in the extension of the shoulders, elbows away from the line of water (below this), head below the water line, *gluteus* above and below the trunk, tilted hip and

Event with greater estability	Settings	Variations of the event
	1b2,1b4,1c3,1t2,1p4 1b1,1b4,1c3,1t2,1p4 1b1,1b4,1c3,1t2,1p3	
	1b8, <b>1t5,</b> 1t7 <b>1b8</b> , 1t6, 1t7 1b9, 1t6, 1t7	
Jano	2b2,2b5,2c2,2t1,2t4,2p4	
900	<b>2b6</b> ,2p9 <b>2b6,2p8</b> 2b7,2p9	9000
70	3b1,3b4, <b>3c1,3t2</b> ,3p3 3b1,3b4, <b>3c1</b> ,3t3,3p3 3b1,3b4,3c2,3t3,3p3	~~~~~~~~~~~~~~~~~~~~~~~~~~~~~~~~~~~~~~~
	3t5,3t8	
	4b1,4c1,4t2,4t4,4p7 4b1,4c2,4t2,4t4,4p7	
	4t7,4t12 4 <b>t8,</b> 4t12	

Figure 3. Schematic representation of events with greater stability and its variations in swimmer 1.

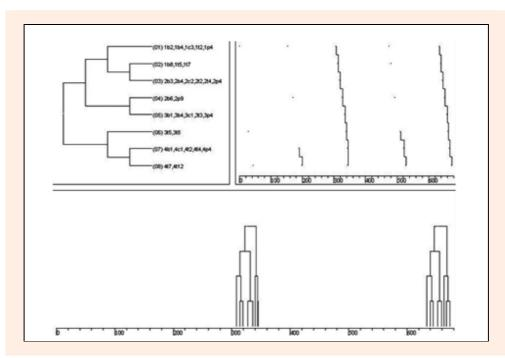


Figure 4. Swimmer 2 - Schematic representation of complete behavioural pattern. Pattern with eight events in alternating cycles.

heels above the water. These two events are crucial to the remaining structure. Its stability is excellent. The second branch corresponds to the event 2b7, 2p9 (Ic 0.60), for the 2nd time of PAP, characterized by a turbulent flow around the hand and knees below the waterline; reasonable stability. The second event 3T5, 3t8 (Ic 1) is the 2nd time of SAP, indicates that the trunk has a flat and inclined position above the hip; it has an excellent stability. Moreover, the third line shows only the configuration of the events 4B1, 4C2, 4t2, 4t4, 4p4 (Ic 0.60) which corresponds to 1 when the SMRB occurs, which reveals the hands out and behind the elbows; the head and shoulders are above the water line, close to the *gluteus* and well below the heel; its stability is reasonable.

The pattern formed by the Sub 2 when EMA occurred and 1st when PAP is the triggering of other behaviour, consisting of a sub standard and a range of events, thus the standard of the swimmer but an incomplete one. In Figure 2 one can observe the pattern corresponding to the inspiratory cycle which is the 4th and 5th cycle. Here is the relevant combination, the first branch of the 1st moment of EMA with the 1st PAP, first registered in the found patterns (1B2, 1b4, 1c3, 1t2, 1p4) (Ic 0.60), which means the hands from the extension of the shoulders, placing the hands before the elbow, guiding the vision down, *gluteus* near waterline and position of heels below the waterline, which seems to explain the association between the height of the body with the time of hands' entry; its stability is reasonable. The second branch, connecting the 2nd stage of the SAP with 1 out of hands, seems to explain the importance of acceleration of the arms in the output to compensate the breathing movement.

We found that the behavioural patterns of the swimmer were incomplete, and five events were the most complete ones. The behavioural pattern of Figure 2,

ie 4. C	nar acteriza	tion of the events and the occurr	ence frequency of swimmer 2 in the	eight thi	les of obs
	Criteria	Times of Observation	Settings(moles)	Ν	IE
_		1st time	1b2,1b4,1c3,1t2,1p4	5	1
	EMA	2nd time	1b8,1t5,1t7	3	,60
		2nd time	1b8, <b>1t6</b> ,1t7	2	,60
			2b3,2b4, <b>2c1</b> ,2t2,2t4,2p4	1	,20
		1st time	2b3,2b4,2c2, <b>2t1</b> ,2t4,2p4	2	,40
	PAP		2b3,2b4,2c2,2t2,2t4,2p4	2	,40
		2nd time	2b6, <b>2p8</b>	1	,20
		2nd time	2b6,2p9	4	,80
			3b1,3b4,3c1,3t3,3p3	1	,20
		1st time	3b1,3b4,3c1,3t3,3p4	2	,40
	CAD	1st time	3b1,3b4, <b>3c2</b> ,3t3, <b>3p3</b>	1	,20
	SAP		3b1,3b4,3c2,3t3,3p4	1	,20
		2nd time	3t5,3t8	4	,80
		2nd time	<b>3t6</b> ,3t8	1	,20
		1st time	4b1,4c1,4t2,4t4, <b>4p3</b>	1	,20
	SMRB	i st time	4b1,4c1,4t2,4t4,4p4	4	,80
_		2nd time	4t7,4t12	5	1

Table 4. Characterization of the events and the occurrence frequency of swimmer 2 in the eight times of observation.

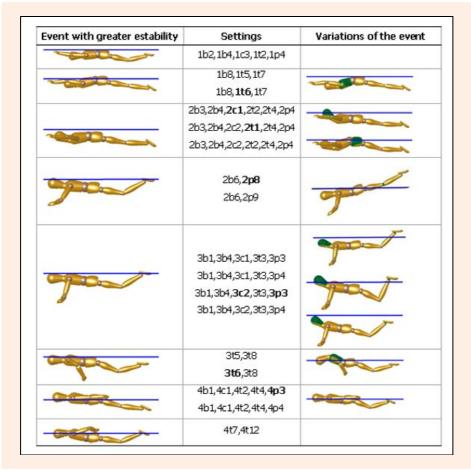


Figure 5. Schematic representation of events with greater stability and its variations in swimmer 2.

corresponding to the inspiratory cycle, is only the event corresponding to the time path of the SAP.

In Figure 3 the swimmer presents a stable technical execution. We can describe his technical side conduct using the In Table 4 configurations obtained in five cycles. In the first configuration, at the entrance of the hand in the water (EMA), there is a variation in the trunk, may be in dorsiflexion (i.e. 0.60) or flexion (i.e 0.40). In the second configuration, there is a support in the first propulsive variation between the head above (i.e. 0.20) or below (i.e. 0.80) the waterline, the *gluteus* above (i.e. 0.40) or near (i.e. 0.60) the water line. There is still variation between knees next (ie 0.20) or below (i.e. 0.80) the water-

line. In the second propulsive support (third configuration), there is variability in the criteria when the head is above (i.e. 0.60) or below (i.e. 0.40) the waterline, and the heel is above (i.e. 0.40) or below (i.e. 0.60) the water. Even the trunk varies from plan (i.e. 0.80) to a dorsiflexion position (i.e. 0.20). In the fourth configuration, In and Out of the Hand and Arms Recovery, the change occurs in close heels (i.e. 0.20) or below (i.e. 0.80) the water line.

There are two cycles' patterns where there is inspiration and a behaviour pattern not incomplete in inspiratory cycles.

This swimmer presents a complete pattern (eight events). He presents a great stability in swimming. The

Criteria	Times of Observation	Settings(moles)	Ν	IE
	1st time	1b2, <b>1b3</b> ,1c3,1t2,1p4	1	,20
EMA	1st time	1b2,1b4,1c3,1t2,1p4	4	,80
	2nd time	1b8,1t5,1t7	5	1
	1 = 4 + = =	2b3,2b4,2c2,2t1,2t4,2p4	4	,80
PAP	1st time	2b3,2b4,2c2, <b>2t2</b> ,2t4,2p4	1	,20
	2nd time	2b6,2p9	5	1
		3b1,3b4, <b>3c1</b> ,3t3,3p3	1	,20
	1st time	3b1,3b4,3c2,3t3,3p3	3	,60
SAP		3b1,3b4,3c2,3t3, <b>3p4</b>	1	,20
	Our d time a	3t5,3t8	4	,80
	2nd time	<b>3t6</b> ,3t8	1	,20
		4b1,4c1,4t2,4t4, <b>4p3</b>	1	,20
CMDD	1st time	4b1,4c1,4t2,4t4,4p4	2	,40
SMRB		4b1, <b>4c2</b> ,4t2,4t4,4p4	2	,40
	2nd time	4t7,4t12	5	1

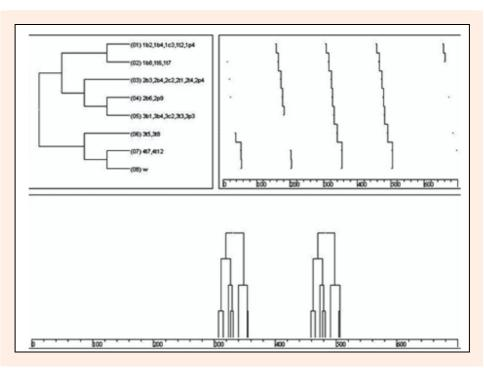


Figure 6. Swimmer 3 - Schematic representation of incomplete behavioural pattern. Pattern with seven events in consecutive cycles.

pattern of Figure 4 and 5 corresponds to two cycles (3 and 5), which are inspiratory ones, as verified by the code 3c1 where the head is above 2 during the propulsive support.

In terms of technical description of the conduct, we can observe that the first branch presents a configuration relating to 1 when the EMA occurs: 1B2, 1b4, 1c3, 1t2, 1p4 (Ic 1) correspond to the behaviour of the swimmers' hands on the extension of the shoulders, elbows or before the hands' entering, guiding the vision down, legs bends heel and below the waterline; in this time an excellent

stability was found.

This event is crucial for the rest of the action. There is a link of this single event to the following event configurations, which constitute various sub-standards. In the following sub-standard we have two configurations: The first configuration corresponds to two events. The first, 1b8, 1t5, 1t7 (i.e. 0.60), corresponding to the 2nd time of EMA, when the swimmer displays a out and down trajectory of the hand, trunk in dorsi-flexion position and tilted down the hip; a reasonable stability.

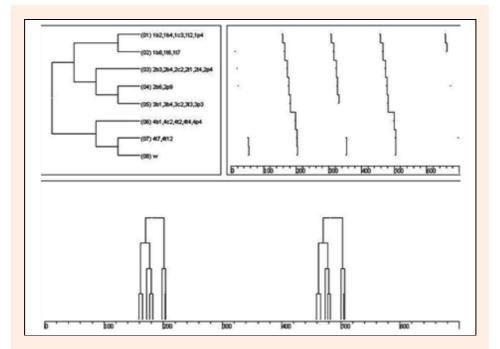


Figure 7. Swimmer 3 - Schematic representation of incomplete behavioural pattern. Pattern with seven events in alternating cycles.

Event with greater estability	Settings	Variations of the event
	1b2, 1b3, 1c3, 1t2, 1p4	-
	1b2,1b4,1c3,1t2,1p4	
	1b8,1t5,1t7	
-	2b3,2b4,2c2,2t1,2t4,2p4	
and the second s	2b3,2b4,2c2, <b>2t2,</b> 2t4,2p4	900-
	2b6,2p9	
	3b1,3b4,3c1,3t3,3p3	
	3b1,3b4,3c2,3t3,3p3	
	3b1,3b4,3c2,3t3, <b>3p4</b>	7-
	3t5,3t8	
The	3t6,3t8	- Po
	4b1,4c1,4t2,4t4,4p3	
	4b1,4c1,4t2,4t4,4p4	
	4b1,4c2,4t2,4t4,4p4	
	4t7,4t12	

Figure 8. Schematic representation of events with greater stability and its variations in swimmer 3.

The second configuration, 2b3, 2b4, 2C2, 2T2, 2t4, 2p4, (i.e. 0.40), refers to the first of PAP, indicated that the hands are outside the extension of the shoulders, elbows close to the water line (below this), head below the water line, trunk tilted and below the hip and heels below the water line; the stability is poor.

This subdivision of the event is a crucial link to the next cycle of events.

This subdivision consists of a sub-standard with two events for the 2nd time of PAP, 2b6, 2p9 (I 0.80), characterized by a flow of vortices around the hands and knees below the waterline, and a reasonable stability.

In the 1st stage of the SAP, 3b1, 3b4, 3c1, 3T3, 3p4 (Ic 0.40), the swimmer presents the elbows close to the chest, the thumbs close, the head above, the *gluteus* above, the heels below the water line. In this stage the movement presents a low stability.

These two settings, plus the subdivisions that have previously mentioned, presented a strong relationship

. .

with the end of the observations of the cycle, thus creating a line of the event and a bunch of two configurations.

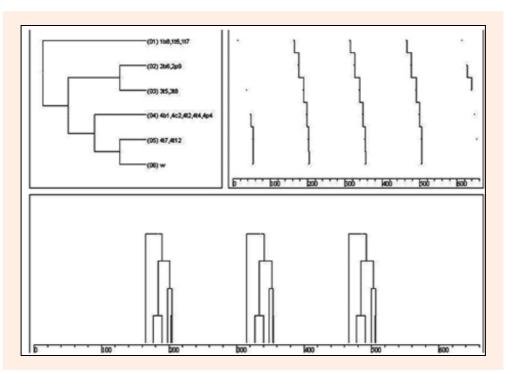
The first corresponded to the 2nd time of SAP. The event 3T5, 3t8 (Ic 0.80) indicates that the trunk has a flat and inclined position above the hip, and a reasonable stability.

This event is related to the two configurations corresponding to the observed movements of the SMRB, being the configuration composed by the event.

The second configuration, 4B1, 4C1, 4t2, 4t4, 4p4 (Ic 0.40), corresponds to the 1st time of SMRB where the hands leave the water behind the elbows, the head and shoulders are above the water line, the *gluteus* close to the water line and the heels below. The second configuration corresponds to the moment when the hands leave the water and the arms recovery (4t7, 4t12), indicating that the trunk is flat and below the hip; this event has a low stability.

<b>Table 6.</b> Characterization of the events and the occurrence frequency of swimmer 4 in the eight times of observation.
---

Criteria	Times of Observation	Settings(moles)	Ν	IE
	1st time	1b1,1b4,1c3,1t2,1p4	4	,80
EMA	1st time	1b1,1b4,1c3, <b>1t3</b> ,1p4	1	,20
	2nd time	1b8,1t6,1t7	5	1
	1st time	2b3,2b4,2c2, <b>2t1</b> ,2t4,2p4	2	,40
PAP	1st time	2b3,2b4,2c2,2t2,2t4,2p4	3	,60
	2nd time	2b6,2p9	5	1
		3b1,3b4, <b>3c2,3t3,</b> 3p4	1	,20
SAP	1st time	3b1,3b4,3c1,3t2,3p4	1	,20
SAL		3b1,3b4,3c2,3t2,3p4	3	,60
	2nd time	3t5,3t8	5	1
SMRB	1st time	4b1,4c2,4t2,4t4,4p4	5	1
SIVIND	2nd time	4t7,4t12	5	1



**Figure 9.** Swimmer 4 - Schematic representation of incomplete behavioural pattern. Pattern with five events in 3 consecutive cycles.

This swimmer presents stability between cycles. It is important to notice that he has two (in five) breathing cycles which are the 3rd and 5th cycles, respectively.

changes and / or variations van be noticed, which corre-

Examining the technical conduct in Table 5, minor

spond to: (i) at the entrance of water (EMA) the elbows can enter after the hands (i.e. 0.20), simultaneously or before (i.e. 0.80), (ii) in the PAP there is variation between the gluteus above (i.e. 0.80) or near (i.e. 0.20) the waterline, (iii) in the SAP there is variability in the head,

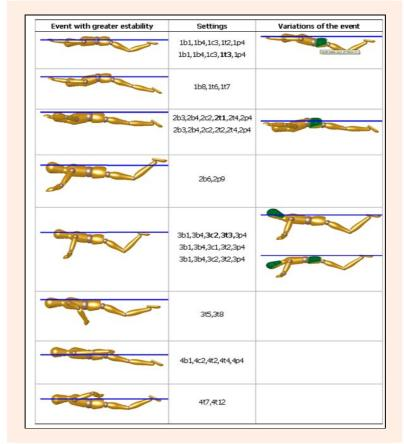


Figure 10. Schematic representation of events with greater stability and its variations in swimmer 4.

Criteria	Times of Observation	Number of Settings Occurred	Variability Index
EMA	1st time	6	,30
LNIA	2nd time	3	,15
DAD	1st time	6	,30
PAP	2nd time	4	,20
CAD	1st time	9	,45
SAP	2ns time	2	,10
CMDD	1st time	9	,45
SMRB	2nd time	2	,10

 Table 7. Index of variability and configurations carried out in greater number of times for moments of observation. Settings made by most swimmers in each moment.

being above (i.e. 0.20) or below (i.e. 0.80) the waterline, and with respect to the heels, they stay above (i.e. 0.80) or below (i.e. 0.20) the water. The trunk can change from plan (i.e. 0.80) to a dorsiflexion position (i.e. 0.20) and, (iv) in the SMRB there is variation in the heels position being close (i.e. 0.20) or below (i.e. 0.80) the water line.

The default behaviour of the swimmer is incomplete; there are 7 recordings of the event observation. The pattern indicated in Figure 6 and 8 occurred in consecutive cycles (3 and 4). It is important to stress that there is a breathing movement in the 3rd cycle

The technical description of the pipeline indicates that the swimmer has a sub-standard with two events corresponding to the entry of the hand. In the first event 1B2, 1b4, 1c3, 1t2, 1p4, (i.e. 0.80) the swimmer present the hands away from the extension of the shoulders, the elbows enter at the same time or before both hands, guiding the vision downwards and heels below the waterline; this time the stability is quite reasonable. In the second event 1b8, 1t6, 1t7 (i.e. 1) the swimmer presents a down and outsweep path of the hand, with the trunk in flexion, tilted and below the hip; there is an excellent stability.

This setting affects all the rest of the pattern because it is from this setting that the other sub-standard is created and gives us the pattern and their temporal relations.

This configuration will connect with another configuration consisting of an event linked to two events. The event 2b3, 2b4, 2C2, 2t1, 2t4, 2p4 (i.e. 0.80) is the 1st time of PAP and indicates that the hands are outside the extension of the shoulders, the elbows are close to the water line (below this line), the head is below the water line, the *gluteus* are above, the trunk is tilted and below the hip and the heels are below the waterline. The stability is quite reasonable. The second event has two settings. The configuration of the two events is the 2nd time of PAP 2b6, 2p9 (i.e. 1), characterized by a flow of vortices around the hands and knees below the waterline; the stability is excellent. In the 1st stage of the SAP 3b1, 3b4, 3c2, 3T3, 3p3, (i.e. 0.60) the swimmer presented the elbows close to the chest, the thumbs close together, near the head, gluteus above, and the heels below the water line. The stability has a reasonable value.

This subdivision in three events has a crucial link with the configuration described above. Together they will influence the rest of the swimming cycle behaviour, being connected by two settings: (i) the connection time to the 2nd SAP 3T5, 3t8 (i.e. 0.80) indicates that the trunk has a flat and inclined position above the hip and a reasonable stability and, (ii) the 2nd time of SMRB corresponds to 4t7, 4t12 (i.e. 1) indicating that the trunk is flat and below the hip; excellent stability.

In Figure 7 it was found an incomplete pattern, where the eight observed moments are seven events that occur in at least two cycles of the five observed. We have a pattern that occurs in cycle 2 and 4 and they are not breathing cycles.

The event 4B1, 4C1, 4t2, 4t4, 4p4, (i.e. 0.40) corresponds to 1 when the SMRB occurs. The hands leave the water behind the elbows, the head and shoulders are above the water line, the *gluteus* are close to this line and the heels are far from the water line; its stability is poor.

After the analysis of Table 6, we found some stability in the technical execution, but some changes occurred: (i) at EMA, we have variations of *gluteus* position, near (i.e. 0.80) or below (i.e. 0.20) the water surface, (ii) in the PAP a variation exists between the *gluteus* position above (i.e. 0.40) and near (i.e. 0.60) the water surface and, (iii) in the SAP there is variability in the head criterion, being above (i.e. 0.20) or below (i.e. 0.80) and the *gluteus* near (i.e. 0.20) or below (i.e. 0.80) the water-line.

Analyzing the pattern behaviour of the swimmer it was found that it is a stable behaviour containing a line of events with frequencies higher than 4. There is less stability in the 1st observation time PAP and SAP, i.e., in moments of propulsive actions.

We also note that this swimmer contains another technical indicator of stability, presenting 15 events during the course of five cycles.

In Figure 9 and 10 The pattern is incomplete (five events) and their description is easily performed, where the first subdivision corresponds to the 2nd moment of EMA with the settings 1b8, 1t6, 1t7 (i.e. 1) corresponding to the behaviour of the swimmer's hand with a down and outsweep path, with the trunk in flexion, tilted and below the hip; the stability is excellent.

This action is crucial to the performance of the swimmer in the cycle, because this action manages the entire behaviour pattern. The event is connected to a configuration consisting of two more configurations separated by a bunch of events.

The following sub-standard has two settings, with an event corresponding to the 2nd time of PAP 2b6, 2p9 (i.e. 1), characterized by a flow of vortices around the hands and knees below the waterline; reasonable stability. The second event is the 2nd time of SAP 3T5, 3t8 (i.e. 0.1) indicates that the trunk has a flat and inclined position above the hip, with an excellent stability.

These two configurations are connected to other events that characterize the cycle.

The second sub-pattern consists of 2 branches, one corresponding to the configuration 4B1, 4C1, 4t2, 4t4, 4p4, (i.e. 1) which belongs to the 1st moment of SMRB, when the hands leave the water in a position behind the elbows, the head and shoulders are above the water line, the *gluteus* near the water line, and the heels below this line. The other branch corresponds to 4t7, 4t12 (i.e. 1) and corresponds to the 2nd time of SMRB, indicating that the trunk is flat and below the hip.

It is important to stress that the 4th cycle is a breathing cycle.

This incomplete pattern of the swimmer has a triggering event for all the other events the 2nd time of EMA. From this event, a sub standard event take place composed of the 2nd time of PPA and the 2nd time of SAP, which will connect differently to the events of the 1st time of SMRB and the "Moment SMRB". We only found one pattern in this swimmer; although we can point out that it happens in 3 of the 5 cycles.

When analysing Table 7 we can verify the index of variability of each event in the sample.

There is great variability in the 1st stage of the SAP and SMRB (0.45), corresponding to the most propulsive phases of the butterfly stroke. There is less variability is the 2nd time for each of these phases, because of the degree of freedom of each criterion and the small number of criteria observed.

## Discussion

The objective of this study was to introduce a method to examine the data and to analyse the inter-temporal relationship between the structures of events (movements) in the butterfly technique. Thus, the SOCTM instrument respects all the procedures of the observational method (Campaniço et al., 2006; Cardoso et al., 2008; Oliveira et al., 2001). This instrument allows us to collect data from temporal relations of sequences of events and, in particular with regard to our context, the way the technical characteristics of the swimming style are hierarchically related, represented in graph as a temporal pattern.

Methodologically, observation in sport is particularly suited to the implementation of unobtrusive procedures to appraise the behaviour of an individual. Amongst the observational methodology advantages are its flexibility, its ability to adapt to very different behaviours and situations, its rigor in the application of the various procedural operations and the non-restrictive and unobtrusive nature of its appraisal of real situations. In swimming analysis, observational methodology allows to explain the temporal relations, the relations between the technical components and the structure of a motor pattern (Louro et al., 2009b).

The performance in swimming is dependent on the swimmer's technique. Thus, the systematic observation and analysis during training and competition, seems to be a determinant procedure to the evaluation of the swimmer's performance. During several years, the qualitative observation in swimming was carried-out using *list point*  methods, where the focus was based on the technical deviations from the model. However, this evaluation seems to be limited due to the one-dimensional character of the analysis. Throughout the observational method, several behaviour patterns are presented, allowing observing relevant characteristics of the motor behaviour, especially its stability and variability during the actions. Moreover, this method can be applied in natural context, allowing the data collection in a simple and non-invasive way.

Therefore, this analysis leads us to attempt to identify patterns of implementation of a direct, but through the analysis of discrete data, it is only possible if we use the Theme software (hidden patterns between discrete data). Furthermore, we can verify the existence of different line of research using the same software and algorithm (Anguera and Jonsson 2003; Anguera et al., 2007; Borrie et al., 2002; Jonsson, 1998; Lyon et al. 1994; Magnusson, 1996, 2000), although using different areas of technical performance. For instance, Theme software was used to analyse technical patterns having for reference biomechanical criteria, in the consolidation of motor conducts in learning, in observational and cognitive expertise in the sport performance, in recording and reproduction of technical actions, oriented for the study of conducts in an interaction context.

The current study is based on the movement analysis, especially on the technical evaluation of the swimmer through the definition of specific motor patterns. Although the important data raised by this study, this study has some limitations. This kind of studies requires that the observer has a good knowledge of the swimmer's movement. The *ad-hoc* instrument used in this study needs to be adapted to other movements if one wants to apply this methodology into another context. During the imaging recording, we only used one underwater camera, which can limit the observation of the movement in all the space orientations. Therefore, in further analysis, this limitation should be corrected using more than one camera in different plans.

In the future, it seems also interesting to analyse the swimmers' patterns in a larger scale. Within this study, only four swimmers were evaluated. Thus, generalisations from a very limited sample size should always be presented with special careful. Furthermore, the analysis of swimmers of different performance level (Olympic finalist/medallist swimmers and non-expert swimmers) and female swimmers can improve the quality of this kind of evaluations.

## Conclusion

We note that each of the swimmers have their own behavioral pattern, each pattern adjusted for individual characteristics. In each swimmer the criteria are observed from changes in each cycle on the adaptations and adjustments that the swimmer performs, which is shown with different events at the same time of observation, both with the same swimmer among the swimmers observed.

Moreover, the behavioral patterns are different at both intra-individual and inter-individual because they are tailored to each specific need of different swimmers. Thus, each swimmer will have patterns with different complexities, because they change the number of events by pattern, depending on the changes and adjustments that the swimmer makes on their action.

Although different patterns between cycles and between swimmers were observed, it seems that they have similarities between them, adjusting his style to the technical model.

For the stability we observed that this behavior changes with the swimmer and also between phases and moments observed. We found higher values of stability in swimmers who presented the best times in butterfly technique. This fact seems to suggest that the swimmers who present greater stability of the swimming pattern could obtain the best performance results.

On the other hand, the variability is found in higher stages of acceleration of the swimming cycle, corresponding to phases of greatest propulsive force production.

We conclude that, although the standard model is a reference, each swimmer adapted their swimming pattern in a unique and distinct way.

#### Acknowledgments

The authors would like to thank the swimmers who volunteered for this study.

## References

- Anguera, M.T. (1990) Observational methodology. In: Research methodology in behaviour sciences. Eds: Arnau, Y..J., Anguera, M.T. and Gómez B. Murcia: Universidad de Murcia.125-236.
- Anguera, M.T. (1993) Observational methodology in the psychological research (Vol. II). Barcelona: P.P.U.
- Anguera, M.T., Blanco-Villaseñor, A., Losada, J.L. and Hernández-Mendo, A. (2000) Observational methodology in sport: The Basics. Lectures: Educación Fisica & deportes Journal electric Available from URL: http://www.efdeportes.com/efd24b/ obs6.htm
- Anguera, M.T., Blanco-Villaseñor, A., and Losada, J.L. (2001) Observation design, a key issue in the process of observation methodology. *Methodology of Behaviour* 3(2), 135-160.
- Anguera, M.T. and Blanco-Villaseñor, A. (2003) Recording and encoding in sports performance. In: (Vol. II) Sport Psychology. Methodology. Ed: Hernández Mendo. Buenosaires :tulio Guterman. 6-34. Available from URL: http://www.efdeportes.com/libro/ psdf.htm
- Anguera, M.T. and Jonsson, G.K. (2003) Detection of real time patterns in sport: interactions in football. *International Journal of Computer Science in Sport* 2(2), 118-121.
- Anguera, M.T., Blanco, A., Losada, J.L., Ardá, T., Camerino, O., Castellano, J., Hernández Mendo, A. and Jonsson, G.K. (2003) Match and player analysis in soccer: computer coding and analytic possibilities. *International Journal of Computer Science in Sport* 2(1), 118-121.
- Anguera, M., Magnusson, M. and Jonsson, G. (2007) Non-standard instruments. Avances en medición 5(1), 63-82.
- Bakeman, R. and Gottman, J.M. (1989) *Observing interaction: an introduction to sequential analysis.* Madrid: Morata S.A..
- Barbosa, T., Silva, J., Sousa, F., and Vilas-Boas, J.P. (2003) Comparative study of the responses of kinematical variables from the hip and the centre of mass in butterfliers. In: *Biomechanics and Medicine in Swimming IX*. Eds: Chatard J-C. Saint-Étienne Publications de l'Université de Saint-Étienne. 93-98.
- Barbosa, T., Keskinen K., Fernandes, R., Colaço C., Carmo C. and Vilas-Boas JP. (2005) Relationship between energetic, stroke determinants and velocity in butterfly. *International Journal of Sports Medicine* 26, 1-6.
- Barbosa, T.M., Fernandes, R.J., Morouco, P. and Vilas-Boas, J.P. (2008) Predicting the intra-cyclic variation of the velocity of the centre of mass from segmental velocities in butterfly stroke: a pilot study. *Journal of Sports Science and Medicine* 7(2), 201-209.

- Bompa, T. (1990) *Theory and methodology of training. The key to athletic performance.* Toronto: York University. 2nd edition.
- Bompa, T. (1983) Theory and methodology of training Duduque. Iowa. Kendall/Hunt.
- Borrie, A., Jonsson, G.K. and Magnusson, M. S. (2002) Temporal pattern analysis and its applicability in sport: An explanation and exemplar data. *Journal of Sport Sciences* 20, 845-852.
- Campaniço, J. and Anguera, M.T. (2001) Observational swimming competition: the error versus technique optimization. In: *Proceedings of the XXi International Congresso of Water Activities and Swimming,VI Iberic Congress*, 12-14 October 2001, Sevilha. ,40-43.
- Campaniço, J., Santos, J. and Silva, A. (2006) Breaststroke swimming patterns from vídeo sequences analyzes. Produced by specific field formats. *In: Biomechanics and Medicine in Swimming. Portuguese Journal of Sport Science* 6 (Supl 1), 76-77.
- Cardoso, J., Carvalho, C., Campaniço, J., Oliveira, C. and Louro, H. (2008) Behaviours patterns on butterfly swimmers. In: Book of Abstracts 13th Annual Congress of the European College of Sport Science, 9-12 July, Estoril, Portugal. Eds: Cabri, J., Alves, F., Araújo, D., Barreiros, J., Diniz, J. And Veloso, A. 123.
- Castañer, M., Torrents, C., Dinusová, M. and Anguera, M.T. (2009) Identifying and analysing motor skill responses in body movement and dance. *Behaviour Research Methods* **41**, 857-867.
- Chollet, D., Seifert, L., Boulesteix, L. and Cárter, M. (2005) Arm to leg coordination in elite butterfly swimmers. *International Journal Sports Medicine* 26, 1-8.
- Colman, V. and Persyn, U. (1993) Diagnosis of the movement and physical characterisitics leading to advice in breakstroke. Continental course in swimming for coaches. Gelsenkirshen: FINA COI- DVS.
- Counsilman, J. (1968. The science of swimming. Englewood Cliffs: Prenctice-Hall, Inc.
- Grosser, M. and Neumaier, A. (1986) *Trainning techniques: Teory and practice of sports*. Ediciones Martinez Roca, S.A., Barcelona.
- Jonsson, G.K. (1998) Detecting patterns in complex behavioural processes with the observer and theme. In: *Measuring Behavior '98.* 2nd International Conference on Methods and Techniques in Behavioral Research, 18-21 August 1998, Groningen, The Netherlands,. Ed: Noldus, L.P.J.J. 176.
- Knapp, B. (1980) Sport and motricity. Compendium. Lisboa.
- Louro, H., Cardoso, J., Silva, A., Anguera, T., Oliveira, C. and Campaniço, J. (2009a) Obervation of motor behaviour in butterfly technique: Validation of the instrument for observation. In: 3th National Meeting of Biomechanics. Eds: Vaz MA, Piloto PA, Reis Campos JC. Institute Politechnique of Bragança. Bragança. 459-463.
- Louro, H., Silva, A., Anguera, M.T., Oliveira, C. and Campaniço, J. (2009b) Characterization of temporal patterns in the behaviour of elite butterflyers. *In: 3th National Meeting of Biomechanics*. Eds: Vaz MA, Piloto PA, Reis Campos JC. Politechnique Institute of Bragança. Bragança. 429-433.
- Lyon, M., Lyon, N. and Magnusson, M.S. (1994) The importance of temporal structure in analyzing schizophrenic behavior some theoretical and diagnostic implications. *Schizophrenia Research* **13**, 45-56
- Maglischo, E.W. (2003) Swimming Fastest. Champaign, Illinois: Human Kinetics.
- Magnusson, M.S. (1996) Hidden real-time patterns in intra- and interindividual behavior: description and detection. *European Jour*nal of Psychological Assessment 12, 112-123.
- Magnusson, M.S. (2000) Discovering hidden time patterns in behavior: T-patterns and their detection. *Behavior Research Methods, In*struments & Computers **32**, 93-110.
- Marinho, D.A., Rouboa, A.I., Alves, F.B., Vilas-Boas, J.P., Machado, L., Reis, V.M. and Silva, A.J. (2009) Hydrodynamic analysis of different thumb positions in swimming. *Journal of Sports Science and Medicine* 8(1), 58-66.
- Mason B, Tong Z, and Richards R. (1992) Propulsion in the butterfly stroke. In: Biomechanics and Medicine in Swimming VI. Eds: MacLaren D, Reilly T, Lees A. E & FN Spon, London. 81-86.
- Oliveira, C., Santos, J., Campaniço J. and Jonsson K. (2006) Detection of Real-time patterns in breastroke swimming. *Portuguese Jour*nal of Sport Sciences 6 (Supl 2), 241-244.
- Oliveira, C; Campaniço, J. and Anguera, M.T. (2001) The observational method on teaching basic swimming: the use of field formats.

Methodology of Behaviour Sciences 3 (2), 267-282.

- Persyn, U., Colman, V. and Ungerechts, B. (2000) Diagnosis and advine in the undulating strokes requires information on global body flexibility and upper limb strength. In: Proceedings of XVIII International Symposium on Biomechanics in Sports, Applied Program: Application of biomechanical study in swimming. Eds: Sanders, R. and Hong, Y. China: The Chinese University of Hong Kong. 88-95.
- Platonov, V. (2005) Sport Trainning for High- Level Swimmers. São Paulo. Phorte Editora.
- Sackett G.P. (1978) Observing behavior. Vol. II: Data collection and analysis methods. Baltimore, MD: University Park Press.
- Sanders, R., Cappert, J. and Devlin, R. (1995) Wave characteristics of butterfly swimming. Journal of Biomechanics 28(1), 9-16.
- Sanders, R. (1996) Some aspects of butterfly technique of New Zealand Pan Pacific squad swimmers. In: Biomechanics and Medicine in Swimming VII. Eds: Troup, J.P., Hollander, A.P., Strasse, D., Trappe, S.W., Cappaert, J.M. and Trappe, T.A. E & FN Spon, London, 23-28
- Schleihauf, R., Higgins, J., Hinrichs, R., Luedtke, D., Maglischo, L., Maglischo, E., and Thayer, A. (1988) Propulsive techniques: Front crawl stroke, butterfly, backstroke and breaststroke. In: Swimming V. Eds: Ungerechts B., Wilke K., Reischle K. Human Kinetics Books, Illinois. 53-59.
- Silva, A.J. and Alves, F. (2000) Determinant factors to variation in butterfly velocity. In: Proceedings of XVIII International Symposium on Biomechanics in Sports. Applied program: application of biomechanical study in swimming. Eds.: Sanders, R. and Hong, Y. China: The Chinese University of Hong Kong. 73-74.
- Togashi T. and Nomura T. (1992) A biomechanical analysis of the swimmer using the butterfly stroke. In: Biomechanics and Medicine in Swimming VI. Eds: MacLaren, D., Reilly, T. and Lees, A. E & FN Spon, London. 87-91.

## Key points

- The patterns were different, adjusting to the characteristics of technical implementation of the swimmers
- The swimmer can make settings with different levels of structure complexity, depending on the implementation of changes within the hand cycle.
- Variations of codes in each configuration obtained using the SOCTM, allowed determining the differences between swimmers.
- The records showed a clear behavioral similarity when comparing the result with a general pattern of the butterfly technique.
- The potential quality of this instrument seems to be important due to the patterns obtained from a temporal sequence.

## **AUTHORS BIOGRAPHY**

## Hugo LOURO **Employment:**

## Adjunt Professor at the Sports Science Institute of Rio Maior, Portugal

Degree

# PhD

## **Research interests** The application of methodological obser-

vation in swimming. The biomechanical and physiological determinant factors of the sports performance

Associated Professor at the Sport Sciences

E-mail: hlouro@esdrm.pt

#### Jorge CAMPANIÇO **Employment**



Department of the University of Trás-os-Montes and Alto Douro, Portugal Degree MSc

## **Research interests**

The application of methodological observation in sports.

**E-mail:** jorgecampanico@gmail.com

#### **Teresa ANGUERA Employment**

Associated Professor at INEF of University of Barcelona, Spain. Degree

PhD

#### **Research interests:**

The application of methodological observation in sports.

E-mail: info@inefc.net

# Daniel Almeida MARINHO

## Employment

Associated Professor at the Department of Sport Sciences of the University of Beira Interior, Portugal

The biomechanical and physiological determinant factors of the sports performance, specially the swimming performance



The application of methodological obser-

E-mail: mccadilho@gmail.com

#### Ana CONCEIÇÃO **Employment**

Assistant Professor at the Sports Science Institute of Rio Maior, Portugal Degree MD

## **Research interests:**

The study of swimming didactics. The biomechanical and physiological determinant factors of the sports performance. E-mail: conceicao.ana@gmail.com

MSc **Research interests:** vation in swimming.

## Degree PhD

**Research interests:** 

PhD student in Sport Sciences at INEF of University of Barcelona, Barcelona, Spain

## E-mail: dmarinho@ubi.pt

#### **Conceição OLIVEIRA** Employment

Degree









António José SILVA Employment Full Professor at the Sport Sciences Department of the University of Trás-os-Montes and Alto Douro (UTAD - Portugal).

Degree PhD

## **Research interests:**

The physiological and biomechanical indicators of energy cost during physical activities, namely in swimming. **E-mail:** ajsilva@utad.pt

## 🖾 Hugo Louro

Escola Superior de Desporto de Rio Maior, Av. Dr. Mário Soares. Pavilhão Multisuos, 2040-413 Rio Maior, Portugal