

This is a repository copy of Rasch Analysis of the Health Assessment Questionnaire Disability Index in Psoriatic Arthritis.

White Rose Research Online URL for this paper: http://eprints.whiterose.ac.uk/88222/

Version: Accepted Version

#### **Conference or Workshop Item:**

Ndosi, ME, HSU, M-A, Cappelleri, JC et al. (3 more authors) (2015) Rasch Analysis of the Health Assessment Questionnaire Disability Index in Psoriatic Arthritis. In: 4th World Psoriasis & Psoriatic Arthritis Conference 2015, 08-11 Jul 2015, Stockholm, Sweden.

#### Reuse

Unless indicated otherwise, fulltext items are protected by copyright with all rights reserved. The copyright exception in section 29 of the Copyright, Designs and Patents Act 1988 allows the making of a single copy solely for the purpose of non-commercial research or private study within the limits of fair dealing. The publisher or other rights-holder may allow further reproduction and re-use of this version - refer to the White Rose Research Online record for this item. Where records identify the publisher as the copyright holder, users can verify any specific terms of use on the publisher's website.

#### **Takedown**

If you consider content in White Rose Research Online to be in breach of UK law, please notify us by emailing eprints@whiterose.ac.uk including the URL of the record and the reason for the withdrawal request.



# Rasch Analysis of the Health Assessment Questionnaire Disability Index in Psoriatic Arthritis

Mwidimi Ndosi,<sup>1</sup> Ming-Ann Hsu,<sup>2</sup> Joseph C. Cappelleri,<sup>2</sup> Heather Jones,<sup>3</sup> Amit Chhabra,<sup>4</sup> Philip Helliwell<sup>1</sup>

<sup>1</sup>Leeds Institute of Rheumatic and Musculoskeletal Medicine, University of Leeds, Leeds, UK, <sup>2</sup>Pfizer Inc. Groton, CT, USA, <sup>3</sup>Pfizer Inc. Collegeville, PA, USA, <sup>4</sup>Pfizer Inc. New York, NY, USA

# Background

The cross-cultural validity of the Health Assessment Questionnaire Disability Index (HAQ-DI) in psoriatic arthritis (PSA) has not been well studied.

#### Objective

To assess the validity of the HAQ-DI in PSA and determine its invariance to different patient characteristics including culture.

#### **Patients**

We included patients diagnosed with PsA recruited into GRACE project,<sup>1</sup> carried out over 15 countries in Europe, N America, S America and Asia. The HAQ-DI data from baseline visit was used, including: age, gender, disease duration, disease type and the degree of skin involvement

## Methods

#### Analysis

We undertook Rasch analysis<sup>2</sup> to determine the scale's validity, person separation index (PSI) reliability, unidimensionality, targeting and the invariance of the scale across patient subgroups based on culture, age, gender, disease duration, disease type and extent of skin involvement.

Given fit to the model and unidimensionality, we calibrated an interval-level scale to enable transformation of raw HAQ-DI scores into Rasch-transformed values which can be used in parametric analyses (given a normal distribution and adequate sample sizes) alongside other outcome measures.

## Results

#### **Item Fit Statistics**

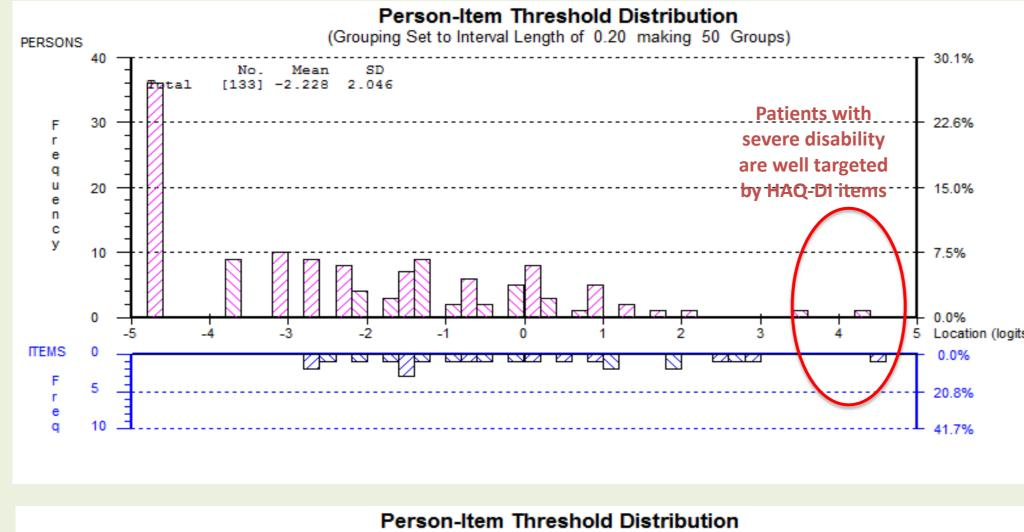
ltem	Loc	SE	Fit Res	X <sup>2</sup>	P
HAQ-DI 1	0.227	0.087	-0.960	13.204	0.067
HAQ-DI 2	0.118	0.087	-0.165	8.080	0.326
HAQ-DI 3	0.236	0.084	2.339	7.320	0.396
HAQ-DI 4	0.826	0.087	0.250	12.825	0.076
HAQ-DI 5	-0.287	0.077	-0.816	10.203	0.177
HAQ-DI 6	-0.552	0.080	-2.154	11.425	0.121
HAQ-DI 7	-0.066	0.080	1.780	8.985	0.254
HAQ-DI 8	-0.503	0.081	-0.878	4.267	0.749
Loc = location SE = Standard error Fit Res = Standardised fit residuals Non-significant p-value for X <sup>2</sup> = fit to the model					

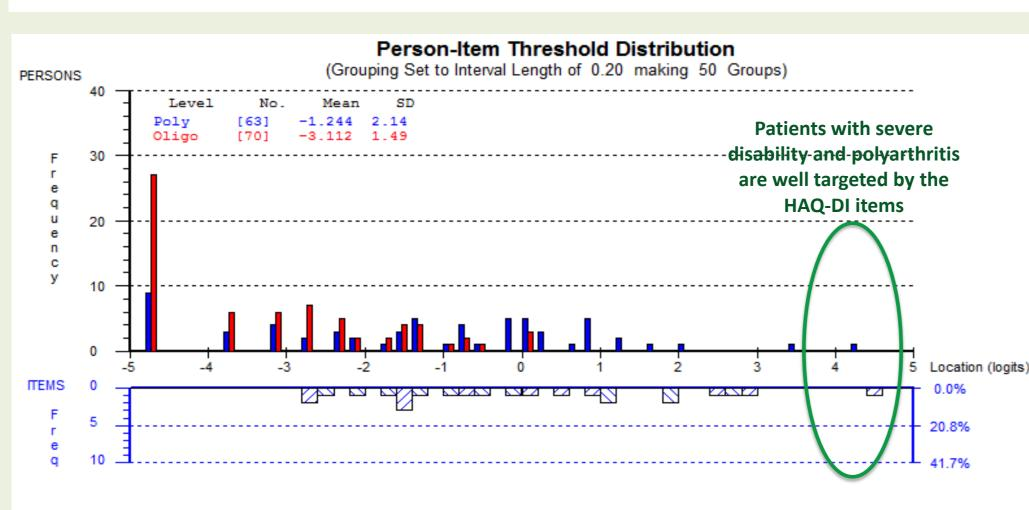
#### Patient characteristics

Total of 503 patients with PsA (diagnosed by a physician)

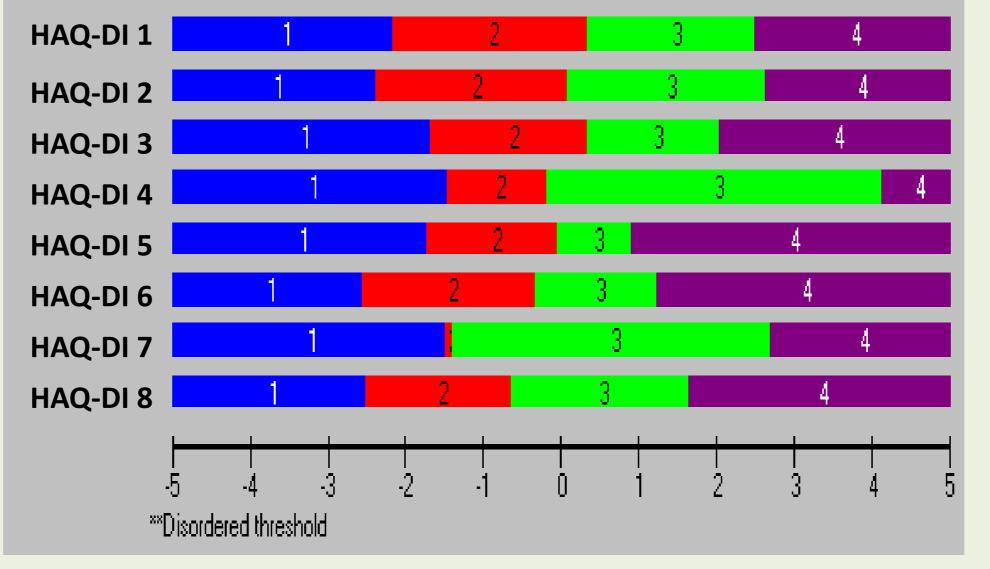
- Male = 287, female = 217
- Mean age = 50.8 years, SD = 13.1
- Psoriatic arthritis duration, mean = 9.8 years, SD = 9.9
- Psoriasis duration, mean = 18.4 years, SD = 13.7

#### Targeting





### Thresholds ordering



## Summary measures of model fit

Region		Model Fit		Smith's Test <sup>3</sup>
	N	χ2 interaction (p)	PSI	Independent t-tests (95%CI)
UK	66	8.575 (0.379)	0.885	0.047 (0.001 to 0.094)
N America	83	5.299 (0.725)	0.860	0.015 (-0.022 to 0.052)
Europe (non-UK)	132	25.356 (0.064)	0.855	0.036 (0.003 to 0.070)
S America	45	6.086 (0.638)	0.765	0.051 (0.003 to 0.100)
Asia	27	8.027 (0.431)	0.818	0.029 (-0.044 to 0.101)
Perfect model fit		P-value > 0.05	>0.7	Lower bound 95%CI < 0.05

PSI = Patient Separation Index Reliability (internal consistency equivalent to Chronbach's alpha) Asia includes Australia, Korea and New Zealand

The sample sizes in S America and Asia were too small to reliably determine model fit

## Interval-level scale calibration

**Person location** 

Raw

Rasch-transformed

score	(on logit scale)	values
0	-4.558	0.0
1	-3.699	2.1
2	-3.080	3.6
3	-2.635	4.7
4	-2.275	5.6
5	-1.963	6.4
6	-1.680	7.0
7	-1.415	7.7
8	-1.160	8.3
9	-0.909	8.9
10	-0.658	9.5
11	-0.406	10.2
12	-0.151	10.8
13	0.109	11.4
14	0.376	12.1
15	0.652	12.8
16	0.943	13.5
17	1.253	14.2
18	1.587	15.0
19	1.953	15.9
20	2.361	16.9
21	2.831	18.1
22	3.404	19.5
23	4.184	21.4
24	5.246	24.0

## The Rasch-transformed values need to be divided by 8 to get a total HAQ score which ranges from 0 to 3.

## Invariance

- The HAQ-DI was invariant to all subgroups of patients in the N America dataset
- In the pooled dataset, the HAQ-DI displayed differential item functioning (DIF) by type of arthritis, where those with oligoarthritis were more likely to have lower scores on the dressing & grooming item than those with polyarthritis.

# Conclusion

In Europe and N America, HAQ-DI is a cross-culturally valid and reliable measure of disability in PsA. Rasch-transformed values can be used with confidence alongside other outcome measures in parametric analyses.

## References

- 1. Helliwell PS, FitzGerald O, Fransen J, et al. The development of candidate composite disease activity and responder indices for psoriatic arthritis (GRACE project). Annals of the Rheumatic Diseases. 2013;72(6):986-91.
- Rasch G. Probabilistic models for some intelligence and attainment tests.
   Chicago: University of Chicago; 1960.
- 3. Smith Jr E. Detecting and evaluating the impact of multidimensionality using item fit statistics and principal component analysis of residuals. Journal of Applied Measurement. 2002; **3**(2): 205-231.