The University of Southern Mississippi The Aquila Digital Community

University Libraries Workshops and Presentations

University Libraries

10-2017

Using Stories and Statistics to Advocate for Support


Elizabeth La Beaud University of Southern Mississippi, Elizabeth.LaBeaud@usm.edu

Follow this and additional works at: http://aquila.usm.edu/libraries workshops

Recommended Citation


La Beaud, Elizabeth, "Using Stories and Statistics to Advocate for Support" (2017). *University Libraries Workshops and Presentations*. 10. http://aquila.usm.edu/libraries_workshops/10

This Other is brought to you for free and open access by the University Libraries at The Aquila Digital Community. It has been accepted for inclusion in University Libraries Workshops and Presentations by an authorized administrator of The Aquila Digital Community. For more information, please contact Joshua.Cromwell@usm.edu.



USING STORIES AND STATISTICS TO ADVOCATE FOR SUPPORT

Elizabeth La Beaud Digital Lab Manager University of Southern Mississippi




KNOW YOUR AUDIENCE

KNOW YOUR AUDIENCE

Qualitative Quantitative

GRETCHEN RUBIN



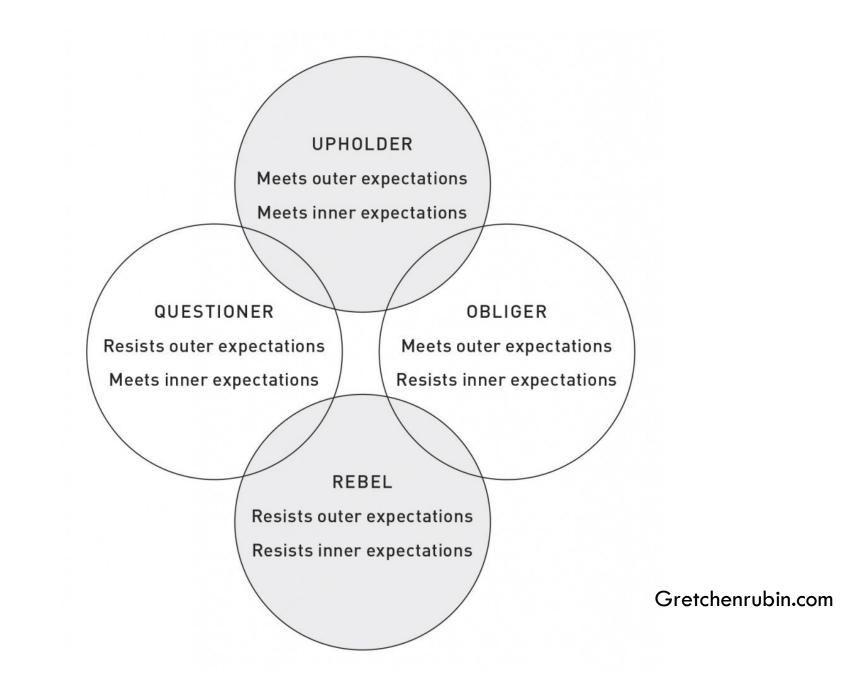


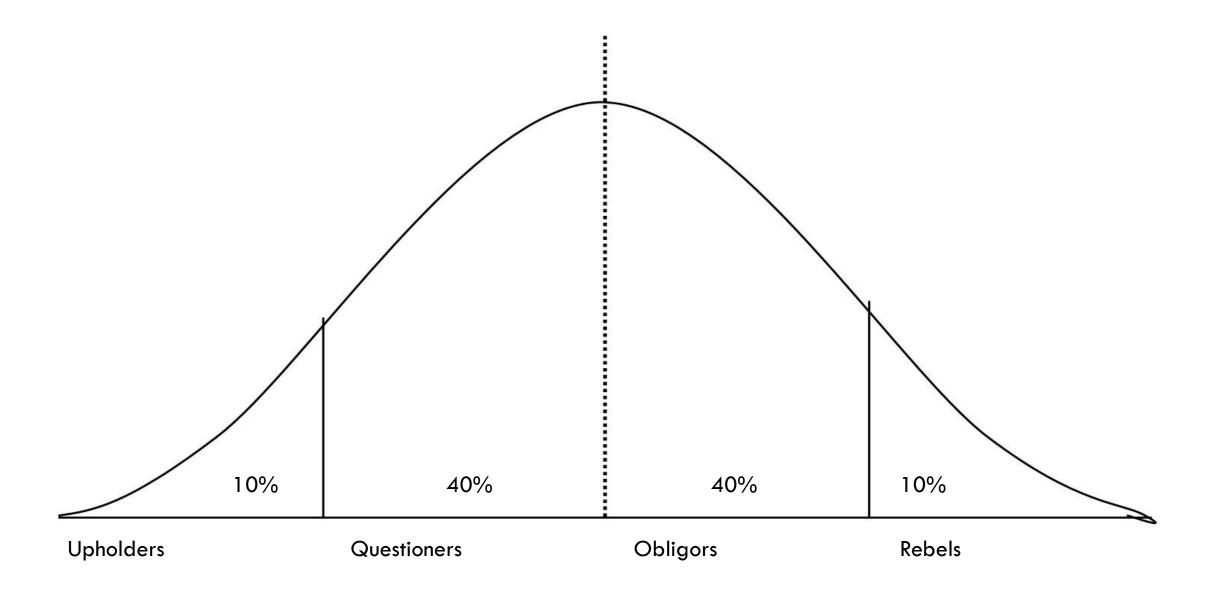
Questioner







gretchenrubin.com









ASK AND EXPLAIN WHY?



ted.com





STORYTIME

ORAL HISTORY



✤ 3-7 minutes

137 countries

1,500-2,000 monthly pageviews

WEDDING PHOTOS

Robert Waller Photographs

Natural disaster

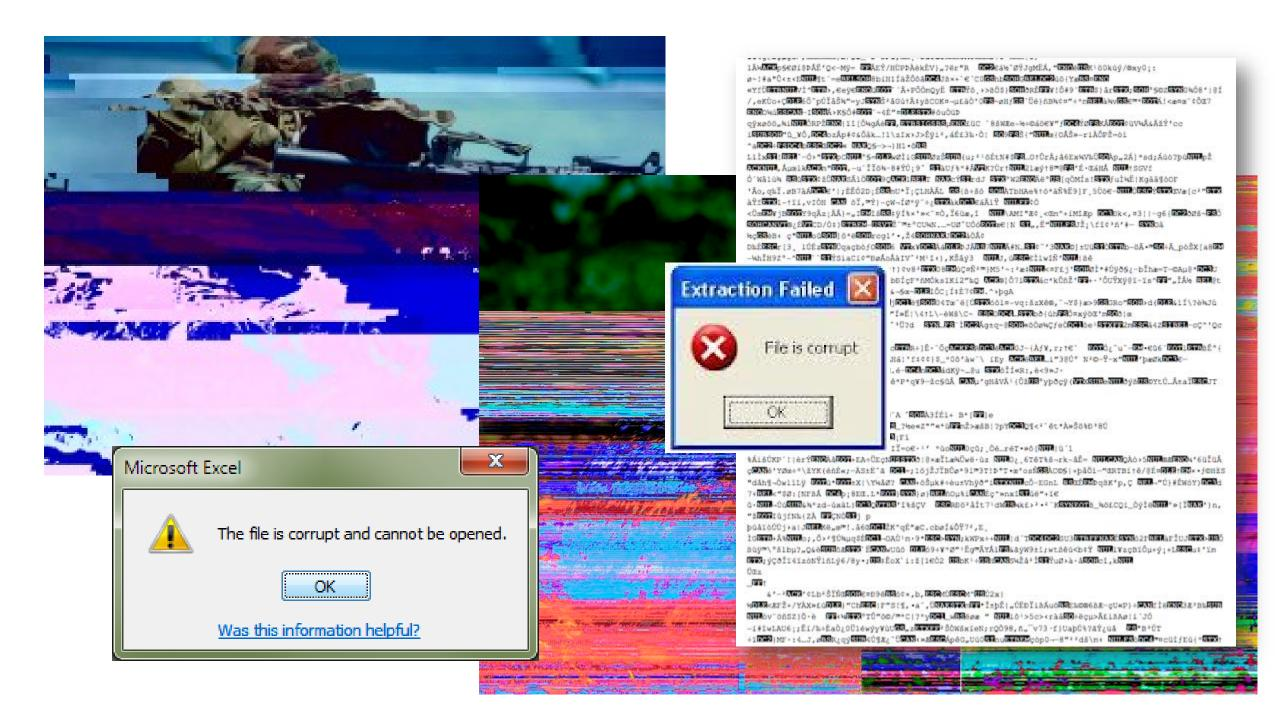




Clinical data

Security concerns





FIXITY

| Collection | Approx. Size | Approx. Time Taken Before | Approx. Time Taken After |
|-----------------|--------------|------------------------------|-----------------------------|
| MD5_art_dept | 10 GB | 40 mins | 5 min |
| MD5_cartoons | 71 GB | 4 hours | 30 min |
| MD5_manuscripts | 953 GB | 2.5 days | 5 hours |

RESULTS

- Dedicated server to run fixity checks
- * Created a measurable timeline for when this method wouldn't work anymore
- Created metrics to persuade administration





VISUALIZING FUNDING FOR LIBRARIES


DATA TOOL TRAINING

Track and Find FUNDING FOR LIBRARIES

A data tool and capacity building training to help libraries and their supporters thrive

EXPLORE DATA TOOL





THANK YOU!