Chapter 4 Routing in Mobile Ad Hoc Networks

Al-Sakib Khan Pathan and Choong Seon Hong

12 Abstract A Mobile Ad Hoc Network (MANET) is built on the fly where a 13 number of wireless mobile nodes work in cooperation without the engagement 14 of any centralized access point or any fixed infrastructure. Two nodes in such a 15 network can communicate in a bidirectional manner if and only if the distance 16 between them is at most the minimum of their transmission ranges. When a 17 node wants to communicate with a node outside its transmission range, a multi-18 hop routing strategy is used which involves some intermediate nodes. Because 19 of the movements of nodes, there is a constant possibility of topology change in 20 MANET. Considering this unique aspect of MANET, a number of routing 21 protocols have been proposed so far. This chapter gives an overview of the past, 22 current, and future research areas for routing in MANET. In this chapter we 23 will learn about the following things: 24

- The preliminaries of mobile ad hoc network
- The challenges for routing in MANET
- Expected properties of a MANET routing protocol
- Categories of routing protocols for MANET
- Major routing protocols for MANET
- Criteria for performance comparison of the routing protocols for MANET
- Achievements and future research directions
- Expectations and reality
- 33 34 35

36 37

38

39

40

25

26

27

28

29

30

31

32

1

3

4.1 Introduction

With the staggering growth of wireless handheld devices and plummeting costs of mobile telecommunications, mobile ad hoc network has emerged as a major area of research for both the academic and the industrial sectors. A mobile ad

⁴¹ A.-S.K. Pathan (\bowtie)

⁴² Department of Computer Engineering, Kyung Hee University, 1 Seocheon, Giheung,

⁴³ Yongin, Gyeonggi 449701, Korea

 $e-mail: spathan@networking.khu.ac.kr, pathan_sakib@yahoo.com$

S. Misra et al. (eds.), *Guide to Wireless Ad Hoc Networks*,

Computer Communications and Networks, DOI 10.1007/978-1-84800-328-6_4, © Springer-Verlag London Limited 2009

hoc network (MANET) is built on the fly where a number of mobile nodes 45 work in cooperation without the engagement of any centralized access point 46 or any fixed infrastructure. MANETs are self-organizing, self-configuring, 47 and dynamic topology networks, which form a particular class of multi-hop 48 networks. Minimal configuration, absence of infrastructure, and quick deploy-40 ment make them convenient for combat, medical, and other emergency 50 situations. All nodes in a MANET are capable of movement and can be 51 interconnected in an arbitrary manner. 52

53 The issue of routing in MANET is somewhat challenging and non-trivial. Due to the mobility of the nodes, connectivity between any two nodes in the network is 54 considered intermittent and often it is very difficult, if not impossible to use 55 traditional wired network's routing mechanisms. Basically, the major challenges 56 for routing in MANET are imposed by the resource constraints and mobility of 57 58 the nodes participating in the network. As there is no fixed infrastructure in such a 59 network, we consider each node as a host and a router at the same time. Hence, 60 during routing of data packets within the network, at each hop, each host also has 61 to perform the tasks of a router. In fact, these special aspects of mobile ad hoc 62 networks have attracted many researchers to work on solving the routing issues in 63 MANET. A sample model of mobile ad hoc network is presented here in Fig. 4.1, 64 which consists of some mobile devices with wireless communication facilities.

⁶⁵ So far, a significant number of proposals for routing in MANET have seen the ⁶⁶ daylight. However, it is apparent that there could not be a single solution for ⁶⁷ routing in MANETs. Different deployment scenarios and application-dependent ⁶⁸ requirements need the employment of different types of routing mechanisms. In ⁶⁹ this chapter, we will learn about the routing protocols for MANET, their ⁷⁰ features, advantages, drawbacks, and future expectations.

Let us start this chapter with a brief background of MANET. We will know about how the practitioners, researchers, scientists, and industrialists have tried



Fig. 4.1. An Example of Mobile Ad Hoc Network (MANET)

89

to solve this challenging issue for MANET. We will know various types of
 routing schemes those are already proposed or those could be applied for these
 types of networks. Considering the practical scenarios, we will also discuss how
 the reality might betray the expectations.

4.2 Background

94 95 96

97

From the advent of packet radio network up to today's MANET, the whole life cycle of ad hoc networks can be categorized mainly into three parts: first generation, second generation, and third generation. Today's ad hoc networks are considered as the third-generation networks.

The first generation goes back to 1972. At that time, they were called PRNET (Packet Radio Networks). In 1973, the Defense Advanced Research Projects Agency (DARPA) initiated research on the feasibility of using packetswitched radio communications to provide reliable computer communications [1, 2]. This development was motivated by the need to provide computer network access to mobile hosts and terminals, and to provide computer communications in a mobile environment.

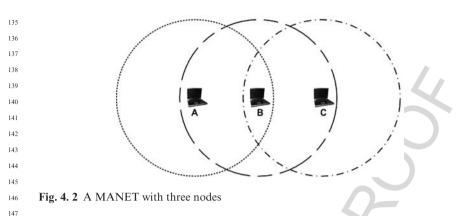
The second generation of ad hoc networks emerged in 1980s, when the ad hoc network systems were further enhanced and implemented as a part of the SURAN (Survivable Adaptive Radio Networks) program [3]. This provided a packet-switched network to the mobile battlefield in an environment without infrastructure. This program proved to be beneficial in improving the radio performance by making them smaller, cheaper, and resilient to electronic attacks.

In the 1990s, the concept of commercial ad hoc networks arrived with handheld computers and other small portable communication equipments. At the same time, the idea of a collection of mobile nodes was proposed at several research conferences. From then up to today, research works have been going on for solving various issues of mobile ad hoc networks.

We mentioned the formal definition of a mobile ad hoc network earlier. Let 122 us investigate how the unique characteristics of MANET make the task of 123 124 routing complicated. So far we have learnt that the major features of this type of network are each node is considered both as a host and as a router; the nodes 125 in the network are allowed to move while participating in the network; for their 126 connectivity they use wireless communications; there is no centralized entity in 128 the network; and the nodes are mainly battery-powered. Now, let us consider 129 the following network structure for starting our discussion on routing in MANET. 130 131

Example 4.1 In Fig. 4.2, a sample model of MANET is presented where there

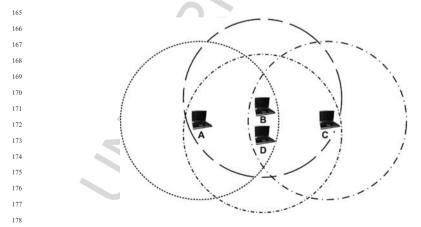
are three nodes; A, B, and C. The radio transmission ranges of the nodes are shown as circles.



In the figure, node A and node B are within the transmission ranges of each 148 other. We call any of these nodes as a neighbor of the other. Likewise, B and C 149 are neighbors. But, A and C are not neighbors as none of their transmission 150 ranges covers other node. In this setting, the neighbors can communicate 151 directly and no routing is required. But, if node A and C want to communicate 152 with each other, they must seek help from node B, who can help them by 153 forwarding their data packets. Here, we can reach this decision that it is quite 154 natural. Yes, it could be done as node A knows about B and C knows about B, 155 so both A and C can use B as an intermediate node for their communications! 156 Simple neighbor information could be used in such a case. 157

 E_{159} Example 4.2 Now, the task of routing data packets becomes more complicated if we consider a model like that presented in Fig. 4.3.

With the addition of node **D**, we have several options to exchange data between A and C. For example, a packet from A can take the path, A-B-C or A-D-C or A-D-B-C or A-B-D-C. This is where we need to employ efficient mechanism or logic for routing the packet in the best possible way. The whole





scenario gets even more complicated with the increase of the number of nodes in 180 the network. If two nodes are far from each other and if they must have to 181 communicate using a path involving multiple intermediate nodes, in that case, 182 neighbor information might not be enough to solve the problem. Even if 183 neighbor information is used, it is not possible or inefficient for a MANET to 184 provide the full topological information to each node in the network. Because 185 of the mobility of nodes within the network, the scenario becomes more and 186 more complex. Hence, to allow a MANET to operate successfully maintaining 187 all the properties of ad hoc networks, different routing protocols were devel-188 oped by the practitioners. Sometimes, choosing a single routing protocol does 180 not provide the complete solution, rather the system and environment settings 190 require different approaches of routing. As we have seen in Figs. 4.2 and 4.3, 191 based on the situation we can apply different routing mechanisms. While only 192 neighbor information is enough for solving the routing problem in Fig. 4.2, 193 some extra mechanism is necessary for efficient routing in case of Fig. 4.3. 194

4.3 Routing Protocols

195 196

197 198

205

207 208

209

210

From the very beginning of the concept of mobile ad hoc network, the researchers took the issue of routing as a major challenge. With the course of time, many routing protocols have been proposed. In this section, we will learn about various routing protocols for MANET, their major aspects, and their relative pros and cons.

4.3.1 Expected Properties of MANET Routing Protocols

Considering the special properties of MANET, when thinking about any routing protocol, we generally expect the following properties, though all of these might not be possible to incorporate in a single solution:

A routing protocol for MANET should be distributed in manner in order to increase its reliability. Where all nodes are mobile, it is unacceptable to have a routing protocol that requires a centralized entity. Each node should be intelligent enough to make routing decisions using other collaborating nodes. A distributed but virtually centralized protocol might be a good idea.

- The routing protocol should assume routes as unidirectional links. Wireless medium may cause a wireless link to be opened in unidirection only due to physical factors. It may not be possible to communicate bidirectionally. Thus a routing protocol must be designed considering unidirectional links.
- The routing protocol should be power-efficient. It should consider every possible measure to save power, as power is very important for small battery powered devices. To save power, the routing-related loads could be distributed among the participating nodes.

The routing protocol should consider its security. MANET routing proto-225 cols in many cases lack proper security. Generally, a wireless medium is 226 highly vulnerable and susceptible to various sorts of threats and attacks. 227 Because of the use of wireless technology in MANETs, the methods of 2.28 attacks against such networks are larger in scale than those of their wired 220 counterparts [4, 5]. At physical layer, denial of service attacks may be 230 avoided using coded or frequency hopping spread spectrum; however, at routing level, we need authentication for communicating nodes, nonrepudiation, and encryption for private networking to shun hostile entities. 233

- Hybrid protocols, which combine the benefits of different routing protocols can be preferred in most of the cases. A protocol should be much more reactive (which reacts on demand) than proactive (which uses periodic refreshment of information) to avoid protocol overhead.
- A routing protocol should be aware of Quality of Service (QoS). It should know about the delay and throughput for the route of a source-destination pair, and must be able to verify its longevity so that a real-time application may rely on it.

4.3.2 Categorizing the Routing Protocols for MANET

246 One of the most interesting aspects for routing in MANET, which many 247 research works have tried to solve is, whether or not the nodes in the network 248 should keep track of routes to all possible destinations, or instead keep track of 249 only those destinations of immediate interest. Generally, a node in MANET 250 does not need a route to a destination until the node is necessarily be the 251 recipient of packets, either as the final destination or as an intermediate node 2.52 along the path from the source to the destination. As this is still a controversial 253 issue, we can assume that the mechanism should not be fixed for all types of 254 settings, instead based on the situation and application at hand, any of the 255 methods could be chosen.

Though there is no common consensus about the method of keeping the
 information about routes in the network, many routing protocols have been
 proposed by this time on the basis of all the available methods. The routing
 protocols for MANET could be broadly classified into two major categories:

- Proactive Routing Protocols
- Reactive Routing Protocols
- 263 264

265

242 243

244 245

4.3.2.1 Proactive Routing Protocols

Proactive protocols continuously learn the topology of the network by exchanging topological information among the network nodes. Thus, when there is a
need for a route to a destination, such route information is available immediately. The main concern regarding using a proactive routing protocol is: if the

network topology changes too frequently, the cost of maintaining the network 270 might be very high. Moreover, if the network activity is low, the information about the actual topology might even not be used and, in such a case, the investment with such limited transmission ranges and energies is lost, which 273 might result in a shorter lifetime of the network than that is expected. Proactive 274 protocols are sometimes called as table-driven routing protocols. 275

276 278

4.3.2.2 Reactive Routing Protocols

270 The reactive routing protocols, on the other hand, are based on some sort of 280 *querv-reply* dialog. Reactive protocols proceed for establishing route(s) to the 281 destination only when the need arises or on demand basis. They do not need 282 periodic transmission of topological information of the network; hence, they 283 primarily seem to be resource-conserving protocols. Reactive protocols are also 284 known as on-demand routing protocols. 285

286 287

288

296

308

4.3.2.3 Hybrid Routing Protocols

Often reactive or proactive feature of a particular routing protocol might not be 289 enough; instead a mixture might yield better solution. Hence, in the recent days, 290 several hybrid protocols are also proposed. The hybrid protocols include some 291 of the characteristics of proactive protocols and some of the characteristics of 292 reactive protocols. 293

Based on the method of delivery of data packets from the source to destina-294 tion, classification of the MANET routing protocols could be done as follows: 295

- Unicast Routing Protocols: The routing protocols that consider sending 297 information packets to a single destination from a single source.
- 298 • Multicast Routing Protocols: Multicast is the delivery of information to a 299 group of destinations simultaneously, using the most efficient strategy to 300 deliver the messages over each link of the network only once, creating copies 301 only when the links to the destinations split. Multicast routing protocols for 302 MANET use both multicast and unicast for data transmission. 303
- Multicast routing protocols for MANET can be classified again into two 304 categories: 305
- 306 Tree-based multicast protocol 307
 - Mesh-based multicast protocol ٠

Mesh-based routing protocols use several routes to reach a destination while 309 the tree-based protocols maintain only one path. Tree-based protocols ensure 310 less end-to-end delay in comparison with the mesh-based protocols. Besides all 311 of these categories, recently some geocast [6] routing protocols are also pro-312 posed, which aim to send messages to some or all of the wireless nodes within a 313 particular geographic region. Often the nodes know their exact physical 314

positions in a network, and these protocols use that information for transmitting packets from the source to the destination(s).

4.3.3 Proposed Routing Protocols: Major Features

In this section, we will investigate the major routing protocols for MANET. We will explore their distinctive features with easily understandable examples wherever necessary.

4.3.3.1 Proactive Routing Protocols

317 318 319

320 321

322

323

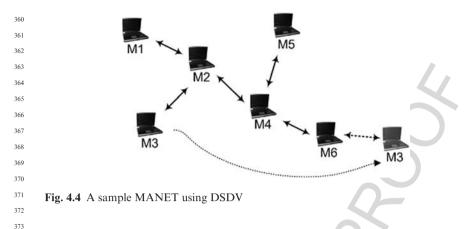
324 325 326

327

³²⁸ Dynamic Destination-Sequenced Distance-Vector Routing Protocol

329 Dynamic Destination-Sequenced Distance-Vector Routing Protocol (DSDV) 330 [7] is developed on the basis of Bellman–Ford routing [8] algorithm with some 331 modifications. In this routing protocol, each mobile node in the network keeps 332 a routing table. Each of the routing table contains the list of all available 333 destinations and the number of hops to each. Each table entry is tagged with 334 a sequence number, which is originated by the destination node. Periodic 335 transmissions of updates of the routing tables help maintaining the topology 336 information of the network. If there is any new significant change for the 337 routing information, the updates are transmitted immediately. So, the routing 338 information updates might either be periodic or event-driven. DSDV protocol 339 requires each mobile node in the network to advertise its own routing table to its 340 current neighbors. The advertisement is done either by broadcasting or by 341 multicasting. By the advertisements, the neighboring nodes can know about 342 any change that has occurred in the network due to the movements of nodes. 343

The routing updates could be sent in two ways: one is called a "full dump" and 344 another is "incremental." In case of full dump, the entire routing table is sent to 345 the neighbors, whereas in case of *incremental* update, only the entries that 346 require changes are sent. Full dump is transmitted relatively infrequently 347 when no movement of nodes occur. The incremental updates could be more 348 appropriate when the network is relatively stable so that extra traffic could be 349 avoided. But, when the movements of nodes become frequent, the sizes of the 350 incremental updates become large and approach the network protocol data unit 351 (NPDU). Hence, in such a case, full dump could be used. Each of the route 352 update packets also has a sequence number assigned by the transmitter. For 353 updating the routing information in a node, the update packet with the highest 354 sequence number is used, as the highest number means the most recent update 355 packet. Each node waits up to certain time interval to transmit the advertise-356 ment message to its neighbors so that the latest information with better route to 357 a destination could be informed to the neighbors. Let us explain DSDV routing 358 protocol with an example. 359



Example 4.3 Figure 4.4 shows a sample network consisting of six mobile nodes. 374 Table 1.1 shows a sample structure of the forwarding table maintained in node 375 M2. The *Install* time field helps determine when to delete a stale route. As in 376 DSDV, any change in the routing path is immediately propagated throughout 377 the network, it is very rare that deletion of stale routes occur. The Stable data 378 field contains the pointers that are needed to be stored when there is a competi-379 tion with other possible routes to any particular destination. Table 1.2 shows a 380 sample advertisement table of node M2 using DSDV. 381

Now, in Fig. 4.4, if a node, say M3, moves close to M6, only the entry for M3
needs to be changed. After some time M2 will get the information of M3 from
M4, as M4 will get the information about M3 from M6, and accordingly M2
can adjust the entry for M3 in its own routing (forwarding) table. If M3 quits
the network after some time interval, its entry will be deleted from M2's routing
table.

388 389

396

³⁹⁰ Wireless Routing Protocol

Wireless Routing Protocol (WRP) [9] belongs to the general class of path-finding algorithms [8, 10, 11], defined as the set of distributed shortest-path algorithms that calculate the paths using information regarding the length and second-to-last hop of the shortest path to each destination. WRP reduces the number of cases in

397	4	Table 1	.1 Struc	ture of node M2's fo	orwarding ta	ble	
398	Destination	Next Hop	Metric	Sequence Number	Install	Flags	Stable_data
399	M1	M1	1	S593_M1	T001_M2	_	Ptrl_M1
400	M2	M2	0	S983_M2	T001_M2	_	Ptrl_M2
401	M3	M3	1	S193_M3	T002_M2	_	Ptrl_M3
402	M4	M4	1	S233_M4	T001_M2	_	Ptrl_M4
403	M5	M4	2	S243_M5	T001_M2	_	Ptrl_M5
404	M6	M4	2	S053_M6	T002_M2	-	Ptrl_M6

A.-S.K. Pathan and C.S. Hong

Table 1.2	Route table ad	vertised by node M2
Destination	Metric	Sequence Number
M1	1	S593_M1
M2	0	S983_M2
M3	1	S193_M3
M4	1	S233_M4
M5	2	S243_M5
M6	2	S053_M6

413

which a temporary routing loop can occur. For the purpose of routing, each node maintains four things:

- ⁴¹⁷ 1. A distance table
- ⁴¹⁸ 2. A routing table
- 419 3. A link-cost table
- 420 4. A message retransmission list (MRL)

The distance table of node x contains the distance of each destination node y via each neighbor z of x and the predecessor node reported by z. The routing table of node x is a vector with an entry for each known destination y, which specifies:

- The identifier of the destination *y*
- The distance to the destination y
- The predecessor of the chosen shortest path to y
- The successor of the chosen shortest path to y
- A tag to identify whether the entry is a simple path, a loop, or invalid
- Storing predecessor and successor in the table is beneficial to detect loops and to avoid count-to-infinity problems.

The link-cost table of node x lists the cost of relaying information through each neighbor z, and the number of periodic update periods that have elapsed since node x received any error-free message from z. The message retransmission list (MRL) contains information to let a node know which of its neighbors has not acknowledged its update message and to retransmit the update message to that neighbor.

WRP uses periodic update message transmissions to the neighbors of a node. 440 The nodes in the response list of update message (which is formed using MRL) 441 should send acknowledgments. If there is no change from the last update, the 447 nodes in the response list should send an *idle Hello* message to ensure connec-443 tivity. A node can decide whether to update its routing table after receiving an 444 update message from a neighbor and always it looks for a better path using the 445 new information. If a node gets a better path, it relays back that information to 446 the original nodes so that they can update their tables. After receiving the 447 acknowledgment, the original node updates its MRL. Thus, each time the 448 consistency of the routing information is checked by each node in this protocol, 449

which helps to eliminate routing loops and always tries to find out the best solution for routing in the network.

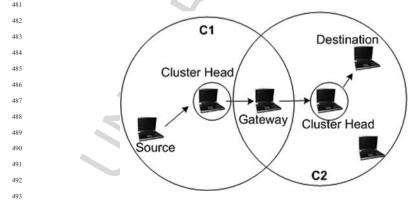
452 453

454 Cluster Gateway Switch Routing Protocol

455 Cluster Gateway Switch Routing Protocol (CGSR) [12] considers a clustered 456 mobile wireless network instead of a "flat" network. For structuring the net-457 work into separate but interrelated groups, cluster heads are elected using a 458 cluster head selection algorithm. By forming several clusters, this protocol 450 achieves a distributed processing mechanism in the network. However, one 460 drawback of this protocol is that, frequent change or selection of cluster 461 heads might be resource hungry and it might affect the routing performance. 462 CGSR uses DSDV protocol as the underlying routing scheme and, hence, it has 463 the same overhead as DSDV. However, it modifies DSDV by using a hierarch-464 ical cluster-head-to-gateway routing approach to route traffic from source to 465 destination. Gateway nodes are nodes that are within the communication 466 ranges of two or more cluster heads. A packet sent by a node is first sent to its 467 cluster head, and then the packet is sent from the cluster head to a gateway to 468 another cluster head, and so on until the cluster head of the destination node is 469 reached. The packet is then transmitted to the destination from its own cluster 470 head. 471

Example 4.4 Figure 4.5 shows two clusters C1 and C2 each of which has a
 cluster head. A gateway is the common node between two clusters. Any source
 node passes the packet first to its own cluster head, which in turn passes that to
 the gateway.

The gateway relays the packet to another cluster head and this process continues until the destination is reached. In this method, each node must keep a "*cluster member table*" where it stores the destination cluster head for each mobile node in the network. These cluster member tables are broadcasted by each node periodically using the DSDV algorithm. Nodes update their





cluster member tables on reception of such a table from a neighbor. Also each
node maintains a routing table that is used to determine the next hop to reach
the destination.

498

500

509

⁴⁹⁹ Global State Routing

In Global State Routing (GSR) protocol [13], nodes exchange vectors of link states among their neighbors during routing information exchange. Based on the link state vectors, nodes maintain a global knowledge of the network topology and optimize their routing decisions locally. Functionally, this protocol is similar to DSDV, but it improves DSDV in the sense that it avoids flooding of routing messages. In this protocol, each node maintains one list and three tables. They are:

- A neighbor list
- A topology table
 - A next hop table
- A distance table

Neighbor list contains the set of neighboring nodes of a particular node x. Each destination y has an entry in the topology table of x. Each entry in this topology table has two parts, one is the link state information reported by destination y and the other is the timestamp indicating the time node y has generated this link state information. Next hop contains the identity of the next hop node, to which a packet is to be forwarded to reach a particular destination. The distance table contains the shortest distance between x and y.

Though the operational structure of GSR is similar to DSDV, it does not flood the link state packets. Instead, in this protocol nodes maintain link state table based on the up-to-date information received from neighboring nodes, and periodically exchange it with their local neighbors only. Information disseminated as the link state with larger sequence number replaces the one with smaller sequence number.

525

526 Fisheye State Routing

527 Fisheve State Routing (FSR) [14] is built on top of GSR. The novelty of FSR is 528 that it uses a special structure of the network called the "fisheye." This protocol 529 reduces the amount of traffic for transmitting the update messages. The basic 530 idea is that each update message does not contain information about all nodes. 531 Instead, it contains update information about the nearer nodes more frequently than that of the farther nodes. Hence, each node can have accurate and exact 533 information about its own neighboring nodes. The following example explains 534 the fisheye state routing protocol. 535

Example 4.5 In FSR, the network is viewed as a fisheye by each participating node. An example of this special structure is shown in Fig. 4.6.

Here, the *scope* of fisheye is defined as the set of nodes that can be reached within a given number of hops from a particular center node. In the figure, we

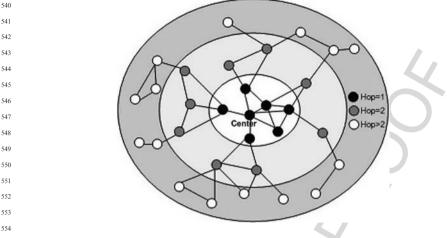


Fig. 4.6 Fisheye structure

have shown three scopes with one, two, and three hops. The center node has the
 most accurate information about all nodes in the white circle and so on. Each
 circle contains the nodes of a particular hop from a center node. The advantage
 of FSR is that, even if a node does not have accurate information about a
 destination, as the packet moves closer to the destination, more correct information about the route to the destination becomes available.

563

555

⁵⁶⁴ Hierarchical State Routing

565 Hierarchical State Routing (HSR) [14] combines dynamic, distributed multilevel 566 hierarchical clustering technique with an efficient location management scheme. 567 This protocol partitions the network into several clusters where each elected cluster 568 head at the lower level in the hierarchy becomes member of the next higher level. 569 The basic idea of HSR is that each cluster head summarizes its own cluster 570 information and passes it to the neighboring cluster heads using gateways. After 571 running the algorithm at any level, any node can flood the obtained information to 572 its lower level nodes. The hierarchical structure used in this protocol is efficient 573 enough to deliver data successfully to any part of the network. 574

Example 4.6 Figure 4.7 shows the clustering and hierarchy used in HSR. Here,
each node has a hierarchical address by which it could be reached. A gateway
can be reached from the root via more than one path; hence it can have more
than one hierarchical address.

579

⁵⁸⁰ Zone-Based Hierarchical Link State Routing Protocol

In Zone-Based Hierarchical Link State Routing (ZHLS) protocol [15], the network is divided into non-overlapping zones as in cellular networks. Each node knows the node connectivity within its own zone and the zone connectivity

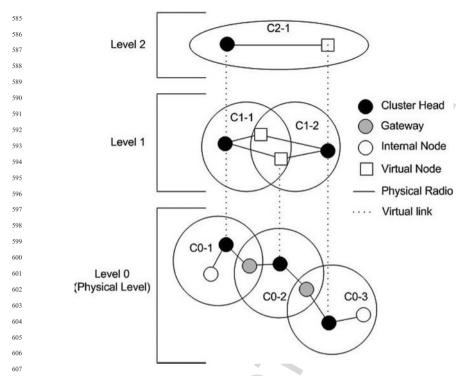


Fig. 4.7 Clustering and hierarchical structure used in HSR

information of the entire network. The link state routing is performed by
 employing two levels: node level and global zone level. ZHLS does not have
 any cluster head in the network like other hierarchical routing protocols. The
 zone level topological information is distributed to all nodes. Since only zone
 ID and node ID of a destination are needed for routing, the route from a source
 to a destination is adaptable to changing topology. The zone ID of the destina tion is found by sending one *location request* to every zone.

Landmark Ad Hoc Routing

608

618

Landmark Ad Hoc Routing (LANMAR) [16] combines the features of Fisheye 621 State Routing (FSR) and Landmark Routing [17]. It uses the concept of land-622 *mark* from Landmark Routing, which was originally developed for fixed wide 623 area networks. A *landmark* is defined as a router whose neighbor routers within 624 a certain number of hops contain routing entries for that router. Using this 625 concept for the nodes in the MANET, LANMAR divides the network into 626 several pre-defined logical subnets, each with a pre-selected *landmark*. All nodes 627 in a subnet are assumed to move as a group, and they remain connected to each 628 other via Fisheye State Routing (FSR). The routes to the landmarks, and hence 629

the corresponding subnets, are proactively maintained by all nodes in the network through the exchange of distance-vectors. LANMAR could be regarded as an extension of FSR, which exploits group mobility by *summarizing* the routes to the group members with a single route to a *landmark*.

634

⁶³⁵ Optimized Link State Routing

Optimized Link State Routing (OLSR) [18] protocol inherits the stability of link 637 state algorithm. Usually, in a pure link state protocol, all the links with neighbor 638 nodes are declared and are flooded in the entire network. But, OLSR is an 639 optimized version of a pure link state protocol designed for MANET. This 640 protocol performs hop-by-hop routing; that is, each node in the network uses its 641 most recent information to route a packet. Hence, even when a node is moving, 642 643 its packets can be successfully delivered to it, if its speed is such that its movements could at least be followed in its neighborhood. The optimization in the 644 routing is done mainly in two ways. Firstly, OLSR reduces the size of the 645 control packets for a particular node by declaring only a subset of links with 646 the node's neighbors who are its *multipoint relay selectors*, instead of all links in 647 the network. Secondly, it minimizes flooding of the control traffic by using only 648 the selected nodes, called *multipoint relays* to disseminate information in the 649 network. As only multipoint relays of a node can retransmit its broadcast 650 messages, this protocol significantly reduces the number of retransmissions in 651 a flooding or broadcast procedure. 652

Example 4.7 Figure 4.8 shows a sample network structure used in OLSR.
 OLSR protocol relies on the selection of multipoint relay (MPR) nodes.

Each node calculates the routes to all known destinations through these nodes. These MPRs are selected among the one hop neighborhood of a node using the bidirectional links, and they are used to minimize the amount of broadcast traffic in the network.

4.3.3.2 Reactive Routing Protocols

All of the protocols mentioned in the previous section use periodic transmissions of routing information. In this section, we will investigate the working principles of some reactive routing protocols for mobile ad hoc networks. As stated earlier, unlike proactive protocols, reactive protocols proceed for finding a route to a destination only when a source node needs to transmit data to another node in the network.

669

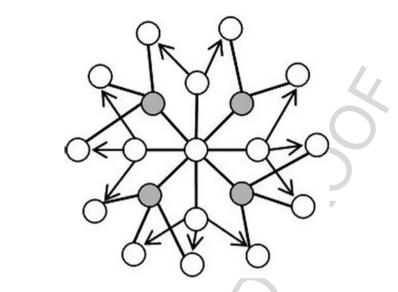
660 661

662

⁶⁷⁰ Associativity-Based Routing

Associativity-Based Routing (ABR) [19] protocol defines a new type of routing metric for mobile ad hoc networks. This routing metric is termed as *degree of association stability*. In this routing protocol, a route is selected based on the

A.-S.K. Pathan and C.S. Hong



⁶⁹² Fig. 4.8 Multipoint Relays (MPRs) are in gray color. The transmitting node is shown at the center of the sample structure

degree of association stability of mobile nodes. Each node periodically gener-695 ates beacon to announce its existence. Upon receiving the beacon message, a 696 neighbor node updates its own associativity table. For each beacon received, the 697 associativity tick of the receiving node with the beaconing node is increased. A 698 high value of associativity tick for any particular beaconing node means that the 699 node is relatively static. Associativity tick is reset when any neighboring node 700 moves out of the neighborhood of any other node. ABR protocol has three 701 phases for the routing operations: 702

Route discovery

694

703

704

705

706

- Route reconstruction
- Route deletion

The route discovery phase is done by a broadcast query and await-reply (BQ-707 REPLY) cycle. When a source node wants to send message to a destination, it 708 sends the query. All other nodes receiving the query append their addresses and 709 their associativity ticks with their neighbors along with QoS information to the 710 query packet. A downstream node erases its immediate upstream node's associativity tick entries and retains only the entry concerned with itself and its 712 upstream node. This process continues and eventually the packet reaches the 713 destination. On receiving the packet with the associativity information, the 714 destination chooses the best route and sends the REPLY packet using that path. If there are multiple paths with same overall degree of association stabi-716 lity, the route with the minimum number of hops is selected. Route reconstruc-717 tion is needed when any path becomes invalid or broken for the mobility or 718 failure of any intermediate node. If a source or upstream node moves, a route 719

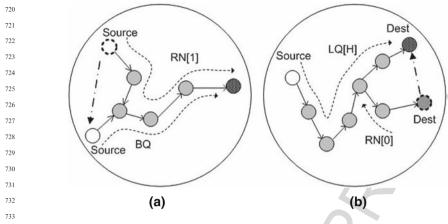


Fig. 4. 9 Route maintenance in ABR for two different scenarios

notification (RN) message is used to erase the route entries associated with
downstream nodes. When the destination node moves, the destination's
immediate upstream node erases its route. A localized query (LQ[H]) process,
where H refers to the hop count from the upstream node to the destination, is
initiated to determine whether the node is still reachable or not. Route deletion
broadcast is done if any discovered route is no longer needed. Figure 4.9 shows
the working principle of ABR protocol.

Example 4.8 Figure 4.9 shows two different scenarios for route maintenance
 where ABR is used. In Figure 4.9(a), the source moves to another place, as a
 result of which a new BQ request is used to find out the route to the destination.
 The RN [1] message is used to erase the route entries associated with the
 downstream nodes. In Figure 4.9(b), the destination changed its position.
 Hence, immediate upstream node erases its route and determines if the node
 is still reachable by a localized query (LQ[H]) process.

751

743

734 735

⁷⁵² Signal Stability–Based Adaptive Routing Protocol

Signal Stability-Based Adaptive Routing (SSA) [20] protocol focuses on 754 obtaining the most stable routes through an ad hoc network. The protocol 755 performs on-demand route discovery based on signal strength and location 756 stability. Based on the signal strength, SSA detects weak and strong channels in 757 the network. SSA can be divided into two cooperative protocols: the Dynamic 758 Routing Protocol (DRP) and the Static Routing Protocol (SRP). DRP uses two 759 tables: Signal Stability Table (SST) and Routing Table (RT). SST stores the 760 signal strengths of the neighboring nodes obtained by periodic beacons from 761 the link layer of each neighboring node. These signal strengths are recorded as 762 weak or strong. DRP receives all the transmissions and, after processing, it 763 passes those to the SRP. SRP passes the packet to the node's upper layer stack if 764

it is the destination. Otherwise, it looks for the destination in routing table and 765 forwards the packet. If there is no entry in the routing table for that destination, 766 it initiates the route-finding process. Route-request packets are forwarded to 767 the neighbors using the strong channels. The destination, after getting the 768 request, chooses the first arriving request packet and sends back the reply. 760 The DRP reverses the selected route and sends a route-reply message back to 770 the initiator of route-request. The DRPs of the nodes along the path update 771 their routing tables accordingly. In case of a link failure, the intermediate nodes send an error message to the source indicating which channel has failed. The 773 source in turn sends an *erase* message to inform all nodes about the broken link 774 and initiates a new route-search process to find a new path to the destination. 775

776 777

Temporarily Ordered Routing Algorithm

779 Temporally Ordered Routing Algorithm (TORA) [21] is a reactive routing 780 protocol with some proactive enhancements where a link between nodes is 781 established creating a Directed Acyclic Graph (DAG) of the route from the 782 source node to the destination. This protocol uses a "link reversal" model in 783 route discovery. A route discovery query is broadcasted and propagated 784 throughout the network until it reaches the destination or a node that has 785 information about how to reach the destination. TORA defines a parameter, 786 termed *height*. *Height* is a measure of the distance of the responding node's 787 distance up to the required destination node. In the route discovery phase, this 788 parameter is returned to the querying node. As the query response propagates 789 back, each intermediate node updates its TORA table with the route and height 790 to the destination node. The source node then uses the *height* to select the best 791 route toward the destination. This protocol has an interesting property that it 792 frequently chooses the most convenient route, rather than the shortest route. 793 For all these attempts, TORA tries to minimize the routing management traffic 794 overhead.

795 796

⁷⁹⁷ Cluster-Based Routing Protocol

Cluster-Based Routing Protocol (CBRP) [22] is an on-demand routing proto-799 col, where the nodes are divided into clusters. For cluster formation, the 800 following algorithm is employed. When a node comes up in the network, it 801 has the undecided state. The first task of this node is to start a timer and to 802 broadcast a HELLO message. When a cluster-head receives this HELLO 803 message, it replies immediately with a triggered HELLO message. After that, 804 when the node receives this answer, it changes its state into the *member* state. 805 But when the node gets no message from any cluster-head, it makes itself as a 806 cluster-head, but only when it has bidirectional link to one or more neighbor 807 nodes. Otherwise, when it has no link to any other node, it stays in the undecided 808 state and repeats the procedure with sending a HELLO message again. 809

Each node has a neighbor table. For each neighbor, the node keeps the status of the link and state of the neighbor in the neighbor table. A cluster head keeps information about all of its members in the same cluster. It also has a cluster adjacency table, which provides information about the neighboring clusters.

Example 4.9 The network structure shown in Fig. 4.5 could be used to explain 815 the clustering used in CBRP. However, while CGSR is a proactive routing 816 protocol, CBRP is a reactive or on-demand routing protocol. Though the basic 817 clustering mechanisms are same, the difference lies in the method of routing in 818 the network. In case of CBRP, for sending data packets a source node floods 810 route-request packet to the neighboring cluster heads. On receiving the request, 820 a cluster head checks whether the destination node is its own cluster or not. If it 821 is within that cluster, it sends the request to the node, and if not, it again sends 822 the request to the neighboring cluster head. This process continues and the 823 destination eventually gets the route request. The reply from the destination is 824 sent using the reverse path of the route. In case of a route failure, a local repair 825 mechanism is used. When a node finds the next hop is unreachable, it checks 826 whether the next hop can be reached through any of its neighbors or whether 827 the hop after the next hop can be reached via any other neighbor. If any of these 828 works, the packet can be routed using the repaired path. 829

830 831

852

814

⁸³² Dynamic Source Routing

⁸³³ Dynamic Source Routing (DSR) [23] allows nodes in the MANET to dynamically discover a source route across multiple network hops to any destination.
 ⁸³⁵ In this protocol, the mobile nodes are required to maintain route caches or the known routes. The route cache is updated when any new route is known for a particular entry in the route cache.

838 Routing in DSR is done using two phases: route discovery and route main-839 tenance. When a source node wants to send a packet to a destination, it first 840 consults its route cache to determine whether it already knows about any route 841 to the destination or not. If already there is an entry for that destination, the source uses that to send the packet. If not, it initiates a route request broadcast. 842 843 This request includes the destination address, source address, and a unique 844 identification number. Each intermediate node checks whether it knows about the destination or not. If the intermediate node does not know about the 845 846 destination, it again forwards the packet and eventually this reaches the destination. A node processes the route request packet only if it has not previously 847 848 processed the packet and its address is not present in the route record of the 849 packet. A route reply is generated by the destination or by any of the intermediate nodes when it knows about how to reach the destination. Figure 4.10 850 shows the operational method of the dynamic source routing protocol. 851

Example 4.10 In Fig. 4.10, the route discovery procedure is shown where S1 is the source node and S7 is the destination node.

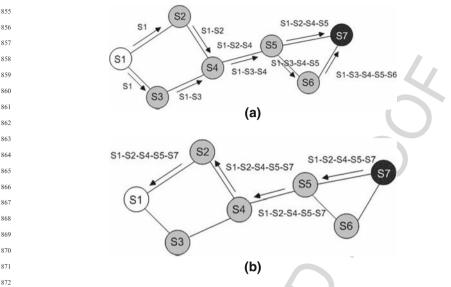


Fig. 4.10 (a) Route Discovery (b) Using route record to send the route reply

In this example, the destination gets the request through two paths. It chooses one path based on the route records in the incoming request packet and accordingly sends a reply using the reverse path to the source node. At each hop, the best route with minimum hop is stored. In this example, we have shown the route record status at each hop to reach the destination from the source node. Here, the chosen route is S1-S2-S4-S5-S7.

⁸⁸² Ad Hoc On-Demand Distance Vector Routing

873 874

875

876

877

878

879

880

Ad Hoc On-Demand Distance Vector Routing (AODV) [24] is basically an 884 improvement of DSDV. But, AODV is a reactive routing protocol instead of 885 proactive. It minimizes the number of broadcasts by creating routes based on 886 demand, which is not the case for DSDV. When any source node wants to send 887 a packet to a destination, it broadcasts a route request (RREQ) packet. The 888 neighboring nodes in turn broadcast the packet to their neighbors and the 889 process continues until the packet reaches the destination. During the process 890 of forwarding the route request, intermediate nodes record the address of the 891 neighbor from which the first copy of the broadcast packet is received. This 892 record is stored in their route tables, which helps for establishing a reverse path. 803 If additional copies of the same RREO are later received, these packets are 894 discarded. The reply is sent using the reverse path. 895

For route maintenance, when a source node moves, it can re-initiate a route discovery process. If any intermediate node moves within a particular route, the neighbor of the drifted node can detect the link failure and sends a link failure notification to its upstream neighbor. This process continues until the failure

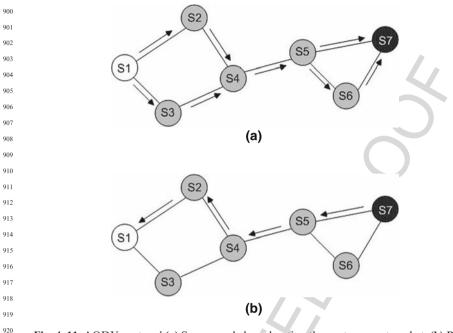


Fig. 4. 11 AODV protocol (a) Source node broadcasting the route request packet. (b) Route reply is sent by the destination using the reverse path

notification reaches the source node. Based on the received information, the
 source might decide to re-initiate the route discovery phase. Figure 4.11 shows
 an example of AODV protocol's operational mechanism.

Example 4.11 In Fig. 4.11, S1 is the source node and S7 is the destination node.
 The source initiates the route request and the route is created based on demand.
 Route reply is sent using the reverse path from the destination.

930 931

921

922

4.3.3.3 Hybrid Routing Protocols

⁹³² Dual-Hybrid Adaptive Routing

Dual-Hybrid Adaptive Routing (DHAR) [25] uses the Distributed Dynamic Cluster Algorithm (DDCA) presented in [26]. The idea of DDCA is to dynamically partition the network into some non-overlapping clusters of nodes consisting of one parent and zero or more children. Routing is done in DHAR utilizing a dynamic two-level hierarchical strategy, consisting of optimal and least-overhead table-driven algorithms operating at each level.

DHAR implements a proactive least-overhead level-2 routing protocol in combination with a dynamic binding protocol to achieve its hybrid characteristics. The level-2 protocol in DHAR requires that one node generates an update on behalf of its cluster. When a level-2 update is generated, it must be flooded to all the nodes in each neighboring cluster. Level-2 updates are not

transmitted beyond the neighboring clusters. The node with the lowest node ID 945 in each cluster is designated to generate level-2 updates. The binding process is 946 similar to a reactive route discovery process; however, a priori knowledge of 047 clustered topology makes it significantly more efficient and simpler to accom-948 plish the routing. To send packets to the desired destination, a source node uses 040 the dynamic binding protocol to discover the current cluster ID associated with 950 the destination. Once determined, this information is maintained in the 951 dynamic cluster binding cache at the source node. The dynamic binding proto-952 col utilizes the knowledge of the level-2 topology to efficiently broadcast a 953 binding request to all the clusters. This is achieved using reverse path forward-054 ing with respect to the source cluster. 955

956

⁹⁵⁷ Adaptive Distance Vector Routing

958 Adaptive Distance Vector (ADV) [27] routing protocol is a distance-vector 959 routing algorithm that exhibits some on-demand features by varying the fre-960 quency and the size of routing updates in response to the network load and 961 mobility patterns. This protocol has the benefits of both proactive and reactive 962 routing protocols. ADV uses an adaptive mechanism to mitigate the effect of 963 periodic transmissions of the routing updates, which basically relies on the 964 network load and mobility conditions. To reduce the size of routing updates, 965 ADV advertises and maintains routes for the active receivers only. A node is 966 considered active if it is the receiver of any currently active connection. There is 967 a *receiver flag* in the routing entry, which keeps the information about the status 968 of a receiver whether it is active or inactive. To send data, a source node 969 broadcasts network-wide an *init-connection* control packet. All the other 970 nodes turn on the corresponding receiver flag in their own routing tables and 971 start advertising the routes to the receiver in future updates. When the destina-972 tion node gets the *init-connection* packet, it responds to it by broadcasting a 973 receiver-alert packet and becomes active. To close a connection, the source node 974 broadcasts network-wide an *end-connection* control packet, indicating that the 975 connection is to be closed. If the destination node has no additional active 976 connection, it broadcasts a non-receiver-alert message. If the init-connection and 977 receiver-alert messages are lost, the source advertises the receiver's entry with its 978 receiver flag set in all future updates. ADV also defines some other parameters 979 like trigger meter, trigger threshold, and buffer threshold. These are used for 980 limiting the network traffic based on the network's mobility pattern and net-981 work speed.

- 982
- ⁹⁸³ Zone Routing Protocol

Zone Routing Protocol (ZRP) [28] is suitable for wide variety of MANETs, especially for the networks with large span and diverse mobility patterns. In this protocol, each node proactively maintains routes within a local region, which is termed as routing zone. Route creation is done using a query-reply mechanism.

⁹⁸⁹ For creating different zones in the network, a node first has to know who its

neighbors are. A neighbor is defined as a node with whom direct communica-990 tion can be established, and that is, within one hop transmission range of a 991 node. Neighbor discovery information is used as a basis for Intra-zone Rout-992 ing Protocol (IARP), which is described in detail in [29]. Rather than blind 993 broadcasting. ZRP uses a query control mechanism to reduce route query 004 traffic by directing guery messages outward from the guery source and away 995 from covered routing zones. A covered node is a node which belongs to the 996 routing zone of a node that has received a route query. During the forwarding 997 of the query packet, a node identifies whether it is coming from its neighbor or 998 not. If yes, then it marks all of its known neighboring nodes in its same zone as 000 covered. The query is thus relayed till it reaches the destination. The destina-1000 tion in turn sends back a reply message via the reverse path and creates the 1001 1002 route. 1003

¹⁰⁰⁵ Sharp Hybrid Adaptive Routing Protocol

1004

1023

1006 Sharp Hybrid Adaptive Routing Protocol (SHARP) [30] combines the features 1007 of both proactive and reactive routing mechanisms. SHARP adapts between 1008 reactive and proactive routing by dynamically varying the amount of routing 1009 information shared proactively. This protocol defines the proactive zones 1010 around some nodes. The number of nodes in a particular proactive zone is 1011 determined by the node-specific zone radius. All nodes within the zone radius of 1012 a particular node become the member of that particular proactive zone for that 1013 node. If for a given destination a node is not present within a particular 1014 proactive zone, reactive routing mechanism (query-reply) is used to establish 1015 the route to that node. Proactive routing mechanism is used within the proac-1016 tive zone. Nodes within the proactive zone maintain routes proactively only 1017 with respect to the central node. In this protocol, proactive zones are created 1018 automatically if some destinations are frequently addressed or sought within 1019 the network. The proactive zones act as collectors of packets, which forward the 1020 packets efficiently to the destination, once the packets reach any node at the 1021 zone vicinity. 1022

Example 4.12 In Fig. 4.12, some proactive zones are shown in a sample
 MANET. Here, we have four destination nodes, A, B, C, and D. As destination
 D is not used heavily, no proactive zone is created within its surroundings.

But for the other three destinations, A, B, and C, proactive zones of different 1027 sizes are created. As node A has the highest number of calls within the network 1028 as a destination, its proactive zone is the largest among all the destinations. Any 1029 routing within the proactive zone is done using proactive routing mechanisms. 1030 But, outside of the proactive zones, reactive routings are employed. The zone 1031 radius acts as a virtual knob to control the mix of proactive and reactive routing 1032 for each destination in SHARP. For example, in case of destination D in the 1033 figure, reactive mechanism is used. 1034

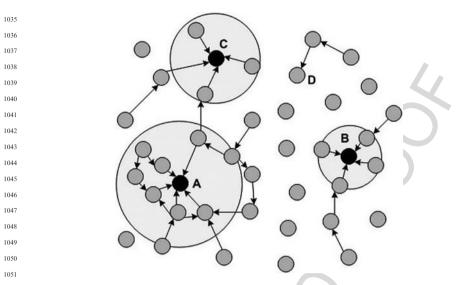


Fig. 4.12 Proactive zones around the hot destinations in SHARP

¹⁰⁵⁴ Neighbor-Aware Multicast Routing Protocol

1055 Neighbor-Aware Multicast Routing Protocol (NAMP) [31] is a tree-based 1056 hybrid routing protocol, which utilizes neighborhood information. The routes 1057 in the network are built and maintained using the traditional request and reply 1058 messages or on-demand basis. This hybrid protocol uses neighbor information 1059 of two-hops away for transmitting the packets to the receiver. If the receiver is 1060 not within this range, it searches the receiver using dominant pruning flooding 1061 method [32] and forms a multicast tree using the replies along the reverse path. 1062 Although the mesh structure is known to be more robust against topological 1063 changes, the tree structure is better in terms of packet transmission. As NAMP 1064 targets to achieve less end-to-end delay of packets, it uses the tree structure. 1065

There are mainly three operations addressed in NAMP:

• Multicast tree creation

1052

1053

1066

1069

1070

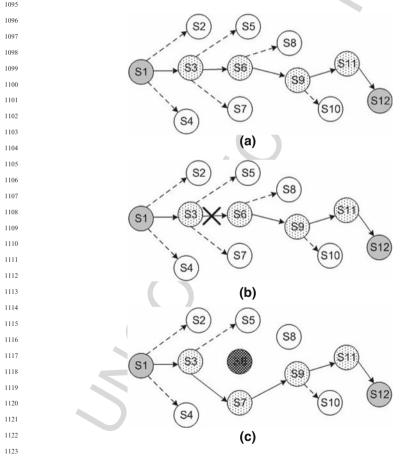
- Multicast tree maintenance
- Joining and leaving of nodes from the multicast group

All the nodes in the network keep neighborhood information of up to two-1071 hop away nodes. This neighborhood information is maintained using a proac-1072 tive mechanism. Periodic *hello* packet is used for this. To create the multicast 1073 tree, the source node sends a *flood request* packet to the destination with data 1074 payload attached. This packet is flooded in the network using dominant prun-1075 ing method, which actually minimizes the number of transmissions in the net-1076 work for a particular *flood request* packet. During the forwarding process of the 1077 packet, each node selects a forwarder and creates a secondary forwarder list 1078 (SFL). The secondary forwarder list (SFL) contains the information about the 1079

1086

nodes that were primarily considered as possible forwarders but finally were not
 selected for that purpose. Each intermediate node uses the chosen forwarder to
 forward the packet, but keeps the knowledge about other possible forwarders in
 SFL. Secondary forwarder list is used for repairing any broken route in the net work. In fact, link failure recovery is one of the greatest advantages of NAMP. The
 next example shows some figures to explain NAMP's operations in brief.

Example 4.13 Figure 4.13 shows a sample network where NAMP has created 1087 the multicast tree consisting of the source, destination, and intermediate nodes 1088 (forwarders). Here, S1 is the source, S12 is the destination. Nodes S3, S6, S9, 1080 and S11 are the forwarding nodes. For each forwarding hop, each forwarder 1090 maintains the information of the neighboring nodes in the secondary forwarder 1091 list. In case of a link failure as shown in Fig. 4.13(b), S3 immediately finds an 1092 alternate path to repair the existing route for the S1-S12 source-destination 1093 pair. Figure 4.13(c) shows that S3 repairs the path to use the existing route to 1094





reach the destination using the alternate node S7. Link failure recovery is done locally in NAMP, which is one of its greatest advantages.

1127

1129 4.3.3.4 Other Routing Protocols

1130 In addition to the mentioned routing protocols for MANET, there are some 1131 other routing protocols that do not rely on any traditional routing mechanisms, 1132 instead rely on the location awareness of the participating nodes in the network. 1133 Generally, in traditional MANETs, the nodes are addressed only with their IP 1134 addresses. But, in case of location-aware routing mechanisms, the nodes are 1135 often aware of their exact physical locations in the three-dimensional world. 1136 This capability might be introduced in the nodes using Global Positioning 1137 System (GPS) or with any other geometric methods. GPS is a worldwide, 1138 satellite-based radio navigation system that consists of 24 satellites in six orbital 1139 planes. By connecting to the GPS receiver, a mobile node can know its current 1140 physical location. Also sometimes the network is divided into several zones or 1141 geographic regions for making routing little bit easier. Based on these concepts, 1142 several geocast and location-aware routing protocols have already been pro-1143 posed. Geocasting is basically a variant of the conventional multicasting where 1144 the nodes are considered under certain groups within particular geographical 1145 regions. In geocasting, the nodes eligible to receive packets are implicitly 1146 specified by a physical region; membership in a geocast group changes when-1147 ever a mobile node moves in or out of the geocast region. 1148

The major feature of these routing protocols is that, when a node knows 1149 about the location of a particular destination, it can direct the packets toward 1150 that particular direction from its current position, without using any route 1151 discovery mechanism. Recently, some of the researchers proposed some loca-1152 tion-aware protocols that are based on these sorts of idea. Some of the examples 1153 of them are Geographic Distance Routing (GEDIR) [33], Location-Aided 1154 Routing (LAR) [34], Greedy Perimeter Stateless Routing (GPSR) [35], Geo-1155 GRID [36], Geographical Routing Algorithm (GRA) [37], etc. Other than 1156 these, there are a number of multicast routing protocols for MANET. Some 1157 of the mentionable multicast routing protocols are: Location-Based Multicast 1158 Protocol (LBM) [38], Multicast Core Extraction Distributed Ad hoc Routing 1159 (MCEDAR) [39]. Ad hoc Multicast Routing protocol utilizing Increasing id-1160 numberS (AMRIS) [40], Associativity-Based Ad hoc Multicast (ABAM) [41], 1161 Multicast Ad hoc On-Demand Distance-Vector (MAODV) routing [42], Dif-1162 ferential Destination Multicast (DDM) [43], On-Demand Multicast Routing 1163 Protocol (ODMRP) [44], Adaptive Demand-driven Multicast Routing 1164 (ADMR) protocol [45], Ad hoc Multicast Routing protocol (AMRoute) [46], 1165 Dynamic Core-based Multicast routing Protocol (DCMP) [47], Preferred Link-1166 Based Multicast protocol (PLBM) [48], etc. Some of these multicast protocols 1167 use location information and some are based on other routing protocols or 1168 developed just as the extension of another unicast routing protocol. For 1169






Fig. 4.14 Major Routing Protocols for MANET at a glance

1193

1194

1195 1196 1197

1198

example, MAODV is the multicast-supporting version of AODV. Figure 4.14 shows the major routing protocols for MANET at a glance.

4.3.3.5 Other Recent Works on MANET Routing for Reference

In this section, we mention a list of references of the recent works on routing in 1199 MANET so that it could be used as a reference by the practitioners. Some of 1200 these works have taken the major routing protocols as their bases and some of 1201 them have enhanced various performances of the previous routing protocols. 1202 Mentionable recent works are: node-density-based routing [49], load-balanced 1203 routing [50], optimized priority-based energy-efficient routing [51], reliable on-1204 demand routing with mobility prediction [52], OoS routing [53], secure distrib-1205 uted anonymous routing protocol [54], robust position-based routing [55], 1206 routing with group motion support [56], dense cluster gateway based routing 1207 protocol [57], dynamic backup routes routing protocol [58], gathering-based 1208 routing protocol [59], QoS-aware multicast routing protocol [60], recycled path 1209 routing [61], OoS multicast routing protocol for clustering in MANET [62], 1210 secure anonymous routing protocol with authenticated key exchange [63], self-1211 healing on-demand geographic path routing protocol [64], stable weight-based 1212 on-demand routing protocol [65], fisheye zone routing protocol [66], on-1213 demand utility-based power control routing [67], secure position-based routing 1214

protocol [68], scalable multi-path on-demand routing [69], virtual coordinatebased routing [70], etc.

4.3.4 Criteria for Performance Evaluation of MANET Routing Protocols

1222 Performance of a particular routing protocol depends on the requirements and 1223 settings of a mobile ad hoc network. One routing protocol might seem to be 1224 efficient in a scenario while it might not be efficient in a different scenario. 1225 However, to analyze the routing protocols in MANET, we generally take some 1226 common criteria as the basis of comparison. Commonly used criteria are the 1227 end-to-end delay, control overhead, processing overhead of nodes, memory 1228 requirement, and packet-delivery ratio. Of these criteria, packet-delivery ratio 1229 mainly tells about the reliability of the protocol. So, reliability of a routing 1230 protocol depends on how efficiently it can transmit data from source to the 1231 destination. The less the packet loss ratio is, the better the performance of that routing protocol. Often security becomes the key aspect of MANET. In such 1233 cases, the protocol that might ensure better security is considered as more 1234 efficient for that application. 1235

So far, we have talked about different types of routing protocols. We mainly categorized them into reactive, proactive, and hybrid protocols. Generally speaking, reactive protocols require less amount of memory, processing power, and energy than that of the proactive protocols. Having the knowledge of the MANET routing protocols and their comparison criteria, let us now investigate the key influencing factors for routing performance in different settings of MANETs.

1243 1244

1245

1217 1218 1219

1220

1221

4.3.4.1 Mobility Factors

- *Velocity of nodes*: The velocity of the mobile nodes within a MANET is not fixed. As there is no speed limitation of the wireless devices, high speed of nodes might affect the performance of many protocols. A protocol is considered good for MANET if it can perform well both in relatively static and in fully dynamic network state, though it is true that routing in a highly mobile MANET is a tough task.
- Direction of mobility: The direction of a node's mobility is not known in 1252 advance. It is a very common incident that a node travels to a direction where 1253 the number of neighbor nodes is less or there is no neighbor node. This is 1254 called drifting away of a node from a MANET. A hard-state approach or a 1255 soft-state approach could be used to handle such incidents. In hard-state 1256 approach, the node explicitly informs all the other nodes in the MANET 1257 about its departure or movement from a position, while in a soft-state 1258 approach a time out value is used to detect the departure. 1259

- Group or individual mobility: MANETs are often categorized as Pure 1260 MANET and Military MANET. In a pure MANET, it is not obvious that 1261 the nodes should move in groups, but in case of military MANET, group 1262 mobility is the main concern. A military MANET can maintain a well-1263 defined chain of commands, which is absent in case of a pure MANET. So 1264 the routing strategies could vary depending upon this factor. Two MANET 1265 protocols considered as good for supporting group mobility are: LANMAR 1266 [16], developed by University of California at Los Angeles, and OLSR [18], 1267 which is developed by the French National Institute for Research in Com-1268 puter Science and Control (INRIA). 1269
- Frequency of changing of mobility model: Routing strategy could also vary 1270 depending on the mobility model of the MANET. The topology of an ad hoc 1271 network could definitely change over time. But, the key factor here is the 1272 change of overall mobility model in a fast or relatively slow fashion. If the 1273 nodes change their relative positions too frequently, the maintenance cost of 1274 the overall network gets higher. For example, a MANET formed with war 1275 planes, tanks, helicopters, and ships is highly dynamic, while an ad hoc 1276 network formed with some laptops and palmtops carried by the participants 1277 in a conference is relatively less dynamic. 1278

4.3.4.2 Wireless Communication Factors

- Consumption of power: Power is a valuable resource in wireless networking. 1282 Especially for routing, power is highly needed. According to an experiment 1283 by Kravets and Krishnan (1998), power consumption caused by networking-1284 related activities is approximately 10% of the overall power consumption of 1285 a laptop computer. This figure rises up to 50% in handheld devices [71]. In ad 1286 hoc network, every node has to contribute for maintaining the network 1287 connections. Hence, routing protocol should consider everything to save 1288 power of the participating battery-powered devices. 1289
- Bandwidth: For any type of wireless communications, bandwidth available
 for the network is a major concern. An efficient routing protocol should try
 to minimize the number of packet-transmissions or control overhead for the
 maintenance of the network.
- *Error rate*: Wireless communication is always susceptible to high error rate.
 Packet loss is a common incident. So, the routing strategies should be intelligent enough to minimize the error rate for smooth communications among the nodes.
- *Unidirectional link*: Sometimes it is convenient for a routing protocol to assume routes as unidirectional links.
- 1300 1301

1302

1279 1280

1281

4.3.4.3 Security Issues

• *Unauthorized access*: Security has recently become a major issue for ad hoc network routing. Most of the ad hoc network routing protocols that are

currently proposed lack security. A wireless network is more vulnerable than
 a wired network. So, based on the requirement, sometimes preventing
 unauthorized access to the network becomes the major concern.

 Accidental association with other networks: Accidental associations between a node in one wireless network and a neighboring wireless network are just now being recognized as a security concern, as enterprises confront the issue of overlapping networks. At the routing level it should be ensured that the nodes can recognize their own network.

4.3.4.4 Other Factors

- Reliability of the network: Reliability is sometimes defines as how efficiently a routing protocol can dispatch packets to the appropriate destinations. A routing protocol must be efficient enough to handle successful packet delivery so that an application may rely on it.
- Size of the network: The overall network size could be a crucial factor. A routing protocol might be good for a small network, but might not be fit for use in a large ad hoc network or vice versa.
 1323
 - *Quality of service*: In the real-time applications, QoS becomes a key factor for evaluating the performance of a routing protocol.
- Timing: Regardless of the method of communication used, access time and tuning time must be considered. Tuning time is the measure of the amount of time each node spends in active mode. In the active mode a node consumes maximum power. So, minimizing the tuning time is one of the critical factors to conserve power.

1331

1324

1313

1315

1332 1333

1334

4.4 Thoughts for Practitioners

It is still a matter of debate whether the routing protocols for mobile ad hoc 1335 networks should be predicted based on the network overhead or the optimiza-1336 tion of the network path. In this chapter, we have learnt about a number of 1337 routing protocols for MANET, which are broadly categorized as proactive and 1338 reactive. Proactive routing protocols tend to provide lower latency than that of 1339 the on-demand protocols, because they try to maintain routes to all the nodes in 1340 the network all the time. But the drawback for such protocols is the excessive 1341 routing overhead transmitted, which is periodic in nature without much con-1342 sideration for the network mobility or load. On the other hand, though reactive 1343 protocols discover routes only when they are needed, they may still generate a 1344 huge amount of traffic when the network changes frequently. 1345

Depending on the amount of network traffic and number of flows, the
routing protocols could be chosen. When there is congestion in the network
due to heavy traffic, in general case, a reactive protocol is preferable. Sometimes
the size of the network might be a major considerable point. For example,

AODV, DSR, OLSR are some of the protocols suitable for relatively smaller
 networks, while the routing protocols like TORA, LANMAR, ZRP are suita ble for larger networks. Network mobility is another factor that can degrade the
 performance of certain protocols. When the network is relatively static, proac tive routing protocols can be used, as storing the topology information in such
 case is more efficient. On the other hand, as the mobility of nodes in the network
 increases, reactive protocols perform better.

Overall, the answer to the debating point might be that the mobility and traffic pattern of the network must play the key role for choosing an appropriate routing strategy for a particular network. It is quite natural that one particular solution cannot be applied for all sorts of situations and, even if applied, might not be optimal in all cases. Often it is more appropriate to apply a hybrid protocol rather than a strictly proactive or reactive protocol as hybrid protocols often possess the advantages of both types of protocols.

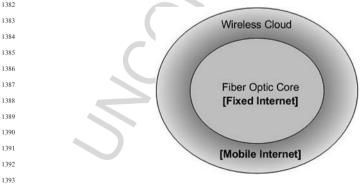
4.5 Directions for Future Research

1364 1365

1366 1367

The structure of the Internet that is used today is based mainly on wired 1368 communications. The emerging technologies like fiber optics-based high-1369 speed wired networks would flourish in the near future. With this existing 1370 network of networks, semi-infrastructure and infrastructure-less wireless net-1371 works will also be used in abundance. Figure 4.15 shows a conceptual view of 1372 the future global Internet structure. MANETs would definitely play an impor-1373 tant role in the future Internet structure, especially for the mobile Internet. 1374 Hence, in some cases, it might be necessary that the routing protocols of 1375 MANET work in perfect harmony with their wired counterparts. Considering 1376 different approaches of routing, a hybrid approach might be more appropriate 1377 for such scenarios. 1378

More and more efficient routing protocols for MANET might come in front
 in the coming future, which might take security and QoS (Quality of Service) as
 the major concerns. So far, the routing protocols mainly focused on the





methods of routing, but in future a secured but QoS-aware routing protocol
could be worked on. We should keep this in mind that ensuring both of these
parameters at the same time might be difficult. A very secure routing protocol
surely incurs more overhead for routing, which might degrade the QoS level. So
an optimal trade-off between these two parameters could be searched.

We saw that in the recent years some multicast routing protocols have been 1400 proposed. The reason for the growing importance of multicast is that this 1401 strategy could be used as a means to reduce bandwidth utilization for mass 1402 distribution of data. As there is a pressing need to conserve scarce bandwidth 1403 over wireless media, it is natural that multicast routing should receive some 1404 attention for ad hoc networks. So it is, in most of the cases, advantageous to use 1405 multicast rather than multiple unicast, especially in ad hoc environment where 1406 bandwidth comes at a premium. Another advantage of multicasting is that it 1407 provides group communication facility. A group of nodes can be addressed at 1408 the same time using only a group identifier. So it is an efficient communication 1409 tool for using in multipoint applications. 1410

Ad hoc wireless networks find applications in civilian operations (collaborative and distributed computing) emergency search-and-rescue, law enforcement, and warfare situations, where setting up and maintaining a communication infrastructure is very difficult. In all these applications, communication and coordination among a given set of nodes are necessary. Considering all these, in future the routing protocols might especially emphasize the support for multicasting in the network.

4.6 Conclusions

1418 1419

1420

1421

In this chapter, we have talked about MANET, the challenges for routing in MANET, major routing protocols, the major features of MANET routing protocols, key aspects for routing in MANET, and future research issues for routing in MANET. We categorized the proposed routing protocols based on their working principles and discussed which type of protocol might be used in which situation.

~

The proliferation of mobile ad hoc networks is looming on the horizon. 1429 Exploitation of these types of infrastructure-less networks are expected to 1430 flourish in future, not only for civil but also for military reconnaissance scenar-1431 ios. It is quite reasonable to think that the security and QoS (Quality of Service) 1432 requirements might differ largely for different types of civil and military appli-1433 cations. Based on these two critical aspects, appropriate routing protocols 1434 should have to be chosen for the application at hand. Some of the routing 1435 protocols proposed in the recent days for MANETs are considered as *promising* 1436 for use in real workplaces. However, One cannot satisfy all. This might also be 1437 true for any routing protocol that could emerge in the near future. So the 1438 ultimate solution is the use of different routing protocols for different 1439

situations. In that case, the cooperation among dissimilar routing protocols
would be the major issue to address in future. Though the collaboration of
different routing strategies is more or less well defined in case of wired networks,
for mobile ad hoc networks there still remains a lot of scope of research on this
issue.

Terminologies

1445 1446 1447

1448

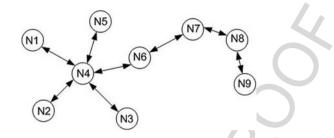


- MANET (Mobile Ad Hoc Network) A Mobile Ad Hoc Network 1450 (MANET) is a kind of wireless network that could be formed on the fly 1451 where a number of wireless mobile nodes work in cooperation, without 1452 the engagement of any centralized access point or any fixed infrastructure. 1453 *QoS* (*Quality of Service*) – The ability of a network (including applications, 1454 hosts, and infrastructure devices) to deliver traffic with minimum delay 1455 and maximum availability. 1456 NPDU (Network Protocol Data Unit) - A frame of data transmitted over the 1457 physical layer of a network. 1458 MRL (Message Retransmission List) - In case of Wireless Routing Protocol 1459 (WRP), each node maintains a Message Retransmission List (MRL). 1460 MRL is used for confirming the reception of update messages by neigh-1461 boring nodes. 1462 MPR (MultiPoint Relay) – OLSR protocol relies on the selection of multi-1463 point relay (MPR) nodes. MPRs are selected among the one-hop neigh-1464 borhood of a node using the bidirectional links, and they are used to 1465 minimize the amount of broadcast traffic in the network. 1466 DRP (Dynamic Routing Protocol) - Signal Stability-Based Adaptive Rout-1467 ing Protocol (SSA) uses DRP. 1468 SRP (Static Routing Protocol) – Signal Stability–Based Adaptive Routing 1469 Protocol (SSA) uses SRP. 1470 DDCA – Distributed Dynamic Cluster Algorithm 1471 IARP – Intra-Zone Routing Protocol 1472 SFL - Secondary Forwarder List 1473
- 1474 DSDV Dynamic Destination-Sequenced Distance-Vector
- WRP Wireless Routing Protocol
- 1476 CGSR Cluster Gateway Switch Routing
- GSR Global State Routing
- FSR Fisheye State Routing
- HSR Hierarchical State Routing
- ¹⁴⁸⁰ ZHLS Zone-Based Hierarchical Link State
- LANMAR Landmark Ad Hoc Routing
- OLSR Optimized Link State Routing
- ABR Associativity-Based Routing
- ¹⁴⁸⁴ SSA Signal Stability–based Adaptive

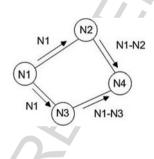
1485	TORA – Temporarily Ordered Routing Algorithm
1486	CBRP – Cluster Based Routing Protocol
1487	DSR – Dynamic Source Routing
1488	AODV – Ad Hoc On-Demand Distance Vector
1489	DHAR – Dual-Hybrid Adaptive Routing
1490	ADV – Adaptive Distance Vector
1491	ZRP – Zone Routing Protocol
1492	SHARP – Sharp Hybrid Adaptive Routing Protocol
1493	NAMP – Neighbor-Aware Multicast routing Protocol
1494	GEDIR – GEographic DIstance Routing
1495	LAR – Location-Aided Routing
1496	GPSR – Greedy Perimeter Stateless Routing
1497	GeoGRID – Geographical GRID
1498	GRA – Geographical Routing Algorithm
1499	LBM – Location-Based Multicast
1500	MCEDAR – Multicast Core Extraction Distributed Ad hoc Routing
1501	AMRIS - Ad hoc Multicast Routing protocol utilizing Increasing id-
1502	numberS
1503	ABAM – Associativity-Based Ad hoc Multicast
1504	MAODV – Multicast Ad hoc On-Demand Distance Vector
1505	DDM – Differential Destination Multicast
1506	ODMRP – On-Demand Multicast Routing Protocol
1507	ADMR – Adaptive Demand-driven Multicast Routing
1508	AMRoute – Ad hoc Multicast Routing
1509	DCMP – Dynamic Core-based Multicast routing Protocol
1510	PLBM – Preferred Link-Based Multicast
1511	
1512	
1513	Questions
1514	Questions
1515	1. What are the major challenges for routing in MANET?
1516	2. Why do not we use the routing protocols for wired networks for
1517	MANETs?
1518	3. Suppose that we have a MANET where the nodes are frequently
1519	moving from one place to another. If we use DSDV as the routing
1520	protocol for this network, which method of updates would be better?
1521	Why?
1522	4. What is a gateway in cluster-based routing protocols for MANET?
1523	5. What is a <i>scope</i> in Fisheye State Routing?
1524	6. How is the fisheye concept beneficial for routing?
1525	7. What is a <i>landmark</i> in LANMAR?
1526	8. How does OLSR reduce traffic in case of a broadcast procedure?
1527	9. What does "Height" mean in TORA?
1528	$10 \text{ W} + 1 \text{ H} + 1 \text$

10. What is a Hybrid routing protocol?

1530 11. Look at the figure below. Construct the route table advertised by node N4 if
 1531 DSDV is used as the routing protocol (three columns: *Destination*, *Metric*,
 1532 and *Sequence Number*).



- 1542 12. Which criteria could affect the performance of the routing protocols for 1543 MANET?
- 13. Which protocol is the best among all the proposed routing protocols for
 MANET? Why? Justify your answer.
- 14. In the figure below, which path will be chosen to reach the destination N4
 from the source N1, if Dynamic Source Routing is used? Why? Justify your
 answer.



1558 References

1533

1534

1536

1537

1538

1540

1549 1550

1551

1553

1554

1556

- Kahn RE (1977) The organization of computer resources into a packet radio network. IEEE Transactions on Communications, Volume COM-25, Issue 1:169–178
- Jubin J, Tornow JD (1987) The DARPA Packet Radio Network Protocols. Proceedings of the IEEE, Volume 75, Issue 1:21–32
- Freebersyser J, Leiner B (2001) A DoD Perspective on Mobile Ad Hoc Networks. In: Perkins CE (ed) Ad Hoc Networking, Addison-Wesley:29–51
- 4. Yang H, Luo H, Ye F, Lu S, Zhang, L (2004) Security in Mobile Ad Hoc Networks: Challenges and Solutions. IEEE Wireless Communications, Volume 11, Issue 1:38–47
- Deng H, Li W, Agrawal DP (2002) Routing Security in Wireless Ad Hoc Networks. IEEE
 Communications Magazine, Volume 40, Issue 10:70–75
- Maihöfer C (2004) A Survey of Geocast Routing Protocols. IEEE Communications
 Surveys & Tutorials, Volume 6, Issue 2:Q2:32–42
- Perkins CE, Bhagwat P (1994) Highly Dynamic Destination-Sequenced Distance-Vector Routing (DSDV) for Mobile Computers. Proceedings of ACM SIGCOMM 1994:234–244
 Chang C, Bilup P, Kanaga SDP, Carrie Lung Against H (1990) A Lung Free Free ded
- Cheng C, Riley R, Kumar SPR, Garcia-Luna-Aceves JJ (1989) A Loop-Free Extended
 Bellman-Ford Routing Protocol Without Bouncing Effect. ACM SIGCOMM Computer
 Communications Review, Volume 19, Issue 4:224–236

- 1575
 9. Murthy S, Garcia-Luna-Aceves JJ (1996) An Efficient Routing Protocol for Wireless
 1576
 Networks. Mobile Networks and Applications, Volume 1, Issue 2:183–197
- 10. Humblet PA (1991) Another Adaptive Distributed Shortest-Path Algorithm. IEEE Transactions on Communications, Volume 39, Issue 6:995–1003
- 1578
 11. Rajagopalan B, Faiman M (1991) A Responsive Distributed Shortest-Path Routing Algorithm Within Autonomous Systems. Journal of Internetworking Research and Experiment, Volume 2, Issue 1:51–69
- 12. Chiang C-C, Wu H-K, Liu W, Gerla M (1997) Routing in Clustered Multihop, Mobile
 Wireless Networks with Fading Channel. Proceedings of IEEE SICON:197–211
- 13. Chen T-W, Gerla M (1998) Global State Routing: A New Routing Scheme for Ad-hoc
 ¹⁵⁸³ Wireless Networks. Proceedings of IEEE ICC 1998:171–175
- 14. Iwata A, Chiang C-C, Pei G, Gerla M, Chen T-W (1999) Scalable Routing Strategies for
 Ad Hoc Wireless Networks. IEEE Journal on Selected Areas in Communications,
 Volume 17, Issue 8:1369–1379
- 15. Jao-Ng M, Lu I-T (1999) A Peer-to-Peer Zone-Based Two-Level Link State Routing for Mobile Ad Hoc Networks. IEEE Journal on Selected Areas in Communications, Volume 17, Issue 8:1415–1425
- 1589
 16. Pei G, Gerla M, Hong X (2000) LANMAR: Landmark Routing for Large Scale Wireless
 Ad Hoc Network with Group Mobility. First Annual Workshop on Mobile and Ad Hoc
 1591
 Networking and Computing 2000 (MobiHoc 2000):11–18
- 1592
 17. Tsuchiya PF (1988) The Landmark Hierarchy: A New Hierarchy for Routing in Very Large Networks. Computer Communication Review, Volume 18, Issue 4:35–42
- Jacquet P, Mühlethaler P, Clausen T, Laouiti A, Qayyum A, Viennot L (2001) Optimized Link State Routing Protocol for Ad Hoc Networks. IEEE INMIC 2001:62–68
- 19. Toh C-K (1996) A Novel Distributed Routing Protocol to Support Ad-Hoc Mobile
 Computing. Proceedings of the 1996 IEEE 15th Annual International Phoenix Confer ence on Computers and Communications:480–486
- Dube R, Rais CD, Wang K-Y, Tripathi SK (1997) Signal Stability-Based Adaptive Routing (SSA) for Ad Hoc Mobile Networks. IEEE Personal Communications, Volume 4, Issue 1:36–45
- Park VD, Corson MS (1997) A highly adaptive distributed routing algorithm for
 mobile wireless networks. Proceedings of IEEE INFOCOM 1997, Volume
 3:1405–1413
- Jiang M, Li J, Tay YC (1999) Cluster Based Routing Protocol (CBRP). IETF Draft, August 1999, available at http://tools.ietf.org/html/draft-ietf-manet-cbrp-spec-01. Accessed 21 February 2008
- Broch J, Johnson DB, Maltz DA (1999) The Dynamic Source Routing Protocol for Mobile Ad Hoc Networks. IETF Draft, October, 1999, available at http://tools.ietf. org/id/draft-ietf-manet-dsr-03.txt. Accessed 21 February 2008
- Perkins CE, Royer EM, Chakeres ID (2003) Ad Hoc On-Demand Distance Vector (AODV) Routing. IETF Draft, October, 2003, available at http://tools.ietf.org/html/ draft-perkins-manet-aodvbis-00. Accessed 21 February 2008
- 25. McDonald AB, Znati T (2000) A Dual-Hybrid Adaptive Routing Strategy for Wireless
 Ad-Hoc Networks. Proceedings of IEEE WCNC 2000, Volume 3:1125–1130
- 26. McDonald AB, Znati T (1999) A Mobility Based Framework for Adaptive Clustering in
 Wireless Ad-Hoc Networks. IEEE Journal on Selected Areas in Communications, Spe 1614 table 10.000 (1990) Issue 8:1466–1487
- 27. Boppana RV, Konduru SP (2001) An Adaptive Distance Vector Routing Algorithm for Mobile, Ad Hoc Networks. Proceedings of IEEE INFOCOM 2001:1753–1762
- ¹⁶¹⁷ 28. Haas ZJ, Pearlman MR, Samar P (2002) The Zone Routing Protocol (ZRP) for Ad Hoc
 ¹⁶¹⁸ Networks. IETF draft, July 2002, available at http://tools.ietf.org/id/draft-ietf-manet ¹⁶¹⁹ zone-zrp-04.txt. Accessed 21 February 2008

- Haas ZJ, Pearlman MR, Samar P (2002) Intrazone Routing Protocol (IARP). IETF Internet Draft, July 2002, available at http://tools.ietf.org/wg/manet/draft-ietf-manet-zone-ierp/02-from-01.diff.txt. Accessed 21 February 2008
- Ramasubramanian V, Haas ZJ, Sirer, EG (2003) SHARP: A Hybrid Adaptive Routing
 Protocol for Mobile Ad Hoc Networks. Proceedings of ACM MobiHoc 2003:303–314
- ¹⁶²⁴ 31. Pathan A-SK, Alam MM, Monowar MM, Rabbi MF (2004) An Efficient Routing
 ¹⁶²⁵ Protocol for Mobile Ad Hoc Networks with Neighbor Awareness and Multicasting.
 ¹⁶²⁶ Proceedings of IEEE E-Tech, July, 2004:97–100
- ¹⁶²⁷
 ¹⁶²⁸
 ^{32.} Lim H, Kim C (2000) Multicast Tree Construction and Flooding in Wireless Ad Hoc Networks. Proceedings of the 3rd ACM International Workshop on Modeling, Analysis and Simulation of Wireless and Mobile Systems:61–68
- 1629 33. Lin X, Stojmenovic I (1999) GEDIR: Loop-Free Location Based Routing in Wireless
 1630 Networks. Proceedings of the IASTED International Conference on Parallel and Dis 1631 tributed Computing and Systems:1025–1028
- ¹⁶³² 34. Ko Y-B, Vaidya NH (2000) Location-Aided Routing (LAR) in Mobile Ad Hoc Networks. Wireless Networks, Volume 6:307–321
- 35. Karp B, Kung HT (2000) GPSR: Greedy Perimeter Stateless Routing for Wireless Net works. ACM MOBICOM 2000:243–254
- 36. Liao W-H, Tseng Y-C, Lo K-L, Sheu J-P (2000) GeoGRID: A Geocasting Protocol for
 Mobile Ad Hoc Networks based on GRID. Journal of Internet Technology, Volume 1,
 Issue 2:23–32
- ¹⁶³⁸ 37. Jain R, Puri A, Sengupta R (2001) Geographical Routing Using Partial Information for Wireless Ad Hoc Networks. IEEE Personal Communications, Volume 8, Issue 1:48–57
- ¹⁶³⁹ 38. Ko Y-B, Vaidya NH (1998) Location-based multicast in mobile ad hoc networks.
 ¹⁶⁴⁰ Technical Report TR98-018, Texas A&M University
- 39. Sinha P, Sivakumar R, Bharghavan V (1999) MCEDAR: Multicast Core-Extraction
 Distributed Ad Hoc Routing. Proceedings of IEEE WCNC, Volume 3:1313–1317
- 40. Wu CW, Tay TC (1999) AMRIS: A Multicast Protocol for Ad Hoc Wireless Networks. IEEE MILCOM 1999, Volume 1:25–29
- 41. Toh C-K, Guichal G, Bunchua S (2000) ABAM: On-Demand Associativity-Based Multi cast Routing for Ad Hoc Mobile Networks. Proceedings of IEEE VTS-Fall VTC 2000,
 Volume 3:987–993
- 1647
 42. Royer EM, Perkins CE (2000) Multicast Ad Hoc On-Demand Distance Vector (MAODV) Routing. IETF Draft, draft-ietf-manet-maodv-00, 15 July, 2000, available at http://tools.ietf.org/html/draft-ietf-manet-maodv-00. Accessed 21 February 2008
- 43. Ji L, Corson MS (2001) Differential Destination Multicast-A MANET Multicast Routing
 Protocol for Small Groups. Proceedings of IEEE INFOCOM 2001, Volume 2:1192–1201
- 44. Lee S, Su W, Gerla M (2002) On-Demand Multicast Routing Protocol in Multihop
 Wireless Mobile Networks. ACM/Kluwer Mobile Networks and Applications
 (MONET), volume 7, Issue 6:441–453
- 45. Jetcheva JG, Johnson DB (2001) Adaptive Demand-Driven Multicast Routing in Multi-Hop Wireless Ad Hoc Networks. Proceedings of ACM MobiHoc 2001:33–44
- 46. Xie J, Talpade RR, Mcauley A, Liu M (2002) AMRoute: Ad Hoc Multicast Routing
 Protocol. Mobile Networks and Applications, Volume 7, Issue 6:429–439
- 47. Das SK, Manoj BS, Murthy CSR (2002) A Dynamic Core Based Multicast Routing
 Protocol for Ad Hoc Wireless Networks. Proceedings of ACM MobiHoc 2002:24–35
- 48. Sisodia RS, Karthigeyan I, Manoj BS, Murthy CSR (2003) A Preferred Link Based Multicast Protocol for Wireless Mobile Ad Hoc Networks. Proceedings of IEEE ICC 2003, Volume 3:2213–2217
- 49. Quintero A, Pierre S, Macabéo B (2004) A routing protocol based on node density for ad hoc networks. Ad Hoc Networks, Volume 2, Issue 3:335–349
- Saigal V, Nayak AK, Pradhan SK, Mall R (2004) Load balanced routing in mobile ad hoc
 networks. Computer Communications, Volume 27, Issue 3:295–305

- ¹⁶⁶⁵ 51. Wei X, Chen G, Wan Y, Mtenzi F (2004) Optimized priority based energy efficient routing algorithm for mobile ad hoc networks. Ad Hoc Networks, Volume 2, Issue 3:231–239
- Wang N-C, Chang S-W (2005) A reliable on-demand routing protocol for mobile ad hoc networks with mobility prediction. Computer Communications, Volume 29, Issue 1:123–135
- ¹⁶⁷⁰ 53. Bür K, Ersoy C (2005) Ad hoc quality of service multicast routing. Computer Communications, Volume 29, Issue 1:136–148
- 54. Boukerche A, El-Khatib K, Xu L, Korba L (2005) An efficient secure distributed anonymous routing protocol for mobile and wireless ad hoc networks. Computer Communications, Volume 28, Issue 10:1193–1203
- 1674 55. Moaveninejad K, Song W-Z, Li X-Y (2005) Robust position-based routing for wireless
 1675 ad hoc networks. Ad Hoc Networks, Volume 3, Issue 5:546–559
- ¹⁶⁷⁶
 ^{56.} Rango FD, Gerla M, Marano S (2006) A scalable routing scheme with group motion support in large and dense wireless ad hoc networks. Computers & Electrical Engineering, Volume 32, Issues 1–3:224–240
- ¹⁶⁷⁸ 57. Ghosh RK, Garg V, Meitei MS, Raman S, Kumar A, Tewari N (2006) Dense cluster
 ¹⁶⁷⁹ gateway based routing protocol for multi-hop mobile ad hoc networks. Ad Hoc Net ¹⁶⁸⁰ works, Volume 4, Issue 2:168–185
- 58. Wang Y-H, Chao C-F (2006) Dynamic backup routes routing protocol for mobile ad hoc networks. Information Sciences, Volume 176, Issue 2:161–185
- ¹⁶⁸²
 ^{59.} Ahn CW (2006) Gathering-based routing protocol in mobile ad hoc networks. Computer Communications, Volume 30, Issue 1:202–206
- Sun B, Li L (2006) QoS-aware multicast routing protocol for Ad hoc networks. Journal of
 Systems Engineering and Electronics, Volume 17, Issue 2:417–422
- ¹⁶⁸⁶
 ^{61.} Eisbrener J, Murphy G, Eade D, Pinnow CK, Begum K, Park S, Yoo S-M, Youn J-H
 ⁶⁸⁷ (2006) Recycled path routing in mobile ad hoc networks. Computer Communications, Volume 29, Issue 9:1552–1560
- Layuan L, Chunlin L (2007) A QoS multicast routing protocol for clustering mobile ad hoc networks. Computer Communications, Volume 30, Issue 7:1641–1654
- Lu R, Cao Z, Wang L, Sun C (2007) A secure anonymous routing protocol with authenticated key exchange for ad hoc networks. Computer Standards & Interfaces, Volume 29, Issue 5:521–527
- ¹⁶⁹²
 64. Giruka VC, Singhal M (2007) A self-healing On-demand Geographic Path Routing Protocol for mobile ad-hoc networks. Ad Hoc Networks, Volume 5, Issue 7:1113–1128
- 465. Wang N-C, Huang Y-F, Chen J-C (2007) A stable weight-based on-demand routing
 protocol for mobile ad hoc networks. Information Sciences: an International Journal,
 Volume 177, Issue 24:5522–5537
- 466. Yang C-C, Tseng L-P (2007) Fisheye zone routing protocol: A multi-level zone routing protocol for mobile ad hoc networks. Computer Communications, Volume 30, Issue 2:261–268
- Min C-H, Kim S (2007) On-demand utility-based power control routing for energy-aware optimization in mobile ad hoc networks. Journal of Network and Computer Applications, Volume 30, Issue 2:706–727
- 68. Song J-H, Wong VWS, Leung VCM (2007) Secure position-based routing protocol for mobile ad hoc networks. Ad Hoc Networks, Volume 5, Issue 1:76–86
- Reddy LR, Raghavan SV (2007) SMORT: Scalable multipath on-demand routing for
 mobile ad hoc networks. Ad Hoc Networks, Volume 5, Issue 2:162–188
- 70. Zhao Y, Chen Y, Li B, Zhang Q (2007) Hop ID: A Virtual Coordinate-Based Routing for
 Sparse Mobile Ad Hoc Networks. IEEE Transactions on Mobile Computing, Volume 6, Issue 9:1075–1089
- ¹⁷⁰⁷
 71. Kravets R, Krishnan P (1998) Power Management Techniques for Mobile Communication. Proceedings of ACM MOBICOM 1998:157–168
- 1709