Managing Tomorrow's Education Today: Putting Technology to Work

PARALLEL SESSION 1:

MANAGING TEACHING-LEARNING AND RESOURCES

E_Learning Readiness: A Crucial Factor in Managing Teaching and Learning

Zoraini Wati Abas, Ed.D. Associate Professor Faculty of Education, Arts & Social Sciences Open University Malaysia



Organiser:



Co-organiser:







Outline

- Introduction
- The 'e' factors in learning (e.g. ODL)
- The Study
 - -Objectives
 - -Research questions
 - -Methodology and Instrumentation
 - -Target Respondents
 - -Preliminary Results
- Highlights of the Study
- Implications/Conclusion

Organiser:



Co-organiser:







"The biggest growth in the Internet, and the area that will prove to be one of the biggest agents of change, will be in e-learning."

- John Chambers CEO, Cisco Systems

Organiser:











"In my lifetime, I've never seen hype and understatement walk hand in hand.

But that's what we're seeing now.

I'm convinced that our great-grandchildren will look back and wonder why we didn't get it."

- Nicholas Negropone Director, MIT Media Lab

Organiser:











E-Learning: A Definition

The use of network and multimedia technologies to improve the quality of learning by enabling access to knowledge and remote resources for the development of a K-society.

- elR Research WG (KTAK-OUM, 2004)

Organiser:



Co-organiser:







The "e" Factors in ODL at OUM

The "e" E-Readiness

Cultural
Enabler
Environment/Political
Financial
Learner
Management
Personnel
Technical

E-Pedagogies

Online Collaborative Learning (online tutorials and online discussions)
Online Resource
(e.g. Digital Collection, Learning Resources such as slides, e-quizzes, learning objects, e-documents, etc.)

E-Platform

OUM Portal (online bulletins, news & announcements) myLMS (E-mail, Forums, Chat, Help Centres)

E-Community

Online Collaborative Learning
(online tutorials and online discussions)
Online Communication
(e.g. E-mail, Chat, Announcements)
Online Bulletins
(Learner Connexxions and
Tutor Connexxions)
Online Forums (e.g. OUM Club)

Organiser:









Malaysian E-Learning Readiness Study (KTAK-OUM)

- Objectives
- Research questions
- Methodology and Instrumentation
- Preliminary Findings

Organiser:











Objectives of the Research

- To find the current state of readiness for e-Learning To address the gaps via policies. Research WG to make recommendations based on findings:
 - 1. Capacity-building (receivers and enablers of e-learning formal/informal/non-formal)
 - 2. Human resource (ICT savvy, expert ICT personnel)
 - 3. R&D (content development, funding provision, research activities)
 - 4. Infra-structure (hardware, networking, physical facilities)
 - 5. Info-structure (content, software, applications, development tools)
 - 6. Institutional framework (mgmt, specific centre, support)
 - 7. Policy initiatives (govt, organization, institutional)
 - 8. Benchmarking (existence of local standards, comparison with other nations)

Organiser:









Research Questions

- 1. To what extent are providers (MSC/e-learning companies, IPTAs, IPTSs, training departments) ready to embark/have embarked on e-Learning?
- To what extent are policy makers (MSC/E-learning companies, IPTAs, IPTSs, training department) enabling or are ready to enable e-Learning within their respective areas of control?
- 3. To what extent are enablers (lecturers and trainers) equipped or competent, that is, ready in the delivery of e-Learning?
- 4. To what extent are receivers (IPTAs & IPTSs) of e-Learning keen or ready for e-Learning?
- (p. 2 of Concept Paper, revised) ganiser:









Methodology & Instrumentation

- Descriptive research
- E-Learning Readiness tool for Malaysia developed/customised based on other eLRTs
- Online & printed survey forms
- Bi-lingual (BM and English for Receiver only)

- Each category to comprise an average of 6 items of the most crucial items (factors related to readiness)
- Open-ended question included

Organiser:











2)

Area of Readiness vs Target Respondents

Areas of Readiness	Policy Maker	Provider	Enabler	Receiver
Learner			✓	✓
Management	✓		✓	
Personnel	✓	✓	✓	
Content		✓	✓	✓
Technical	✓	✓	✓	✓
Environmental	✓	✓	✓	✓
Cultural	✓		✓	✓
Financial	✓	✓	✓	✓

Organiser:



Co-organiser:



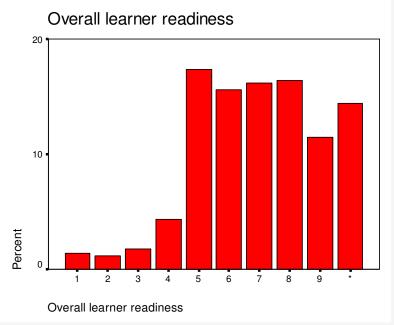




Enablers (n=247)

Overall Learning Readiness Overall Learning Readiness Overall Learning Readiness Mean = 5.59

Receivers (n=586)



Mean = 6.98

Preliminary Findings, Malaysian e-Learning Readiness Study, May 2004

Organiser:



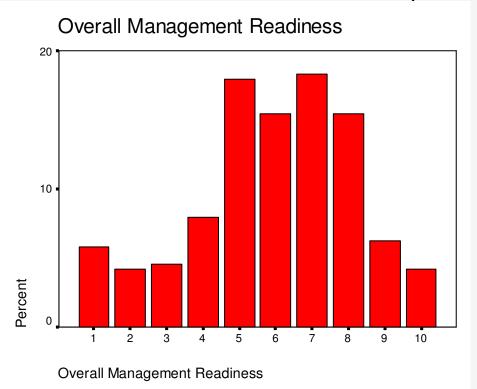
Co-organiser:







Enablers (n=247)



Mean = 5.91

Preliminary Findings, Malaysian e-Learning Readiness Study, May 2004

Organiser:



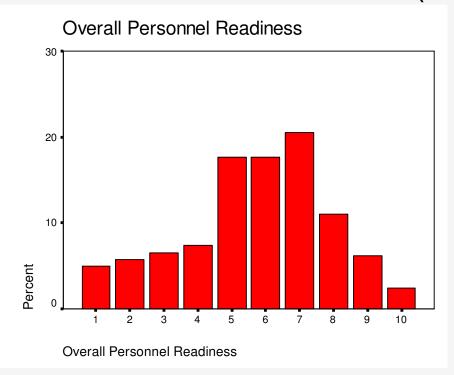
Co-organiser:







Enablers (n=247)



Mean = 5.71

Preliminary Findings, Malaysian e-Learning Readiness Study, May 2004

Organiser:



Co-organiser:

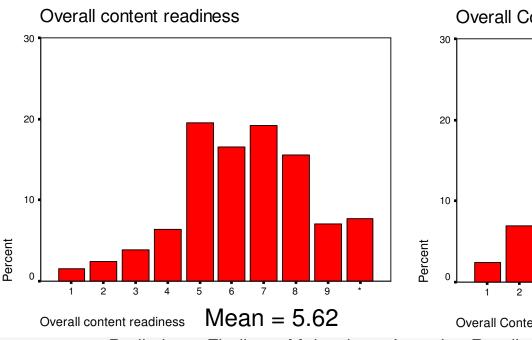


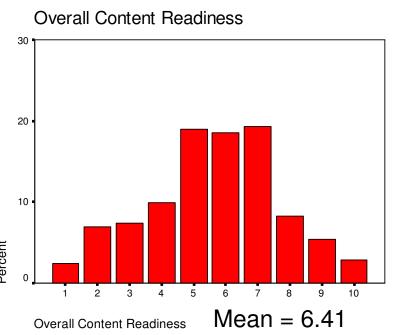




Enablers (n=247)

Receivers (n=586)





Preliminary Findings, Malaysian e-Learning Readiness Study, May 2004

Organiser:



Co-organiser:

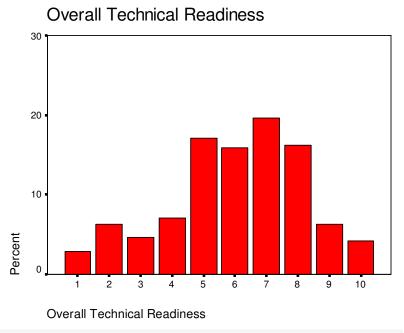


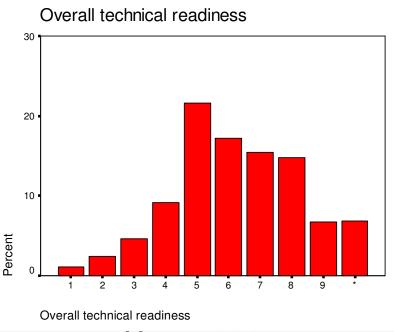




Enablers (n=247)

Receivers (n=586)





Mean = 6.03

Mean = 6.24

Preliminary Findings, Malaysian e-Learning Readiness Study, May 2004

Organiser:



Co-organiser:

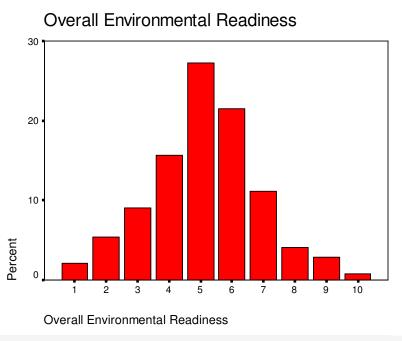


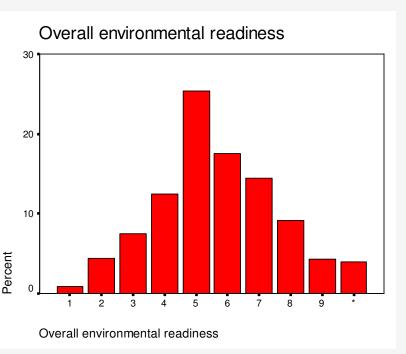




Enablers (n=247)

Receivers (n=586)





Mean = 5.14 Mean = 5.67
Preliminary Findings, Malaysian e-Learning Readiness Study, May 2004

Organiser:



Co-organiser:



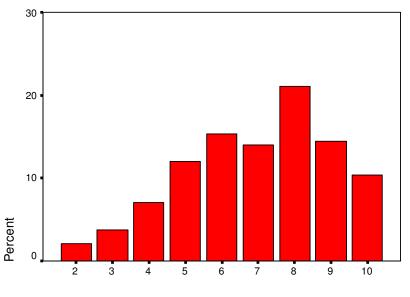




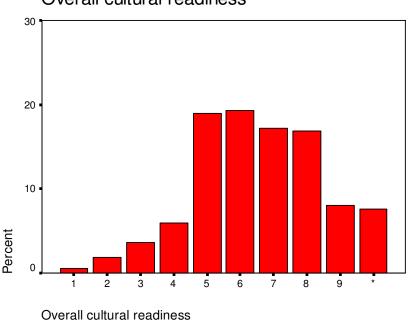
Enablers (n=247)

Receivers (n=586)





Overall cultural readiness



Overall Cultural Readiness

Mean = 6.95

Mean = 6.54

Preliminary Findings, Malaysian e-Learning Readiness Study, May 2004

Organiser:



Co-organiser:



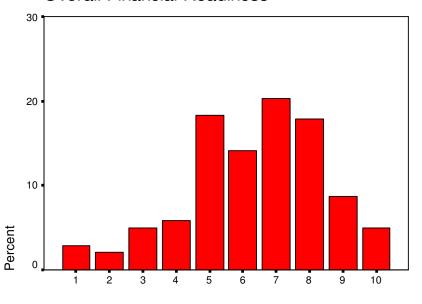




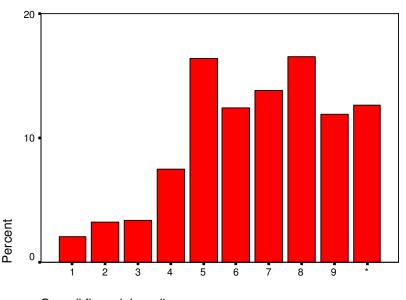
Enablers (n=247)

Receivers (n=586)

Overall Financial Readiness



Overall financial readiness



Overall financial readiness

Mean = 6.34

Mean = 6.68

Preliminary Findings, Malaysian e-Learning Readiness Study, May 2004

Organiser:



Overall Financial Readiness

Co-organiser:







Summary of Findings

	Enabler (N=247)	Receiver (N=586)
	Mean Ratings	Mean Ratings
Learner Readiness	5.59	6.98
Management Readiness	5.91	-
Personnel Readiness	5.71	-
Content Readiness	5.62	6.41
Technical Readiness	6.03	6.24
Environmental Readiness	5.14	5.67
Cultural Readiness	6.95	6.54
Financial Readiness	6.34	6.68

Organiser:



Co-organiser:







Highlights of Findings

- General ratings are above average
- Ranking among enablers (cultural (6.95), financial, technical, personnel, content, learner, environment (5.14))
- Ranking among receivers (learner (6.98), financial, cultural, content, technical, environment (5.67))

- Environmental readiness rated the lowest
- Learners tend to favour e-Learning more than their lecturers
- Learners more ready than lecturers think

Organiser:









Conclusion/Implications

- Enablers
 - Environment
 - Learner
 - Content
 - Personnel
 - Technical
 - Financial
 - Cultural

- Receivers
 - Environment
 - Technical
 - Content
 - Cultural
 - Financial
 - Learner

Organiser:



Co-organiser:







Thank You

Zoraini Wati Abas, Ed.D.
Associate Professor
Faculty of Education, Arts and Social Sciences
Open University Malaysia, Jalan Tun Ismail, 50480 Kuala Lumpur, Malaysia

Tel: 03 2773 2002 03 2773 2117 (DL)

Email: zoraini@oum.edu.my

Organiser:



Co-organiser:





