

Processes to manage analyses and publications in a phase III multicenter randomized clinical trial

The Harvard community has made this article openly available. Please share how this access benefits you. Your story matters.

Citation	Snow, Kristin K, Margaret C Bell, Anne M Stoddard, Teresa M Curto, Elizabeth C Wright, and Jules L Dienstag. 2014. "Processes to manage analyses and publications in a phase III multicenter randomized clinical trial." Trials 15 (1): 159. doi:10.1186/1745-6215-15-159. http://dx.doi.org/10.1186/1745- 6215-15-159.		
Published Version	doi:10.1186/1745-6215-15-159		
Accessed	February 16, 2015 11:44:42 AM EST		
Citable Link	http://nrs.harvard.edu/urn-3:HUL.InstRepos:12406792		
Terms of Use	This article was downloaded from Harvard University's DASH repository, and is made available under the terms and conditions applicable to Other Posted Material, as set forth at http://nrs.harvard.edu/urn-3:HUL.InstRepos:dash.current.terms-of-use#LAA		

(Article begins on next page)

RESEARCH



Open Access

Processes to manage analyses and publications in a phase III multicenter randomized clinical trial

Kristin K Snow^{1,2}, Margaret C Bell¹, Anne M Stoddard¹, Teresa M Curto^{1*}, Elizabeth C Wright³ and Jules L Dienstag^{4,5}

Abstract

Background: The timely publication of findings in peer-reviewed journals is a primary goal of clinical research. In clinical trials, the processes leading to publication can be complex from choice and prioritization of analytic topics through to journal submission and revisions. As little literature exists on the publication process for multicenter trials, we describe the development, implementation, and effectiveness of such a process in a multicenter trial.

Methods: The Hepatitis C Antiviral Long-Term Treatment against Cirrhosis (HALT-C) trial included a data coordinating center (DCC) and clinical centers that recruited and followed more than 1,000 patients. Publication guidelines were approved by the steering committee, and the publications committee monitored the publication process from selection of topics to publication.

Results: A total of 73 manuscripts were published in 23 peer-reviewed journals. When manuscripts were closely tracked, the median time for analyses and drafting of manuscripts was 8 months. The median time for data analyses was 5 months and the median time for manuscript drafting was 3 months. The median time for publications committee review, submission, and journal acceptance was 7 months, and the median time from analytic start to journal acceptance was 18 months.

Conclusions: Effective publication guidelines must be comprehensive, implemented early in a trial, and require active management by study investigators. Successful collaboration, such as in the HALT-C trial, can serve as a model for others involved in multidisciplinary and multicenter research programs.

Trial registration: The HALT-C Trial was registered with clinicaltrials.gov (NCT00006164).

Keywords: Publication guidelines, Publication processes, Publication management, HALT-C trial, Authorship assignment, Authorship allocation

Background

Well-designed clinical trials are essential to providing information needed by the medical and scientific communities in order to adapt or change treatments. Peer-reviewed scientific publications - the primary modes of communication among scientists - are an important measure of a clinical trial's contribution to science. Hence the quality of such publications should be maximized. In a large-scale, long-term collaborative study, the potential exists for many papers to be prepared and published. For multicenter clinical trials that may involve thousands of study subjects and hundreds of investigators worldwide, timely publication of research findings can be complex and challenging, from choice and prioritization of analytic topics through to journal submission and revisions [1,2]. Therefore the recommendation has been made that large study groups prospectively develop a formal policy specifying authorship guidelines to avoid unpleasant surprises and controversies during manuscript preparation [3,4]. There are few scientific publications detailing strategies to promote publication timeliness in collaborative studies and no publications on planning multiple publications of inter-related data collected from a single population of study patients [5-8]. In large-group multidisciplinary health sciences research, authorship allocation based on predefined principles ensures appropriate acknowledgment for individual responsibility and contribution to a publication, necessitating guidelines for planning authorship assignments and publications [9].



© 2014 Snow et al.; licensee BioMed Central Ltd. This is an Open Access article distributed under the terms of the Creative Commons Attribution License (http://creativecommons.org/licenses/by/2.0), which permits unrestricted use, distribution, and reproduction in any medium, provided the original work is properly credited. The Creative Commons Public Domain Dedication waiver (http://creativecommons.org/publicdomain/zero/1.0/) applies to the data made available in this article, unless otherwise stated.

^{*} Correspondence: tcurto@neriscience.com

¹New England Research Institutes, 9 Galen Street, Watertown, MA 02472, USA Full list of author information is available at the end of the article

The Hepatitis C Antiviral Long-Term Treatment against Cirrhosis (HALT-C) trial was a National Institutes of Health (NIH) sponsored Phase III randomized controlled trial spanning a 14-year time period. The HALT-C trial Group was comprised of 290 study-affiliated investigators, collaborators, and staff members. The collection of an enormous amount of data, and interest in using the data for secondary analyses, necessitated the establishment of a system for publication planning and management. The HALT-C trial group developed processes to guide collaborators through topic selection, equitable assignment of authorship duties and authorship order, analysis prioritization, and eventual publication of study data. The procedural approach allowed a transparent process that collaborating researchers accepted readily. Through open, proactive, and frequent communication of current and planned publications, the HALT-C trial group sought to preemptively limit conflicts, avoid bottlenecks, and reduce tension among colleagues. Herein, we describe the HALT-C trial publication processes, which may prove a useful model for scientists and administrators faced with data collection, analysis, and manuscriptprioritization decisions in other complex studies with large databases of interrelated data on one population of study patients.

Methods

Background

The HALT-C trial was sponsored by the National Institute of Diabetes and Digestive and Kidney Diseases (NIDDK), NIH. Initial study funding began in November 1999, with 10 clinical center sites (CCs) contracted across the United States. Separately, NIDDK funded a central specimen repository (SeraCare Life Sciences, Gaithersburg, Maryland, United States), a central virology laboratory (at the University of Washington, Seattle, Washington, United States), and a data coordinating center (DCC) (at New England Research Institutes, Watertown, Massachusetts, United States). Recruitment began in study year 1 (2000) and ended in study year 5 (2004). Patient follow-up for the randomized phase ended in study year 8 (2007), but patients continued to be followed until the end of study year 9 (2008). CC funding ended in study year 12 (2011) and DCC funding ended in study year 14 (2013).

The study investigators established several committees of which two are relevant to the current paper. A steering committee, whose membership consisted of a single lead investigator from each of the 13 independent sites (10 CCs, the virology laboratory, the DCC, and NIDDK project office), was responsible for study oversight including management of sub-committees. The publications committee maintained oversight of publications and presentations and was comprised of a representative from each of the sites. The design of the HALT-C main trial has been previously described [10,11]. The aim of the trial was to determine whether long-term peginterferon therapy could reduce the progression of advanced chronic hepatitis C (CHC) in previous non-responders to interferon-based therapy and whether the anticipated benefits would justify the risks, inconvenience, and expense involved.

HALT-C had two major treatment phases and an observational phase. A lead-in phase used full dose peginterferon alfa-2a and ribavirin to attempt to achieve sustained virological response (SVR) among patients with advanced liver disease (defined as an Ishak fibrosis score of 3 or greater upon liver biopsy) who had previously been treated with standard interferon with or without ribavirin. Patients who did not achieve SVR were eligible for the randomized phase; a controlled clinical trial of peginterferon alfa-2a at a dosage of 90 µg per week for 3.5 years, as compared with no treatment. The primary endpoint was progression of liver disease as indicated by death, hepatocellular carcinoma, hepatic decompensation, or, for those with bridging fibrosis at baseline, an increase in the Ishak fibrosis score of 2 or more points. The difference between the treated and untreated groups in the rates of the primary endpoint was not statistically significant (hazard ratio - 1.01; 95% CI = 0.81 to 1.26, P = 0.91) [11]. Patients continued to be followed in the observational phase for clinical outcomes off therapy for as long as five additional years. The study was approved by the institutional review boards of each participating institution (Additional file 1) and registered with ClinicalTrials.gov (NCT00006164). All study patients provided written informed consent for participation in the trial.

In addition to the main trial, 41 ancillary studies were designed and conducted during which additional data and/or biological samples were collected and analyzed. Some ancillary studies included all enrolled trial patients, while others were conducted at selected CCs or involved a subset of patients. For the HALT-C main trial and ancillary studies, 146 different case report forms were developed and deployed over the course of the research period. A total of 33,072 patient visits and 371,684 individual case report forms were entered into the central database. In addition, 400,848 specimen samples were collected by investigators from trial subjects for storage by the central repository or for testing at the central virology laboratory. All collected data were made available for analyses.

Publication goals

The overarching publication goal of the HALT-C trial was to disseminate the key study results to the scientific community in a timely fashion. With this goal in mind, the steering committee and publications committee had to address the concerns of the equitable assignment of authorship across multiple investigators, the best practices for selection of analyses and publication topics, the order and prioritization of conducting statistical analyses by the DCC, and the promotion of successful, collegial collaboration.

The DCC was tasked with managing the coordination of publication processes, effective facilitation of writing group interactions, determination of analysis prioritization (with investigator approval), completion of all desired analyses and manuscripts in a timely fashion, maintenance of data, analytic, and publication quality, and helping the entire study team to collaborate successfully.

Publication guidelines

The publications committee chair used guidelines from older NIH studies to develop the HALT-C publication and presentation guidelines. After review by publications committee members, version 1 of the guidelines was initially approved by the steering committee in study year 1. The guidelines underwent two amendments in study year 2 and 3, which added authorship guidelines for non-HALT-C investigators (version 2) and required inclusion of a financial disclosure paragraph in all manuscripts (version 3), along with other minor clarifications (see Additional file 2 for the final version of the guidelines). The guidelines provided the basis and reference document to support the publication of HALT-C trial research results and established standard procedures for authorship. The guidelines were designed to achieve six goals. First, to promote the timely and high-quality presentation and publication of findings. Second, to support broad and equitable participation by HALT-C trial investigators in presentations and publications. Third, to prospectively define a set of equitable rules and guidelines to determine authorship and the order in which authors are listed. Fourth, to select topics for publication and presentation, assign authors to writing groups, and set priorities for publications and presentations. Fifth, to provide editorial support and timely review for presentations and publications. Sixth, to defend the academic freedom of HALT-C trial investigators to publish results emanating from the trial while providing limitations on the premature dissemination of results that could threaten the integrity of collective data and jeopardize publication in high-impact journals.

Results

The HALT-C trial group developed organizational procedures and processes to facilitate analyses and publications during the course of the trial. First, the actions of the publications committee during the study are described followed by information on resulting publications.

Publications committee actions Writing groups

Manuscript writing was assigned to a writing group consisting of three to four investigators, one of whom was designated the writing group Chair and responsible author, as well as a DCC statistician. The publications committee nominated the writing group members which was followed by approval from the steering committee. The publications committee Chair ensured equitable assignments to writing groups over the course of the study. In the opinion of the authors, limiting each writing group to a maximum of four investigators was a key factor in the efficiency of the writing groups.

Manuscript concept sheets

The publications committee planned a 'main outcome' paper addressing the primary objective of the HALT-C trial: the impact of long-term antiviral therapy on precirrhotic and cirrhotic CHC [11]. For other papers, the publications committee asked investigators to suggest topics by submitting manuscript concept sheets (MCSs) to the publications committee. The DCC developed a two-page MCS template which included a brief description of the background, hypothesis and purpose, a definition of the subjects to be included, a list of variables of interest, and planned statistical analyses. In practice an investigator drafted the MCS with statistical input from the DCC. The publications committee judged each MCS on scientific merit, availability of appropriate data, and ability of the DCC to accommodate the analyses. If an overlap in content existed between two proposals, a consolidated MCS was developed with oversight by the Publications Committee. Interested collaborators were solicited to form the proposed writing group. Writing group membership could be altered or augmented by the publications committee.

At the peak of publications planning during study year 7, 60 MCSs were submitted and reviewed at an inperson steering committee meeting. After consolidation of some topics and removal of other topics that had insufficient data or limited scientific interest, 40 MCSs were approved by consensus. Investigators were then asked to indicate their top four choices of interest. The publications committee Chair then assigned investigators to manuscripts, balancing investigators across the CCs, with subsequent approval of these assignments by the steering committee. Use of the MCS process reduced overlap between and among manuscripts and provided a means for equitable authorship assignment.

Prioritization of topics and analyses

The publications committee categorized MCSs into the three manuscript categories: (1) Study-wide main papers that represented reports of the main outcomes of the

trial, based on analysis of study-wide data collected by all CCs. (2) Secondary papers that addressed issues more peripheral to the main study outcomes but that were based on data collected as part of the main study at all CCs. This category included ancillary studies that were conducted at all CCs. (3) Local papers that represent reports of data collected from locally initiated and separately conducted ancillary studies unique to one or several CCs.

Within each of the three categories, MCSs were further prioritized into high, medium, and low levels based on importance of the topic. The steering committee initially approved priority levels at an in-person meeting. Priority levels were reviewed regularly and were subject to revision by the steering committee. For each new analysis the DCC started the analysis in order of the assigned priority level (from highest priority to lowest).

The DCC provided information on the number of analyses that could be conducted concurrently based on the capacity for support by DCC staff and statisticians, and whether all approved analyses could be completed within the timeframe of study funding. The DCC forecasted the capacity for conducting analyses based on annual contract funding and staffing levels, with each statistician assigned to between two and four analyses at a time.

Further, the publications committee solicited feedback from the DCC when papers were taking more analytic time than anticipated, or when writing groups were slow to complete milestones. During study year 7 statistical requests and workload increased because final study results were expected in study year 8. In response, the DCC developed a manuscript timelines spreadsheet that listed all ongoing analyses being conducted, with information on stage of analysis (Figure 1). The spreadsheet was updated and distributed monthly to the publications committee and steering committee, which allowed for the easier review and forecasting of upcoming work. This process was effective in forecasting DCC capacity and resource allocation within budget and staffing constraints.

Analysis and writing processes

The publications committee agreed that all papers should present a coherent message, therefore, a list of approved study outcome definitions was developed with input from the DCC statisticians. The primary and secondary outcomes of the randomized trial were defined in the protocol and the statistical analysis plan, and all other analyses for any publication were required to use the approved outcomes. Some publications used alternate outcome definitions that had not been included in the protocol. Alternate outcome definitions were proposed by writing groups, reviewed by the DCC, and then required publications committee approval. As the study follow-up time was extended, additional outcome definitions were added to define the time intervals for survival analyses. The publications committee informed ongoing writing groups when new outcome definitions were approved for use.

When a MCS came up in the priority-based queue, a standard 14-step process was followed by the writing group and assigned DCC statistician: (1) The statistician drafted a detailed analysis plan (AP), which included descriptions of the cases to be included, planned variables, analytic approaches, and mock tables; (2) The writing group and statistician reviewed, revised, and approved the AP, with the understanding that the group had to adhere to the AP; (3) The statistician performed analyses according to the AP, soliciting help from other statisticians as needed; (4) The statistician prepared summaries of the results for discussion by the writing group; (5) Writing group conference calls were scheduled at least once per month to review analytic results and tables. Writing group sessions were also built into the agendas of semiannual in-person steering committee meetings. Regular attendance and active participation in meetings and teleconferences were expected; (6) The writing group Chair directed the analyses of each manuscript. He or she worked one-on-one with the statistician, and all analysis requests went through the Chair; (7) The writing group Chair directed the writing of each manuscript. He or she prepared action items, assigned writing and reviewer tasks, and was responsible for overseeing the completion of tasks on schedule. The statistician assisted with drafting assigned sections of the manuscript and preparing all tables and figures; (8) The DCC assisted the writing group Chair with scheduling calls and meetings. The DCC sent reminders two to three days prior to each meeting, along with all associated materials to be reviewed; (9) The DCC held weekly statistical team meetings to review timelines, facilitate cross discussion of related analyses, and offer help with writing group interactions; (10) A second DCC statistician performed quality control review of analyses to ensure accuracy of programming and data presented in the final manuscript; (11) The writing group Chair reported on the current status of manuscript preparation at monthly publications committee and steering committee calls. If progress was stalled, committee members discussed options and workarounds, including the possibility of the replacement of writing group members or a change in the analysis priority level; (12) The writing group Chair finalized the manuscript with input from all co-authors and the DCC forwarded the manuscript to the publications committee and NIDDK for review; (13) The writing group Chair was responsible for addressing internal reviewer comments and submitting the manuscript to

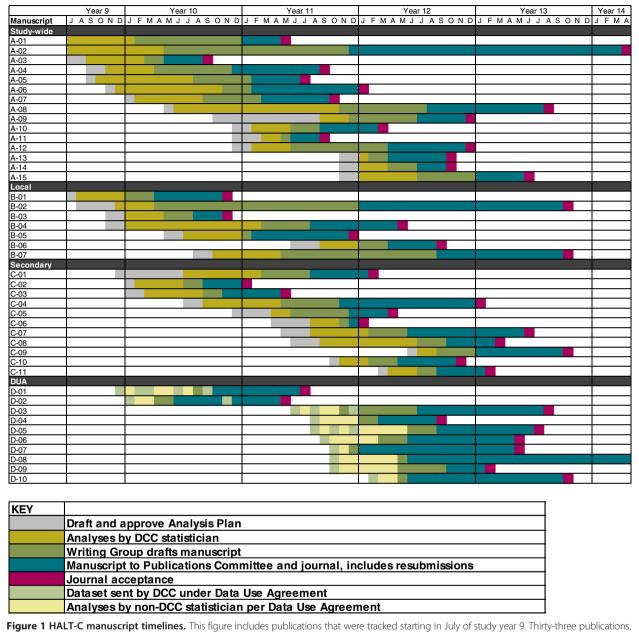


Figure 1 HALT-C manuscript timelines. This figure includes publications that were tracked starting in July of study year 9. Thirty-three publications, classified as study-wide, local, or secondary, were analyzed at the DCC and ten publications were analyzed at other institutions using a DUA. The color codes indicate the activity stage. DCC, data coordinating center; DUA, data use agreement.

the chosen journal; (14) The writing group Chair was responsible for responding to any journal editor and outside reviewer comments and for resubmission. The statistician performed re-analyses as needed. Analyses of manuscripts being revised for resubmission received high priority.

Data use agreements

In study year 7, the steering committee agreed to allow the sharing of analytic datasets with approved investigators which permitted the generation of additional manuscripts, especially in topics and disciplines requiring specialty statistical input (such as Genome Wide Association Studies). The steering committee developed a data use agreement (DUA) template, which was completed by interested investigators (Additional file 3). A DUA was reviewed by the DCC to determine whether requested data were available and to estimate the amount of time required to produce the requested dataset. The steering committee and NIDDK then approved the DUA. After a dataset was provided, analyses were conducted by a non-DCC statistician. A DCC statistician performed a statistical quality control check of the drafted manuscript. The resulting manuscript underwent publications committee review following the standard process.

Authorship attribution

The decision-making process for authorship attribution and order of authors was outlined a priori in the publication guidelines. The guidelines contained the clear statement that 'Authors should participate in the writing of the paper according to guidelines of the International Committee of Medical Journal Editors' (ICMJE) [12]. The ICMJE guidelines stipulate that authorship requires involvement in planning, analysis, or writing of the manuscript, contribution to concept, design, and analysis, a role in the drafting of the article and/or revising it critically for important intellectual content, and final approval of the version to be published. The writing group Chair controlled task allocation in writing the paper and acted as a gatekeeper in the attribution of authorship and authorship order, based on the division of labor during the writing of the paper. Each manuscript's statistician was included as an author. Additional authors were listed in order of the number of patients enrolled at the corresponding site, in adherence to publications committee guidelines, which also allowed for the designation of a different author order based on exceptional effort and input during manuscript preparation. The publications committee Chair was also consulted if necessary.

Editorial processes

Each fully drafted manuscript was submitted to the publications committee and NIDDK for review. Two publications committee members who were not members of the writing group for the paper were designated to provide a timely in-depth review for editorial clarity and data integrity. All modifications requested by the publications committee members or in-depth reviewers were sent to the writing group Chair to address. The manuscript was submitted for publication after obtaining approval from all authors, the publications committee, and NIDDK.

Administrative processes

To help the writing group Chair with the administrative details of manuscript submission, the DCC developed the supplementary sections for every paper. These sections contained each author's name, degree, institutional affiliation, acknowledgments of study funding sources, acknowledgments of appropriate study personnel, and financial disclosures paragraphs.

To protect the publication process from a real or apparent conflict of interest, all investigators, co-investigators, and manuscript co-authors were required to disclose all relationships with pharmaceutical companies or other relevant entities. The DCC coordinated this annual disclosure process and maintained a log of all potential conflicts of interests. The DCC used this log to draft a financial disclosure section for each manuscript. Each coauthor was required to review and confirm that the disclosure information was up-to-date for each manuscript.

Contributors who did not meet the criteria for authorship, but nevertheless contributed to the development of the research or manuscript, were listed in the acknowledgments section of each paper. The list of contributors was maintained by the DCC. Each principal investigator was responsible for reviewing and approving the inclusion of acknowledged persons from their CC on every paper.

The supplemental sections were distributed for review and approval prior to their insertion into the final manuscript for journal submission. The DCC collaborated with the writing group Chair to ensure that these sections were accurate in the submission version of the manuscript.

HALT-C publications

The publications committee assigned a writing group to develop the HALT-C trial design manuscript in study year 3 [10]. The paper provided detailed information on study design, hypotheses, outcomes, inclusion and exclusion criteria, sample size and power calculations, study execution, and numbers of patients screened, randomized, and followed. Publication of this paper early in the study cycle provided a citation for use in all subsequent papers about basic information on study design.

The HALT-C trial main outcome manuscript received top analytic priority and was produced efficiently, following the processes described above [11]. Introductory sections were drafted and tables predefined by the writing group. An analytic plan for statistical programming was adopted that allowed rapid data analyses after data lock occurred in study year 8. The manuscript was written, reviewed, and approved quickly; and submitted and accepted by a leading journal nine months later, despite the null results of the primary outcome. During the time between initial submission and acceptance by the journal, the writing group responded to three requests for additional analyses or revisions by reviewers. The paper was published five months after acceptance.

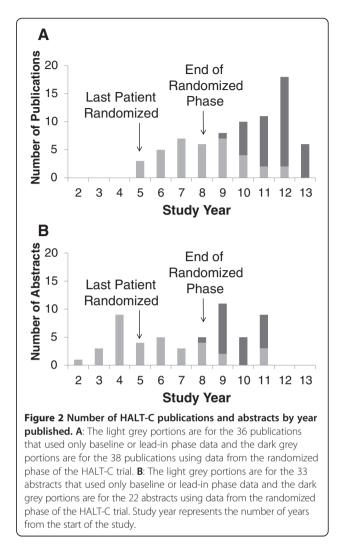
Including the design and main outcome papers, 73 papers and one letter were published in 23 peer-reviewed journals across the fields of general medicine, gastroenterology and hepatology, psychiatry, virology, and clinical trials (Table 1) [10,11,13-78]. A total of 28 of the 74 publications were study-wide main papers that represented main outcomes of the trial, 25 were secondary

Table 1 HALT-C publications by journal

Journal names	Number of publications	Number of unique first authors	2012 impact factor
1. New England Journal of Medicine	1	1	53.30
2. Gastroenterology	14	10	11.68
3. Hepatology	21	14	11.67
4. Gut	1	1	10.11
5. Journal of Hepatology	4	4	9.26
6. American Journal of Gastroenterology	6	3	7.28
7. Journal of Infectious Diseases	1	1	6.41
8. Clinical Gastroenterology Hepatology	4	4	5.63
9. Gastrointestinal Endoscopy	1	1	4.88
10. Journal of Clinical Microbiology	1	1	4.15
11. PLoS One	3	3	4.09
12. Journal of Viral Hepatitis	2	2	4.09
13. Liver International	1	1	3.82
14. Alimentary Pharmacology Therapeutics	5	3	3.77
15. J Affect Disorders	1	1	3.52
16. Pharmacogenetics and Genomics	1	1	3.49
17. Journal of International Neuropsychology Society	1	1	2.76
18. Clinical Trials	1	1	2.36
19. Virology Journal	1	1	2.34
20. Journal of Clinical Experimental Neuropsychology	1	1	2.13
21. Psychosomatics	1	1	2.12
22. Digestive Disease Sciences	1	1	2.12
23. Contemporary Clinical Trials	1	1	1.81
TOTAL	74		

papers, and 21 were local papers. A total of 39 (53%) of these papers were published during a three-year period after the randomized trial was completed (Figure 2A). A total of 64 of the 74 publications were analyzed by the DCC. The remaining 10 were prepared under a DUA but were considered important to the study and were tracked by the publications committee. One manuscript prepared under a DUA and tracked by the publications committee was rejected by one journal and has not been submitted to another journal.

Of the 74 publications, 35 different investigators were first authors. First authors came from all 13 sites that were represented on the steering committee, a testament to the intellectual engagement from all centers in the study. A total of 123 investigators were authors at least once among the total of 776 co-authors listed on all

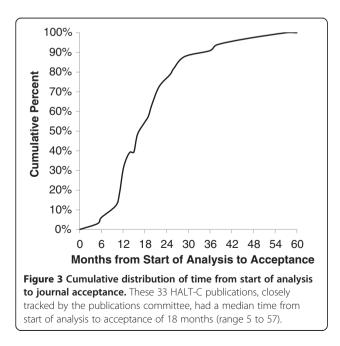


publications. Co-authors included members of the manuscript's writing group and others who had contributed to the publication, as specified in the guidelines.

The publications guidelines also described procedures for the submission of abstracts to meetings of professional societies. Proposals for abstracts had to be submitted to the publications committee six weeks before the submission deadline so that the DCC could determine the workload. Drafts of the abstract had to be submitted to the publications committee seven days before this deadline. Between study year 1 and study year 11, 55 abstracts were accepted for presentation at annual meetings (Figure 2B). Most of these abstracts were linked to manuscript proposals and all were eventually included in a publication. The median time from abstract presentation to publication was 1.5 years, range 0.25 to 4.75 years.

The DCC tracked progress of manuscript proposals during the most active period of analysis and publications when more than two dozen proposals were planned (study years 9 to 13) (Figure 1). During this timeframe, the equivalent of four full time biostatisticians contributed to the publication effort. A total of 33 proposals were initiated, analysis plans were prepared, statistical analysis by a DCC statistician conducted, and a manuscript draft prepared for publications committee review. The median time for these steps was 8 months (range 3 to 28 months). The bulk of this time was taken up by data analysis (median 5.0 months; range 1 to 17 months) and manuscript preparation by the writing group (median 3.0 months; range 1 to 21 months). Time from submission to the publications committee to acceptance by a journal ranged from 1 to 33 months (median 7 months), and the median total time from analysis to acceptance was 18 months (range 5 to 57). Figure 3 shows the cumulative distribution of the time from the start of analysis to acceptance by a journal for these 33 publications. The first 32 publications were not included in either Figure 1 or Figure 3 because these publications were being prepared during a time when the analysis workload was relatively light and the DCC did not track their progress. One of these 32 was the primary results manuscript, which was not included because of the constraints imposed by having to wait for the final data lock to complete the analyses.

During the course of the trial, investigators of other NIH-sponsored multicenter trials requested access to the HALT-C trial publication and presentation guidelines. These requests were submitted to the publications committee, which approved sharing of the document as long as attribution to the HALT-C trial was disclosed. The guidelines document is included as Additional file 2, and may be used by other trials with attribution.



Discussion

Effective publication guidelines must be comprehensive, must be implemented early in a trial, and require active management by study investigators. The HALT-C trial goals were met through developing and following publications processes, with collaboration and compromise by collaborators. Paramount in this detailed process was the high priority placed on anticipation and preemption of potential publication problems and conflicts. Disagreements among investigators over authorship participation and order were avoided by adhering to the approved publication guidelines.

Despite our best efforts, the processes did not always work optimally. Some manuscripts took longer to produce than anticipated, resulting from delays at the levels of analysis, writing, review, or submission. In two instances, the publications committee replaced a writing group Chair when the writing process lagged. The DCC could not always accommodate requests for analyses in order to meet conference deadlines for abstract submissions as analyses for higher priority manuscripts had precedence. Similarly, the DCC could not accommodate requests for lower level priority MCSs when all statistician effort was committed to higher priority MCSs. If investigators expressed impatience with timing of analyses, the DCC could request a review of priorities and assistance in resolving disputes from the steering committee or the publications committee.

Our analysis of the time interval from the start of analysis to journal acceptance included only the last 33 manuscripts prepared by the DCC statisticians. This time interval would likely have been somewhat longer if we had included the earlier manuscripts that were prepared at a time when there was less pressure for timely publication.

In spite of the large scope, 14-year duration, and complexity of the trial, the HALT-C trial group developed guidelines and processes that allowed the group to assign authorship equitably, select publication topics collaboratively, determine priorities for analyses, facilitate writing group activities, and promote a high degree of productivity, culminating in the publication of 73 papers and one letter (and the supporting abstracts and presentations prepared during their development). All HALT-C results presented in abstract form were subsequently published in full, a rate far higher than that found in other studies [79,80].

The processes that proved most effective at accomplishing the publication goals were the following: requirement for formal MCSs and APs, assignment of small, focused writing groups that adhered to approved outcome definitions, analytic prioritization assigned by the publications committee and tracked on a manuscript timelines spreadsheet, and tight control of publications committee reviews and manuscript approvals prior to journal submission.

The HALT-C trial publication processes allowed for effective dissemination of study results to be published in a broad range of high-quality journals in a timely fashion [5,7,8,79,81]. The findings of the HALT-C trial have had important implications for the treatment of patients with treatment-resistant, histologically advanced chronic hepatitis [11].

Further, study results were published in other scientific areas beyond the field of gastroenterology, including microbiology, neuropsychology, and pharmacogenomics. The number and quality of manuscripts published justified the funding and effort devoted to the study over 14 years. The rich HALT-C trial database, as well as the remaining biological specimens and genetic data, have been submitted to the NIDDK Repository and are available for other researchers to investigate and query [82]. The HALT-C trial should continue to be a valuable source of scientific data and biospecimens for future investigation and years to come [83].

Conclusions

Group, team, collaborative, or network studies are becoming more frequent in health-sciences research. Good coordination and planning are necessary to assure timely, complete, and accurate reporting of results to the scientific community, as well as to avoid tensions and conflicts that can arise in the context of analysis of a large collaborative research study. Adherence to our organized publication processes led to success in achieving these goals. Although not planned to be a generalizable system, our example of how such collaboration was achieved successfully in the HALT-C trial can be useful as a model for others involved in or planning multidisciplinary and multicenter research programs.

Additional files

Additional file 1: Names of Institutional Review Boards that approved HALT-C. List of IRBs that approved HALT-C.

Additional file 2: HALT-C Trial Publication and Presentation Guidelines. Publication and Presentation Guidelines.

Additional file 3: HALT-C Trial Data Use Agreement. Data Use Agreement template.

Abbreviations

AP: Analysis plan; CC: Clinical center; CHC: chronic hepatitis C; DCC: Data coordinating center; DUA: Data use agreement; HALT-C: Hepatitis C antiviral long-term treatment against cirrhosis; ICMJE: International Committee of Medical Journal Editors; MCS: Manuscript concept sheet; NIDDK: National Institute of Diabetes and Digestive and Kidney Diseases; NIH: National Institutes of Health; SVR: sustained virological response.

Competing interests

The authors declare that they have no competing interests.

Authors' contributions

KS conceived of the study, participated in the design of the study, helped with acquisition and interpretation of the data, and drafted and revised the manuscript. MB participated in acquisition and interpretation of the data and helped draft and revise the manuscript. AS and TC participated in acquisition and interpretation of the data and helped draft and revise the manuscript. EW participated in acquisition and interpretation of the data and helped draft and revise the manuscript. EW participated in acquisition and interpretation of the data and helped draft and revise the manuscript. JD participated in interpretation of the data and helped draft and revise the manuscript. All authors read and approved the final manuscript.

Authors' information

Kristin K Snow was an employee of New England Research Institutes during this study and is now an employee of the New Hampshire Department of Health and Human Services, Concord, NH.

Acknowledgements

We acknowledge the HALT-C Trial group for providing data for this publication. The HALT-C trial was supported by National Institute of Diabetes and Digestive and Kidney Diseases contracts N01-DK-9-2326, N01-DK-9-2324, contract N01-DK-9-2319, N01-DK-9-2327, N01-DK-9-2327, N01-DK-9-2323, N01-DK-9-2323, N01-DK-9-2328, Additional financial support was provided by Hoffmann-La Roche, through a cooperative research and development agreement with the National Institutes of Health.

Author details

¹New England Research Institutes, 9 Galen Street, Watertown, MA 02472, USA. ²Division of Public Health Services, New Hampshire Department of Health and Human Services, Bureau of Public Health Statistics and Informatics, 129 Pleasant Street, Concord, NH 03301, USA. ³Office of the Director, National Institute of Diabetes and Digestive and Kidney Diseases, National Institutes of Health, 2 Democracy Plaza, Bethesda, MD 20892, USA. ⁴Gastrointestinal Unit, Massachusetts General Hospital, 55 Fruit Street, Boston, MA 02114, USA. ⁵Department of Medicine, Harvard Medical School, 25 Shattuck Street, Boston, MA 02115, USA.

Received: 20 December 2013 Accepted: 24 April 2014 Published: 7 May 2014

References

- Dowsett SA, Van Campen LE, Bednar LA: Developing good scientific publishing practices: one pharmaceutical company's perspective. *Curr Med Res Opin* 2010, 26:1249–1254.
- 2. Larson EL, Cortazal M: Publication guidelines need widespread adoption. *J Clin Epidemiol* 2012, **65:**239–246.
- Parker RA, Berman NG: Criteria for authorship for statisticians in medical papers. Stat Med 1998, 17:2289–2299.
- Dulhunty JM, Boots RJ, Paratz JD, Lipman J: Determining authorship in multicenter trials: a systematic review. Acta Anaesthesiol Scand 2011, 55:1037–1043.
- Bialy S, Blessing JA, Stehman FB, Reardon AM, Blaser KM: Gynecologic oncology group strategies to improve timeliness of publication. *Clin Trials* 2013, 10:617–623.
- Hopewell S, Clarke M, Stewart L, Tierney J: Time to publication for results of clinical trials. Cochrane Database Syst Rev 2007, 2:MR000011.
- Ross JS, Mocanu M, Lampropulos JF, Tse T, Krumholz HM: Time to publication among completed clinical trials. JAMA Intern Med 2013, 173:825–828.
- Ross JS, Tse T, Zarin DA, Xu H, Zhou L, Krumholz HM: Publication of NIH funded trials registered in ClinicalTrials.gov: cross sectional analysis. *BMJ* 2012, 344:d7292.
- Smith E, Williams-Jones B: Authorship and responsibility in health sciences research: a review of procedures for fairly allocating authorship in multiauthor studies. *Sci Eng Ethics* 2012, 18:199–212.
- Lee WM, Dienstag JL, Lindsay KL, Lok AS, Bonkovsky HL, Shiffman ML, Everson GT, Di Bisceglie AM, Morgan TR, Ghany MG, Morishima C, Wright EC, Everhart JE, and the HALT-C Trial Group: Evolution of the HALT-C Trial: pegylated interferon as maintenance therapy for chronic hepatitis C in previous interferon nonresponders. *Control Clin Trials* 2004, 25:472–492.
- Di Bisceglie AM, Shiffman ML, Everson GT, Lindsay KL, Everhart JE, Wright EC, Lee WM, Lok AS, Bonkovsky HL, Morgan TR, Ghany MG, Morishima C,

Snow KK, Dienstag JL, for the HALT-C Trial Investigators: **Prolonged therapy** of advanced chronic hepatitis C with low-dose peginterferon. *N Engl J Med* 2008, **359**:2429–2441.

- Uniform requirements for manuscripts submitted to biomedical journals: International committee of medical journal editors. N Engl J Med 1991, 324:424–428.
- Bell MC, Robuck PR, Wright EC, Mihova MS, Hofmann C, De Santo JL, Milstein SL, Richtmyer PA, Shelton JL, Cormier M, King DL, Park CJ, Molchen WA, Park Y, Kelley M: Automated summaries of serious adverse events in the hepatitis C antiviral long-term treatment against cirrhosis trial. *Clin Trials* 2009, 6:618–627.
- Bieliauskas LA, Back-Madruga C, Lindsay KL, Snow KK, Kronfol Z, Lok AS, Padmanabhan L, Fontana RJ: Clinical relevance of cognitive scores in hepatitis C patients with advanced fibrosis. J Clin Exp Neuropsychol 2006, 28:1346–1361.
- Bieliauskas LA, Back-Madruga C, Lindsay KL, Wright EC, Kronfol Z, Lok AS, Fontana RJ: Cognitive reserve and neuropsychological functioning in patients infected with hepatitis C. J Int Neuropsychol Soc 2007, 13:687–692.
- Bonkovsky HL, Naishadham D, Lambrecht RW, Chung RT, Hoefs JC, Nash SR, Rogers TE, Banner BF, Sterling RK, Donovan JA, Fontana RJ, Di Bisceglie AM, Ghany MG, Morishima C, and the HALT-C Trial Group: Roles of iron and HFE mutations on severity and response to therapy during retreatment of advanced chronic hepatitis C. *Gastroenterology* 2006, 131:1440–1451.
- Bonkovsky HL, Snow KK, Malet PF, Back-Madruga C, Fontana RJ, Sterling RK, Kulig CC, Di Bisceglie AM, Morgan TR, Dienstag JL, Ghany MG, Gretch DR, and the HALT-C Trial Group: Health-related quality of life in patients with chronic hepatitis C and advanced fibrosis. J Hepatol 2007, 46:420–431.
- Di Bisceglie AM, Sterling RK, Chung RT, Everhart JE, Dienstag JL, Bonkovsky HL, Wright EC, Everson GT, Lindsay KL, Lok AS, Lee WM, Morgan TR, Ghany MG, Gretch DR, and the HALT-C Trial Group: Serum alpha-fetoprotein levels in patients with advanced hepatitis C: results from the HALT-C Trial. J Hepatol 2005, 43:434–441.
- Everson GT, Hoefs JC, Seeff LB, Bonkovsky HL, Naishadham D, Shiffman ML, Kahn JA, Lok AS, Di Bisceglie AM, Lee WM, Dienstag JL, Ghany MG, Morishima C, and the HALT-C Trial Group: Impact of disease severity on outcome of antiviral therapy for chronic hepatitis C: lessons from the HALT-C trial. *Hepatology* 2006, 44:1675–1684.
- Everson GT, Martucci MA, Shiffman ML, Sterling RK, Morgan TR, Hoefs JC: Portal-systemic shunting in patients with fibrosis or cirrhosis due to chronic hepatitis C: the minimal model for measuring cholate clearances and shunt. Aliment Pharmacol Ther 2007, 26:401–410.
- Everson GT, Shiffman ML, Hoefs JC, Morgan TR, Sterling RK, Wagner DA, Desanto JL, Curto TM, Wright EC: Quantitative tests of liver function measure hepatic improvement after sustained virological response: results from the HALT-C trial. *Aliment Pharmacol Ther* 2009, 29:589–601.
- Everson GT, Shiffman ML, Morgan TR, Hoefs JC, Sterling RK, Wagner DA, Kulig CC, Curto TM, Wright EC: The spectrum of hepatic functional impairment in compensated chronic hepatitis C: results from the Hepatitis C anti-viral long-term treatment against cirrhosis trial. *Aliment Pharmacol Ther* 2008, 27:798–809.
- 23. Fontana RJ, Bieliauskas LA, Back-Madruga C, Lindsay KL, Kronfol Z, Lok AS, Padmanabhan L: **Cognitive function in hepatitis C patients with advanced fibrosis enrolled in the HALT-C trial.** *J Hepatol* 2005, **43:**614–622.
- Fontana RJ, Bieliauskas LA, Lindsay KL, Back-Madruga C, Wright EC, Snow KK, Lok AS, Kronfol Z, Padmanabhan L: Cognitive function does not worsen during pegylated interferon and ribavirin retreatment of chronic hepatitis C. *Hepatology* 2007, 45:1154–1163.
- Fontana RJ, Goodman ZD, Dienstag JL, Bonkovsky HL, Naishadham D, Sterling RK, Su GL, Ghosh M, Wright EC: Relationship of serum fibrosis markers with liver fibrosis stage and collagen content in patients with advanced chronic hepatitis C. *Hepatology* 2008, 47:789–798.
- Fontana RJ, Kronfol Z, Lindsay KL, Bieliauskas LA, Padmanabhan L, Back-Madruga C, Lok AS, Stoddard AM: Changes in mood states and biomarkers during peginterferon and ribavirin treatment of chronic hepatitis C. Am J Gastroenterol 2008, 103:2766–2775.
- 27. Fontana RJ, Sanyal AJ, Mehta S, Doherty MC, Neuschwander-Tetri BA, Everson GT, Kahn JA, Malet PF, Sheikh MY, Chung RT, Ghany MG, Gretch DR, and the HALT-C Trial Group: Portal hypertensive gastropathy in chronic hepatitis C patients with bridging fibrosis and compensated cirrhosis: results from the HALT-C trial. Am J Gastroenterol 2006, 101:983–992.

- Lindsay K, Morishima C, Wright EC, Dienstag JL, Shiffman ML, Everson GT, Lok ASF, Bonkovsky HL, Lee WM, Morgan TR, Ghany MG, for the HALT-C Trial Group: Blunted cytopenias and weight loss: new correlates of virologic null response to retreatment of chronic hepatitis C. Clin Gastroenterol Hepatol 2008, 6:234–241.
- Lok AS, Everhart JE, Chung RT, Padmanabhan L, Greenson JK, Shiffman ML, Everson GT, Lindsay KL, Bonkovsky HL, Di Bisceglie AM, Lee WM, Morgan TR, Ghany MG, Morishima C, and the HALT-C Trial Group: Hepatic steatosis in hepatitis C: comparison of diabetic and nondiabetic patients in the hepatitis C antiviral long-term treatment against cirrhosis trial. *Clin Gastroenterol Hepatol* 2007, 5:245–254.
- Lok AS, Ghany MG, Goodman ZD, Wright EC, Everson GT, Sterling RK, Everhart JE, Lindsay KL, Bonkovsky HL, Di Bisceglie AM, Lee WM, Morgan TR, Dienstag JL, Morishima C: Predicting cirrhosis in patients with hepatitis C based on standard laboratory tests: results of the HALT-C cohort. Hepatology 2005, 42:282–292.
- Morgan TR, Lambrecht RW, Bonkovsky HL, Chung RT, Naishadham D, Sterling RK, Fontana RJ, Lee WM, Ghany MG, Wright EC, O'Brien TR: DNA polymorphisms and response to treatment in patients with chronic hepatitis C: results from the HALT-C trial. J Hepatol 2008, 49:548–556.
- Morishima C, Chung M, Ng KW, Brambilla DJ, Gretch DR: Strengths and limitations of commercial tests for hepatitis C virus RNA quantification. *J Clin Microbiol* 2004, 42:421–425.
- Morishima C, Morgan TR, Everhart JE, Wright EC, Apodaca MC, Gretch DR, Shiffman ML, Everson GT, Lindsay KL, Lee WM, Lok AS, Dienstag JL, Ghany MG, Curto TM, and the HALT-C Trial Group: Interpretation of positive transcription-mediated amplification test results from polymerase chain reaction-negative samples obtained after treatment of chronic hepatitis C. *Hepatology* 2008, 48:1412–1419.
- Morishima C, Morgan TR, Everhart JE, Wright EC, Shiffman ML, Everson GT, Lindsay KL, Lok AS, Bonkovsky HL, Di Bisceglie AM, Lee WM, Dienstag JL, Ghany MG, Gretch DR, and the HALT-C Trial Group: HCV RNA detection by TMA during the hepatitis C antiviral long-term treatment against cirrhosis (Halt-C) trial. *Hepatology* 2006, 44:360–367.
- 35. Morishima C, Polyak SJ, Ray R, Doherty MC, Di Bisceglie AM, Malet PF, Bonkovsky HL, Sullivan DG, Gretch DR, Rothman AL, Koziel MJ, Lindsay KL, and the HALT-C Trial Group: Hepatitis C virus-specific immune responses and quasi-species variability at baseline are associated with nonresponse to antiviral therapy during advanced hepatitis C. J Infect Dis 2006, 193:931–940.
- Pierucci-Lagha A, Covault J, Bonkovsky HL, Feinn R, Abreu C, Sterling RK, Fontana RJ, Kranzler HR: A functional serotonin transporter gene polymorphism and depressive effects associated with interferon-alpha treatment. *Psychosomatics* 2010, 51:137–148.
- Polyak SJ, Sullivan DG, Austin MA, Dai JY, Shuhart MC, Lindsay KL, Bonkovsky HL, Di Bisceglie AM, Lee WM, Morishima C, Gretch DR: Comparison of amplification enzymes for hepatitis C virus quasispecies analysis. Virol J 2005, 2:41.
- Rothman AL, Morishima C, Bonkovsky HL, Polyak SJ, Ray R, Di Bisceglie AM, Lindsay KL, Malet PF, Chang M, Gretch DR, Sullivan DG, Bhan AK, Wright EC, Koziel MJ, and the HALT-C Trial Group: Associations among clinical, immunological, and viral quasispecies measurements in advanced chronic hepatitis C. *Hepatology* 2005, 41:617–625.
- 39. Sanyal AJ, Fontana RJ, Di Bisceglie AM, Everhart JE, Doherty MC, Everson GT, Donovan JA, Malet PF, Mehta S, Sheikh MY, Reid AE, Ghany MG, Gretch DR, and the HALT-C Trial Group: The prevalence and risk factors associated with esophageal varices in subjects with hepatitis C and advanced fibrosis. *Gastrointest Endosc* 2006, 64:855–864.
- Seeff LB, Curto TM, Szabo G, Everson GT, Bonkovsky HL, Dienstag JL, Shiffman ML, Lindsay KL, Lok AS, Di Bisceglie AM, Lee WM, Ghany MG, and the HALT-C Trial Group: Herbal product use by persons enrolled in the hepatitis C antiviral long-term treatment against cirrhosis (HALT-C) Trial. *Hepatology* 2008, 47:605–612.
- 41. Shiffman ML, Di Bisceglie AM, Lindsay KL, Morishima C, Wright EC, Everson GT, Lok AS, Morgan TR, Bonkovsky HL, Lee WM, Dienstag JL, Ghany MG, Goodman ZD, Everhart JE, and the HALT-C Trial Group: Peginterferon alfa-2a and ribavirin in patients with chronic hepatitis C who have failed prior treatment. *Gastroenterology* 2004, 126:1015–1023. discussion 1947.
- 42. Shiffman ML, Ghany MG, Morgan TR, Wright EC, Everson GT, Lindsay KL, Lok AS, Bonkovsky HL, Di Bisceglie AM, Lee WM, Dienstag JL, Gretch DR: Impact of reducing peginterferon alfa-2a and ribavirin dose during retreatment in patients with chronic hepatitis C. *Gastroenterology* 2007, 132:103–112.

- 43. Welzel TM, Morgan TR, Bonkovsky HL, Naishadham D, Pfeiffer RM, Wright EC, Hutchinson AA, Crenshaw AT, Bashirova A, Carrington M, Dotrang M, Sterling RK, Lindsay KL, Fontana RJ, Lee WM, Di Bisceglie AM, Ghany MG, Gretch DR, Chanock SJ, Chung RT, O'Brien TR, and the HALT-C Trial Group: Variants in interferon-alpha pathway genes and response to pegylated interferon-Alpha2a plus ribavirin for treatment of chronic hepatitis C virus infection in the hepatitis C antiviral long-term treatment against cirrhosis trial. *Hepatology* 2009, **49**:1847–1858.
- Everhart JE, Lok AS, Kim HY, Morgan TR, Lindsay KL, Chung RT, Bonkovsky HL, Ghany MG: Weight-related effects on disease progression in the hepatitis C antiviral long-term treatment against cirrhosis trial. *Gastroenterology* 2009, 137:549–557.
- Freedman ND, Curto TM, Lindsay KL, Wright EC, Sinha R, Everhart JE: Coffee consumption is associated with response to peginterferon and ribavirin therapy in patients with chronic hepatitis C. *Gastroenterology* 2011, 140:1961–1969.
- Lok AS, Everhart JE, Chung RT, Kim HY, Everson GT, Hoefs JC, Greenson JK, Sterling RK, Lindsay KL, Lee WM, Di Bisceglie AM, Bonkovsky HL, Ghany MG, Morishima C, and the HALT-C Trial Group: Evolution of hepatic steatosis in patients with advanced hepatitis C: results from the hepatitis C antiviral long-term treatment against cirrhosis (HALT-C) trial. *Hepatology* 2009, 49:1828–1837.
- Everhart JE, Wright EC, Goodman ZD, Dienstag JL, Hoefs JC, Kleiner DE, Ghany MG, Mills AS, Nash SR, Govindarajan S, Rogers TE, Greenson JK, Brunt EM, Bonkovsky HL, Morishima C, Litman HJ, and the HALT-C Trial Group: Prognostic value of Ishak fibrosis stage: Findings from the hepatitis C antiviral long-term treatment against cirrhosis trial. *Hepatology* 2009, 51:585–594.
- Fontana RJ, Bieliauskas LA, Back-Madruga C, Lindsay KL, Litman HJ, Lok AS, Kronfol Z: Cognitive function does not worsen during long-term lowdose peginterferon therapy in patients with chronic hepatitis C. Am J Gastroenterol 2010, 105:1551–1560.
- Fontana RJ, Dienstag JL, Bonkovsky HL, Sterling RK, Naishadham D, Goodman ZD, Lok AS, Wright EC, Su GL: Serum fibrosis markers are associated with liver disease progression in non-responder patients with chronic hepatitis C. Gut 2010, 59:1401–1409.
- Fontana RJ, Sanyal AJ, Ghany MG, Lee WM, Reid AE, Naishadham D, Everson GT, Kahn JA, Di Bisceglie AM, Szabo G, Morgan TR, Everhart JE, and the HALT-C Trial Group: Factors that determine the development and progression of gastroesophageal varices in patients with chronic hepatitis C. *Gastroenterology* 2010, 138:2321–2331.
- Ghany MG, Lok AS, Everhart JE, Everson GT, Lee WM, Curto TM, Wright EC, Stoddard AM, Sterling RK, Di Bisceglie AM, Bonkovsky HL, Morishima C, Morgan TR, Dienstag JL, and the HALT-C Trial Group: Predicting clinical and histologic outcomes based on standard laboratory tests in advanced chronic hepatitis C. Gastroenterology 2010, 138:136–146.
- 52. Goodman ZD, Stoddard AM, Bonkovsky HL, Fontana RJ, Ghany MG, Morgan TR, Wright EC, Brunt EM, Kleiner DE, Shiffman ML, Everson GT, Lindsay KL, Dienstag JL, Morishima C, and the HALT-C Trial Group: Fibrosis progression in chronic hepatitis C: morphometric image analysis in the HALT-C trial. *Hepatology* 2009, **50**:1738–1749.
- Lok AS, Sterling RK, Everhart JE, Wright EC, Hoefs JC, Di Bisceglie AM, Morgan TR, Kim HY, Lee WM, Bonkovsky HL, Dienstag JL: Des-gammacarboxy prothrombin and alpha-fetoprotein as biomarkers for the early detection of hepatocellular carcinoma. *Gastroenterology* 2010, 138:493–502.
- Seeff LB, Everson GT, Morgan TR, Curto TM, Lee WM, Ghany MG, Shiffman ML, Fontana RJ, Di Bisceglie AM, Bonkovsky HL, Dienstag JL: Complication rate of percutaneous liver biopsies among persons with advanced chronic liver disease in the HALT-C trial. *Clin Gastroenterol Hepatol* 2010, 8:877–883.
- 55. Shiffman ML, Morishima C, Dienstag JL, Lindsay KL, Hoefs JC, Lee WM, Wright EC, Naishadham D, Everson GT, Lok AS, Di Bisceglie AM, Bonkovsky HL, Ghany MG, and the HALT-C Trial Group: Effect of HCV RNA suppression during peginterferon alfa-2a maintenance therapy on clinical outcomes in the HALT-C trial. *Gastroenterology* 2009, 137:1986–1994.
- 56. Snow KK, Bonkovsky HL, Fontana RJ, Kim HY, Sterling RK, AMDIB, Morgan TR, Dienstag JL, Ghany MG, and the HALT-C Trial Group: Changes in quality of life and sexual health are associated with low-dose peginterferon therapy and disease progression in patients with chronic hepatitis C. Aliment Pharmacol Ther 2010, 31:719–734.

- Dienstag JL, Ghany MG, Morgan TR, Di Bisceglie AM, Bonkovsky HL, Kim HY, Seeff LB, Szabo G, Wright EC, Sterling RK, Everson GT, Lindsay KL, Lee WM, Lok AS, Morishima C, Stoddard AM, Everhart JE, and the HALT-C Trial Group: A prospective study of the rate of progression in compensated, histologically advanced chronic hepatitis C. *Hepatology* 2011, 54:396–405.
- Freedman ND, Curto TM, Morishima C, Seeff LB, Goodman ZD, Wright EC, Sinha R, Everhart JE: Silymarin use and liver disease progression in the hepatitis C antiviral long-term treatment against Cirrhosis trial. *Aliment Pharmacol Ther* 2010, 33:127–137.
- Lambrecht RW, Sterling RK, Naishadham D, Stoddard AM, Rogers T, Morishima C, Morgan TR, Bonkovsky HL, Group H-CT: Iron levels in hepatocytes and portal tract cells predict progression and outcomes of patients with advanced chronic hepatitis C. *Gastroenterology* 2011, 140:1490–1500. e1493.
- Morgan TR, Ghany MG, Kim HY, Snow KK, Shiffman ML, De Santo JL, Lee WM, Di Bisceglie AM, Bonkovsky HL, Dienstag JL, Morishima C, Lindsay KL, Lok AS, and the HALT-C Trial Group: Outcome of sustained virological responders with histologically advanced chronic hepatitis C. *Hepatology* 2010, 52:833–844.
- Morishima C, Di Bisceglie AM, Rothman AL, Bonkovsky HL, Lindsay KL, Lee WM, Koziel MJ, Fontana RJ, Kim HY, Wright EC: Antigen-specific T lymphocyte proliferation decreases over time in advanced chronic hepatitis C. J Viral Hepat 2012, 19:404–413.
- Morishima C, Shiffman ML, Dienstag JL, Lindsay KL, Szabo G, Everson GT, Lok AS, Di Bisceglie AM, Ghany MG, Naishadham D, Morgan TR, Wright EC: Reduction in hepatic inflammation is associated with less fibrosis progression and fewer clinical outcomes in advanced hepatitis C. Am J Gastroenterol 2012, doi:10.1038/ajg.2012.137.
- O'Brien TR, Everhart JE, Morgan TR, Lok AS, Chung RT, Shao Y, Shiffman ML, Dotrang M, Sninsky JJ, Bonkovsky HL, Pfeiffer RM: An IL28B genotypebased clinical prediction model for treatment of chronic hepatitis C. PLoS One 2011, 6:e20904.
- 64. Abu Dayyeh BK, Yang M, Dienstag JL, Chung RT: The effects of angiotensin blocking agents on the progression of liver fibrosis in the HALT-C trial cohort. *Dig Dis Sci* 2011, **56**:564–568.
- Kronfol Z, Litman HJ, Back-Madruga C, Bieliauskas LA, Lindsay KL, Lok AS, Fontana RJ, Group H-CT: No increase in depression with low-dose maintenance peginterferon in prior non-responders with chronic hepatitis C. J Affect Disord 2011, 129:205–212.
- Corey KE, Zheng H, Mendez-Navarro J, Delgado-Borrego A, Dienstag JL, Chung RT, Group H-CT: Serum vitamin D levels are not predictive of the progression of chronic liver disease in hepatitis C patients with advanced fibrosis. *PLoS One* 2012, 7:e27144.
- Curto TM, Lagier RJ, Lok AS, Everhart JE, Rowland CM, Sninsky JJ: Predicting cirrhosis and clinical outcomes in patients with advanced chronic hepatitis C with a panel of genetic markers (CRS7). *Pharmacogenet Genomics* 2011, 21:851–860.
- Fontana RJ, Sanyal AJ, Ghany MG, Bonkovsky HL, Morgan TR, Litman HJ, Reid AE, Lee WM, Naishadham D, Group H-CTS: Development and progression of portal hypertensive gastropathy in patients with chronic hepatitis C. Am J Gastroenterol 2011, 106:884–893.
- Hoefs JC, Shiffman ML, Goodman ZD, Kleiner DE, Dienstag JL, Stoddard AM: Rate of progression of hepatic fibrosis in patients with chronic hepatitis C: results from the HALT-C trial. *Gastroenterology* 2011, 141:900–908. e901-902.
- Lok AS, Everhart JE, Wright EC, Di Bisceglie AM, Kim HY, Sterling RK, Everson GT, Lindsay KL, Lee WM, Bonkovsky HL, Dienstag JL, Ghany MG, Morishima C, Morgan TR, and the HALT-C Trial Group: Maintenance peginterferon therapy and other factors associated with hepatocellular carcinoma in patients with advanced hepatitis C. *Gastroenterology* 2011, 140:840–849. e841.
- 71. O'Bryan JM, Potts JA, Bonkovsky HL, Mathew A, Rothman AL: Extended interferon-alpha therapy accelerates telomere length loss in human peripheral blood T lymphocytes. *PLoS One* 2011, 6:e20922.
- Rakoski MO, Brown MB, Fontana RJ, Bonkovsky HL, Brunt EM, Goodman ZD, Lok AS, Omary MB: Mallory-Denk bodies are associated with outcomes and histologic features in patients with chronic hepatitis C. Clin Gastroenterol Hepatol 2011, 9:902–909. e901.
- Lok AS, Everhart JE, Di Bisceglie AM, Kim HY, Hussain M, Morgan TR, Group H-CT: Occult and previous hepatitis B virus infection are not associated with hepatocellular carcinoma in United States patients with chronic hepatitis C. *Hepatology* 2011, 54:434–442.

- Sterling RK, Wright EC, Morgan TR, Seeff LB, Hoefs JC, Di Bisceglie AM, Dienstag JL, Lok AS: Frequency of elevated hepatocellular carcinoma (HCC) biomarkers in patients with advanced hepatitis C. Am J Gastroenterol 2012, 107:64–74.
- 75. Abu Dayyeh BK, Yang M, Fuchs BC, Karl DL, Yamada S, Sninsky JJ, O'Brien TR, Dienstag JL, Tanabe KK, Chung RT, Group H-CT: A functional polymorphism in the epidermal growth factor gene is associated with risk for hepatocellular carcinoma. *Gastroenterology* 2011, 141:141–149.
- Fontana RJ, Litman HJ, Dienstag JL, Bonkovsky HL, Su G, Sterling RK, Lok AS: YKL-40 genetic polymorphisms and the risk of liver disease progression in patients with advanced fibrosis due to chronic hepatitis C. *Liver Int* 2012, 32:665–674.
- Ghany MG, Kim HY, Stoddard A, Wright EC, Seeff LB, Lok AS, Group H-CT: Predicting clinical outcomes using baseline and follow-up laboratory data from the hepatitis C long-term treatment against cirrhosis trial. *Hepatology* 2011, 54:1527–1537.
- Bonkovsky HL, Lambrecht RW, Naishadham D: Genetic variations in heme oxygenase-1 and chronic hepatitis. *Hepatology* 2010, 52:400–401.
- Chalmers I, Glasziou P: Avoidable waste in the production and reporting of research evidence. *Obstet Gynecol* 2009, 114:1341–1345.
- Scherer RW, Langenberg P, Von Elm E: Full publication of results initially presented in abstracts. *Cochrane Database Syst Rev* 2007, 2:MR000005.
- Turner S, Wright D, Maeso R, Cook A, Milne R: Publication rate for funded studies from a major UK health research funder: a cohort study. *BMJ* Open 2013, 3:e002521.
- 82. National Institute of Diabetes and Digestive and Kidney Diseases Central Repository. In [https://www.niddkrepository.org/]
- 83. Almasio PL: HALT-C in the final analysis: a molehill out of a mountain. *J Hepatol* 2009, **50**:1280–1282.

doi:10.1186/1745-6215-15-159

Cite this article as: Snow *et al.*: Processes to manage analyses and publications in a phase III multicenter randomized clinical trial. *Trials* 2014 15:159.

Submit your next manuscript to BioMed Central and take full advantage of:

- Convenient online submission
- Thorough peer review
- No space constraints or color figure charges
- Immediate publication on acceptance
- Inclusion in PubMed, CAS, Scopus and Google Scholar
- Research which is freely available for redistribution

) BioMed Central

Submit your manuscript at www.biomedcentral.com/submit