### **Old Dominion University**

### **ODU Digital Commons**

Undergraduate Research Symposium

2020 Undergraduate Research Symposium

Feb 8th, 9:00 AM - 10:00 AM

### Orofacial Manifestations of Lyme Disease: A Systematic Review

**Kelsey Jones** Old Dominion University

Brenda Bradshaw Old Dominion University

Follow this and additional works at: https://digitalcommons.odu.edu/undergradsymposium



Part of the Life Sciences Commons

Jones, Kelsey and Bradshaw, Brenda, "Orofacial Manifestations of Lyme Disease: A Systematic Review" (2020). Undergraduate Research Symposium. 2.

https://digitalcommons.odu.edu/undergradsymposium/2020/sciences/2

This Oral Presentation is brought to you for free and open access by the Student Works at ODU Digital Commons. It has been accepted for inclusion in Undergraduate Research Symposium by an authorized administrator of ODU Digital Commons. For more information, please contact digitalcommons@odu.edu.



# Orofacial Manifestations of Lyme Disease: A Systematic Review

Kelsey Jones

Advisors: Dr. Holly Gaff & Brenda

Bradshaw

# Purpose

To identify the frequencies of orofacial manifestations documented in the U.S. population of Lyme disease

# Lyme Disease

Most common vector-borne disease in the U.S.

First recognized in the 1970s

Caused by a bite from an infected *Ixodes scapularis*, commonly known as a deer tick or blacklegged tick, carrying the bacterium *Borrelia burgdorferi* 

The bacterium is transferred to human hosts through a blood meal of an infected tick

### Methods



Four electronic databases were systematically searched by the university's health and life sciences librarian from May 2019 to October 2019.



Several search term alterations were used and synonyms for the key search terms were cross-checked using the U.S. National Library of Medicine Unified Medical Language System.



Retrieved articles were independently reviewed for relevance based on titles and abstracts.



Risk of bias was assessed independently, and data extraction was completed using a modified version of the Cochrane Data Collection Form for Randomized Control Trials and Non-randomized Control Trials.



Meetings were held to resolve disagreements by consensus.

### Methods Cont.

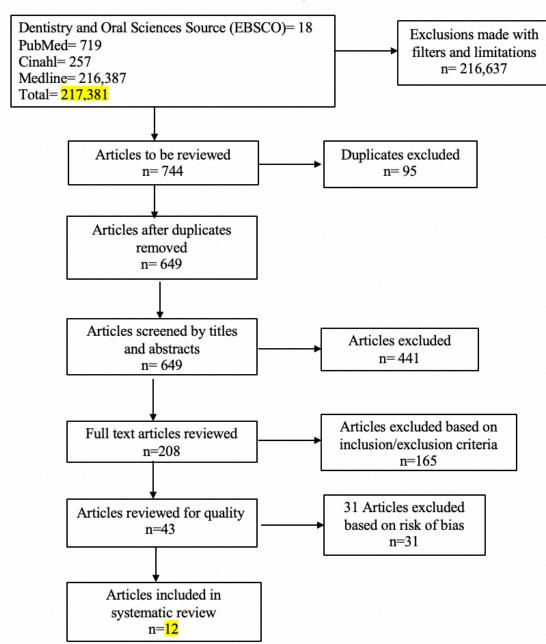
### **Inclusion Criteria:**

- Studies that included populations from the U.S.
- Available in full-text and in the English language
- Confirmed CDC diagnosis of Lyme disease

### **Exclusion Criteria:**

- Studies of foreign populations
- Studies involving animal subjects
- Tick-borne diseases other than Lyme disease
- Studies that did not confirm a Lyme disease diagnosis

### PRISMA Flowchart of article retrieval and study selection

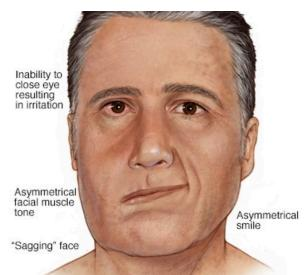


### Results

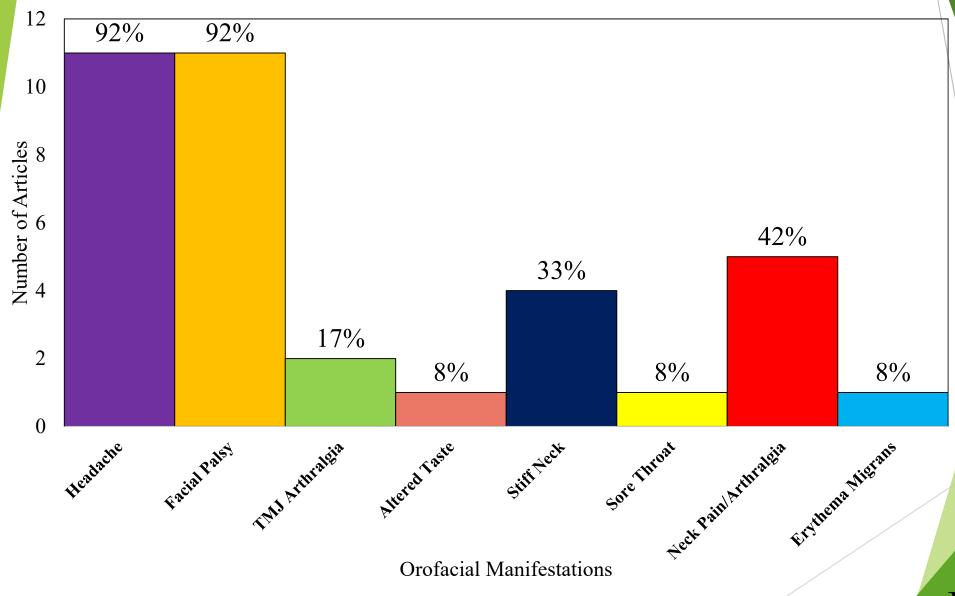
### Orofacial Manifestations

- Headache
- Facial palsy
- ► Temporomandibular joint (TMJ) arthralgia
- Altered taste
- Stiff neck
- Sore throat
- ► Neck pain/arthralgia
- Erythema migrans rash on the head or neck

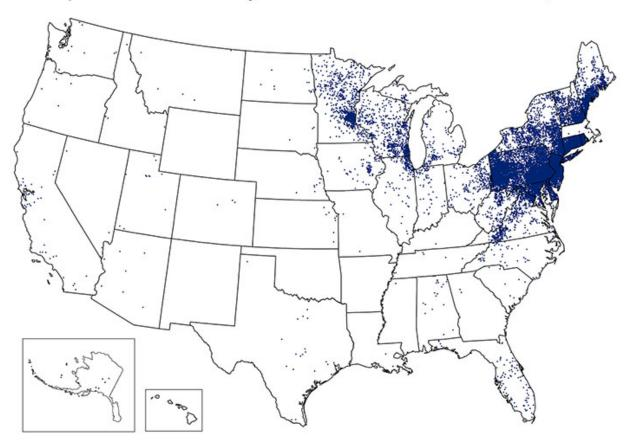




### Orofacial Manifestations Reported In The Articles



Reported Cases of Lyme Disease -- United States, 2018



1 dot placed randomly within county of residence for each confirmed case

# **Endemic states where Lyme disease was reported in patients**

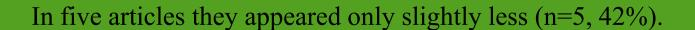
- Delaware (n=3, 25%)
- Massachusetts (n=4, 33%)
- Pennsylvania (n=2, 17%)
- New Jersey (n=1, 8%)
- Connecticut (n=3, 25%)
- New York (n=5, 42%)

TYPE OF STUDY	NUMBER OF STUDIES	PERCENTAGE
Retrospective	6	50%
Prospective	1	8%
Observational design	5	42%

In half of the articles (n=6, 50%), the frequency of orofacial manifestations appeared more than the total number of patients with confirmed Lyme disease.



In one article they appeared the same number of times (n=1, 8%).



Nine out of the twelve articles (75%), included mostly males while only two articles reported predominantly on female populations. One article did not make the distinction clear.

Six articles included a mixture of ages from childhood to adulthood (n=6, 50%), four included children and adolescents (n=4, 33%), and one focused only on adults (n=1, 8%).

### Discussion

- New research is needed in order to have a better understanding of this topic.
- None of the included articles discussed assessments or scales that could be used to quantify orofacial manifestations.
- None of the included articles came from journals whose target audience is in the dental profession.

### Discussion Cont.

Less than half (6 out of 14) of the endemic states were represented by the articles.

The literature also did not report orofacial manifestations evenly across demographics.

An underrepresentation of females could be a concern especially for those residing in low incidence states since Lyme disease has been found to be more common among females there.

Since half of the articles reported more orofacial manifestations than the total number of research participants, orofacial manifestations should be highly considered in clinical diagnoses, especially since they can occur during the localized early stage when serology testing may fail.

### Conclusion

Current research regarding the orofacial manifestations of Lyme disease is needed so that the medical phenomenon can be well understood by healthcare professionals in order to best serve their patients.



# Acknowledgments



- ▶ Special thanks to the ODU RUMS Program for the opportunity to be apart in undergraduate research.
- ▶ I would like to thank Brenda Bradshaw for helping alongside my research.
- ▶ I also would like to thank Dr. Holly Gaff for her assistance and support.
- ▶ Thanks to Joleen Mcinnis for doing the database search for me and Brenda.

# References

- Centers for Disease Control and Prevention (CDC) Frequently Asked Questions. [Internet]. [Updated 2019 Sept 5; cited 2019 Oct 25]. Available from: https://www.cdc.gov/lyme/faq/
- Centers for Disease Control and Prevention (CDC) Lyme Disease [Internet]. [Updated 2019 Feb 6; cited 2019 Oct 25]. Available from: <a href="http://www.cdc.gov/lyme/index.html">http://www.cdc.gov/lyme/index.html</a>
- Centers for Disease Control and Prevention (CDC) [Internet]. Atlanta: Morbidity and mortality weekly report surveillance summaries: Surveillance for Lyme disease United States, 2008-2015 [2017, November 10; cited 2018 Nov 1]. 66(22). Retrieved from <a href="https://www.cdc.gov/mmwr/volumes/66/ss/pdfs/ss6622-H.pdf">https://www.cdc.gov/mmwr/volumes/66/ss/pdfs/ss6622-H.pdf</a>
- ▶ Eisen R, Eisen L. The blacklegged tick, Ixodes scapularis: An increasing public health concern. Trends Parasitol. 2018; 34(4): 295-309.
- ► Centers for Disease Control and Prevention (CDC) [Internet]. Atlanta: Lyme Disease Frequently Asked Questions [updated 2018 Dec 21; cited 2019 Oct 1]. Available from https://www.cdc.gov/lyme/faq/index.html#case
- Borchers A, Keen C, Huntley A, Gershwin M. Lyme disease: A rigorous review of diagnostic criteria and treatment. J Autoimmun. Sept 2014; 2014(57): 82-115.
- Centers for Disease Control and Prevention (CDC) [Internet]. Atlanta: Morbidity and mortality weekly report (MMWR) surveillance summaries: Surveillance for Lyme disease United States, 2008-2015 [2017, November 10; cited 2018 Nov 1]. 66(22). Retrieved from https://www.cdc.gov/mmwr/volumes/66/ss/pdfs/ss6622-H.pdf
- Centers for Disease Control and Prevention (CDC). Tickborne diseases of the United States: A reference manual for healthcare providers, 5th ed. [Internet]. [Updated 2019 Jan 10; cited 2019 Oct 10]. Available from: https://www.cdc.gov/ticks/tickbornediseases/index.html
- Lee DH, Chu PK, King B, Rosenberg D. Limited opening secondary to Lyme disease in an 8-year-old child. ASDC J Dent Child. 2009; 76(2): 165-169.
- Avery R. Prediction of Lyme meningitis in children from a Lyme disease-endemic region: A logistic-regression model using history, physical, and laboratory findings. Pediatr. Jan 2006; 117(1): e1-e7.
- Cohn K, Thompson A, Shah S, Hines E, Lyons T, Welsh E, Nigrovic L. Validation of a clinical prediction rule to distinguish Lyme meningitis from aseptic meningitis. Pediatr. Jan 2011; 129(1): e46-e53.
- Cook S, Macartney K, Rose C, Hunt P, Eppes S, Reilly J. Lyme disease and seventh nerve paralysis in children. Am J Otolaryngol. Sep-Oct 1997; 18(5): 320-323.
- Dattwyler R, Luft B, Kunkel M, Finkel M, Wormser G, Rush T, Grunwaldt E, Agger W, Franklin M, Oswald D, Cockey L, Maladorno D. Ceftriaxone compared with doxycycline for the treatment of acute disseminated Lyme disease. N Engl J Med. Jul 1997; 337(5): 289-295.
- Gerber MA, Shapiro ED, Burke GS, Parcells VJ, Bell GL. Lyme disease in children in southeastern Connecticut. N Engl J Med. Oct 1996; 335(17): 1270-4.
- Nadelman R, Nowakowski J, Forseter G, Goldberg N, Bittker S, Cooper D, Aguero-Rosenfeld M, Wormser G. The clinical spectrum of early Lyme borreliosis in patients with culture-confirmed erythema migrans. Am J Med. May 1996; 100(5): 502-508.
- Paydar-Darian N, Kimia A, Lantos P, Fine A, Gordon C, Gordon C, Landschaft A, Nigrovic L. Diagnostic lumbar puncture among children with facial palsy in a Lyme disease endemic area. Pediatr Infect Dis J Soc. June 2017; 2017(6): 205-208.
- Peltomaa M, McHugh G, Steere A. The VIsE (IR<sub>6</sub>) Peptide ELISA in the serodiagnosis of Lyme facial paralysis. Otol Neurotol. Sept 2004; 25(5): 838-841.
- Smouha EE, Coyle PK, Shukri S. Facial nerve palsy in Lyme disease: Evaluation of clinical diagnostic criteria. Am J Otol. May 1997; 18(2): 257-61.
- ▶ Belman A, Coyle P, Roque C, Cantos E. MRI findings in children infected by Borrelia burgdorferi. Pediatr Neurol. June 1992; 8(6): 428-431.
- Liveris D, Wang G, Girao G, Byrne D, Nowakowski J, McKenna D, Nadelman R, Wormser G, Schwartz I. Quantitative detection of Borrelia burgdorferi in 2-millimeter skin samples of erythema migrans lesions: Correlation of results with clinical and laboratory findings. J Clin Microbiol. Jan 2002; 40(4): 1249-1253.
- Jain VK, Hilton E, Maytal J, Dorante G, Ilowite NT, Sood SK. Immunoglobulin M immunoblot for diagnosis of Borrelia burgdorferi infection in patients with acute facial palsy. J Clin Microbiol. Aug 1996; 34(8): 2033-5.
- ▶ Brett M, Hinckley A, Zielinski-Gutierrez E, Mead P. U.S. healthcare providers' experience with Lyme and other tick-borne diseases. Ticks Tick Borne Dis. June 2014; 5(4): 404-408.
- Moher D, Liberati A, Tetzlaff J, Altman DG. Preferred reporting items for systematic reviews and meta-analyses: The PRISMA statement. BMJ. 2009; Aug; 339: 332-336.
- U.S. National Library. Unified Medical Language System Metathesaurus [Internet]. [Updated 2019 May 23; cited 2019 Feb 1]. Available from: https://www.nlm.nih.gov/research/umls/index.html
- EndNote. EndNote X9 [Internet]. [Updated 2019; cited 2019 Oct 12]. Available from: https://www.endnote.com
- U.S. Department of Health and Human Services (HHS). Tick-borne disease working group: 2018 Report to Congress. [Internet]. [updated 2018; cited 2019 Oct 10]. Available from: https://www.google.com/url/sa=t&rct=j&q=&src=s&source=web&cd=1&cad=rja&uact=&&ved=2ahUKEwikUvSwqLjlahXFUt8KHXEOBYMQFjAAegQJBRAC&url=https://sax2Fx2Fwww.hhs.gov%2Fsites%2Fdefault%2Ffiles%2Ftbdwg-report-to-congress-2018.pdf&usg=AOvVaw2nSNadWHE-TUOKNCS WOlu