brought to you by X CORE

Journal of Economic Perspectives—Volume 30, Number 4—Fall 2016—Pages 31–56

The Impact of Immigration: Why Do Studies Reach Such Different Results?

Christian Dustmann, Uta Schönberg, and Jan Stuhler

■ he canonical model for studying the impact of immigration is a partial equilibrium model that combines one or various types of labor with capital in a constant-returns-to-scale production function (for an early example, see Altonji and Card 1991). The implications of this model for how immigration affects wages and employment are straightforward and intuitive. An expansion of a certain type of labor will lead to a decrease in the wage of native labor of the same type, in absolute terms and relative to other types of labor—as well as an increase in the marginal productivity of capital. This model has led to the common view of immigration being potentially harmful for individuals whose skills are most similar to those of immigrants, but possibly beneficial for those whose skills are different. However, when this canonical model is implemented through empirical models, some studies using this approach find a sizeable effect of immigration on wages of native workers, while others do not. For instance, while Card (2009) finds that immigration to the United States has only a minor effect on native wages, Borjas (2003) provides evidence for wages of natives being harmed by immigration, and Ottaviani and Peri (2012) report positive wage effects on natives. One reaction to these apparently contradictory findings has been to expand the theoretical framework in various ways. For example, one

■ Christian Dustmann and Uta Schönberg are Professors of Economics, University College London, London, United Kingdom. Jan Stuhler is Assistant Professor of Economics, Universidad Carlos III de Madrid, Madrid, Spain. Dustmann is also Director and Schönberg and Stuhler are Research Fellows, Centre for Research and Analysis of Migration (CReAM), at University College London, London, United Kingdom. Their email addresses are c.dustmann@ ucl.ac.uk, u.schoenberg@ucl.ac.uk, and jan.stuhler@uc3m.es.

[†] For supplementary materials such as appendices, datasets, and author disclosure statements, see the article page at

approach is to acknowledge the multiple output nature of an economy, thus adding possibilities of adjustment to immigration along the product mix and technology margins (for example, Card and Lewis 2007; Lewis 2011; Dustmann and Glitz 2015). Another theoretical alternative is to allow the price of the output good to vary, rather than being fixed (for example, Özden and Wagner 2015).

Such alternative theories are worth exploring for their own sake, but we do not believe that they are necessary for explaining the differing findings from empirical studies of how immigration affects wages. We argue here that the often contradictory results in the empirical literature have two important sources. First, despite being derived from the same canonical model, different empirical specifications measure different parameters. Second, two assumptions that are commonly and tacitly made when bringing this framework to the data may be invalid: 1) that the labor supply elasticity is homogenous across different groups of natives; and 2) that we can place immigrants and natives into education-experience cells within which they compete in the labor market, based on their reported education and age.

In the next section, we classify existing empirical specifications into three groups. One specification, as for example in Borjas (2003), exploits variation in immigrant inflows across education-experience cells on a national level (or a "national skillcell approach"). Another specification, as for example in Altonji and Card (1991), uses variation in the total immigrant flow across regions (a "pure spatial approach"). A third specification, as for example in Card (2001), uses variation in immigrant inflows both across education groups and across regions (a "mixture approach"). As we illustrate in Table 1, the national skill-cell approach tends to produce more negative wage effects for natives in response to immigration than the mixture approach, while estimates obtained from the pure spatial approach vary widely depending on which skill group is studied. However, as we argue below, estimates obtained from the different models are not comparable, answer different questions, and have different interpretations. While the national skill-cell and the mixture approach identify a relative wage effect of immigration—of one experience group versus another within education groups and of one education group versus another—the pure spatial approach recovers the total wage effect of immigration on a particular native skill group that takes into account complementarities across skill cells and across labor and capital. We illustrate that the different specifications are motivated by variants of the same canonical model but estimate different structural parameters.

We then turn to two extensions. First, research in this area typically assumes that the elasticity of labor supply is homogenous across different groups of natives (with many papers implicitly postulating a vertical labor supply curve). This assumption allows focusing the analysis on wages and ignoring employment responses. However, if the employment of natives responds to immigration, part of its overall impact on the labor market will be absorbed by employment as opposed to wage responses. Moreover, not only is labor supply likely to be elastic, but it is also likely to differ across groups of native workers (such as skilled and unskilled, or younger and older workers). We illustrate that with group-specific labor supply elasticities, the national skill-cell approach may produce estimates that are hard to interpret, while

approaches that estimate *total* effects still produce estimates that have a clear interpretation. Furthermore, the degree to which the labor supply response of natives differs across groups, as well as its overall level, depend on the variation the chosen approach uses for identification. When using variation across skill-experience cells on the national level, employment adjusts only at the un- and non-employment margin. In contrast, when using variation across local labor markets, as in the pure spatial or mixture approach, the labor supply of natives may respond more elastically, due to the regional migration of workers.

Second, the national skill-cell and the mixture approach rely on the assumption that an immigrant and a native with the same *measured* education and experience compete against each other. However, there is strong empirical evidence that immigrants "downgrade" upon arrival, and we demonstrate the downgrading of immigrants for three countries: the United States, United Kingdom, and Germany. Consequently, assigning immigrants to skill groups according to their measured skills may lead to misclassification, and seriously impair the estimates of wage responses of natives to immigration. Although the bias cannot be unambiguously signed, we provide evidence suggesting that in the US context, downgrading may overstate the negative impact of immigration in both the national skill-cell and the mixture approach, but particularly so in the national skill-cell approach. Downgrading may therefore be one reason why the national skill-cell approach tends to produce more negative native wage effects than the mixture approach. In contrast, approaches that estimate *total* effects of immigrants into skill groups.

In a final step, we turn to approaches that explicitly estimate the underlying parameters of the canonical model above and then use that model to predict the wage effects of immigration, as in for example Ottaviano and Peri (2012) and Manacorda, Manning, and Wadsworth (2012). We contend that downgrading may seriously impair the estimation of a key parameter in this approach, the elasticity of substitution between immigrants and natives, which may help to explain why studies using this approach find often positive wage effects of immigration for natives.

In summary, we argue that differences in coefficients estimated by the different specifications, and the assumptions being made about native labor supply responses and downgrading may explain many of the apparent contradictions among the empirical findings reported in the literature. We advocate investigating the effects of the *overall* (as opposed to the group-specific) immigration shock on wages and employment of various native groups. This procedure avoids the pre-classification of workers into groups and is therefore immune to the misclassification of immigrants that arises due to the "downgrading" phenomenon. Further, it estimates a parameter that is of direct policy relevance and easily interpretable, even if labor supply elasticities differ across groups of native workers.

We should emphasize that this paper is about the correct *specification* of empirical models and the interpretation of the estimated parameters, not about empirical *identification*. Any of the approaches we discuss slices the labor market into different sub-labor-markets and uses variation in the inflow of immigrants into

 ${\it Table~I} \\ {\it Selected~Studies~on~the~Wage~Impact~of~Immigration}$

Skill-Cell Approach	Country	Sample	Specification	Group	Coefficient	S.E.
Borjas (2003)	United States	Census and CPS, 1960–2001	OLS, weighted, decadal	natives, men	-0.57	(0.16)
Aydemir and Borjas (2007)	Canada	Census 1971–2001	OLS, weighted, decadal	natives, men	-0.51	(0.20)
	United States	Census 1900–2000	OLS, weignieu, uecauai	nauves, men	10.43	(0.44)
Llull (2014)	Canada, United States	Census 1960–2000	IV, weighted, decadal	natives, men	-1.66	(0.66)
Borjas (2014)	United States	Census and ACS 1960–2011	OLS, weighted, decadal	natives, men	-0.53	(0.10)
Card and Peri (2016)	United States	Census and ACS 1960–2011	OLS, weighted, decadal	natives, men	-0.12	(0.13)
Spatial Approach	Country	Sample	Specification	Group	Coefficient	S.E.
Card (1990)	United States	Census and CPS, 1979–1985, 4 MSAs	OLS, 3-year difference	natives, white ^a	-0.14	ı
Altonji and Card (1991)	United States	Census, 1970–1980, 120 MSAs	IV, weighted decadal	natives, low education natives, white dropouts	-1.21 -1.10	(0.34)
Dustmann, Fabbri, and Preston (2005)	United Kingdom	Kingdom LFS, 1992–2000, 17 regions	IV, weighted, yearly	natives	0.91	(0.58)
Card (2007)	United States	Census, 1980–2000, 100 MSAs	IV, weighted, cross-section	natives	90.0	(0.01)
Boustan, Fishback, and Kantor (2010)	United States	Census, 1940, 69 MSAs	IV, weighted, cross-section	men	0.01	(0.54)
Dustmann, Frattini, and Preston (2013)	United Kingdom	Census and LFS, 1997–2005, 17 regions	IV, yearly	natives, 10th pct. ^b natives, 90th pct. ^b	0.40 -0.52 0.41	(0.11) (0.18) (0.19)
Borjas (2015)	United States	Census and CPS, 1977–1992, 44 MSAs	OLS, weighted, 3-year difference	natives, dropouts ^c	-2.63	(1.08)
Dustmann, Schönberg and Stuhler (2016)	Germany	IAB, 1986–1996, 1,550 municipalities	IV, weighted, 3-year difference	natives natives, young, low education	-0.13 -0.56	(0.05)
Peri and Yasenov (2016)	United States	Census and CPS, 1977–1992, 44 MSAs	OLS, weighted, 3-year difference	natives, dropouts ^d	0.56	(0.73)
Foged and Peri (2016)	Denmark	IDA, 1995–2008, 97 municipalities	IV, weighted, yearly	natives, low education	1.80	(0.64)

(Continued on next page)

Table ISelected Studies on the Wage Impact of Immigration (Continued)

Topel (1991) United United				3	
United	ss Census, 1970 and 1980, MSA × arrival cohort OLS, weighted, decadal	OLS, weighted, decadal	immigrants, recent (≤5 yrs.) arrivals	-0.09	(0.03)
	ss Census, 1990, MSA × occupation	IV, weighted, cross-section	natives, men	-0.10	(0.03)
Borjas (2000) United States	ss Census, 1960–2000, MSA× education× experience	OLS, weighted, decadal	natives	-0.06	(0.02)
Card and Lewis (2007) United States	Secondary Census, $1980-2000$, $MSA \times education$	IV, weighted, decadal	natives, men	-0.04	(90.00)
Card (2009) United States	ss Census and ACS, 1980–2006, MSA×education IV, weighted, decadal	IV, weighted, decadal	natives, men	-0.42	(0.28)
Lewis (2011) United States	ss Census, 1980–2000, MSA × education	IV, weighted, decadal	natives, manufacturing	-0.14	(0.04)
Glitz (2012) Germany	IAB Subsample, 1996–2001, region \times education	IV, weighted, yearly	natives	-0.26	(0.19)
Dustmann and Glitz (2015) Germany	IAB Subsample, 1985–1995, region \times education	IV, weighted, decadal	natives, manufacturing	-0.10	(0.06)
Özden and Wagner (2015) Malaysia	LFS, $2000-2010$, region × industry	IV, weighted, yearly	natives	0.02	(0.01)
Structural Approach Country	Sample	Group and Specification ^e	Elasticities of Substitution	Simulated Impact ^g	$mpact^g$
Ottaviano and Peri (2012) United States	ss Census and ACS, 1960–2006	natives, long run immigrants, long run	$\sigma(X)=6.25, \sigma(E)=3.3, \sigma(MN)=20$	0.05	
Manacorda, Manning, and Wadsworth (2012)	Kingdom UK LFS and GHS, 1975–2005	natives, low education, long run natives, high education, long run	$\sigma(X)=5.2, \sigma(E)=4.9, \sigma(MN)=6.9$	0.08	

Note: The table reports coefficient estimates from a regression of (changes in) log wages or earnings for the indicated group on a measure of the immigrant supply shock for example, change in immigrant share or inflow rate). Standard errors are in parentheses. Estimates are not directly comparable as sample, specification, conditioning variables and definitions of the supply shock differ across studies. Only main data sources are listed (ACS = American Community Survey, CPS = Current Population Areas. OLS = Ordinary Least Squares. IV = Instrumental Variable. a1979 versus 1982 difference-in-differences estimate, scaled by the immigration-induced 7 percent increase in labor force. ^bNatives at the indicated percentile of the native wage distribution. ^c1977–1979 versus 1981–1983 synthetic control estimate, scaled by immigrationinduced 8 percent increase in labor force. d1979 vs. 1980–1982 synthetic control estimate, scaled by the immigration-induced 8 percent increase in labor force. Capital is A specification is classified as weighted if estimation is on the individual level or if regression weights are used on aggregate statistics. MSAs = Metropolitan Statistical assumed inelastic in short run and perfectly elastic in long run. ^fEstimated elasticities of substitution across education group $(\sigma(X))$, experience groups $(\sigma(E))$, or between Survey, GHS = General Household Survey, IAB = IAB Employment Subsample, IDA = Danish Integrated Database for Labor Market Research, LFS = Labor Force Survey). immigrants and natives $(\sigma(MN))$. Simulated wage impact normalized by overall migration shock over period.

Source: Authors.

these sub-labor-markets as an identification device. We assume here that the allocation of immigrants to these sub-labor-markets is (conditionally) independent of shocks to wages or employment of native workers (which could be achieved either through random allocation of immigrants, or by use of an appropriate instrument), and that some, but not other sub-labor-markets are exposed to an inflow of immigrants. Throughout the paper, we explain our arguments informally and verbally. We have prepared a self-contained companion appendix to this paper, available online with this paper at http://e-jep.org, which provides formal derivations and technical discussion.

Estimation Approaches Used in the Literature

The existing empirical literature has derived three conceptually different effects of immigration on wages, estimated using different types of variation for identification: 1) estimation at the national level exploiting variation in the skill-cell-specific inflow of immigrants, as pioneered by Borjas (2003); 2) estimation at the regional level exploiting variation in the total inflow of immigrants, as pioneered by Altonji and Card (1991); and 3) estimation at the regional level exploiting variation in the inflow of immigrants both across areas and skill cells, as for instance in Card (2001). These different empirical approaches identify conceptually different parameters that are not directly comparable—even if the estimation regressions are motivated by the same canonical model (or versions of that model).

The National Skill-Cell Approach: Variation in the Immigration Shock across Skill **Cells**

Borjas (2003) estimates the wage effects of immigration at the national level by categorizing immigrants and natives into education-experience cells using data from various census waves. This method identifies the relative wage effect of immigration by experience. To see this, we rewrite his baseline estimation equation (see equation 3 in his paper) as a first difference equation to obtain:²

$$\Delta \log w_{gat} = \theta^{skill} \Delta p_{gat} + \Delta \pi_t + (s_g \times \Delta \pi_t) + (x_a \times \Delta \pi_t) + \Delta \varphi_{gat}$$

¹The identification of empirical models is a key problem in the literature. Studies that slice the labor market into spatial units typically rely on using past settlement of immigrants as an instrumental variable, as used in Altonji and Card (1991) and further developed in Card (2001). Studies that slice the labor market into skill groups instead typically assume that immigrant inflows are exogenous, an assumption that may be violated (Llull 2014). A number of studies exploit natural quasi-experiments that lead to a sharp rise or fall in immigration for identification purposes, such as Card (1990), Hunt (1992), Carrington and De Lima (1996), Friedberg (2001), Glitz (2012), Dustmann, Schönberg, and Stuhler (2016), and Foged and Peri (2016). Moreover, "push factors" that generate out-migration can be combined with the past settlement instrument (for example, Boustan, Fishback, and Kantor 2010; Ganguli 2015; Aydemir and Kirdar 2013; Monras 2015a).

 2 We have swapped the sub-indices i and j used by Borjas to denote education and experience cells with the sub-indices g and a used by us in the next section.

where $\Delta \log w_{vat}$ denotes the change in native wage (in logs) in education group g, experience group a at time t, and Δp_{oat} denotes the education-experience specific immigration shock, defined as the difference in the ratio of immigrants to all labor in each education-experience group ga between two time periods. The variables s_g , x_a , and π_t are vectors of education, experience, and time fixed effects. In the case of two education and experience groups, the parameter θ^{skill} may be thought of as a triple difference estimator where differences are taken over time, experience groups, and education groups. The inclusion of time fixed effects in first differences absorbs the overall immigration shock—any effects of immigration common to all education and experience groups are therefore differenced out. The education-time fixed effects capture, in addition to differential time trends by education unrelated to immigration, differences in immigration shocks across education groups. Any effects of immigration common to all experience groups within education groups are therefore likewise differenced out. The inclusion of experience-time fixed effects, in turn, soaks up the experience-specific immigration shock, in addition to allowing for differential time trends by experience unrelated to immigration. The parameter θ^{skill} therefore identifies the relative effect of immigration by experience and answers the question: "How does immigration affect native wages of experienced relative to inexperienced workers in the same education group?" Since the effects of immigration that are common to the education group are differenced out, this parameter is not informative about the distributional effects between education groups, nor about its absolute effects. The upper panel of Table 1 provides an overview of some of the papers adopting the national skill-cell approach. Typical wage estimates for native men are around -0.5 (for example, Borjas 2003; Aydemir and Borjas 2007; Borjas 2014). Estimates turn substantially more negative when using instrumental variables to adjust for the potential endogeneity of the immigration shock across education-experience cells (Llull 2014). In contrast, using an alternative measure for the education-experience specific immigration shock, Card and Peri (2016) report a smaller estimate of -0.1.

The Pure Spatial Approach: Variation in the Total Immigration Shock across Regions

In many studies that exploit spatial variation in immigrant inflows, the log wage changes of natives in education group g and experience group a in region r are related to the total region-specific immigration shock (defined as the ratio of all immigrants entering the region and all natives in that region), controlling for nation-wide education-experience specific time trends ($s_{ga} \times \Delta \pi_t$):

$$\Delta {\log w_{gart}} = \, \theta_{ga}^{\, spatial} \Delta \, p_{rt} + s_{ga} \times \Delta \, \pi_t + \Delta \, \varphi_{\, gart} \, . \label{eq:delta_gart}$$

In the case of two time periods and two regions A and B, the parameter $\theta_{ga}^{spatial}$ equals a difference-in-difference estimator where differences are taken over time and across regions. Provided that region B, otherwise identical to region A, did not experience an inflow of immigrants and is not indirectly affected by the immigration shock in region A (for example, through outmigration of natives), this parameter identifies the

total effect of immigration on wages of a particular skill group. It answers the question "What is the overall effect of immigration on native wages of a particular education-experience group?" It is informative about the distributional effects of immigration both between education and experience groups, as well as about its absolute effects. The second panel of Table 1 provides an overview of some papers that adopt the pure spatial approach. For example, Altonji and Card (1991) report total wage estimates for white male high school dropouts of about –1.1, while Dustmann, Frattini, and Preston (2013) find negative total wage effects of about –0.5 at the 10th percentile, and positive wage effects of 0.4 at the 90th of the earnings distribution. Card (2007) finds small positive total wage effects (0.06) for natives on average.

The Mixture Approach: Variation in the Immigration Shock across Both Skill-Cells and Regions

A third set of papers exploits variation in the immigration shock across both skill-cells and regions, and are therefore a mixture of the pure skill-cell approach and the pure spatial approach. Most papers that fall into this category distinguish only between education (or occupation) cells. These papers then relate the wage change of natives in education group g and region r to the education-specific immigration shock in that region (Δp_{grt}), controlling for education- and region-specific time trends ($s_g \times \Delta \pi_t$ and $s_r \times \Delta \pi_t$):

$$\Delta \log w_{grt} = \theta^{spatial,skill} \Delta p_{grt} + (s_r \times \Delta \pi_t) + (s_g \times \Delta \pi_t) + \Delta \varphi_{grt}.$$

In the simple case of two regions A and B, two time periods, and two education groups, the parameter $\theta^{spatial,skill}$ can be expressed as a triple difference estimator where differences are taken over time, across regions, and across education groups. By conditioning on region-specific time effects and thus absorbing the total regionspecific immigration shock, $\theta^{spatial,skill}$ identifies the relative effect of immigration by education and answers the question: "How does immigration affect native wages of low-skilled relative to high-skilled workers?" Since the effects of immigration common to all education-experience groups are differenced out, the mixture approach is informative about the distributional effects of immigration between education groups, but not about its absolute effects. The third panel of Table 1 provides an overview of some of the papers that adopt the mixture approach. Estimates are generally less negative than those obtained from the national skill-cell approach. For example, Card (2001), who uses just one cross-section and distinguishes between occupations rather than education groups, reports a wage estimate of -0.1 for native men. Dustmann and Glitz (2015) find a more negative response in nontradable industries (not shown), but little response in tradable or manufacturing industries.

In sum, depending on the definition of the immigration-induced labor supply shock (skill group specific or overall) and the variation in immigration shocks used (across skill cells, across regions, or both), the level of the analysis (for example, education groups versus education-experience groups), and the control variables used

in the estimation regressions, different approaches identify conceptually different parameters. Although these parameters are not directly comparable, it is possible to transform total effects into relative effects of immigration by experience and education. In contrast, since total effects of immigration contain additional information in comparison to relative effects, the latter cannot be transformed into the former.

Interpretation of Relative and Total Effects of Immigration through the Lens of the Canonical Model

To aid the interpretation of the parameters estimated by the three main empirical approaches, we now present a simple version of the canonical model that motivates the empirical specifications outlined above.

Set-Up

Production Function. We assume a simple Cobb–Douglas production function that combines capital K and labor L into a single output good Y, where $Y = AL^{1-\alpha}K^{\alpha}$. Labor is assumed to be a constant-elasticity-of-substitution aggregate of different education types, and we distinguish here between low- (L_L) and high-skilled (L_H) labor only, so that $L = \left[\theta_L L_L^{\beta} + \theta_H L_H^{\beta}\right]^{1/\beta}$. The elasticity of substitution between low- and high-skilled workers is given by $1/(1-\beta)$, and measures the percentage change in the ratio of low-skilled workers to high-skilled workers in response to a given percentage change in the wages of low-skilled to high-skilled workers. The higher this elasticity, the more substitutable the two groups are. The two skill types are perfect substitutes (implying an infinite substitution elasticity) if $\beta = 1$.

Within each education group, we allow, similar to Card and Lemieux (2001), inexperienced (L_I) and experienced (L_E) workers to be imperfect substitutes, so that $L_g = \left[\theta_{gI}L_{gI}^{\gamma} + \theta_{gE}L_{gE}^{\gamma}\right]^{1/\gamma}$, and where $1/(1-\gamma)$ is the elasticity of substitution between inexperienced and experienced workers within an education group. If $\gamma=1$, the two groups are perfect substitutes. We assume here that immigrants can be correctly classified to education and experience groups and that within an education-experience group, immigrants and natives are perfect substitutes. We turn to the possibility of misclassification and imperfect substitutability between immigrants and natives below.

Firms choose capital and labor by maximizing profits, taking wage rates and the price of capital as given. Output prices are assumed to be determined in the world market and are normalized to 1.

Capital and Labor Supply. Capital is supplied to the labor market according to $r=K^\lambda$, where r denotes the price of capital and $1/\lambda$ is the elasticity of capital supply. We assume that the labor supply of immigrants who enter the country is inelastic. In contrast, native employment in an education-experience group depends on the wage in that education-experience group. Let η_{ga} denote the labor supply elasticity for a particular education-experience group. It measures the percentage change in

the supply of native labor in the education-experience group in response to a given percentage change in the wage of that group. The degree to which native labor supply responds to an immigration-induced labor supply shock (and the heterogeneity across groups) depends on the alternatives an individual has when wages in the current (or desired) job decline. If wages decline in the local economy, workers may respond by moving away (or no longer moving into the area). However, if wages decrease in all firms in the national economy, workers can respond only by moving from and into unemployment or by entering or exiting the labor force. Thus, when using spatial variation in immigrant inflows (as in the pure spatial and the mixture approach), estimated labor supply elasticities of natives are likely larger than when using variation across skill cells in the national labor market (as in the national skill-cell approach).

Labor supply elasticities on the national level may differ between different groups of workers. For instance, Altonji and Blank (1999) find that married women have the largest labor supply elasticities on the national level, while Ljungqvist and Sargent (2007) and Rogerson and Wallenius (2009) emphasize that individuals near retirement or those with low wage rates exhibit particularly large extensive margin responses. Groups that have the weakest attachment to the labor force, such as single mothers, appear more elastic on the extensive margin (for example, Meyer and Rosenbaum 2001, Gruber and Wise 1999, Heckman 1993, Keane and Rogerson 2015, and Chetty, Guren, Manoli, and Weber 2012 for a summary).

The labor supply elasticity at the local level captures in addition the internal migration of workers between areas and may thus depend on additional factors such as the supply of housing (Moretti 2011) and the size of the labor market that is considered (for example, Borjas 2006). This adjustment margin may have different importance for different types of workers. For example, geographic mobility may be a more important adjustment margin for skilled workers, as migration rates rise with education (Greenwood 1975; Molloy, Smith, and Wozniak 2011). Indeed, Bound and Holzer (2000) find that skilled workers are more likely to move in response to a local shock, as do Wozniak (2010), Notowidigdo (2011), Amior and Manning (2015), and ourselves in Dustmann, Schönberg, and Stuhler (2016). Similarly, Cadena and Kovak (2016) note that location choices respond more strongly to demand shocks for Mexican-born immigrants than for natives. Such patterns affect the incidence of local shocks. For example, Hornbeck and Moretti (2015) find that because college graduates move in greater numbers in response to a local productivity shock, its incidence is reduced for skilled workers. Both the overall size of the elasticity and the relative importance of the underlying adjustment margins may vary across groups. For example, in Dustmann, Schönberg, and Stuhler (2016), we find that young workers respond more strongly at the geographic margin than older workers.

Interpretation of Relative and Total Wage Effects of Immigration if Labor Supply is Inelastic

A common assumption in the literature is that native employment does not respond to wage changes (for example, Borjas 2003; Ottaviano and Peri 2012). With

inelastic native labor supply, the only reason that total education- and educationexperience-specific employment change is because of immigration. In this case, the equilibrium native wage response due to immigration equals:

$$\Delta \log w_{ga} = -\frac{\alpha \lambda}{1 - \alpha + \lambda} \Delta \tilde{I} + (\beta - 1) (\Delta \tilde{I}_g - \Delta \tilde{I}) + (\gamma - 1) (\Delta I_{ga} - \Delta \tilde{I}_g),$$

where $\Delta \tilde{I}$ and $\Delta \tilde{I}_g$ are the overall and education-specific immigration shocks, measured as percentage change in efficiency units, and ΔI_{ga} is the education-experience specific immigration shock. Consider first the third term on the right side of the equation, and suppose that, within each education group, immigration is relatively inexperienced. This term is then negative for inexperienced natives, and positive for experienced natives. Thus, ceteris paribus, immigration will lower wages of inexperienced natives and raise wages of experienced natives within each education group.

The second term on the right side of the equation looks at how changes in immigration disproportionately affect education levels. The second term will be negative for the education group that is exposed to the larger inflow of immigrants and positive for the other education group, implying wage declines for the former and wage increases for the latter group (holding the other terms constant). Thus, the second and third terms summarize the key insight of the simple competitive model: Immigration will decrease the marginal product and hence wages of native workers most similar to immigrant workers, and may increase the marginal product and wages of native workers most dissimilar to immigrant workers.

Finally, the first term on the right captures the wage effects of immigration common to all education and experience groups and can, at an intuitive level, be understood as the slope of the aggregate demand curve. If capital supply is fully elastic ($\lambda=0$), this term disappears and on *average*, wages do not change in response to immigration. If, in contrast, capital supply is not fully elastic, the direct overall immigration shock pulls down wages of all skill groups in the same way, and an immigration-induced labor supply shock has a negative effect on average wages—as immigration will lead to increases in the rent of capital and redistribute a share of output from labor to capital. The literature often denotes the case of inelastic capital supply as the *short-run* effect of immigration, and the case of perfectly elastic labor supply as the *long-run* effect.

Based on this equation, it is now straightforward to provide a structural interpretation of the relative and total effects of immigration identified by the three empirical approaches described in the previous section.

National Skill-Cell Approach. As explained above, the national skill-cell approach pioneered by Borjas (2003) identifies the relative wage effect of immigration by experience, while any effects of immigration common to all education and experience groups as well as any effects of immigration common to all experience groups within education groups are differenced out. Put differently, in the empirical specification underlying the national skill-cell approach, the total and the education-specific immigration shocks are held constant through the inclusion of general and

education-specific time fixed effects. The parameter θ^{skill} estimated by the spatial skill-cell approach may therefore be thought of as the direct partial effect of immigration, holding the total and the education-specific immigration shock constant. From the previous equation, θ^{skill} identifies $(\gamma-1)$, the inverse of the elasticity of substitution between experienced and inexperienced workers within education groups. It is unambiguously negative (as $\gamma < 1$), the more so the less substitutable experienced and inexperienced workers are within education groups.

Mixture Approach. Studies that exploit variation in the immigration shock across both skill-cells and regions (for example, LaLonde and Topel 1991; Card 2009) identify the relative wage effect of immigration by education, as any effects of immigration common to all education groups are differenced out. The parameter $\theta^{spatial,skill}$ estimated by the mixture approach may thus be thought of as the direct partial effect of immigration holding the total immigration shock constant. From an earlier equation, $\theta^{spatial,skill}$ identifies (β – 1), the inverse of the elasticity of substitution between unskilled and skilled workers. This parameter is unambiguously negative, the more so the less substitutable low- and high-skilled workers are.

Pure Spatial Approach. The pure spatial approach adopted by, for example, Altonji and Card (1991) identifies the total wage effect of immigration for workers in education and experience group ga. The parameter $\theta_{ga}^{spatial}$ in the empirical equation for this approach given in the previous section corresponds to the change in log wages of skill group ga as response to the total immigration shock in head counts.

In addition to the elasticities of substitution between inexperienced and experienced workers and low- and high-skilled workers, the parameter depends on the elasticity of capital supply and the share of capital in production. This total effect measures not only the direct partial effects of an immigration-induced labor supply shock on native workers in a particular education-experience or education group, but also the indirect effects through complementarities across skill cells and across capital and labor and is, for this reason, in our view the most policy-relevant parameter. If capital supply is fully elastic, the total wage effect of immigration will be zero on average, while negative for some skill groups—those experiencing the stronger inflow of immigrants—and positive for other skill groups. If capital supply is fully inelastic, the total wage effect may be negative for all skill groups.

Interpretation if Labor Supply is Elastic but Constant across Skill Groups

So far, we have discussed the interpretation of the relative and total wage effects of immigration under the assumption that native labor does not respond to wage changes. Next, we turn to the case in which native labor supply does adjust to wage changes, but the labor supply elasticity is constant across skill groups. In this case, the labor market effects of immigration are not only absorbed through wage changes, but also through employment changes. Therefore, to obtain a complete picture of both the relative and total effects of immigration, wage and employment responses need to be studied jointly. As the labor supply elasticity increases, both

the relative and the total wage effects become more muted, whereas the respective employment effects increase. If labor supply is infinitely elastic, the relative and total wage effects of immigration approach zero, whereas the respective employment effects approach –1, implying that each immigrant displaces one native worker. As discussed, the labor supply elasticity is likely to be smaller at the national level than at the local level—which, as emphasized by Borjas (2003), may help to explain why the national skill-cell approach tends to produce more negative wage effects than the mixture approach.

Our discussion so far has assumed that wages are fully downward flexible. However, in practice, wages may be partially downward rigid at least in the short-run, for example because of institutional constraints or contractual agreements. The degree of downward wage rigidity plays a similar role in determining the wage and employment impacts of immigration as the labor supply elasticity; the higher the degree of rigidity, the smaller the wage and the larger the employment response to immigration. Wage rigidity therefore provides an additional reason why native wage and employment responses need to be studied jointly to obtain an accurate picture of the labor market impacts of immigration.

Under the assumption that wages are fully downward flexible, estimates of the labor supply elasticities can be obtained by dividing the total or relative employment response by the respective native wage response. It is important to emphasize that the ratio of wage and employment effects obtained from the pure spatial or the mixture approach identifies the local labor supply elasticity, while estimates obtained from the skill-cell approach identify a *national* supply elasticity. Ebert and Stone (1992) estimates the local labor supply elasticity to be about 5 on the US metropolitan statistical area level, while Bartik (1991), Lettau (1994), Smith (2012), and Notowidigdo (2011) provide somewhat smaller estimates in the range of 1.5 to 4. Because of differences in specifications, such as the time frame and size of the local area considered, these estimates are not fully comparable. Estimates for the national labor supply elasticity at the extensive margin, typically estimated using tax changes, tend to be smaller: the meta-analysis in Chetty et al. (2012) points to an extensive margin elasticity of around 0.25. Longitudinal data, which trace workers over time across regions, make it possible to decompose the local employment response into inflows from and outflows to nonemployment, and inflows from and outflows to employment in other regions. For instance, in Dustmann, Schönberg, and Stuhler (2016), we show that in the particular context, movements across regions account for roughly one-third of the overall local native employment response, which adjusts predominantly because inflows into employment in the affected region decline (for similar evidence, see also Filer 1992; Monras 2015b).

Interpretation if Labor Supply Elasticities Vary across Skill Groups

So far, we have assumed that the elasticity of labor supply is constant across education-experience groups. It is likely, however, that labor supply elasticities differ between different groups of workers, both on national and local levels (see our discussion above). Alternatively, the degree of wage rigidity may differ across groups

of workers. For example, in Dustmann, Schönberg, and Stuhler (2016), we argue that older workers' wages may be more "protected" than those of younger workers and, unlike wages of younger workers, less likely to adjust downward. Next, we highlight the implications of heterogeneity in labor supply elasticities or in the degree of wage rigidities across groups of workers for the interpretation of the relative and total effects of immigration.

Mixture Approach. Consider first the relative effect of immigration by education identified by the mixture approach. A key implication of the canonical model is that natives who suffer the largest inflow of immigrations (for example, low-skilled workers if immigration is relatively low-skilled) suffer the largest decline in wages as well as employment. With heterogeneous labor supply elasticities, however, this may no longer hold—a phenomenon we refer to as "perverse" effects (see also Dustmann, Schönberg, and Stuhler 2016). To grasp the intuition for the possibility of perverse effects, suppose that immigration is relatively low skilled and that, in line with the empirical evidence that low-skilled workers respond more elastically to wage changes along the un- or nonemployment margin, low-skilled natives have a higher labor supply elasticity than high-skilled natives. In equilibrium, low-skilled natives' employment will then have responded strongly relative to high-skilled natives' employment, while their wages adjust less, and may even increase relative to those of high-skilled natives. In the presence of heterogeneous labor supply elasticities, the relative wage and employment effect of immigration may therefore be of opposite sign. While the mixture approach continues to be informative about how immigration affects wages and employment of one education group relative to the other, focusing solely on native wage responses may yield a misleading picture of the overall relative effects of immigration. The possibility of perverse effects therefore reinforces our conclusion that wage and employment responses need to be studied jointly to obtain an accurate picture of the labor market impacts of immigration.

National Skill-Cell Approach. Consider next the wage and employment effects estimated by the national skill-cell approach (θ^{skill}), which compares wage changes between inexperienced and experienced low-skilled workers with those of inexperienced and experienced high-skilled workers. When labor supply elasticities (or the degrees of wage rigidity) vary across groups, estimates obtained from this approach are difficult to interpret and may no longer be informative about the effects of immigration on experienced natives relative to inexperienced natives within education groups. This is because the relative wage effect of one experience group versus the other among low-skilled workers is likely to differ from that among high-skilled workers. It can be shown that the triple difference estimator of θ^{skill} implied by the first equation in the paper describing this approach aggregates the two relative wage effects by experience in a nonmeaningful way, as it assigns a negative weight to the relative effect in one education group and a weight greater than 1 to the relative effect in the other education group.

Pure Spatial Approach. In contrast, the total effect of immigration estimated by the pure spatial approach remains a meaningful and policy-relevant parameter even in the presence of heterogeneous labor supply elasticities, addressing the same

question as in the case of homogenous (or inelastic) labor supply responses: "How does the overall immigration shock affect wages and employment of a particular native education-experience group?" Estimates for the education-experience-specific labor supply elasticities can then be obtained by dividing the estimates for the total native employment effect in a particular education-experience group by the respective estimate of the total wage effect.

Downgrading and Misclassification

Empirical Evidence of Downgrading

"Downgrading" occurs when the position of immigrants in the labor market, which is typically measured by wage or occupation, is systematically lower than the position of natives with the same observed education and experience levels. Downgrading means that immigrants receive lower returns to the same measured skills than natives when these skills are acquired in their country of origin.

The research literature provides ample evidence on the initial downgrading of immigrant arrivals and their subsequent economic assimilation. As one example, for the case of immigration from Russia to Israel in the 1990s, the returns immigrants receive for their schooling and experience are initially zero or even negative, but rise with time spent in the host country, while immigrants with high education climb up the occupational ladder to move into high-skill occupations (Eckstein and Weiss 2004). Estimates of earnings equations such as those by Chiswick (1978), Borjas (1985), or Dustmann (1993), among others, have long shown that immigrants' earnings profiles are comparatively flat with respect to labor market experience or schooling acquired at home. Dustmann, Frattini, and Preston (2013) present evidence on immigrant downgrading for the United Kingdom, and Dustmann and Preston (2012) for the UK and the US economies.³

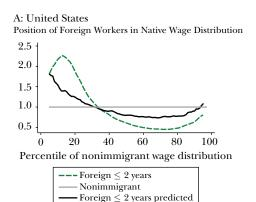
In the presence of downgrading, placement of immigrants into education or education-experience cells within which they compete with natives—a prerequisite of the skill-cell approach and the mixture approach—becomes difficult. For instance, a Polish surgeon who arrives in the United Kingdom may lack formal requirements or complementary skills such as the English language and might end up working as a nurse, at least initially. However, based on observed education, the researcher would allocate this surgeon to a skill cell further up the skill distribution.

To illustrate the degree of downgrading of immigrants, we offer some evidence from the United States, the United Kingdom, and Germany. We use data from the 2000 US Census and the German IAB Employment subsample, and from the UK

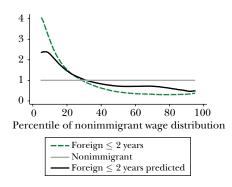
³Indirect evidence on initial downgrading follows also from the occupational upgrading of immigrants upon legalization (Kossoudji and Cobb-Clark 2000) and the relation between changes in immigration status and native wages (Orrenius and Zavodny 2007). The issue of downgrading has also been acknowledged in various papers that use the skill-cell approach, such as Borjas, Freeman, and Katz (1997, p. 42) and Borjas (2003).

Figure 1

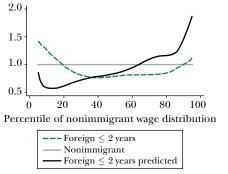
Downgrading of Immigrants



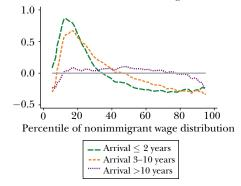
C: Germany Position of Foreign Workers in Native Wage Distribution



B: United Kingdom Position of Foreign Workers in Native Wage Distribution



D: Upgrading of Immigrants over Time (United States) Actual versus Predicted Position of Foreign Workers



Source: Panel A: US Census 2000; panel B: UK Labor Force Survey 1995–2005; and panel C: IAB Employment Subsample 2000, year 2000.

Note: Panels A–C show where recent immigrants (whom we define as immigrants who arrived over the past two years) are actually situated in the native wage distribution (the dashed lines in panels A–C), and where we would assign them if they received the same return to their experience and education as natives (the solid lines in panels A–C). These panels show kernel estimates of the actual (dashed lines) and predicted (solid lines) density of immigrants in the native wage distribution. Panel D shows the difference between the actual and predicted density of immigrants. The horizontal line shows as a reference the native wage distribution. The kernel estimates are above the horizontal line at wages where immigrants are more concentrated than natives, and below the horizontal line at wages where immigrants are less concentrated than natives.

labor force survey for the period between 1995 and 2005. In Figure 1, we show where recent immigrants (whom we define as immigrants who arrived over the past two years) are actually situated in the native wage distribution (the dashed lines in panels A–C), and where we would assign them if they received the same return to their experience and education as natives (the solid lines in panels A–C). The x-axis measures the percentiles of the wage distribution. The y-axis is the density

of a particular group relative to natives (horizontal line at 1). For instance, a point (2, 20) means that members of the group are twice as likely as natives to be located at the 20th percentile of the native wage distribution. The figures first illustrate that in all three countries, immigrants are, relative to natives with the same formal measurements of experience and education, overrepresented at the bottom of the wage distribution, and underrepresented in the middle or upper ends of the wage distribution. For all three countries, the dashed line (showing where immigrants are actually located) lies above the solid line (showing where immigrants should be located based on their education and experience) at low percentiles of the wage distribution, but it tends to be underneath the solid line further up the wage distribution.⁴ Overall, for the three countries of Germany, the United States, and the United Kingdom, recent immigrants have wages that are on average 17.9 percent, 15.5 percent, and 12.9 percent below those native workers would receive after controlling for sex, age, education groups, and age-by-education interactions. The degree of downgrading may change over time and differ across groups. In the United Kingdom, our own calculations (not shown here) show that cohorts that arrived in the mid or late 1990s downgrade less strongly than those that entered in the mid 2000s. In Germany, immigrants arriving in 2000 from other EU countries do not downgrade on average, while the degree of downgrading is substantial for arrivals from other source countries.

Downgrading is most severe in the years after immigrants arrive, as immigrants then proceed to upgrade their skills and acquire complementary skills in the host county. But the first years after arrival are exactly the years that matter when estimating the labor market impacts of immigration. For instance, when annual data is used, the change in the share of immigrants is driven by those who arrived over the past year. We illustrate "upgrading" in Figure 1D, where we plot the difference between the actual position of immigrants in the native wage distribution and their predicted position based on observable characteristics (the dashed lines), for immigrants with different durations in the United States. If immigrants and natives with similar characteristics have similar wages, then the actual and predicted positions should coincide (solid line). The panel shows that these profiles indeed become more similar the longer immigrants are in the country.

In the companion appendix to this paper, we propose a simple procedure to impute the degree of immigrant downgrading upon arrival in each

⁴More specifically, the allocation of where immigrants should be located according to their observable human capital characteristics (and where the skill-cell approach as well as the structural approach we discuss below would allocate them) is based on a flexible log wage regression model estimated for natives. It includes five age categories (18–25, 26–35, 36–45, 46–55, 56–65), four educational categories (three for Germany), and interactions between the two. We fit separate models for men and women and for different years, compute fitted values for immigrants, and add a normally distributed error term (based on the category-specific residual variance for natives) to compute their predicted rank within the native wage distribution. As the income rank is bounded, conventional kernel estimation with fixed window width would give misleading estimates at the extremes. The kernel estimates are therefore calculated on the log of the odds of the position in the non-immigrant distribution, as in Dustmann, Frattini, and Preston (2013).

Table 2 The Observed and Effective Skills of Immigrant Arrivals

A: United States (Census, year 2000)

Observed

		Potential I	Experience	
		1–20 yrs	21-40 yrs	Total
ion	Low	44.1%	13.4%	57.6%
Education	High	36.3%	6.2%	42.5%
Ed	Total	80.4%	19.6%	

B: United Kingdom (UK LFS, years 2003-2005)

Observed

Potential Experience

		1–20 yrs	21-40 yrs	Total
ion	Low	24.1%	6.2%	30.3%
Education	High	62.7%	7.0%	69.7%
Edi	Total	86.8%	13.2%	

C: Germany (IABS, year 2000)

Observed

Potential Experience

		1-20 yrs	21-40 yrs	Total
ion	Low	36.3%	6.2%	42.5%
Education	High	51.4%	6.1%	57.5%
Edi	Total	87.7%	12.3%	

Effective

Potential	Experienc	,
-----------	-----------	---

		1–20 yrs	21-40 yrs	Total
ion	Low	56.2%	4.0%	60.3%
Education	High	34.1%	5.6%	39.7%
Ed	Total	90.3%	9.7%	

Effective

Potential Experience

		1-20 yrs	21-40 yrs	Total
ucation	Low	71.3%	4.1%	75.4%
псан	High	21.7%	2.9%	24.6%
Edi	Total	93.0%	7.0%	

Effective

Potential Experience

		1–20 yrs	21-40 yrs	Total
ion	Low	61.9%	0.0%	61.9%
Education	High	35.8%	2.3%	38.1%
Ed	Total	97.7%	2.3%	

Source: US Census 2000, UK Labor Force Survey 2003-2005, and IABS 2000.

Note: The table reports the observed distribution of recent immigrants (those who arrived within the last two years) across education-experience cells, as well as their imputed distribution based on effective skills. The imputation of effective skills is based on the distribution of workers across wage centiles and 2-digit occupations, as described in section 4.1 of the online Appendix.

education-experience cell under the assumption that immigrants and natives of the same *effective* education-experience type are equally likely to work in a particular occupation-wage group. We apply this procedure to immigrant cohorts that entered the United States, United Kingdom, and Germany around the year 2000. Table 2 contrasts their observed education-experience distribution with their effective one. In all three countries, there is considerable downgrading by experience: in the United States and Germany, the share of immigrants who are observed to be experienced is more than twice as high as the share of immigrants who are effectively experienced. Downgrading by education is particularly striking in the United Kingdom: Whereas 69.7 percent of immigrant arrivals to the United Kingdom would be classified as high skilled based on their reported education, only 24.6 percent are effectively high skilled, suggesting that far from a supply shock for high-skilled workers, immigrant arrivals to the United Kingdom were a supply shock in the market for low-skilled workers.

Interpretation of Relative and Total Effects of Immigration when Immigrants Downgrade

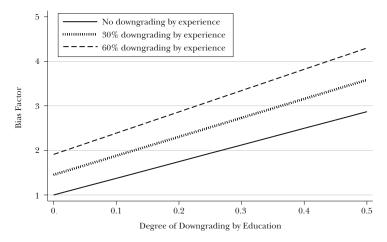
Downgrading may seriously bias the assessment of the wage and employment effects of immigration in the national skill-cell and in the mixture approaches, which rely on the pre-assignment of immigrants to education and experience cells, and then exploit variation in the relative density of immigrants across those skill groups. In contrast, the total effects of immigration obtained from the pure spatial approach is robust to the downgrading of immigrants and remains a policy-relevant parameter, addressing the question of how the overall immigration shock affects wages and employment of a particular skill group. Dustmann, Frattini, and Preston (2013) emphasize that with this approach, the actual position of immigrants in the distribution of native skills is part of the estimated parameter.

Mixture Approach. Downgrading leads to an overestimate of the true immigration shock to high-skilled natives and an underestimate of the true immigration shock to low-skilled natives. In the mixture approach, the direction of the bias due to downgrading is ambiguous in principle, and depends on whether the observed immigration shock is relatively low skilled or relatively high skilled. If, as it is the case in the US context, observed immigration is relatively low skilled, then downgrading will lead to an overstatement of the negative relative wage effect by education. In the US context, this type of bias is likely to be relatively small, since downgrading by education is, in contrast to downgrading by experience, small.

National skill-cell approach. Downgrading also leads to a bias in the estimates obtained from the national skill-cell approach. The direction of the bias is ambiguous in principle, and depends on the relative importance of the observed education-experience immigration shocks. In Figure 2, we plot the bias factor from downgrading against the degree of downgrading by education, where 0 refers to no downgrading and 0.5 refers to the case where 50 percent of high-skilled immigrants actually work in low-skilled jobs. In the figure, we assume for simplicity that the degree of downgrading by experience is the same for high- and low-skilled immigrants, and depict the bias factor for varying degrees of downgrading by experience (no downgrading, 30 percent downgrading, and 60 percent downgrading). The observed education-experience immigration shocks are computed from the 2000 US Census based on immigrants who entered the United States in the past two years.⁵ The figure illustrates that over this time period in the United States, the bias factor exceeds one—implying an overstatement of the negative relative wage effect—and, depending on the degrees of downgrading, the bias factor can be very large. In the companion appendix to the paper, we show that based on the 2000 US Census data, reasonable estimates for the degree of downgrading by education

⁵In this time period, the observed education-experience specific immigration shock ΔI_{ga} was at 0.0225 largest for low-skilled inexperienced natives (workers with 20 or less years of potential experience who did not attend college), and at 0.0026 smallest for high-skilled experienced natives. High-skilled inexperienced natives experienced a somewhat larger immigration shock than low-skilled experienced natives ($\Delta I_{HI} = 0.0113$ and $\Delta I_{LE} = 0.0073$).

Figure 2 Illustration of the Bias in the National Skill Cell Approach when Immigrants Downgrade



Source: Authors using data from the 2000 US Census.

Note: The figure illustrates the bias that may arise in estimates of the relative wage effect by experience of immigration obtained by the national skill cell approach when immigrants downgrade. The figure plots the bias factor against the degree of downgrading by education, for three degrees of downgrading by experience (0, 30 percent and 60 percent). For example, a bias factor of 2 implies that the estimated effect based on the observed skill-specific immigration shock is twice as large as the true effect that we would obtain if we could correctly assign immigrants to skill cells. The observed shocks to each education and experience group are drawn from the 2000 US Census. See section 4.2 of the online appendix for details.

and by experience are 0.09 and 0.54, respectively. Such degrees of downgrading suggest a bias factor of more than 2—implying that the "true" relative effect by experience, were we able to correctly assign immigrants to skill cells, is less than half of the estimated effect. Because in the US context, downgrading by experience exceeds downgrading by education, the bias from downgrading will be larger in the skill cell than in the mixture approach. Downgrading therefore provides an alternative explanation as to why the national skill-cell approach typically produces more negative wages effects of immigration than the mixture approach. Furthermore, as the degree of downgrading declines with time in the host country, any bias from downgrading will be larger when annual rather than decadal Census data are used for estimation.

Structural Models and Substitutability between Immigrants and Natives

A more structural approach is to estimate the underlying parameters of the canonical model above and to use that model to predict the wage effects of immigration. Using this approach, resulting estimates obviously rely on strong structural

assumptions that are far more stringent than those imposed by the empirical literature discussed so far. Borjas, Freeman, and Katz (1997) offer an early application of this approach. More recently, Ottaviano and Peri (2012) and Manacorda, Manning, and Wadsworth (2012) extend this approach to more flexible production functions but maintain the assumption of inelastic labor supply. Llull (2013) and Piyapromdee (2015) relax this assumption and model labor supply choices.

Here, we will focus on Ottaviano and Peri (2012) and Manacorda, Manning, and Wadsworth (2012). These two studies report *positive* wage effects of immigration for natives. For example, Ottaviano and Peri (2012) predict the long-run total wage effect (assuming fully elastic capital) of immigration on native workers to be 0.6 percent over the period 1990 to 2006 in the United States. Scaled by its impact on total labor supply (an increase of 11.4 percent), this estimate suggest that a one-percent increase in labor supply by immigration increases the wage of native workers by 0.05 percent (see bottom panel of Table 1). By contrast, previous immigrants suffer a substantial wage loss (–0.6 percent).

Both studies impose a production technology similar to the one described above, but allow immigrants and natives to be imperfect substitutes within each education-experience cell. If immigrants and natives are imperfect substitutes within education-experience groups, and mostly low-skilled inexperienced immigrants enter the labor market, then the incumbent low-skilled inexperienced immigrants will bear most of the burden of increased immigration—the more so the less substitutable immigrants and natives are within skill cells. In contrast, wages of not only high-skilled experienced natives, but also of low-skilled inexperienced natives may increase in response to immigration if immigrants and natives are not very substitutable within education-experience groups. These arguments highlight that the crucial parameter underlying the predicted total wage effects of immigration is the estimated elasticity of substitution between immigrants and natives within education-experience cells.

Both Ottaviano and Peri (2012) and Manacorda, Manning, and Wadsworth (2012) estimate the elasticity of substitution between immigrants and natives by relating the relative wage changes of immigrants and natives observed in a particular skill cell to the respective relative employment changes. The two studies report estimates of the elasticity of substitution of about 20 (from Ottaviano and Peri 2012) and 7 (from Manacorda, Manning, and Wadsworth 2012). But these estimates may be seriously impaired by the downgrading and thus misclassification of immigrants across skill cells, as Dustmann and Preston (2012) discuss in detail. This bias may increase further if wage changes of immigrants between two time periods not only reflect wage changes of existing immigrants in response to immigration, but also differences in wages between existing and entering immigrants within education and experience groups (Ruist 2013). If the estimates for the degree of substitutability between immigrants and natives are biased, then this will cause the estimates of the total and relative effects of immigration as predicted by the structure of the model to be biased—even if the model is correctly specified. In principle, the direction of the bias in the estimates for the elasticity of substitution between immigrant and natives is ambiguous. Based on the observed immigration shocks in the US context, downgrading is likely to lead to an overstatement of the negative (relative) wage responses of natives in the mixture and especially the skill-cell approach, but to an understatement of the (total) wage responses of natives in the structural approach.⁶

Discussion and Conclusions

In this paper, we revisit the question of why different studies on the effects of immigration on wages come to different conclusions, and why there is continued controversy in this debate. We classify the existing empirical studies that estimate wage effects of immigration in three types: studies that use variation in immigrant inflows across education-experience cells at the national level, as for example in Borjas (2003), studies that exploit variation in the total immigrant inflow across regions, as for example in Altonji and Card (1991), and studies that use variation in immigrant flows both across regions and across educations groups, as for example in Card (2001). We show that these three approaches identify different and not comparable parameters, which is one important reason for the continued controversy of the wage effects of immigration in the existing literature. While the national skill-cell approach identifies the effect of immigration on one experience group versus another within education groups, the mixture approach identifies the relative effect of immigration of one education group versus another. By contrast, the pure spatial approach recovers the total effect of immigration, which, unlike the first two approaches, takes into account complementarities across skill cells and across capital and labor.

We then relax the maintained assumption in much of the existing literature that native labor supply is either inelastic, or equally elastic across different skill groups. We show that in the presence of labor response heterogeneity, estimated relative wage effects of immigration from the national skill-cell approach yield misleading and hard-to-interpret estimates of the overall labor market impact of immigration. In contrast, estimates of total effects of immigration retain a clear interpretation, and remain meaningful and policy relevant. Employment and wage effects, however, need to be studied jointly to obtain an accurate picture of the overall labor market effect of immigration.

We finally discuss the possibility that immigrants "downgrade" and work in jobs below their observed education and experience level, and argue that downgrading will lead to biased estimates in the national skill-cell and mixture approaches, which both rely on variation of immigration inflows across skill cells.

⁶In the companion appendix to this paper, we provide, focusing on the high-skilled experienced group and observed immigration inflows in the United States, an example in which downgrading leads to an overestimate of the degree of substitutability between immigrants and natives-which will understate wage losses for the low-skilled inexperienced natives most exposed to immigration, overstate possible wage gains for the high-skilled experienced natives least exposed to immigration, and overstate the wage losses of previous immigrants.

Although the bias from downgrading generally cannot be signed, we illustrate that in the US context it may severely overstate the negative relative wage effect by experience in the national-cell approach. Downgrading is also likely to overstate the negative relative wage effect by education estimated by the mixture approach, but in the US context the bias is likely to be smaller than in the national skill-cell approach—which may be one reason why the mixture approach tends to produce less-negative wage effects than the national skill-cell approach. By contrast, the total effect of immigration identified by the pure spatial approach is robust to downgrading, as there is no need to assign immigrants to skill cells.

We further point out that downgrading poses a problem for structural approaches that allow immigrants and natives to be imperfect substitutes within education-experience groups, and we calculate relative and total effects of immigration based on estimated parameters and the structure of the model, as for example in Ottaviano and Perio (2012) and Manacorda, Manning, and Wadsworth (2012). Specifically, we show that in the presence of downgrading, immigrants and natives may appear to be imperfect substitutes within skill cells even though they are not. As such, downgrading will cause us to understate the wage losses of native workers, even if the model is correctly specified—which may help to explain why the structural approach typically produces positive (total) wage effects of immigration for natives.

In sum, we advocate that researchers exploit variation in the overall immigration shock for the identification of the total labor market effects of immigration. Not only does this approach identify a meaningful and policy relevant parameter, but it is also robust to heterogeneous labor supply elasticities across skill groups and the downgrading of immigrants.

References

Altonji, Joseph, and Rebecca Blank. 1999. "Race and Gender in the Labor Market." Chap. 48 in *Handbook of Labor Economics*, vol. 3, edited by Orley Ashenfelter, and David Card. Elsevier.

Altonji, Joseph G., and David Card. 1991. "The Effects of Immigration on the Labor Market Outcomes of Less-skilled Natives." In *Immigration, Trade and the Labor Market*, edited by John M. Abowd and Richard B. Freeman, pp. 201–234. University of Chicago Press.

Amior, Michael, and Alan Manning. 2015. "The Persistence of Local Joblessness." CEP Discussion Papers, Center for Economic Performance, LSE.

Aydemir, Abdurrahman, and George Borjas.

2007. "Cross-Country Variation in the Impact of International Migration: Canada, Mexico, and the

United States." *Journal of the European Economic Association* 5(4): 663–708.

Aydemir, Abdurrahman, and Murat G. Kirdar. 2013. "Quasi-Experimental Impact Estimates of Immigrant Labor Supply Shocks: The Role of Treatment and Comparison Group Matching and Relative Skill Composition." IZA Discussion Papers 7161, Institute for the Study of Labor (IZA).

Bartik, Timothy J. 1991. Who Benefits from State and Local Economic Development Policies? W.E. Upjohn Institute for Employment Research, Upjohn Press.

Blundell, Richard, Antoine Bozio, and Guy Laroque. 2011. "Labor Supply and the Extensive Margin." *American Economic Review* 101(3): 482–86.

Borjas, George J. 1985. "Assimilation, Changes

- in Cohort Quality, and the Earnings of Immigrants." *Journal of Labor Economics* 3(4): 463–89.
- **Borjas, George J.** 1999. "The Economic Analysis of Immigration." Chap. 28 in *Handbook of Labor Economics*, vol. 3, edited by O. Ashenfelter, and D. Card. Elsevier.
- ▶ Borjas, George J. 2003. "The Labor Demand Curve is Downward Sloping: Reexamining the Impact of Immigration on the Labor Market." Quarterly Journal of Economics 118(4): 1335–74.
- ▶ Borjas, George J. 2006. "Native Internal Migration and the Labor Market Impact of Immigration," *Journal of Human Resources* 41(2): 221–58.
- **Borjas, George J.** 2014. *Immigration Economics*. Harvard University Press.
- **Borjas, George J.** 2015. "The Wage Impact of the Marielitos: A Reappraisal." NBER Working Paper 21588.
- Borjas, George J., Richard B. Freeman, and Lawrence F. Katz. 1997. "How Much Do Immigration and Trade Affect Labor Market Outcomes?" *Brookings Papers on Economic Activity* no. 1, pp. 1–90.
- Bound, John, and Harry Holzer. 2000. "Demand Shifts, Population Adjustments, and Labor Market Outcomes during the 1980s." *Journal of Labor Economics* 18(1): 20–54.
- ▶ Boustan, Leah Platt, Price V. Fishback, and Shawn Kantor. 2010. "The Effect of Internal Migration on Local Labor Markets: American Cities during the Great Depression." *Journal of Labor Economics* 28(4): 719–46.
- Cadena, Brian C., and Brian K. Kovak. 2016. "Immigrants Equilibrate Local Labor Markets: Evidence from the Great Recession." *American Economic Journal: Applied Economics* 8(1): 257–90.
- Card, David. 1990. "The Impact of the Mariel Boatlift on the Miami Labor Market." *Industrial and Labor Relations Review* 43(2): 245–57.
- ▶ Card, David. 2001. "Immigrant Inflows, Native Outflows, and the Local Labor Market Impacts of Higher Immigration." *Journal of Labor Economics* 19(1): 22–64.
- Card, David. 2007. "How Immigration Affects U.S. Cities." CReAM Discussion Paper 711, Centre for Research and Analysis of Migration (CReAM), Department of Economics, University College London.
- Card, David. 2009. "Immigration and Inequality." *American Economic Review* 99(2): 1–21.
- Card, David, and T. Lemieux. 2001. "Can Falling Supply Explain the Rising Return to College for Younger Men? A Cohort-Based Analysis." *Quarterly Journal of Economics* 116(2): 705–46.
- **Card, David, and Ethan G. Lewis.** 2007. "The Diffusion of Mexican Immigrants during the 1990s: Explanations and Impacts." Chap. 6 in

- Mexican Immigration to the United States, edited by G. J. Borjas. University of Chicago Press.
- Card, David, and Giovanni Peri. 2016. "Immigration Economics: A Review." Unpublished paper, University of California.
- Carrington, William J., and Pedro J. F. De Lima.

 1996. "The Impact of 1970s Repatriates from Africa on the Portuguese Labor Market." *Industrial and Labor Relations Review* 49(2): 330–47.
 - Chetty, Raj, Adam Guren, Day Manoli, and Andrea Weber. 2012. "Does Indivisible Labor Explain the Difference Between Micro and Macro Elasticities? A Meta-Analysis of Extensive Margin Elasticities." Chap. 1 in *NBER Macroeconomics Annual* 2012, vol. 27. University of Chicago Press.
 - Chaisemartin, C., and X. D'Haultfœuille. 2015. "Fuzzy Differences-in-Differences." Unpublished paper, University of Warwick.
 - Chiswick, Barry R. 1978. "The Effect of Americanization on the Earnings of Foreign-born Men." *Journal of Political Economy* 86(5): 897–921.
 - Docquier, Frédéric, Çağlar Ozden, and Giovanni Peri. 2014. "The Labour Market Effects of Immigration and Emigration in OECD Countries." *Economic Journal* 124(579): 1106–45.
 - **Dustmann, Christian.** 1993. "Earnings Adjustment of Temporary Migrants." *Journal of Population Economics* 6(2): 153–68.
 - **Dustmann, Christian, Francesca Fabbri, and Ian Preston.** 2005. "The Impact of Immigration on the British Labour Market." *Economic Journal* 115 (507): F324–F341.
 - Dustmann, Christian, Tommaso Frattini, and Ian Preston. 2013. "The Effect of Immigration along the Distribution of Wages." *Review of Economic Studies* 80(1): 145–73.
- Dustmann, Christian, and Albrecht Glitz.

 2015. "How Do Industries and Firms Respond to Changes in Local Labor Supply?" *Journal of Labor Economics* 33(3): 711−50.
 - **Dustmann, Christian, and Ian Preston.** 2012. "Comment: Estimating the Effect of Immigration on Wages." *Journal of the European Economic Association* 10(1): 216−23.
 - Dustmann, Christian, Uta Schönberg, and Jan Stuhler. 2016. "Labor Supply Shocks, Native Wages, and the Adjustment of Local Employment." CReAM Discussion Paper 17/16.
 - Eberts, Randall W., and Joe A. Stone. 1992. Wage and Employment Adjustment in Local Labor Markets. Upjohn Institute Press.
 - Eckstein, Zvi, and Yoram Weiss. 2004. "On the Wage Growth of Immigrants: Israel, 1990–2000." *Journal of the European Economic Association* 2(4): 665–95.
 - Filer, Randall K. 1992. "The Effect of Immigrant

- Arrivals on Migratory Patterns of Native Workers." Chap. 8 in *Immigration and the Workforce: Economic Consequences for the United States and Source Areas*, edited by George J. Borjas, and Richard B. Freeman. National Bureau of Economic Research Project Report. University of Chicago Press.
- ► Foged, Mette, and Giovanni Peri. 2016. "Immigrants' Effect on Native Workers: New Analysis on Longitudinal Data." *American Economic Journal: Applied Economics* 8(2): 1–34.
- Friedberg, Rachel M. 2001. "The Impact of Mass Migration on the Israeli Labor Market." *Quarterly Journal of Economics* 116(4): 1373–1408.
- ▶ Ganguli, Ina. 2015. "Immigration and Ideas: What Did Russian Scientists 'Bring' to the United States?" *Journal of Labor Economics* 33(S1): S257–S288.
- ▶ Glitz, Albrecht. 2012. "The Labor Market Impact of Immigration: A Quasi-Experiment Exploiting Immigrant Location Rules in Germany." *Journal of Labor Economics* 30(1): 175–213.
- **Greenwood, Michael J.** 1975. "Research on Internal Migration in the United States: A Survey." *Journal of Economic Literature* 13(2): 397–433.
- **Gruber, Jonathan, and David A. Wise.** 1999. "Introduction and Summary." In *Social Security and Retirement Around the World*, edited by J. Gruber, and D. A. Wise, 1–35. University of Chicago Press.
- **Heckman, James J.** 1993. "What Has Been Learned about Labor Supply in the Past Twenty Years?" *American Economic Review* 83(2): 116–21.
- Hornbeck, Richard, and Enrico Moretti. 2015. "Who Benefits from Productivity Growth? The Local and Aggregate Impacts of Local TFP Shocks on Wages, Rents, and Inequality." Unpublished paper, University of California, Berkeley.
- Hunt, Jennifer. 1992. "The Impact of the 1962 Repatriates from Algeria on the French Labor Market." *Industrial and Labor Relations Review* 45(3): 556–72.
- ▶ Keane, Michael, and Richard Rogerson. 2015. "Reconciling Micro and Macro Labor Supply Elasticities: A Structural Perspective." *Annual Review of Economics* 7: 89–117.
- Kossoudji, Sherrie A., and Deborah A. Cobb-Clark. 2000. "IRCA's Impact on the Occupational Concentration and Mobility of Newly-legalized Mexican Men." *Journal of Population Economics* 13(1): 81–98.
- Lalonde, Robert J., and Robert H. Topel. 1991. "Labor Market Adjustments to Increased Immigration." In *Immigration, Trade and the Labor Market*, edited by John M. Abowd and Richard Freeman, pp. 167–99. University of Chicago Press.
- Lettau, Michael K. 1994. "Wage Adjustment in Local Labor Markets: Do the Wage Rates in all Industries Adjust?" Discussion Paper, Office of

- Economic Research, Bureau of Labor Economics. Lewis, Ethan. 2011. "Immigration, Skill Mix, and Capital Skill Complementarity." *Quarterly Journal of Economics* 126(2): 1029–69.
- Ljungqvist, Lars, and Thomas J. Sargent. 2007. "Do Taxes Explain European Employment? Indivisible Labor, Human Capital, Lotteries, and Savings." NBER Macroeconomics Annual 2006 21: 181–246.
- **Llull, Joan.** 2013. "Immigration, Wages, and Education: A Labor Market Equilibrium Structural Model." Working Papers 711, Barcelona Graduate School of Economics.
- **Llull, Joan.** 2014. "The Effect of Immigration on Wages: Exploiting Exogenous Variation at the National Level." CReAM Discussion Paper Series 1436, Centre for Research and Analysis of Migration (CReAM), Department of Economics, University College London.
- Manacorda, Marco, Alan Manning, and Jonathan Wadsworth. 2012. "The Impact of Immigration on the Structure of Wages: Theory and Evidence from Britain." *Journal of the European Economic Association* 10(1): 120–51.
- Meyer, Bruce D., and Dan T. Rosenbaum. 2001. "Welfare, the Earned Income Tax Credit, and the Labor Supply of Single Mothers." *Quarterly Journal of Economics* 116(3): 1063–1114.
- Molloy, Raven, Christopher L. Smith, and Abigail Wozniak. 2011. "Internal Migration in the United States." *Journal of Economic Perspectives* 25(3): 173–96.
- Monras, Joan. 2015a. "Immigration and Wage Dynamics: Evidence from the Mexican Peso Crisis." Sciences Po Economics Discussion Papers 2015-04, Sciences Po Department of Economics.
- **Monras, Joan.** 2015b. "Economic Shocks and Internal Migration." Unpublished paper.
- **Moretti, Enrico.** 2011. "Local Labor Markets." Chap. 14 in *Handbook of Labor Economics*, vol. 4, edited by Orely Ashenfelter and David Card. Elsevier.
- **Notowidigdo, Matthew J.** 2011. "The Incidence of Local Labor Demand Shocks." NBER Working Paper 17167.
- Ottaviano, Gianmarco, and Giovanni Peri.

 2012. "Rethinking the Effect of Immigration on Wages." *Journal of the European Economic Association* 10(1): 152–97.
- Orrenius, Pia M., and Madeline Zavodny. 2007. "Does Immigration Affect Wages? A Look at Occupation-level Evidence." *Labour Economics* 14(5): 757–73.
 - Özden, Çağlar, and Mathis Wagner. 2015. "Immigrants versus Natives? Displacement and Job Creation." Unpublished paper, Boston College.
 - **Peri, Giovanni, and Vasil Yasenov.** 2015. "The Labor Market Effects of a Refugee Wave: Applying

the Synthetic Control Method to the Mariel Boatlift." NBER Working Paper 21801.

Piyapromdee, Suphanit. 2015. "The Impact of Immigration on Wages, Internal Migration and Welfare." Unpublished paper, UCL.

- Rogerson, Richard, and Johanna Wallenius. 2009. "Micro and Macro Elasticities in a Life Cycle Model with Taxes." *Journal of Economic Theory* 144(6): 2277–92.
 - Ruist, Joakim. 2013. "Immigrant–Native Wage
- Gaps in Time Series: Complementarities or Composition Effects?" *Economics Letters* 119(2): 154–56.
- Smith, Christopher L. 2012. "The Impact of Low-Skilled Immigration on the Youth Labor Market." *Journal of Labor Economics* 30(1): 55–89.
- Wozniak, Abigail. 2010. "Are College Graduates More Responsive to Distant Labor Market Opportunities?" *Journal of Human Resources* 45(4): 944–70.

Reproduced with permission of the copyright owner. Further reproduction prohibited with permission.	out