


Techniques for Assessing the Combustion Behaviour of Polymeric Materials: Some Current Perspectives and Future Directions

Macromolecular Symposia
Draft
Full Paper
n/a
JOSEPH, Paul; University of Ulster, School of the Built Environment Tretsiakova-McNally, Svetlana; University of Ulster, School of the Built Environment Zhang, Richao; University of Ulster, School of the Built Environment
thermogravimetric analysis, flame retardance, flammability tests, smoke and toxic gases, char residue, correlation of test results



Techniques for Assessing the Combustion Behaviour of Polymeric Materials: Some Current Perspectives and Future Directions

Paul Joseph^{*1}, Svetlana Tretsiakova-McNally¹, Richao Zhang¹

¹ School of the Built Environment and the Built Environment Research Institute, University of Ulster, Newtownabbey BT37 0QB, County Antrim, Northern Ireland, UK

Fax: (+44) 28 903 68726; E-mail: p.joseph@ulster.ac.uk

Summary: Polymers are increasingly being used in domestic, commercial and in public environments as components of fabrics, surface coatings and moulded articles. Most of these polymeric components are synthetic, are based on hydrocarbon intermediates, and are highly flammable, thus resulting in unwanted fires. Combustion of polymeric materials is a complex phenomenon that involves the solid phase, gaseous phase and the interphase. To fully characterize the flammability attributes of a polymeric material is not a straightforward task, and therefore several analytical techniques and other prescriptive tests (small-, medium-, and large-scale) were developed over the years. However, the actual behaviour of these materials in a real fire scenario can be quite different from the inferences that we get, especially, through the small- and medium-scale tests, and that there is often a lack correlation among the tests. In this paper, we attempt a critical appraisal of the various evaluation methods and test regimes that are currently used to characterize the combustion behaviours of polymeric materials.

Keywords: thermogravimetric analysis; flame retardance; flammability tests; smoke and toxic gases; char residue; correlation of test results

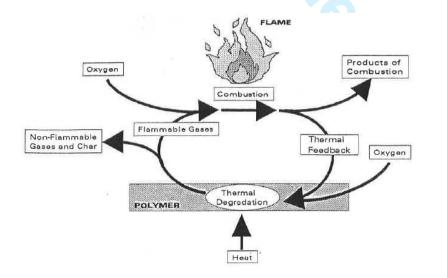
Introduction

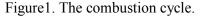
Combustion is the term given to the overall exothermic reactions, of an oxidative character, which have the ability to propagate throughout the phase concerned. When the combustion process becomes uncontrolled, it is often described by the term fire.^[1] Combustion processes usually involve two reactants, a fuel and an oxidant, and in the case of a fire these reactants are generally a condensed phase fuel and a gaseous phase oxidant. Flames are light-emitting combustion reactions in which both the fuel and the oxidant are present in gas phase, but they are also found during the combustion of solid fuels such as organic polymers, which break down to give gaseous products. Flames may be initiated in a combustion system as a result of ignition, which can take place either spontaneously or

following an application of an external source of energy. Ignition is the auto-acceleration of an oxidation reaction, leading to glow, flame or explosion.

When subjected to a sufficient heat flux for a sufficiently long time, all organic polymeric materials undergo thermal degradation. In the absence of oxygen, these processes are referred to as pyrolysis, which is usually exothermic in nature. In the presence of oxygen, the overall process is referred to as oxidative pyrolysis, or thermo-oxidative degradation. This can be either endothermic or exothermic. The susceptibility of a polymer to thermal degradation is determined by its chemical constitution and affected by the presence of fillers, pigments, stabilizers, plasticizers, and flame retardants.^[2] In most cases decomposition occurs via free radical chain reactions, initiated by traces of oxygen or other oxidising impurities in the polymer matrix, and give rise to various decomposition products depending on the constitution of the polymer.

If the gaseous mixture resulting from the mixing of degradation volatiles with air is within the flammability limits and the temperature is above the ignition temperature, then combustion begins. The combustion of a polymeric material is a highly complex process involving a series of interrelated and/or independent stages occurring in the condensed phase and the gaseous phase, and at interphases between the two phases. Flaming combustion proceeds if the exothermic gas phase combustion reactions generate sufficient energy, in the form of heat transferred back to the condensed phase, to decompose the polymer further, thus producing more fuel and so maintaining the combustion cycle (Figure 1).^[3]





Macromolecular Symposia

The flammability and resulting destruction of property are not the only problem. Fire fatalities are essentially due to the evolved smoke and toxic gases, exacerbated in some cases by poisonous fumes emitted from synthetic organic polymers.^[4] In addition, many of the thermoplastic materials tend to melt and flow under heat/fire, and this can constitute a very serious secondary hazard in fire scenarios involving them. For example in situations where polymeric materials are used in the construction of doors, windows, ceilings and roofs, etc.

Successful strategies to reduce the flammability of a polymeric material involve breaking into the complex stages of the combustion cycle (Figure 1) at one or more stages to reduce the rate and/or change in the mechanism of combustion at that point.^[5] From a practical point of view, this is achieved either by the mechanical blending of a suitable flame retardant compound with the polymeric substrate (i.e. as an *additive*) or by the chemical incorporation of the flame retardant into the polymeric molecule by a simple copolymerization or by chemical modification of the preformed polymer (i.e. as a *reactive*).^[6] Both additives and reactives can interrupt the burning cycle of a polymer in several ways: by altering the thermal decomposition mechanism of a polymer; by quenching the flame; or by reducing the heat transferred from the flame back to the decomposing polymer. It is common practice, especially from a commercial point of view, to use a combination of flame retardants for polymeric materials. In many cases, these flame-retardant mixtures can give an enhanced performance at low cost.^[7,8] In recent vears, there has also been an increase in the use of multi-component intumescent systems, and novel molecularly dispersed nano-scopic fillers, such as clays, double metal hydroxides, carbon nano-tubes, etc.^[9]

Basically, there are two fundamental modes of action for flame retardant compounds, namely vapour-phase inhibition and condensed-phase inhibition.^[3] If the radical intermediates of the combustion process which exist in the gas phase are intercepted by a flame retardant, it is said to exert vapour-phase inhibition. On the other hand, if a flame retardant and/or its pyrolytic product(s) affect the solid state degradation mechanism of a polymeric substrate in such way to reduce the supply of flammable volatile into the flame zone thus interrupting the combustion cycle at this point, it is said to exert a condensed-phase action. In majority of cases, the flame retardant(s) in question often can exert its influence in both phases; however, the relative predominance in each phase is likely to vary depending on its actual physio-chemical attributes.^[10] The ultimate selection criteria

of a flame retardant for a particular polymeric material is also governed by the physical and chemical properties of the polymer as well.

Testing procedures

As a consequence of the complex nature and poor reproducibility of fire, there are many traditional techniques for evaluating the degradative behaviours and for estimating the flammability features of polymeric materials.^[11,12] Each technique often concentrates on certain characteristics of the complex combustion process; for example, the ease of ignition of the material, the flame propagation, the rate of heat release, the smoke obscuration, etc. Generally, there are three main categories of test procedures: small-scale tests in which a small amount of the sample is burnt and the combustion behaviour is observed; medium-scale techniques involving calorimetric measurements, tunnel tests and radiant panel test; and the large-scale room and corridor experiments. Although the largescale test are very comprehensive and give closest representation of a real fire situation, they are expensive and difficult to control, and thus small and medium-scale tests are often more practical.^[12] In any case, the first port of call is the thermogravimetric analysis (TGA) where *ca*. 5-10 mg of a material is gradually heated, at a fixed heating rate (usually 10 or 20 °C/min) in a predetermined atmosphere (generally under nitrogen or in air) from the room temperature to about 800 to1000 °C. Such an approach, and the results obtained therein, should be considered as quite aloof from what is actually happening to a material in a real fire scenario. Nevertheless, TGA measurements can shed valuable information regarding the thermal and thermo-oxidative behaviours of polymeric materials, and the amounts of residues obtained through the runs are indicative of the propensity of the material to form char, and thus reflects on the fuel production tendencies of the material under a thermal insult.

The following sections briefly describe the various techniques, including the TGA and the associated 'hyphenated' measurements, to gauge the flammability attributes of polymeric materials. These include: Limiting Oxygen Index (LOI) measurements; Underwriters Laboratory (UL-94) tests; cone calorimetry; Pyrolysis Combustion Flow Calorimetry (PCFC); smoke density and toxic gases measurements; 'hyphenated' techniques to study the volatiles; analytical techniques to characterize solid residues; etc. In the final section, correlations, if present, amongst the various test methodologies are discussed.

Thermogravimetric analysis (TGA)

Thermo-analytical techniques are widely used for the study of polymer decomposition processes, but they cannot accurately represent the very complex process of polymer combustion. Furthermore, there is no simple correlation between the flammability of different organic polymers and their thermal stability. Thermal analysis can, however, be used to extract kinetic parameters governing step-wise/multi-step degradation of a polymeric material, undergoing thermal or thermo-oxidative degradation reactions, either under dynamic or static heating regimes. The thermograms, where generally the mass loss (as wt.%) is plotted against the temperature, can also provide valuable information regarding the change in the overall degradation profile, and associated char yield, of a particular polymer system and or the modified one with fire retardant compound(s), either by a reactive or by an additive route. In order to decipher more clearly the temperature, or its range, where subtle but definite changes in the profile of the thermogram is needed, a first derivative plot can be very useful.

The overall reproducibility of thermograms is quite satisfactory, however, they can slightly vary according to the sample size and morphology. In addition, and depending on the nature of the polymer under question, some salient features of the thermograms can vary according to the heating rates and/or depending on the atmosphere employed (i.e. air or nitrogen). The former can be accounted by the relative predominance of the possible individual degradation reactions and latter to the difference in purely thermal *versus* thermo-oxidative pathways of degradation. Generally, the amounts of char residue obtained for typically char-forming polymers (such as polyacrylonitrile, polyvinyl chloride, polymers containing char-forming precursor structures and certain thermosets) are higher in nitrogen than in oxygen, as secondary oxidation reactions of the carbonaceous char, especially above *ca*. 600 °C, are possible in the latter case. Furthermore, the quantity of char obtained for a polymeric material upon flaming combustion might correlate more readily with the actual amount of char residue formed from it owing to a fire, especially in under-ventilated conditions prevailing in typical enclosures.

The actual chemical steps, during decomposition of a polymer in a TGA run, leading to the formation of volatiles may differ in electronic nature, i.e. radical *versus* ionic. The three schemes common to most polymer degradations are given below.^[6]

1. Random chain cleavage followed by chain unzipping is characterized by high monomer yields in the degradation products and a slow degrease in molecular

weight of the product (examples: polymethyl methacrylate, poly (α -methyl)styrene, polytetrafluoroethylene, etc.).

- 2. Random chain cleavage followed by further chain scission is characterized by low monomer yields in degradation products and a rapid drop in molecular weight (examples: polyethylene, polypropylene, etc.).
- 3. An intra-chain chemical reaction is followed by a cross-linking reaction and formation of a carbonaceous residue, or random chain cleavage. This process generates a relatively high yield of volatiles from the inter-chain reaction, produces very little monomer, and produces no or only a very slight drop in molecular weight during the initial stages of degradation (examples: polyacrylonitrile, polyvinyl chloride, etc.).

At least in some cases, several of these schemes occur simultaneously, depending on the sample size, heating rate, pyrolysis temperature, environment, and presence of any additives.

In a thermo-gravimetric experiment, the mass of *ca*. 5-20 mg of polymetric substance is accurately measured whist it is either heated at a constant temperature, or at a fixed heating rate (usually 10, or 15, or 20 °C/min) from the room temperature up to about 1000 °C. Accordingly the thermograms can either plot of mass, or weight percentage, against time or temperature. Given that TGA experiments involve multiphase, and sometimes multicomponent, materials and that often the degradation pathways of polymeric substrates can also involve multiple steps with competing parallel reactions, the extraction of kinetic parameters from these experiments are not straight forward.^[13] In this respect the reliability of kinetic parameters, especially obtained through a single thermo-gravimetric curve recorded at a certain heating rate, should be treated with caution. Here the kinetic parameters obtained cannot be used to predict the polymer degradation behaviours in conditions other than those corresponding to the thermogram in question. Generally, a set of curves, recorded at different heating rates, can furnish correct information regarding the degradation kinetics of a polymeric material, and the underlying equation denotes a single step kinetic process.^[14-16] However, it should be also noted here that weight loss measurements alone cannot provide the chemical and mechanistic parameters in complex organic polymer thermal degradation pathways. In fact, mechanisms need to be studied through the identification of the products of degradation and their rate of production under isothermal conditions.

The Limiting Oxygen Index (LOI) test

The most widely used laboratory test is the limiting oxygen index (LOI: ASTM-D-2683) technique, a very convenient, precise and reproducible test developed by Simmons and Wolfhard in 1957 and initially extended to polymers by Fenimore and Martin in 1966.^[17,18] The polymer sample, in the form of a small plaque or thin film, is ignited in an atmosphere of oxygen and nitrogen using a butane torch, and the oxygen to nitrogen ratio is varied, keeping the total gas flow rate to a constant level, so that the gas mixture supports candle-like combustion of the sample, for at least three minutes, or until a 5 cm length of the polymer is consumed. The limiting oxygen index is then expressed as the volume percentage of oxygen in the gas mixture. This value therefore, enables the combustibility of a polymer to be expressed and compared with that of the other materials. LOI values can be measured with a standard deviation of below 10% as shown by interlaboratory testing (ASTM-D-2863).^[19]

Unambiguous identification of a flame retardant mechanism is difficult through LOI measurements, although it is possible to identify in which phase a particular kind of flame retardant is acting. Information concerning the type of mechanism involved with a particular flame retardant can be obtained by using a different oxidising medium such as nitrous oxide (NOI test).^[20] It is assumed that a flame retardant acting in the condensed phase works independently of the chemical oxidant, where as a change in flammability is observed with a change in oxidant for a flame retardant acting in the vapour phase. The Elevated-Temperature Oxygen Index module (TOI) sometimes is used alongside the LOI to determine the oxygen index at temperatures up to 125 °C. Elevated temperature at which materials will burn in air could be a better determinant of combustibility than is obtained through conventional LOI measurements. Ideally, the LOI values for a particular polymeric material should fall when the gas temperatures are increased. A typical LOI instrument can be modified so that elevated test temperatures are set by pre-heating the gas flow stream by an adjustable glass furnace. The temperatures of both heated sections are continuously displayed on the TOI control unit. When experiments are being carried out using different oxygen levels, gas conservation is achieved by using air from an integral quiet running pump between tests. Bottled nitrogen and oxygen supplies are only switched into the system for testing. The TOI at elevated temperature are determined in accordance with ISO 4589 Part 3 or the UK Naval Engineering Standard NES 715.

Underwriters Laboratory test (UL-94)

UL-94 test is widely used as an industrial standard, and basically is a vertical burning test on a solid plaque of the material, where ignition source is applied at the bottom of the hanging material in a chamber of ambient air. Depending on the orientation of the ignition source, with respect to the bottom tip of the specimen, the UL-94 test can be classified either as a horizontal burning test (HB test: ASTM D 635) or as a vertical burning test (VB test: ASTM D 3801). Generally, the latter orientation is employed, and the test leads to a pass/fail criterion of the material in terms of classifications, such as: V-0; V-1; V-2; etc. In addition, the melt/drip behaviour of the polymer, and the propensity of its drops to ignite surgical cotton placed at the bottom of the test chamber, is also gauged. Typically, for a material to pass this test (i.e. for a V-0 rating), the following criteria applies: 1) the specimens may not burn with flaming combustion for more than 10 seconds after either application of the test flame; 2) the total flaming combustion time may not exceed 50 seconds for the 10 flame applications for each set of 5 specimens; 3) the specimens may not burn with flaming or glowing combustion up to the holding clamp; 4) the specimens may not drip flaming particles that ignite the dry absorbent surgical cotton located 300 mm below the test specimen; 4) the specimens may not have glowing combustion that persists for more than 30 seconds after the second removal of the test flame.

Whilst UL-94 test results can be ambiguous in terms of the combustion behaviour of a polymeric material and are of not much use with regard to identifying the mechanism(s) of flame retardance, or development of fire safe materials, the ranking through the test can be used to assess the fire propagation risk. The latter can be serious secondary hazard in fire scenarios involving polymeric materials, for example, if present as component parts of the ceiling in an enclosure. In recent years, more quantitative attempts to measure the mass loss and the melt-drip behaviour of some of the commercially important chain-growth polymers have been accomplished.^[21,22]

Cone calorimetry

Whilst the LOI test is a valuable laboratory tool for highlighting and ranking the flame retardance of polymeric materials, the results give very little information as to how a material will behave in a real fire scenario. For this, the method of choice at present is the cone calorimeter. The cone calorimeter is a bench-scale instrument that was developed by

the National Institute of Standards and Technology (NIST, formerly the National Bureau of Standards, NBS) in 1982.^[23] The instrument measures a number of important fire parameters under fully ventilated radiant heating conditions that include: time to ignition, mass loss rate, heat release rates (peak and average), total heat released, effectiveness of combustion (through CO/CO₂ ratios), smoke obscuration, etc.

The rate of heat release of a material during combustion is considered to be one of the most important parameters in determining how a material will contribute to fire growth, and is calculated by the oxygen consumption principle.^[24,25] The oxygen consumption principle is based on work carried out by Thornton in 1917, which showed that organic fuels released an approximately constant amount of heat for each gram of oxygen consumed during complete combustion.^[26] Huggett extended this work in 1980 by obtaining an average value of 13.1 kJ for heat released for each gram of oxygen consumed during combustion.^[25] Furthermore, he showed that this value was not significantly affected by incomplete combustion. Huggett concluded that the heat released for *most* organic materials could be calculated from the consumption of oxygen to within an accuracy of $\pm 5\%$.

A cone calorimeter simultaneously measures the consumption of oxygen and the mass loss rate of a material and can, therefore, be used to calculate the effective heat of combustion. In addition to this, the CO and CO_2 yields in the exhaust gases are also determined which provides information on the efficiency of combustion, and hence on the likely toxicity of that material should it be involved in a fire. Two standard test methods for using the cone calorimeter are reported in the literature.^[27,28]

Essentially, a sample measuring 100 mm x 100 mm and of specified thickness (*ca.* 6 mm) is exposed to a pre-determined irradiance from the conical-shaped heater. Subsequent degradation of the sample occurs resulting in the evolution of flammable species. The volatile flammable gases diffuse with the air to form a flammable mixture, which is ignited by the ignition source. The time to sustained ignition, which is defined as the presence of a flame for longer than 10 seconds is then recorded. The exhaust gases are separated in to two lines. The first line goes directly to the CO, CO₂ analyzer, whilst the second line of gases is passed through soda lime and silica gel before reaching the paramagnetic oxygen analyzer. The data is recorded every five seconds by an online computer which automatically processes the data to calculate the rate of heat release, etc. During the tests, the mass loss and its rate of the specimen is monitored, through a load

cell, and the smoke density by means of laser scattering technique. For better reliability, usually, the runs are repeated in triplicate for a given radiance (say for example at: 35, 50 and 75 kW/m²).

Pyrolysis Combustion Flow Calorimetry (PCFC)

Pyrolysis Combustion Flow Calorimetry (PCFC), also known as micro-scale combustion calorimetry, was shown to be a very valuable small-scale technique for screening flammability of different materials in recent years.^[29] PCFC is a very useful and rapid screening technique as it only requires a few milligrams of a polymer for testing, and often provides a wealth of combustion-related data. PCFC works on a principle of oxygen depletion calorimetry, thus relating to Hugget's principle.^[25] At first, a polymeric sample is rapidly heated to a state of controlled pyrolysis in an inert atmosphere of nitrogen (method A: anaerobic conditions) or in a mixture of nitrogen and oxygen (method B: aerobic conditions), followed by a rapid oxidation at high temperatures (i.e. combustion) of the pyrolysate in an excess of oxygen.^[30] Generally, the former test method is widely used in the case of polymeric materials. This method also is an established ASTM standard for testing flammability characteristics of solid materials.^[29] PCFC is capable to measure the following parameters: peak to heat release rate (PHRR); temperature at peak heat release rate (TPHRR); total heat release (THR); heat release capacity (HRC) and a percentage of the char residues. The values of HRC (i.e. maximum amount of heat released per unit mass per degree temperature) can serve as a reliable indicator of a polymer's flammability.^[30]

Large-scale tests

There is a wide range of large-scale flammability tests, often prescriptive, and also varies amongst different types of materials tested, for example for building materials, cables, electrical appliances, upholstered furniture, clothing materials, mattresses, etc.^[31] In addition, there are often other customized flammability tests, or tests which are popular in certain countries (Forced Ignition Spread Test-FIST; Steiner Tunnel Test; etc.). The former also encompasses special tests for materials that are used in aircrafts, railway passenger cars, ships and submarines, etc. Quite often, large scale tests are difficult to perform, and are costly and time consuming- the results so obtained can also generally be

Macromolecular Symposia

patchy with poor reproducibility, and can often do not have any significant correlations amongst the various tests. Nonetheless, some of these tests are frequently needed to be carried out, primarily, owing mandatory requirements. These include: road and railway tunnel tests; flammability tests in the mining sector; flammability tests in the transportation sector; proprietary furnace tests for large-scale construction structures like, walls, roofs, ceilings, facades; etc.

Most construction products sold in Europe are needed to be tested and classified using a relatively new test method called the Single Burning Item (SBI) EN 13823 test.^[32] The Single Burning Item test is a method for determining the reaction to fire of building products (excluding floorings) when exposed to the thermal attack by a single burning item (a sand-box burner supplied with propane). The specimen is mounted on a trolley that is positioned in a frame beneath an exhaust system. The reaction of the specimen to the burner is monitored instrumentally and also visually. Heat and smoke release rates are mainly measured instrumentally and physical characteristics are assessed predominantly by observation. SBI has also defined the criteria for assessing building products into classes A-F. Although other test methods are also required, the SBI is needed to classify all non-flooring products into the classes A2, B, C and D, which are the major classes inhabited by most products other than those that are principally inorganic and thus classified as non-combustibles.

One other large-scale test commonly used is the room-corner test where the specimen is mounted on the walls as well as on the ceiling of a proprietary built enclosure.^[33] According to Nordtest Fire 025, the ignition source, a propane gas burner, is operated at two levels: 100 kW for the first 10 min and then 300 kW if flashover has not taken place after 10 min. Flashover occurs when the total heat release reaches 1000 kW, which is roughly when flames emerge from the doorway. The two burner output levels are introduced to allow for discriminating between products of a wide range of flammability properties. Products with good fire properties will not spread the fire beyond the vicinity of the burner for an exposure of 100 kW, but may do so for 300 kW. The lower output level is high enough to cause flashover of some products used in practice while still being a relevant fire scenario, simulating, for example, a burning piece of furniture or a waste paper basket.

Measurements of smoke and toxic gases

The formation as well as the evolution of smoke from fires in enclosures is an important aspect of the fire safety design in built environments, as inhalation of smoke toxic gases, mainly CO, could account for the majority of fire fatalities. Therefore, analyses of the gaseous effluents from burning materials are of utmost importance. Whilst the propensity of a material to produce smoke and the extent of combustion reactions, measured in terms of the CO/CO₂ ratios, can be obtained through cone measurements, there are more specific and dedicated test methods to gauge these. One of the most readily available and widely used techniques involves the measurements using the National Bureau of Standards (NBS) smoke chamber.^[34] This instrument has been established for many years and is used widely in all industrial sectors for the determination of smoke generated by solid materials and assemblies mounted in the vertical position within a closed chamber. This widely-used test instrument measures the specific optical density of smoke generated by materials when an essentially flat specimen, up to 25 mm thick, is exposed vertically to a radiant heat source of 25 kW/m², in a closed chamber, with or without the use of a pilot flame.^[35]

A better understanding into physio-chemical degradation, and thereby the production of the volatile toxic products from polymeric materials, can be obtained through a steady state tube furnace (Purser furnace: ISO 19700).^[36] The apparatus consists of a tube furnace with a moving test specimen, controlled temperature and air flow. The apparatus has been used very successfully as a research tool, establishing a correlation between CO yields (the most toxic component in most fire gases) and the equivalence ratio (actual to stoichiometric fuel/air ratio). The technique allows for steady combustion conditions to be established. In addition to continuous monitoring of the key components of the fire gas, other volatile species may be analysed from grab-sampling by Gas Chromatography/Mass Spectrometric (GC/MS) and other techniques.

Coupling of condensed-phase to gaseous-phase: the 'hyphenated' techniques

The real time quantitative analyses of, at least, the major components emanating from materials undergoing pyrolysis are extremely crucial in unravelling the kinetics of gasphase reactions, and thereby formulating appropriate mechanisms for the flammability and the flame retardation, if applicable, in these systems. Ideally, one should be able to

quantify all major volatile species from solid fuels by appropriately chosen method(s) that give reliable and reproducible results. Quantitative and real time analyses of the gaseous species have been attempted in the past by employing various types of hyphenated techniques such as TGA or Simultaneous Thermal Analysis (STA) coupled either to Fourier Transform Infrared Spectroscopy (FTIR) or to Gas Chromatography/Mass spectrometry.^[37,38] In spite of the vast amount of procedures cited in the literature and the enormous advances in instrumentation techniques and associated software, there are still a lot of issues that need be resolved before the best quantitative information can be deduced.^[39-41] For example, the TGA/FTIR method of analysing the gaseous species often face problems such as low concentrations of species of interest and/or their inadequate IR response, condensation at the inter-phasing junctions, secondary undesirable chemical reactions along transfer lines that are generally kept at elevated temperatures, etc. Whilst mass spectrometry is highly sensitive for gaseous species analyses, for acquiring quantitative results it often needs to be pre-phased with some sort of gas chromatographic provision. This not only introduces a time delay into the analyses but also associated problems of an off-line sampling and constraints on the availability of proper columns and/or the corresponding calibration standards.

Laser pyrolysis/time-of-flight mass spectrometry (LP/TOF-MS) has been applied to study the pyrolysis reactions analogous to those that occur in the condensed phase-flame interface of a burning polymer.^[42-44] Essentially, a sample is located just below the ionisation chamber of the TOF-MS and the polymer surface is exposed to a 500 μ s wide neodymium-glass laser pulse at 1.06 μ m. The temperature increase of the sample during heating is estimated to be in the range of 650-1000 °C. The volatiles escape from the reaction zone and are quenched due to a rapid drop in pressure as they enter the pulsed electron beam ionisation chamber. The fragments are then analysed by the TOFMS at 25 μ s intervals. The data collected can then be downloaded on to computer for manipulation and subsequent analyses.

Curie point, or a high frequency pyrolyzer, eliminates some of the problems associated with filament pyrolyzers.^[45,46] Essentially, a polymer film is coated on a thin, ferromagnetic filament that is then placed in a quartz tube. The filament is rapidly heated by the absorption of energy from an oscillator high frequency field until the spontaneous magnetic polarisation decreases to zero (i.e. the Curie-point temperature is reached). For example, a pyrolysis temperature of 590 °C was achieved using a Curie-point filament of

composition: 60% nickel/ 40% iron. The volatiles emanating from material is fed into a gas chromatograph equipped with an appropriate column, using helium as the carrier gas. An online quadrupole mass spectrometer with electron impact source was used to identify the volatile species.

Char residue analyses

Char is a complex material, both chemically and structurally. It is also difficult to prepare it in a reproducible way, or to obtain in a homogeneous state. Therefore, relatively little information is available on the chemical compositions and structures of chars. Nevertheless, structural morphology and chemical nature of char residues from burning polymers can lead to a valuable information about the mechanistic aspects of flame retardants.^[47,48] Elemental composition, especially, with respect to hetero-elements, like P, Si, B, etc., can be obtained through digesting the char samples with mixtures of concentrated acid oxidants, and then analysing the aqueous extracts, either through conventional techniques, or by employing inductively-coupled plasma/optical emission spectroscopy.^[45,49] X-ray photoelectron spectroscopy (XPS) has been also extensively used to study chemical bonding, elemental composition and depth profiles of the surfaces of some intumescent flame retardant systems.^[50-53] FTIR and solid-state multi-nuclear Nuclear Magnetic Resonance (NMR) spectroscopies are rapidly emerging as useful tools in the characterization of solid residues from burning polymers.^[45] Scanning electron microscopy (SEM) has been explored as an essential tool to study the surface morphology of complex char structures.^[49,54]

Correlation among various test methods

The relatively high concentrations of oxygen involved in the use of LOI technique are unrepresentative of a real fire, and generally there is a lack of correlation between this test method and others. However, limited but significant correlations were obtained between the oxygen indices and char yields (both from the TGA experiments and from the amount of char residues obtained through actual burning of specimens) in case of predominantly char forming polymers. Of particular importance in this area is the work of van Krevelen on the linear correlation between char and LOI, and it suggested that, in general, the LOI of a polymer is proportional to the amount of residue formed on combustion.^[55] Although

Macromolecular Symposia

such correlations were not found in halogen-containing polymers, there were other instances where this was found to be true, especially, in the cases of some phosphorusmodified chain growth polymers that showed relatively high char forming tendencies.^[47,56] Here, linear correlations were also obtained between the reductions in the heats of combustion of the modified polymers, measured through oxygen bomb calorimetry, and the weight percentages of phosphorus in the polymers. This affirms the fact that generally phosphorus-containing flame retardants are predominantly active in the condensed phase in polymers with noticeable char forming tendency. Furthermore, as heat of combustion is closely correlated to the oxygen demand during combustion, it could be also assumed to be related to LOI. There were also several successful attempts to estimate the values of LOI from elemental composition of polymers.^[57]

A review of literature on LOI methodology shows that, although there is abundant information on the test, it is not clear that its results correlate well with those of any other test, or indeed with those of real fires.^[58] Theoretical considerations indicate that the test could be improved by using it with bottom ignition rather than with the standard top ignition. A number of materials were tested in the cone calorimeter and their LOI values generally show inverse correlations with those properties measured in the cone. These correlations were not sufficiently sensitive, even when investigating small effects on a single base polymer system to justify using LOI technique as a proxy for the cone calorimetric test in any way. However, the LOI is likely to be continued as a quick, reproducible laboratory scale test to rank the relative propensity of a material to undergo piloted ignition.

In the case of some thermoplastics, correlations were found to exist between UL-94 ratings and some cone calorimetric measurements (for example, peak heat release rate and average heat release rate).^[59] However, no relationship was found in the case of other measurements like the time to ignition and total heat release. Therefore, a broad quantitative relationship between UL-94 and cone calorimeter still remains elusive; however, cone measurements can be useful to understand why a material passes or fails a particular UL-94 rating. In the case of fire retardancy of polymer nano-composites, owing to the formation of a barrier and the enhanced viscosity effects on combustion, would exert specific impacts on their fire properties that consequently cause varying flame retardant efficiency in different fire tests.^[60] The barrier formation retards mainly the flame spread (thus affecting the heat release rate) in developing fires, but does not reduce the fire load (i.e. the total heat evolved), ignitability or the flammability (do not increase LOI values or improve the UL-94 rating). Furthermore, the flame retardancy effect increases with the increasing levels of irradiance in the cone calorimeter.

 The increased melt viscosity generally prevents dripping, which is beneficial or disadvantages depending on the fire test used (i.e. UL-94 *versus* cone calorimetric test). In some tests (for instance in LOI measurements), it can become a dominant factor transforming self-extinguishing samples into flammable materials, or can cause the wicking effect. It should be noted here that the barrier formation and changes in the melt viscosity attributes in the case of nano-composites alone are not sufficient for them to be classified as fire safe materials, especially, when it comes to large-scale test, or in real fire scenarios. Recently, more comprehensive and quantitative approaches to closely gauge the melt-dripping behaviours of polymeric materials have been reported.^[21,22]

There is little doubt, when it comes to assessing the flammability attributes of a polymeric material on a laboratory scale, that cone calorimetry is instrument of choice as it provides, overall, a better combustion profile of the material under question. Furthermore, the maximum rate of heat release is understood to be the most important measurable parameter, from the cone calorimetric measurements, concerned with fire hazard and fire scenarios, as it controls the rate of burning, the rate of mass loss and the probability of secondary ignition of the surrounding environment. Therefore, attempts to reduce the rate of heat release are now being to dominate research into flame retardants and fire behaviour. While there is an increasing need to screen the flammability of the newly modified materials for their flammability using a cone calorimeter, there is still a lack of strong consensus within the fire science community on the interpretation of the cone data.^[61] There are several important experimental variables that need close scrutiny before any meaningful results and correlations can be derived from the cone data. These include: applied heat flux and the distance of the cone heater from the sample surface; orientation of the sample with respect to applied heat flux; length scale, sample morphology/thickness; sample holder material/dimensions/configurations; temperature; ventilation; role of anaerobic pyrolysis; melt-flow/wicking effects; etc. Simple empirical approaches to correlate cone results with other fire tests have not met with much success, and are usually limited to certain classes of materials.

However, in the case of a limited number of materials, better correlations between cone calorimeter and other tests was reported.^[62] In addition, the correlations with test results of

Macromolecular Symposia

other bench-scale tests are significantly improved, if the comparison is limited to those tests which represent similar fire scenarios to the cone calorimeter, like the Swedish Forest Product Research Laboratory (STFI) open-test arrangement, Ohio State University (OSU) Calorimeter, Factory Mutual Research Corporation (FMRC) flammability apparatus, and the flame height apparatus. ^[63-65] Here again, the correlations are further improved when adequate compensation is made for the differences between operating parameters of the methods. Although the cone calorimeter targets fire properties of materials during the developing phase of a fire, direct predictions of flame spread or heat release rates in established large-scale tests, such as SBI test or the room-corner test, are not easy. However, the recent developments in software tools have enabled the use of cone calorimeter data to make reasonable predictions of the results of other tests. Furthermore, specialized approaches based on empirical flame spread modelling have shown increasingly satisfactory correlations, particularly for the SBI, the room-corner test, as well as for other fire growth tests.^[66-69]

Conventional methods of assessing the flammability attributes of a polymeric material, through LOI, or by UL-94, or by employing cone calorimetric technique, requires tens to hundreds of grams of material, and are not well suited to automation. In order to circumvent some of these experimental constraints, Pyrolysis Combustion Flow calorimetry (PCFC) has been developed in recent years as a potentially useful small-scale screening technique that only uses milligrams of a test material. In addition, owing to the small sample size required and the ability to provide fundamental flammability data, PCFC is well suited to high throughput research.^[70] In a recent reports, some correlations between PCFC and conventional flammability tests in the case of several polymeric materials were also presented.^[29,71] However, the PCFC like any milligram-scale test method fails to account for the physical effects that typically occur on larger length or mass scales, such as dripping or intumescence. Since the length scale of the component/sample plays a large role in the fire behaviour, there are in principle strong limitations for correlating micro-scale with real-scale fire tests. Combining results from PCFC with those from oxygen bomb or cone calorimeter tests might yield an additional understanding of fire behaviour.^[56]

Concluding remarks

As can be seen from the above sections that, whilst there are a wide variety of analytical techniques and test methods to assess the flammability attributes and combustion characteristics of polymeric materials, most of the test methods are prescriptive in nature and do not necessarily reflect on the actual behaviour of the materials in a real fire scenario. In addition, the various small-, medium- and large-scale methods generally tend to concentrate on some specific aspects of the flammability of the material in question and often lack meaningful correlations. Therefore, the results from a particular test are strongly biased to a particular fire risk, or fire hazard, involving a particular specimen in a particular fire scenario. Ideally, one should be able to predict the behaviours of the various solid materials in real scale fire scenarios by looking into the intrinsic properties of the materials (such as its density, thermal conductivity, heat capacity, thermal diffusivity, etc.) and from other related empirical parameters without having to resort to actually carrying out expensive, and often time consuming, large-scale tests. However, this task is rather difficult owing to the complex nature of the combustion processes of solid polymeric materials and to the poor reproducibility of fires themselves. This necessitates a more concerted effort from the scientific community, involved in fire safety research, to try to formulate methodologies that would harmonize the various test regimes, and the ensuing results, performed at different scales. In doing so it might become possible, in the near future, to predict the realistic behaviours of various materials in real fire scenarios, from the empirical parametric evaluations obtained through scientifically-sound and economically-viable small- to medium-scale laboratory experiments.

- [2] R. M. Aseeva, G. E. Zaikov, "Combustion of Polymeric Materials", Hanser, Munich, 1985.
- [3] J. R. Ebdon, M. S. Jones, in: "Polymer Materials Encyclopedia", vol. 4, R. A. Pethrick, Ed., CRC Press, London 1996. p.2347.
- [4] D. A. Purser, Toxicol. Lett. 1995, 64/65, 247.
- [5] G. Camino, L. Costa, M. P. Luda di Cortenigilia, Polym. Degrad. Stab. 1991, 33, 131.
- [6] P. Joseph, J. R. Ebdon, in "Fire Retardant Materials", A.R. Horrocks, D. Price, Eds., Woodhead Publishing Limited, Cambridge 2000, p.220.
- [7] P. Kannan, K. Kishore, *Polymer* **1992**, *33*, 418.
- [8] J. Green, J. Fire Sci. 1994, 12, 388.
- [9] S. Bourbigot, S. Duquesne, in: *"Fire Retardancy of Polymeric Materials"*, 2nd ed., A. B. Morgan, C. A. Wilkie, Eds., CRC Press, Boca Raton 2010. p.129.
- [10] P. Joseph, S. Tretsiakova-McNally, Polym. Adv. Technol. 2011, 22, 395.
- [11] M. Sibulkin, Combust. Sci. Tech. 1975, 14, 43.
- [12] R. M. Aseeva, G. E. Ziakov, in: "Advances in Polymeric Science", vol. 70, G. Henri-Olive, Eds. Springer Verlag 1985, p.171.

^[1] C. F. Cullis, M. M. Hirschular, "*The Combustion of Organic Polymers*", Clarendon Press, Oxford 1981, p.1.

1	
2	
3	[13] P. Budrugeac, <i>Polym. Degrad. Stab.</i> 2001 , <i>71</i> , 185.
4	[14] H. L. Friedman, J. Polym. Sci. 1965, 50, 183.
5	[15] T. Ozawa, Bull. Chem. Soc. Japan 1965 , 38, 1881.
6	[16] J. H. Flynn, L. A. Wall, J. Res. Natl. Bur. Stand. 1966, 70A, 487.
7	[17] R. F. Simmons, H. G. Wolfhard, <i>Combust. Flame</i> 1957 , <i>1</i> , 155.
8	[18] C. P. Fennimore, F. J. Martin, <i>Mod. Plast.</i> 1966 , <i>44</i> , 141.
9	[19] G. Camino, L. Costa, E. Casorati, J. Appl. Polym. Sci. 1988, 35, 1863.
10	[20] G. Camino, L. Costa, <i>Polym. Degrd. Stab.</i> 1988 , <i>20</i> , 217.
11	 [21] Y. Wang, F. Zhang, X. Chen, Y. Jin, J. Zhang, <i>Fire Mater.</i> 2010, <i>34</i>, 203. [22] B. Kandola, D. Price, G. J. Milnes, A. Da Silva, <i>Polym. Degrad. Stab.</i> 2013, <i>98</i>, 52.
12	[22] D. Rahdola, D. Frice, G. J. Willies, A. Da Silva, <i>Polym. Degrud. Stab.</i> 2013 , <i>98</i> , 52. [23] V. Babrauskus, <i>Fire Mater.</i> 1994 , <i>8</i> , 81.
13	[24] V. Babrauskus, S. J. Grayson, Eds., <i>"Heat Release in Fires"</i> , Elsevier Applied Science, Essex 1992.
14	[25] C. Hugget, <i>Fire Mater.</i> 1980, 4, 61.
15	[26] V. M. Thornton, <i>Philos. Mag.</i> 1917 , <i>33</i> , 196.
16	[27] ISSO 5660, International Standards Organisation, Geneva, Switzerland, 1993 .
17	[28] ASTM E1354, American Society for Testing and Materials, Philadelphia, USA, 1992 .
18	[29] J. M. Cogen, T. D. Lin, R. E. Lyon, <i>Fire Mater</i> . 2009, 33, 33.
19	[30] R. E. Lyon, R. N. Walters, J. Anal. Appl. Pyrolysis 2004, 71, 27.
20	[31] V. B. Apte (Ed.), "Flammability Testing of Materials used in Construction, Transport and Mining",
21	Woodhead Publishing Limited, Cambridge 2006.
22	[32] http://www.fire-testing.com/single-burning-item
23	[33] U. Wickstrom, U. Goransson, Fire Mater. 1992, 16, 15.
24	[34] A. F. Routley, S. Skipper, <i>Fire Mater</i> . 1980 , <i>4</i> , 98.
25	[35] http://www.fire-testing.com/single-burning-item
26	[36] A. A. Stec, T. R. Hull, K. Lebek, Polym Degrad. Stab. 2008, 93, 2058.
27	[37] C. A. Wilkie, Polym. Degrad. Stab. 1999, 66, 301.
28	[38] K. G. H. Raemaekers, J. C. J. Bart, <i>Thermochim. Acta</i> 1997 , 295, 1.
29	[39] E. Kaisersberger, E. Post, <i>Thermochim. Acta</i> 1997 , <i>295</i> , 73.
30	 [40] M. Maciejewski, B. Baiker, <i>Thermochim. Acta</i> 1997, 295, 95. [41] K. Marsanich, F. Barontini, V. Cozzani, L. Petarca, <i>Thermochim. Acta</i> 2002, 390, 153.
31	[41] K. Marsanten, F. Barontini, V. Cozzani, E. Fetarca, Thermocrim. Acta 2002, 590, 155. [42] D. Price D, G. J. Mines, F. Gao, Polym. Degrad. Stab. 1996, 54, 235.
32	[43] D. Price, F. Gao, G. J. Mines, B. Eling, C. I. Lindsay, P. T. McGrail, <i>Polym. Degrad. Stab.</i> 1999 , <i>64</i> ,
33	403.
34	[44] F. Gao, D. Price, G. J. Mines, B. Eling, C. I. Lindsay, P. T. McGrail, J. Anal. Appl. Pyrolysis 1997, 40-
35	41, 217.
36	[45] J. R. Ebdon, P. Joseph, B. J. Hunt, C. S. Konkel, D. Price, T. R. Hull, G. J. Milnes, W. D. Woolley, S.
37	B. Hill, C. Lindsay, J. McCluskey, I. Robinson, Polym. Degrad. Stab. 2000, 70, 425.
38	[46] J. R. Ebdon, B. J. Hunt, P. Joseph, Polym. Degrad. Stab. 2004, 83, 181.
39	[47] M. Banks, J. R. Ebdon, M. Johnson, <i>Polymer</i> 1993, 34, 4547.
40	[48] J. Green, J. Fire Sci. 1994, 12, 541
41	[49] M. Banks, J. R. Ebdon, M. Johnson, <i>Polymer</i> 1994 , <i>35</i> , 3470.
42	[50] J. Wang, Makromol. Chem., Symp. 1993, 74, 101.
43	[51] S. Bourbigot, M. Le Bras, L. Gengembre, R. Delobel, <i>Appl. Surf. Sci.</i> 1994 , <i>81</i> , 299.
44	 [52] D. Feng, Z. Zhou, M. Bo, <i>Polym. Degrad. Stab.</i> 1995, 50, 65. [53] D. M. Soignet, F. L. Normand, R. R. Benerito, <i>J. Fire Retard. Chem.</i> 1997, 4, 112.
45	[55] D. M. Sorghet, F. E. Formand, K. K. Benerio, <i>J. File Retard. Chem.</i> 1997, 4, 112. [54] A. R. Horrocks, S. C. Anand, D. Sanderson, <i>Polymer</i> 1996, <i>37</i> , 3197.
46	[55] D. W. van Krevelen, <i>Polymer</i> 1975 , <i>16</i> , 615.
47	[56] P. Joseph, S. Tretsiakova-McNally, <i>Polym. Degrad. Stab</i> , 2012 , <i>97</i> , 2531.
48	[57] D. W. van Krevelen, K. Te Nijenhuis, " <i>Properties of Polymers</i> ", 4th ed., Elsevier, Amsterdam
49 50	2009, p.847.
51	[58] E. D. Weil, N. G. Patel, M. M. Said, M. M. Hirschler, S. Shakir, Fire Mater. 1992, 16, 159.
52	[59] A. B. Morgan and M. Bundy, Fire Mater. 2007, 31, 257.
53	[60] B. Schartel, M. Bartholmai, U. Knoll, Polym. Adv. Technol. 2006, 17, 772.
53 54	[61] B. Schartel, T. R. Hull, Fire Mater. 2007, 31, 327.
55	[62] M. J. Scudamore, P. J. Briggs, F. H. Prager, Fire Mater. 1991, 15, 65.
56	[63] R. Filipczak, S. Crowley, R. E. Lyon, <i>Fire Saf. J.</i> 2005 , <i>40</i> , 628.
57	[64] B. A. L. Ostman, I. G. Svensson, <i>Fire Mater.</i> 1985 , <i>9</i> , 176.
58	[65] V. Babrauskas, J. Fire Sci. 1986 , 4, 148.
59	[66] A. S. Hansen, <i>Fire Mater.</i> 2002 , <i>26</i> , 87.
60	

- [67] A. S. Hansen, P. J. Hovde, Fire Mater. 2002, 26, 77.
- [68] A. W. Heskestad, P. J. Hovde, Fire Mater. 1999, 23, 193.
- [69] T. Kuang-Chung, D. Drysdale, Fire Saf. J. 2002, 37, 696.
- [70] C. A. Wilkie, G. Chigwada, J. Gilman, R. E. Lyon, J. Mater. Chem. 2006, 16, 2023.
- [71] B. Schartel, K. H. Pawlowski, R. E. Lyon, Thermochim. Acta 2007, 462, 1.