Alaska Victimization Survey: 2011 Results for Anchorage



Council on Domestic Violence and Sexual Assault Lauree Morton



University of Alaska Anchorage Justice Center André B. Rosay, Brad Myrstol, Marny Rivera



Washington State University Vancouver Darryl Wood

10/03/11



UNIVERSITY of ALASKA ANCHORAGE



Alaska Victimization Survey in Anchorage



- Designed to establish a baseline for estimates of intimate partner & sexual violence in Anchorage.
- Modeled after the National Intimate Partner and Sexual Violence Surveillance System (CDC) & the 2010 Alaska Victimization Survey (UAA).
- Surveys were administered by RTI International.
- Surveys were conducted by phone throughout the Municipality of Anchorage.



Alaska Victimization Survey in Anchorage



- Survey was approved by multiple institutional review boards and was supported by STAR and AWAIC.
- Survey procedures were designed to maximize the safety and confidentiality of all respondents.
- Respondents were randomly selected (only adult females were eligible to participate). Called both land lines and cell phones.
- Final sample includes 710 adult women surveyed from April 2011 to June 2011.



Alaska Victimization Survey in Anchorage



- The sample provides a good representation of the population. Nonetheless, all results are weighted to control for selection, non-response, and coverage.
- There are some very important limitations to this survey. In particular, respondents were limited to English-speaking adult women residing in a household with at least one land or cell phone line. Surveys were only conducted from April 2011 to June 2011.



Alaska Victimization Survey in Anchorage



- The questions in the survey are very graphic because they are "behaviorally specific."
- For example, we ask: "How many of your romantic or sexual partners have ever slapped you?"
 - Avoid legal definitions (e.g., 'assault')
 - Avoid defining victims, survivors
 - Attribute blame to the perpetrators



Intimate Partner Violence Definitions



- Intimate partner violence includes two measures:
 - A Threats of physical violence.
 - B Physical violence.
 - Both include intimate partners only, defined as romantic or sexual partners.
 - Measures are then combined into a single 'intimate partner violence' composite.
- Threats of physical violence by intimate partners:
 - Have your romantic or sexual partners made threats to physically harm you?



Intimate Partner Violence Definitions



- Physical violence by intimate partners:
 - Have your romantic or sexual partners...
 - · Slapped you?
 - Pushed or shoved you?
 - · Hit you with a fist or something hard?
 - · Kicked you?
 - Hurt you by pulling your hair?
 - Slammed you against something?
 - Tried to hurt you by choking or suffocating you?
 - · Beaten you?
 - Burned you on purpose?
 - Used a knife or gun on you?



Intimate Partner Violence Estimates



Lifetime Estimates	Estimated %	Estimated N (out of 106,706)
Intimate Partner Violence ¹	42.2%	45,030
A. Threats	22.8%	24,329
B. Physical Violence	41.6%	44,390

- 1 Includes both threats of physical violence and physical violence by intimate partners.
- 42.2% of adult women in the Municipality of Anchorage (or 45,030) experienced intimate partner violence in their lifetime,
 - 22.8% (or 24,329) experienced threats of physical violence,
 - 41.6% (or 44,390) experienced physical violence.



Intimate Partner Violence Estimates



Past Year Estimates	Estimated %	Estimated N
Intimate Partner Violence ¹	8.2%	8,750
A. Threats	3.6%	3,841
B. Physical Violence	8.1%	8,643

^{1 –} Includes both threats of physical violence and physical violence by intimate partners.

- 8.2% of adult women in the Municipality of Anchorage (or 8,750) experienced intimate partner violence in the past year,
 - 3.6% (or 3,841) experienced threats of physical violence,
 - 8.1% (or 8,643) experienced physical violence.



Sexual Violence Definitions



Sexual violence includes two measures:

- A Alcohol or drug involved sexual assault.
- B Forcible sexual assault.
- Measures are not limited to intimate partners.
- Measures are then combined into a single 'sexual violence' composite.

Alcohol or drug involved sexual assault:

- When you were alcohol or drug intoxicated <u>and unable to consent</u>, has anyone...
 - Had vaginal sex with you?
 - Made you receive anal sex?
 - Made you perform oral sex?
 - Made you receive oral sex?



Sexual Violence Definitions



Forcible sexual assault:

- Has anyone used physical force or threats to physically harm you to...
 - Make you have vaginal sex?
 - Make you receive anal sex?
 - Make you perform oral sex?
 - Make you receive oral sex?
 - Put their fingers or an object in your vagina or anus?
 - Try to have vaginal, oral, or anal sex with you?



Sexual Violence Estimates



Lifetime Estimates	Estimated %	Estimated N (out of 106,706)
Sexual Violence ¹	29.6%	31,585
A. Alcohol or Drug Involved Sexual Assault	18.0%	19,207
B. Forcible Sexual Assault	22.8%	24,329

- 1 Includes both alcohol or drug involved sexual assault and forcible sexual assault.
 - 29.6% of adult women in the Municipality of Anchorage (or 31,585) experienced sexual violence in their lifetime,
 - 18.0% (or 19,207) experienced at least one alcohol or drug involved sexual assault,
 - 22.8% (or 24,329) experienced at least one forcible sexual assault.




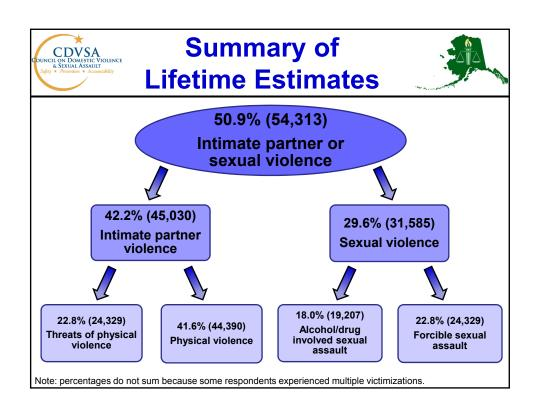
Sexual Violence Estimates

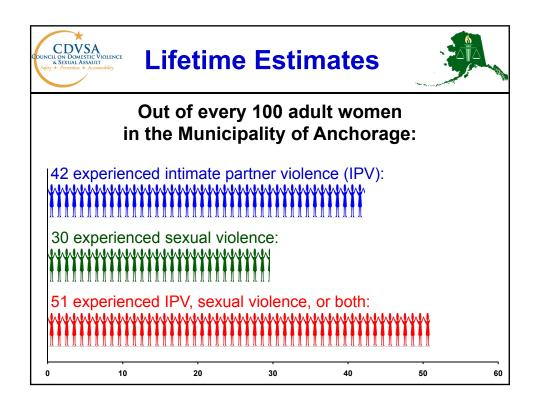


Past Year Estimates	Estimated %	Estimated N
Sexual Violence ¹	1.4%	1,494
A. Alcohol or Drug Involved Sexual Assault	1.2%	1,280
B. Forcible Sexual Assault	0.4%	427

- 1 Includes both alcohol or drug involved sexual assault and forcible sexual assault.
- 1.4% of adult women in the Municipality of Anchorage (or 1,494) experienced sexual violence in the past year,
 - 1.2% (or 1,280) experienced at least one alcohol or drug involved sexual assault,
 - 0.4% (or 427) experienced at least one forcible sexual assault.









CDVSA IL OR DOMESTIC VIOLENCE Important Limitations * Providing * Accountability | The Company | Accountability | Accountab



- Survey only provides a regional average and masks important differences (for example, differences by age or race/ethnicity).
- Survey excluded non-English speaking women, women without phone access, and women not living in a residence (e.g., shelters, hospitals, homeless, prisons). Estimates may be significantly higher among women excluded from the survey.



CDVSA IL OR DOMESTIC VIOLENCE Important Limitations * Provided * Agossalating*



- Measured number of victims, not number of victimizations. The number of victimizations is higher than the number of victims.
- Survey did not measure all forms of intimate partner violence or sexual violence. Estimates are therefore conservative.
- Estimates may also be conservative because of the continuing stigma of reporting intimate partner and sexual violence.



CDVSA IL OR DOMESTIC VIOLENCE A Special Thank You!



We sincerely thank the women in the Municipality of Anchorage who invested time and effort to participate in the Alaska **Victimization Survey.**

They re-lived horrendous experiences experiences no one should be subjected to – to help the rest of us understand the extent of intimate partner and sexual violence in Anchorage. Thank you!



CDVSA IL ON DOMESTIC VIOLENCE A Special Thank You! * Provided * Accountability The Provided * Accountability The Provided * Accountability * Provided * Accou



We also thank **Standing Together Against Rape (STAR)** Abused Women's Aid in Crisis (AWAIC)





STAR provides options, support, and information to Alaskans affected by sexual violence (crisis line 1-800-748-8999).

AWAIC offers safe shelter and intervention for those affected by domestic violence (crisis line 907-272-0100).



Contacts





Council on Domestic Violence and Sexual Assault

Lauree Morton, Executive Director (Juneau) (907) 465-5503 lauree.morton@alaska.gov



University of Alaska Anchorage Justice Center

André B. Rosay, Director (Anchorage) (907) 786-1821 afabr@uaa.alaska.edu