# **UAA Justice Center's Ongoing DVSA Research**

Status Updates for the June 2017 CDVSA Quarterly Council Meeting:



- Domestic Violence & Sexual Assault Knowledge, Attitudes, and Beliefs
- Results First and Batterer Intervention Programs
- Psychological and Physical Abuse Against Elders
- Alaska Victimization Survey



### **UPDATE: Survey on Alaskans' Knowledge, Attitudes, and Beliefs**

- Reviewed in May 2017 and revised in June 2017
- Three key findings:
  - Majority of adults agree that DV/SA are problems
  - Majority of adults recognize they have a responsibility to intervene
  - 1 in 5 believe that rape victims are partially responsible if they are drunk
- Now ready for release
  - Report will be posted on Justice Center website
  - CDVSA media release



2

1

# **UPDATE: Results First and Batterer Intervention Programs**

3

- "Results First" is an innovative cost-benefit analysis approach designed to help us invest in policies and programs that are proven to work
- Analysis includes batterer intervention programs that receive state general funds
- Results are not yet public but were shared with Diane Casto and will be presented at Alaska Criminal Justice Commission on June 15



# **UPDATE: Psychological and Physical Abuse Against Elders**

1

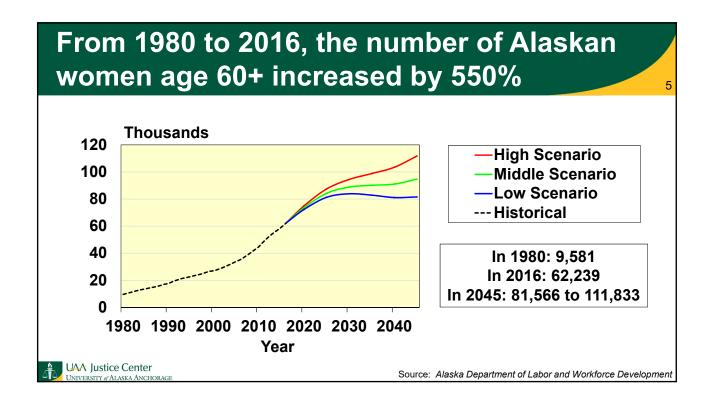
#### Data:

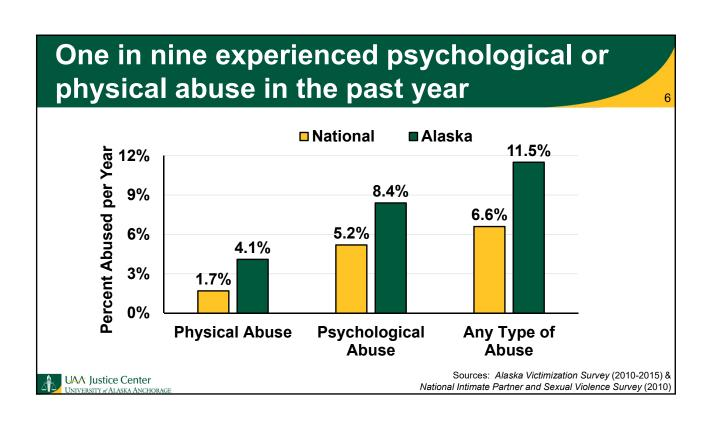
- Alaska Victimization Survey (2010-2015):
  - 3,483 women in Alaska who were 60 years old or older
- National Intimate Partner and Sexual Violence Survey (2010):
  3,049 women in the United States who were 60 years old or older

#### Measures:

- Psychological Abuse (expressive aggression by intimate partners and coercive control by intimate partners)
- Physical Abuse (physical violence by intimate partners and sexual violence)
- Other forms of abuse are not included (e.g., financial exploitation)







## Psychological abuse is more prevalent than physical abuse

7

Type of Abuse	% Abused Nationally	% Abused in Alaska
Physical Abuse	1.7%	4.1%
Physical Violence by Intimate Partners	1.0%	1.5%
Sexual Violence	0.9%	2.8%
Psychological Abuse	5.2%	8.4%
Expressive Aggression by Intimate Partners	3.3%	5.0%
Coercive Control by Intimate Partners	3.6%	4.9%
Any Type of Abuse	6.6%	11.5%



Sources: Alaska Victimization Survey (2010-2015) & National Intimate Partner and Sexual Violence Survey (2010)

### Plans for Dissemination and Public Education

c

- · Blog posts and media releases
- World Abuse Awareness Day, June 15
- Video with L. Diane Casto & Andre Rosay
- Article in Alaska Justice Forum, July 2017
- Dissemination with state agencies including DHSS
- Working with media including Senior Voice, published monthly by Older Persons Action Group, Inc.



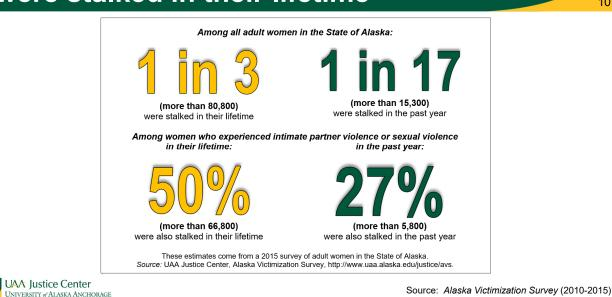
4

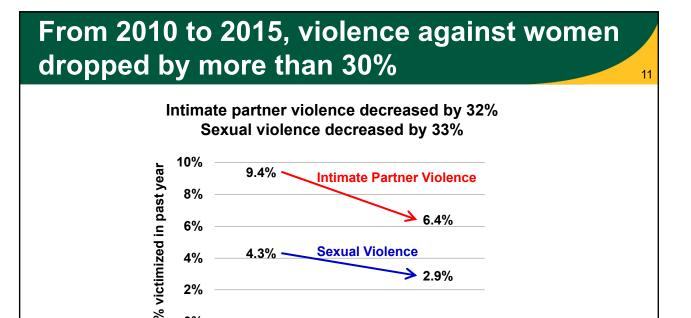
### **UPDATE: Alaska Victimization Survey**

- Surveyed more than 10,000 women from 2010 to 2015
- Over 350 media mentions
- 37 media mentions in 2017 (approx. 1 every 4 days)
- Recent results:
  - 1 in 3 adult women in Alaska were stalked in their lifetime
  - 1 in 9 adult women age 60+ experienced psychological or physical abuse in the past year
  - From 2010 to 2015, violence against women dropped by more than 30%



#### One in three adult women in Alaska were stalked in their lifetime





2015

### Next Steps: Alaska Victimization Survey

0%

2010

12

Source: Alaska Victimization Survey (2010-2015)

- Release results on psychological and physical abuse against women aged 60 and older
- Release results for the North Slope Borough, in partnership with Arctic Women in Crisis
- Release results for the Aleutian/Pribilof Island Region, in partnership with Unalaskans Against Sexual Assault & Family Violence (USAFV)
- Compute estimates for service needs (legal, advocacy, and housing)



**UAA** Justice Center