Roles and Responsibilities of Cataloging Units in Academic Libraries Research Project

•••

American Library Association Annual Conference Cataloging & Classification Research Interest Group June 26, 2016

Liz Woolcott
Head of Cataloging and Metadata Services

Jeremy Myntti Head of Digital Library Services





The State of Cataloging/Metadata

- Rapid change in cataloging field
 - Rules
 - Framework
 - Expectations (Internal/External)
 - Mode of delivery
 - Skill sets
 - o Personnel
 - Structure of cataloging units
 - Budgets



How are cataloging units in academic libraries navigating these changes?

The Survey

When: March and April 2016

Who: Academic library employees with knowledge of the structure/organization of cataloging unit

Where: No geographic boundary set intentionally (although questions were US-centric)



What: Questions asked about the following

- Institution: type and size
- Library size: staff, budget, collection
- Cataloging staff, hierarchy, faculty status
- Cataloging tasks, outsourced tasks
- Future plans for restructuring, task allocation, skills development

Website



Welcome

This website is dedicated to the study of organizational structures for cataloging units in academic libraries. It was developed in 2016 and is maintained by Jeremy Myntti, Head of Digital Library Services at the University of Utah and Liz Woolcott, Head of Cataloging and Metadata Services at Utah State University, as part of the output stemming from a survey that analyzed the Organization and Structure of Cataloging

Units in Academic Libraries. The survey is

Baccalaureate Institution Staffing by Student FTE

Average Staffing Levels

in

Baccalaureate Institution Cataloging Units

Staff Levels

Respondents answered questions regarding the type of vesticons and the catalogy and staffing levels at the professional, such bound your limits of the services staffing reported for the 56 respondents from the accelaureate staffing reported for the 56 respondents from the accelaureate

Overall staffing**

Masters Institution Staffing by Student FTE

Masters Institution Cataloging Units

Staff Levels

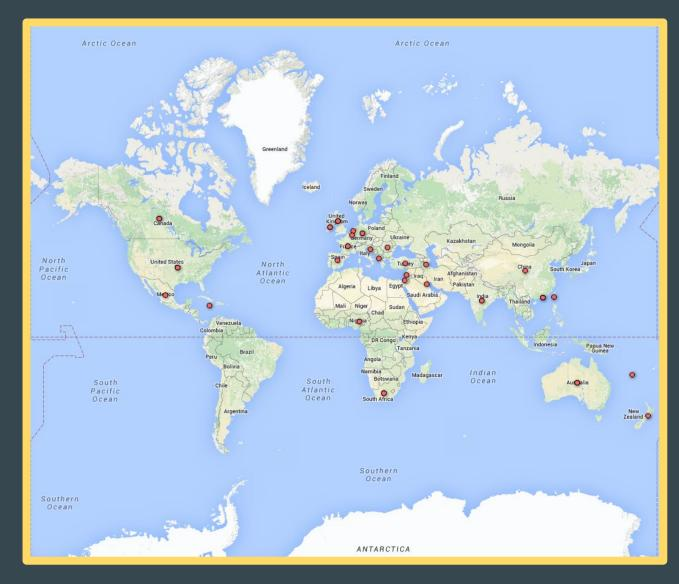


Respondents answered questions regarding the type of institution and the cataloging unit staffing levels at the professional, para-professional and hourly level.* This is the average staffing reported for the 99 respondents from masters institutions.

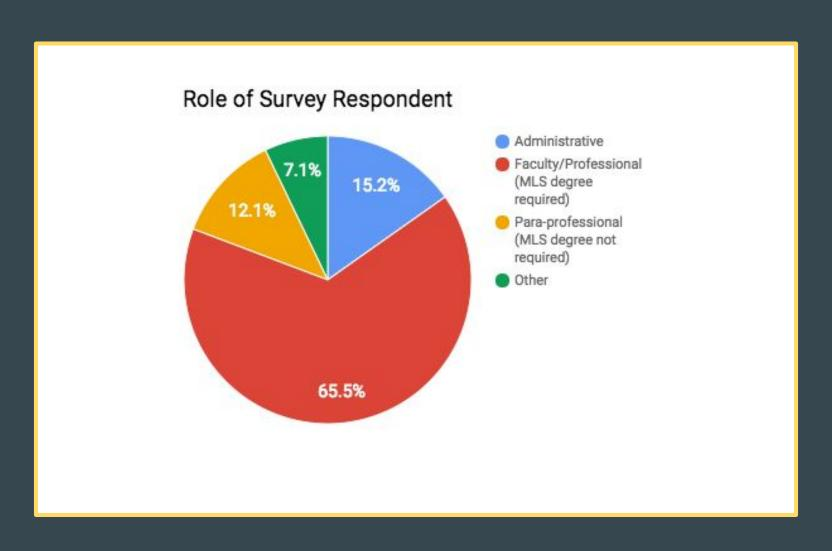
https://catalogingunitorg.wordpress.com/

Survey response rate

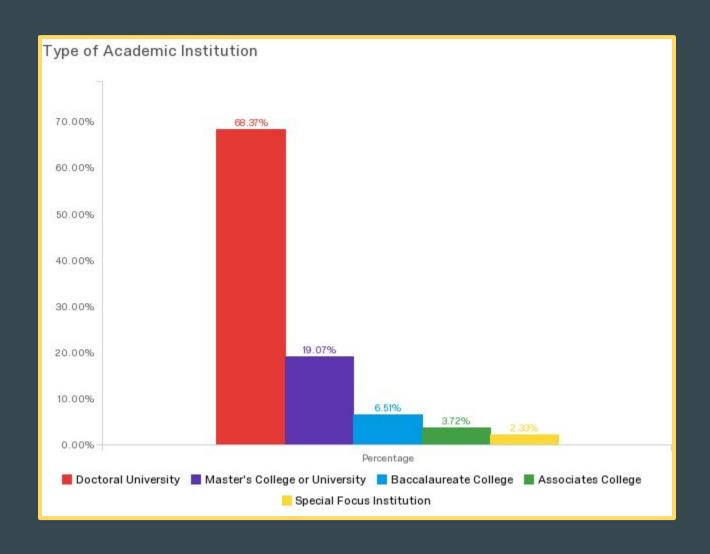




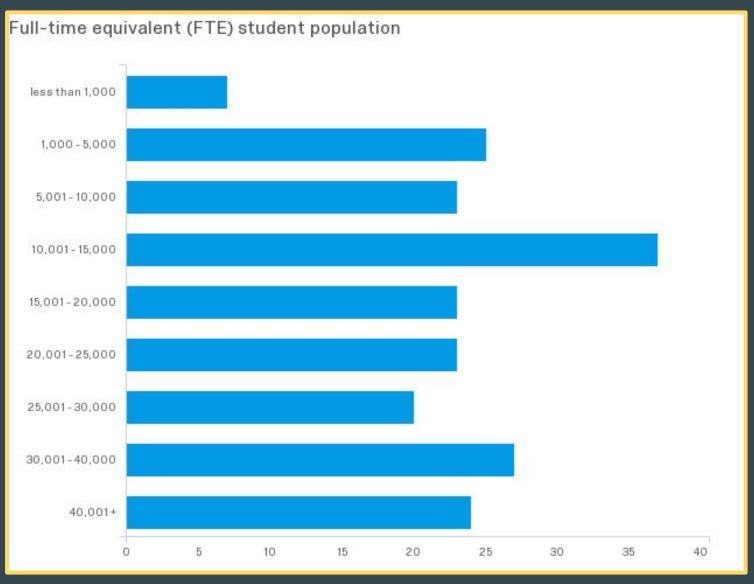
Respondent demographics



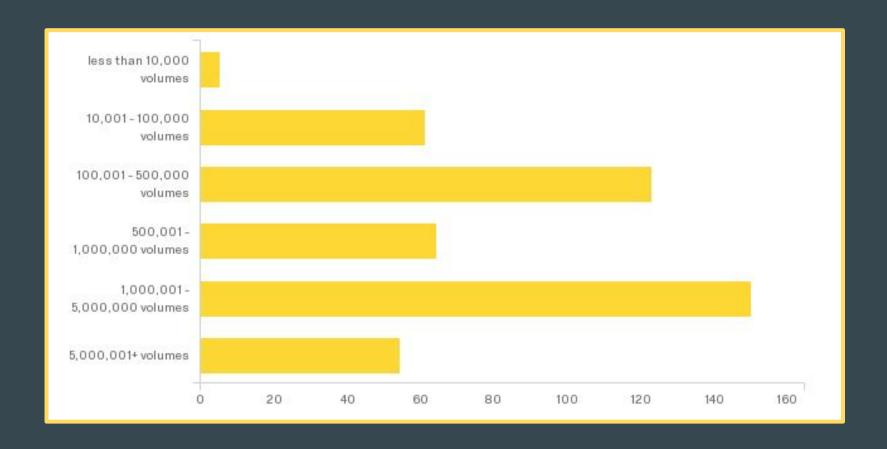
Type of Academic Institution



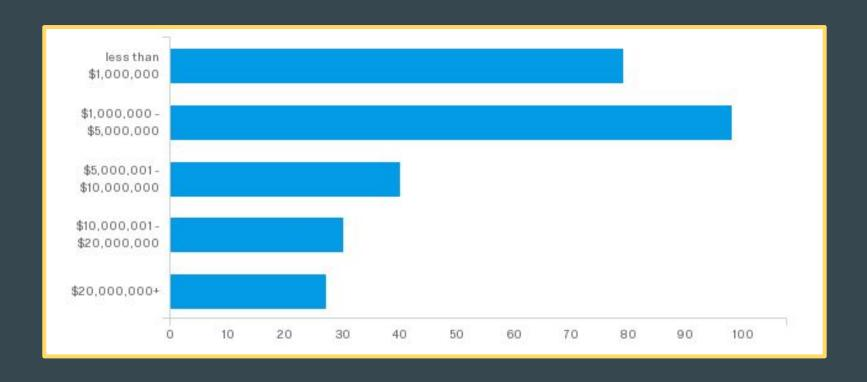
Institutional Student FTE



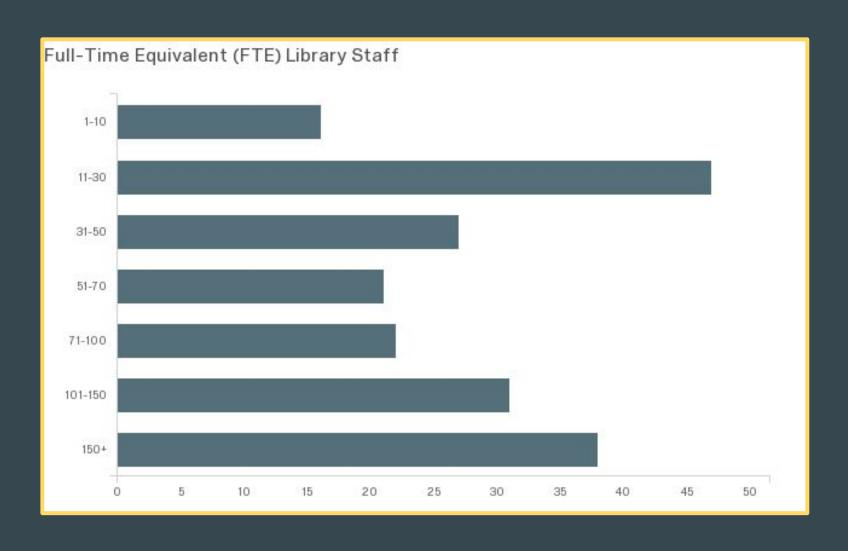
Library Collection Size



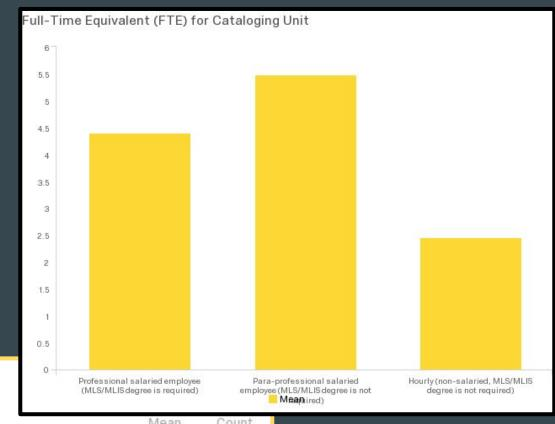
Library Annual Budget



Full-time Equivalent Library Staff



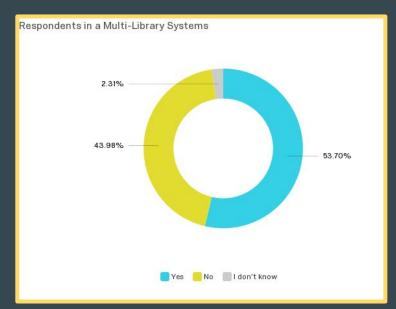
FTE Cataloging Department

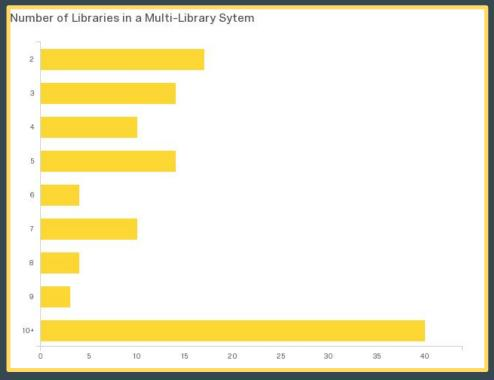


Full-Time Equivalent (FTE) for Cataloging Unit	Full-Time	Equivalent	(FTE) for	Cataloging	Unit
--	-----------	------------	-----------	------------	------

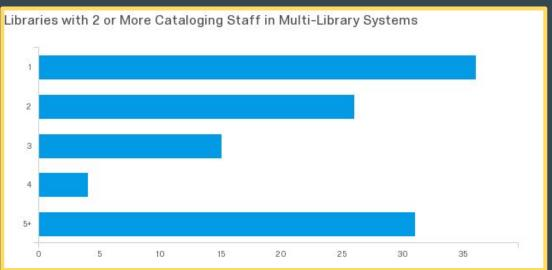
Field	Mean	Count
Professional salaried employee (MLS/MLIS degree is required)	4.40	216
Para-professional salaried employee (MLS/MLIS degree is not required)	5.48	213
Hourly (non-salaried, MLS/MLIS degree is not required)	2,46	216

Multi-Library System

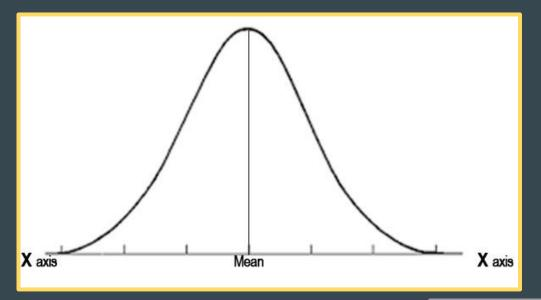




- ½ of respondents in multi-library systems
- 10 or more libraries in their system
- Library system supported most commonly by 1 cataloging unit or 5 or more cataloging units

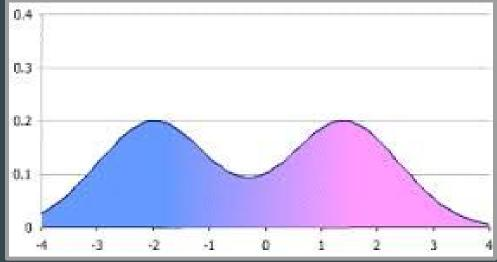


Unexpected outcomes

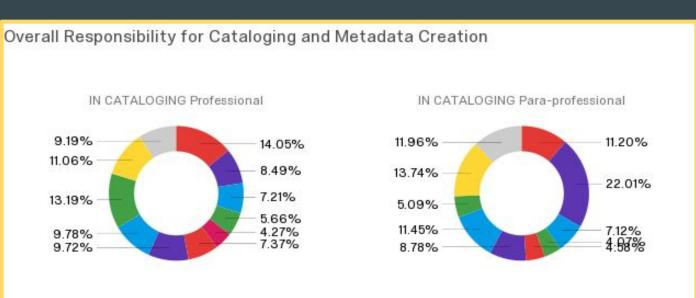


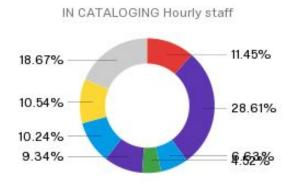
Fewer normal distributions


More bimodal distributions




Tasks Completed Inside Cataloging Unit

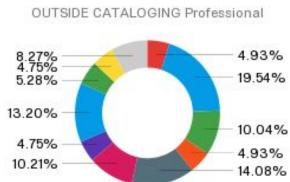


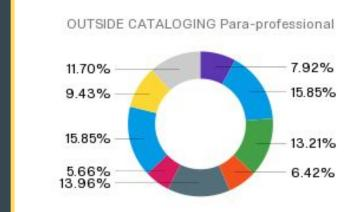


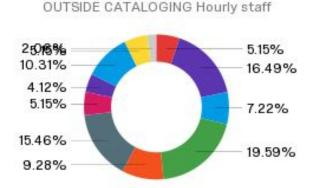


Tasks Completed Outside Cataloging Unit

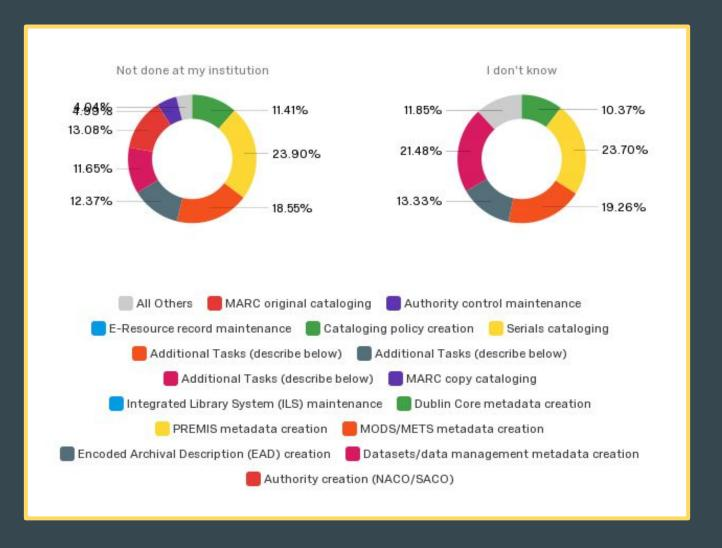




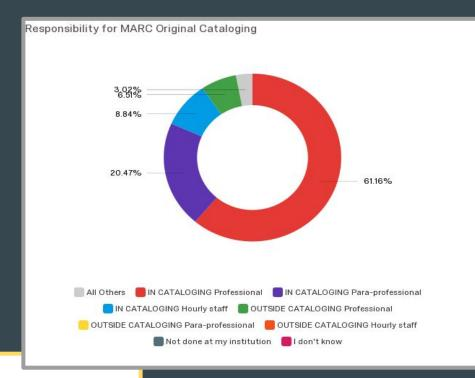




Not done/Unknown



MARC Original Cataloging



MARC original cataloging

	Doctoral University	Master's College or University	Baccalaureate College	Associates College	Special Focus Institution	Total
IN CATALOGING Professional	139	66	34	13	8	260
IN CATALOGING Para- professional	66	14	3	4	0	87
IN CATALOGING Hourly staff	21	7	9	0	0	37
OUTSIDE CATALOGING Professional	21	4	2	0	1	28
OUTSIDE CATALOGING Para-professional	4	0	1	0	0	5
OUTSIDE CATALOGING Hourly staff	5	0	0	0	0	5
Not done at my institution	3	0	0	0	0	3
I don't know	0	0	0	0	0	0
Total	150	74	43	15	9	291

Cataloging Tasks MARC Copy Cataloging

4.29%
4.29%
4.29%
35.31%

All Others IN CATALOGING Professional IN CATALOGING Para-professional OUTSIDE CATALOGING Professional OUTSIDE CATALOGING Professional OUTSIDE CATALOGING Professional IN CATALOGING Para-professional OUTSIDE CATALOGING Hourly staff

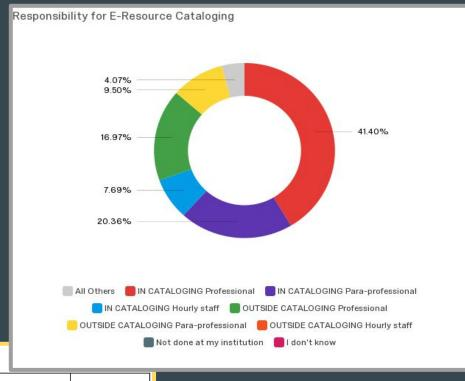
Not done at my institution I don't know

Responsibility for MARC Copy Cataloging

MARC copy cataloging

	Doctoral University	Master's College or University	Baccalaureate College	Associates College	Special Focus Institution	Total
IN CATALOGING Professional	71	45	23	11	7	157
IN CATALOGING Para- professional	106	39	14	9	2	170
IN CATALOGING Hourly staff	52	24	16	1	2	95
OUTSIDE CATALOGING Professional	16	2	1	0	2	21
OUTSIDE CATALOGING Para-professional	17	1	2	1	0	21
OUTSIDE CATALOGING Hourly staff	14	2	0	0	0	16
Not done at my institution	3	0	1	0	0	4
I don't know	0	0	0	0	0	0
Total	145	73	40	16	9	283

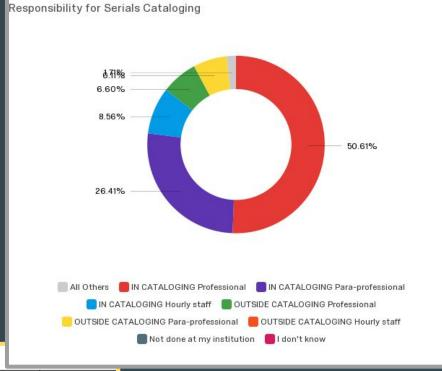
E-Resource Cataloging



E-Resource record maintenance

3	Doctoral University	Master's College or University	Baccalaureate College	Associates College	Special Focus Institution	Total
IN CATALOGING Professional	100	40	24	8	7	179
IN CATALOGING Para- professional	63	17	6	2	0	88
IN CATALOGING Hourly staff	17	7	9	0	0	33
OUTSIDE CATALOGING Professional	42	20	7	4	2	75
OUTSIDE CATALOGING Para-professional	34	5	2	1	0	42
OUTSIDE CATALOGING Hourly staff	7	2	1	0	0	10
Not done at my institution	0	0	2	2	1	5
I don't know	1	2	0	0	0	3
Total	139	66	40	15	9	269

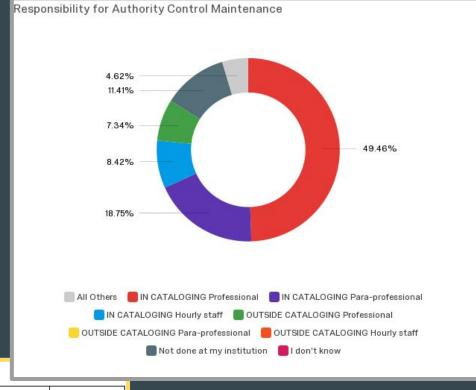
Serials Cataloging



Serials cataloging

	Doctoral University	Master's College or University	Baccalaureate College	Associates College	Special Focus Institution	Total
IN CATALOGING Professional	107	48	29	11	9	204
IN CATALOGING Para- professional	74	18	7	8	0	107
IN CATALOGING Hourly staff	20	6	9	0	0	35
OUTSIDE CATALOGING Professional	18	5	1	1	2	27
OUTSIDE CATALOGING Para-professional	17	3	1	3	1	25
OUTSIDE CATALOGING Hourly staff	4	1	0	0	0	5
Not done at my institution	1	0	1	0	0	2
I don't know	0	0	0	0	0	0
Total	147	65	40	15	11	278

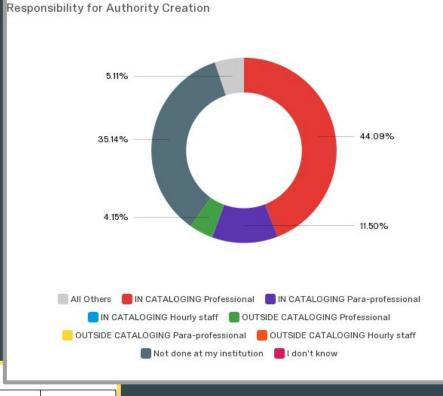
Authority Control Maintenance



Authority control maintenance

	Doctoral University	Master's College or University	Baccalaureate College	Associates College	Special Focus Institution	Total
IN CATALOGING Professional	100	41	25	7	7	180
IN CATALOGING Para- professional	46	14	4	4	1	69
IN CATALOGING Hourly staff	16	6	9	0	0	31
OUTSIDE CATALOGING Professional	18	3	1	3	1	26
OUTSIDE CATALOGING Para-professional	7	2	1	0	0	10
OUTSIDE CATALOGING Hourly staff	2	1	1	0	0	4
Not done at my institution	16	9	11	3	2	41
I don't know	2	1	0	0	0	3
Total	138	64	42	14	10	268

Authority Creation



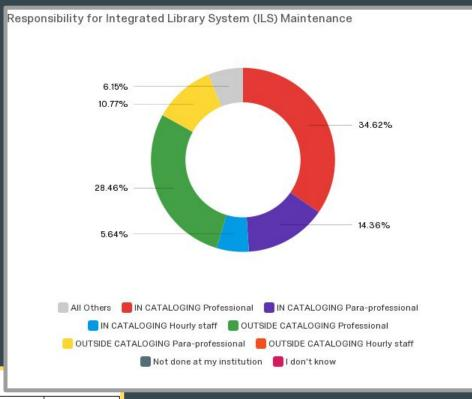
Authority creation (NACO/SACO)

	Doctoral University	Master's College or University	Baccalaureate College	Associates College	Special Focus Institution	Total
IN CATALOGING Professional	91	26	14	3	3	137
IN CATALOGING Para- professional	28	7	1	0	0	36
IN CATALOGING Hourly staff	5	3	2	0	0	10
OUTSIDE CATALOGING Professional	11	1	0	1	0	13
OUTSIDE CATALOGING Para-professional	2	0	1	0	0	3
OUTSIDE CATALOGING Hourly staff	0	0	0	0	0	0
Not done at my institution	36	32	25	10	5	108
I don't know	2	0	0	0	1	3
Total	136	62	40	14	9	261

ILS Maintenance

Integrated Library System (ILS) maintenance

	Doctoral University	Master's College or University	Baccalaureate College	Associates College	Special Focus Institution	Total
IN CATALOGING Professional	70	32	20	6	6	134
IN CATALOGING Para- professional	33	18	2	2	0	55
IN CATALOGING Hourly staff	10	7	5	0	0	22
OUTSIDE CATALOGING Professional	59	27	14	7	3	110
OUTSIDE CATALOGING Para-professional	30	9	2	0	0	41
OUTSIDE CATALOGING Hourly staff	3	4	0	0	0	7
Not done at my institution	5	2	5	0	0	12
I don't know	2	1	0	0	1	4
Total	134	70	39	14	9	266



Policy Creation



College or

University

59

10

1

4

1

0

1

0

Baccalaureate

College

36

4

4

1

0

0

0

0

40

College

10

4

0

1

0

0

0

0

15

9

267

Doctoral

University

132

22

2

21

0

0

1

139

IN CATALOGING

Professional IN CATALOGING Para-

professional IN CATALOGING Hourly

staff **OUTSIDE CATALOGING**

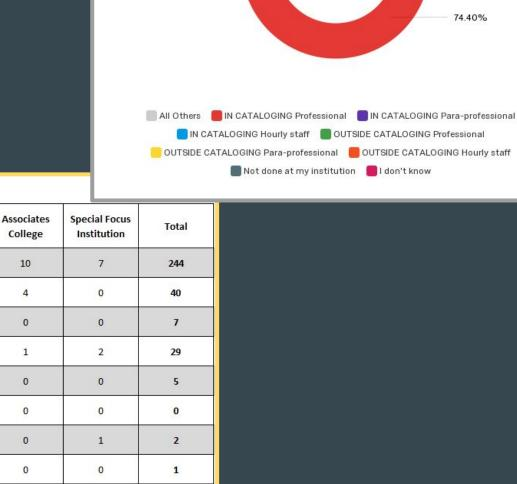
Professional **OUTSIDE CATALOGING**

Para-professional **OUTSIDE CATALOGING**

> **Hourly staff** Not done at my

institution I don't know

Total



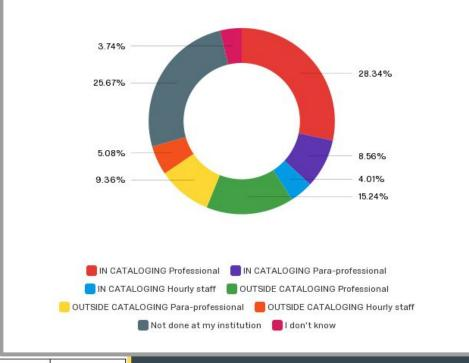
Responsibility for Cataloging Policy Creation

4.52% 9.04%

12.05%

74.40%

Dublin Core Metadata



Responsibility for Dublin Core Metadata Creation

Dublin Core metadata creation

	Doctoral University	Master's College or University	Baccalaureate College	Associates College	Special Focus Institution	Total
IN CATALOGING Professional	59	26	15	3	1	104
IN CATALOGING Para- professional	27	5	0	0	0	32
IN CATALOGING Hourly staff	7	6	2	0	0	15
OUTSIDE CATALOGING Professional	42	7	6	1	1	57
OUTSIDE CATALOGING Para-professional	31	3	1	0	0	35
OUTSIDE CATALOGING Hourly staff	11	7	1	0	0	19
Not done at my institution	32	27	21	9	6	95
I don't know	8	4	0	1	1	14
Total	136	65	43	14	9	267

MODS/METS Metadata

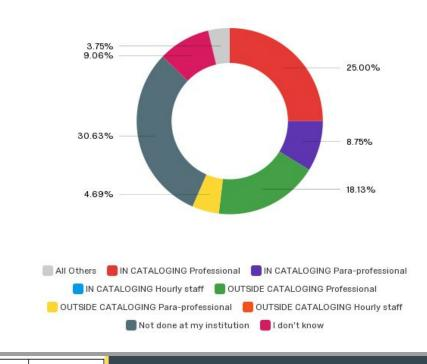
8.72% 8.72% 9.40% 52.35% All Others IN CATALOGING Professional IN CATALOGING Para-professional OUTSIDE CATALOGING Professional OUTSIDE CATALOGING Professional IN CATALOGING Para-professional IN CATALOGING Para-professi

Responsibility for MODS/METS Metadata Creation

MODS/METS metadata creation

	Doctoral University	Master's College or University	Baccalaureate College	Associates College	Special Focus Institution	Total
IN CATALOGING Professional	31	7	5	1	0	44
IN CATALOGING Para- professional	10	0	0	0	0	10
IN CATALOGING Hourly staff	5	0	2	0	0	7
OUTSIDE CATALOGING Professional	23	3	1	0	1	28
OUTSIDE CATALOGING Para-professional	15	2	0	0	0	17
OUTSIDE CATALOGING Hourly staff	8	1	0	0	0	9
Not done at my institution	63	42	31	12	7	155
I don't know	15	6	3	1	1	26
Total	128	59	39	14	9	249

Dataset/Data Management Metadata



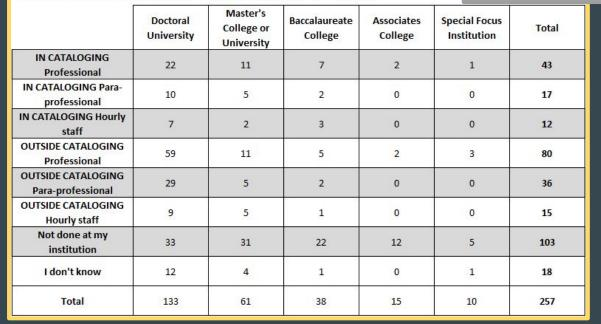
Responsibility for Data Sets/Data Management Metadata Creation

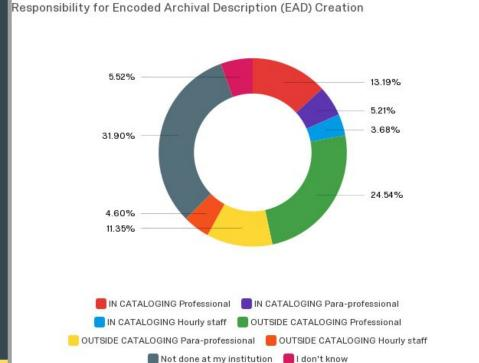
Datasets/data management metadata creation

	Doctoral University	Master's College or University	Baccalaureate College	Associates College	Special Focus Institution	Total
IN CATALOGING Professional	48	21	7	3	0	79
IN CATALOGING Para- professional	17	7	3	1	0	28
IN CATALOGING Hourly staff	2	2	3	0	0	7
OUTSIDE CATALOGING Professional	46	6	3	3	0	58
OUTSIDE CATALOGING Para-professional	13	1	1	0	0	15
OUTSIDE CATALOGING Hourly staff	3	2	0	0	0	5
Not done at my institution	36	26	20	7	7	96
I don't know	15	6	4	1	3	29
Total	131	62	38	14	10	255

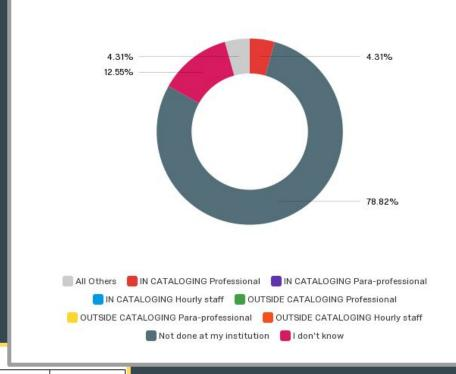
EAD Creation

Encoded Archival Description (EAD) creation





PREMIS Metadata



Responsibility for PREMIS Metadata Creation

PREMIS metadata creation

	Doctoral University	Master's College or University	Baccalaureate College	Associates College	Special Focus Institution	Total
IN CATALOGING Professional	7	2	1	1	0	11
IN CATALOGING Para- professional	2	0	0	0	0	2
IN CATALOGING Hourly staff	0	0	0	0	0	0
OUTSIDE CATALOGING Professional	5	0	0	0	0	5
OUTSIDE CATALOGING Para-professional	4	0	0	0	0	4
OUTSIDE CATALOGING Hourly staff	0	0	0	0	0	0
Not done at my institution	91	52	36	13	7	199
I don't know	22	5	2	1	2	32
Total	127	58	39	15	9	248

- acquisitions
- training
- special formats cataloging
- database maintenance
- record loading
- book repair and processing
- batch editing
- converting data to multiple formats
- withdrawals
- classification
- working with vendors on different types of projects

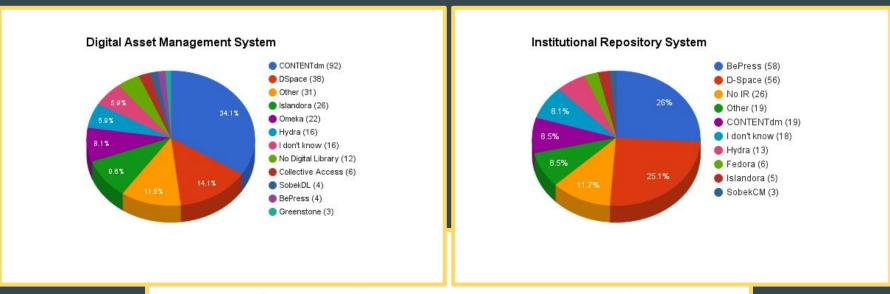


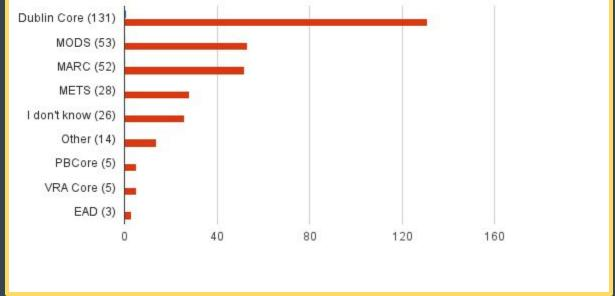
Photo courtesy of Got Credit

Catalogers working in the Digital Library

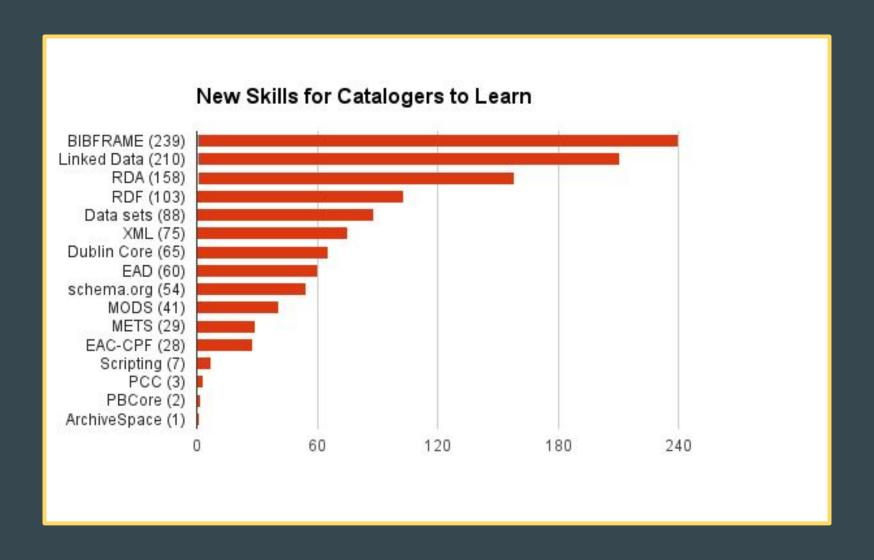
	Doctoral University	Master's College or University	Baccalaureate College	Associates College	Special Focus Institution	Total
Yes	74	26	15	2	1	118
No	39	35	18	14	9	115
Sort of	50	17	11	2	1	81
I don't know	3	2	2	0	0	7
Total	166	80	46	18	11	321

Digital Library/IR Metadata Creation





Future Skills for Catalogers



Outsource Cataloging Tasks by Institution Type

2	Doctoral University	Master's College or University	Baccalaureate College	Associates College	Special Focus Institution	Total
Yes	98	32	14	5	3	152
No	67	48	31	13	8	167
I don't know	0	0	0	0	0	0
Total	165	80	45	18	11	319

Outsourced Cataloging Tasks

Roles and Responsibilities of Cataloging Units in Academic Libraries Research Project

•••

https://catalogingunitorg.wordpress.com/



Jeremy Myntti Head of Digital Library Services

