Building a Framework to Guide Residents through Scholarly Activities

LINDSAY BLAKE, MLIS, AHIP, CLINICAL SERVICES LIBRARIAN
JENNIE KIRBY, MPA, COMMUNITY PROGRAMS MANAGER
JENNIFER WHITE, C-TAGME, PROGRAM MANAGER



Conception & Collection

 Build a platform that brings the items and details needed for residents to complete their ACGME required scholarly activity.

Meet with residency educational/research coordinators to discuss

what was needed for their programs.

Expand language to be inclusive of faculty.

Research and collection of materials.

Meetings with the IRB Director,
 Interprofessional Education, and
 Translational Research Institute.



Building

- Use of LibGuides software
- 3 Sections:
 - Presentation
 - Publication
 - Research
- Break down each topic into easy to follow steps and with all the information needed to finish.
- •https://libguides.uams.edu/s cholarlyactivityguide

Research and Scholarly Activity Guide A guide to assist residents, junior faculty, and students in completing projects from presentating to publishing and assist in the Welcome Present Welcome to the Research and Project Center. While this guide is oriented primarily to residents in the **Publish** completion of their scholarly projects, it may equally be used by junior faculty or students looking for some tips on any of the topics presented. You can use the listing on the left-hand side of the pages to Research navigate through this guide or click directly to a topic below:





Lindsay Blake

- Present papers, posters, noon conference, grand rounds, etc.
- Publish case report or series, review article, systematic review, etc.
- Research literature searching, grants, IRB, etc.

Medical Education Scholarship requires a few general steps, no matter what you do, or if you are a student, resident or faculty member. See the suggested reading at bottom.

- Adequate preparation, to include understanding prior scholarship



Marketing

Introduced at:

- Education Sessions:
 - Radiology
 - Ophthalmology
 - Internal Medicine
 - Pain Management and Rehabilitation
 - Family Medicine
- Introduction to Residency Directors at monthly meeting Sept. 20th
- Introduction to Residency Coordinators monthly meeting Oct 2nd
- Regular frame on library plasma screen marketing loop





Example – Poster Presentation

Poster Presentations

Getting Started

Poster submissions are an excellent way to begin presenting at conferences. While posters require time to organize and incur publication costs, these are both minimal. Posters enable residents to practice their presentation skills with individuals or small groups that have questions during poster times. The steps for developing a conference poster are outlined below.



Applying to Conferences

Poster Templates

Designing Your Poster

Poster Design Services

Printing Your Poster



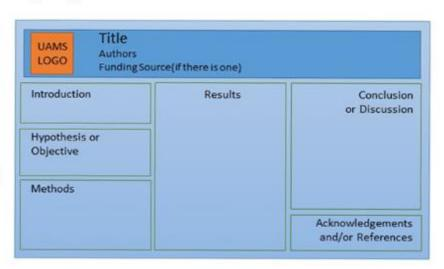
Example – Poster Presentation

Designing Your Poster

The next step is designing your poster. With your chosen template from above, this is something that can be done in the weeks before your conference. Just be sure to leave enough time for others to proofread your poster, for edits/correction to be made, and for printing of final draft of poster.

Designing a Poster

Start at the top with your institutional logo, title, author names and funding source, if applicable. The title should be large enough to be read from 10 feet away. Depending on your poster size, you will want to use 36-48 point font size for your title and 24 point font for author name.



Lay out the sections of your abstract



Example – Case Report

Home

Present

Publish

Literature Searching

Case Report

Research Article

Review Article

Systematic Review


Getting Ready to

Submit an Article

Research

Writing a Case Report

A case report is one of the easiest pieces of literature to write. Unfortunately, it may be one of the most difficult pieces to get published. Many journals no longer accept case reports leaving clinicians to turn to journals specifically created to publish case reports. These journals frequently publish on an open access model, meaning that authors must pay to have their work published.



However, case reports can present a great opportunity to hone clinical writing skills and the work can be used in posters and presentations at conferences, even if not published.

A case report discusses the management of one or more patients with unusual medical conditions or in



Case Report

- Literature Search
- Authorship guidelines
- Patient permission
- Sections

Basic steps to writing a case report are outlined below:

- Any unusual case should first elicit a literature search. The amount of literature found will give you a
 good idea as to the value of the item as a case report.
- Check with the other residents working with the same patient, including those on different services, and attending clinicians. Most journals will require an attending physician be included on the paper. Case reports frequently limit the number of authors, so you may need to discuss who will write up and try to publish the case.
- Most published or presented case reports now require proof of patient permission to publish. If you
 come across something interesting, get a signed statement of permission to use the information from
 the patient while you are still seeing them. Either way respect patient's wishes on whether or not
 they want their case published.
- Components of a case report: one concisely worded page limited to 1,000 to 1,500 words. Check the journal-specific publishing guidelines for detailed information.



Case reports have five possible sections:

Title - Be descriptive, but concise.

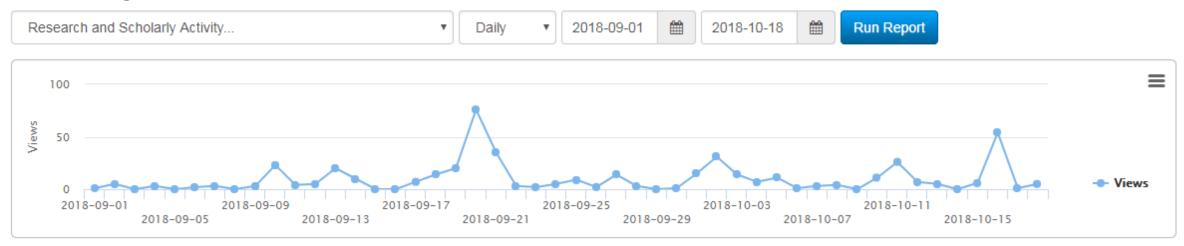
Abstract - Not always required. If required, abstract would be 100 word summary of the case to include the clinical question or diagnostic problem followed by why it is important and the outcome.

Introduction: State objective and incorporate literature review.



Results

Guide Tracking - Total Views



1 guides, 471 views, 48 days





Results continued...

In the past two months the guide has been live:

- Presentation 79
 - Poster Presentations 43
- Publication 63
 - Case Report 46
 - Systematic Review 16
 - Review 12
- •Research 47
 - Quality Improvement 20
- •Literature Searching 39





Questions?

Lindsay Blake, MLIS, AHIP

leblake@uams.edu

Clinical Services Librarian

University of Arkansas for Medical Sciences

Little Rock, AR

